

2017 Capital Improvements Program Bond Election



Why Call a Bond Election?

20 Member Facilities Planning Committee

- Aging District Facilities and Stretched Operating Funds
- Priority Needs for Career & Tech, Band & Music, and Jack Lane Field



Facilities

1955: Old Gymnasium

1960: L-Wing (5th Grade)

1979: Ag/Vocational Building

1984: PK, Field House, Concession & RR

1988: HS Main Building

1993: New Gymnasium & Jack Lane Bleachers

1994: Junior High & Library

2002: Elementary (1st – 4th) Bond \$2.2 m

2007: Cafeteria and Band Hall

2014: STEM Building Bond \$3.9 m

Current Projects

June 2017, the Board of Trustees approved the issuance of \$2.3 million in Maintenance Tax Notes to address *critical capital improvement projects* in the district. These projects include no new square footage; only repairs to existing buildings.



Current Projects

- Refurbish the Old Gymnasium
- High School Foundation Repairs
- Replace High School Roof
- Drainage Improvements at the High School and Elementary School
- Energy Saving Measures across the District



What is on the ballot?

\$10,000,000 of General Obligation Bonds

- Financing the Acquisition, Construction, and Equipment of School Buildings
- Levying the Tax in Payment Thereof Interest & Sinking (I&S) Tax Rate



Priority Projects For the Bond

New Career and Technology Facility

Renovate and Increase Space for Band and Music Programs

Renovate and Increase Space for Culinary Arts Program (This is a CTE Program)

Renovations and Upgrades to Jack Lane Field


Current Ag/Welding/Building Trades




Current Ag/Welding/Building Trades



Current Band Hall & Music



Current Culinary Arts Classroom



Current Jack Lane Field



Current Jack Lane Field



Current Jack Lane Field



Tax Impact to Residents

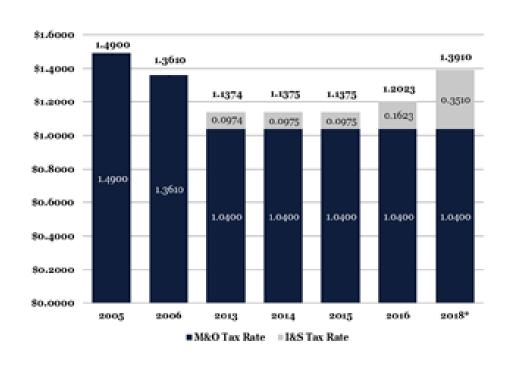
 Estimated 21.77¢ increase to \$1.39 for the 2018-2019 school year

 Calculated Impact to \$100,000 Home with \$25,000 Homestead Exemption

Annual	Monthly	Daily
\$163.25	\$13.60	\$0.45



Historical Tax Rates



 With Bond the 2018-2019 Rate Projected to be \$1.39

 Lower Than 2005-2006 Rate of \$1.49

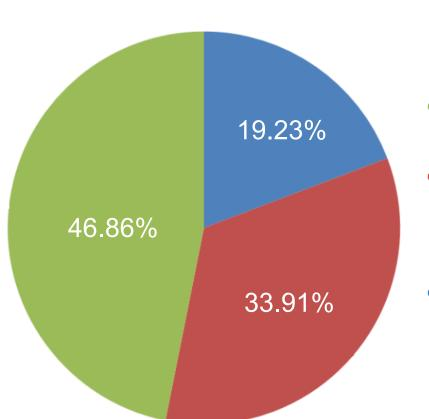


2017 ISD Tax Rates

DISTRICT	TOTAL TAX RATE	<u>M & O</u>	<u> 1 & S</u>
Poth ISD	1.1238	.9927	.1311
Falls City ISD	1.54	1.06	.48
Floresville ISD	1.4450	1.04	.4050
Stockdale ISD	1.34	1.04	.30
La Vernia ISD	1.4150	1.04	.3750
Pleasanton ISD	1.4672	1.04	.4272
Kenedy ISD	1.1855	1.04	.1455
Seguin ISD	1.42	1.0600	.3600
East Central ISD	1.335	1.04	.295



Tax Revenue Distribution



- Commercial/Oil & Gas
- Farm/Ranch/Open-Space Land
- Residential

Poth ISD 2016 Net Taxable Assessed Valuation

Impact to Senior Citizens

- Over 65 Homestead Plus 20 Acres School Taxes are <u>Frozen</u>
- If You Qualify For the Senior Citizen Exemption There is NO TAX INCREASE on Your Homestead Plus 20 Acres
- WCAD: Jenny Coldeway & Lisa Garcia



PLEASE VOTE!

EARLY VOTING

Poth ISD Administration Building
October 23 – November 3, 2017
7:30 AM to 4:00 PM

or

Poth City Hall
November 7, 2017
7:00 AM to 7:00 PM



QUESTIONS?

