
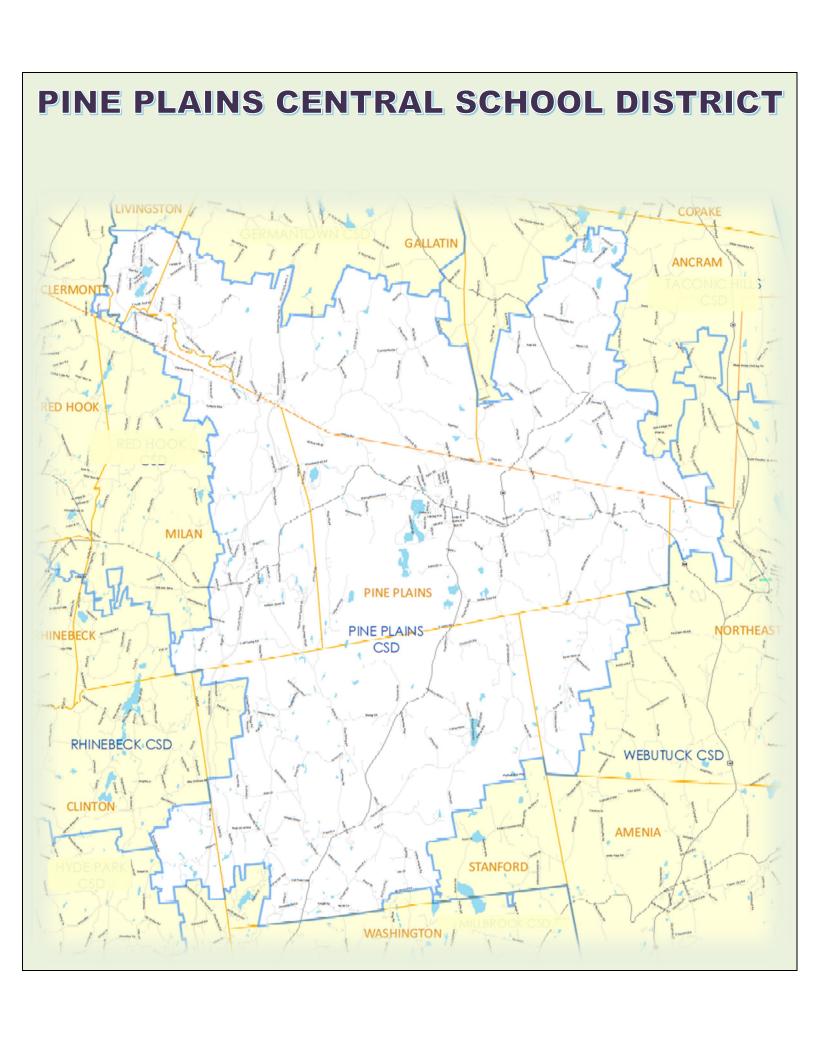
PINE PLAINS CENTRAL SCHOOL DISTRICT 2025-2026 BUDGET



VOTE TUESDAY MAY 20, 2025
ONE LOCATION FOR ALL VOTERS:
STISSING MT JR/SR HIGH SCHOOL
CAFETERIA 7AM—9PM

EXCELLENCE • CONNECTION • EXPERIENCE



PINE PLAINS CENTRAL SCHOOL DISTRICT NOTICE TO TAXPAYERS 2025-2026 BUDGET

The annual budget vote for the fiscal year 2025-2026 by the qualified voters of the Pine Plains Central School District, Dutchess and Columbia Counties, New York, will be held on Tuesday, May 20, 2025 between the hours of 7:00 AM and 9:00 PM prevailing time.

POLLING PLACE:

ONE LOCATION FOR ALL DISTRICT RESIDENTS

All district residents vote at the Stissing Mountain Junior/Senior High School Cafeteria, Pine Plains, New York from 7:00 a.m. to 9:00 p.m.

VOTERS SHALL BE ASKED TO VOTE ON THE FOLLOWING:

PROPOSITION NUMBER ONE: 2025-2026 SCHOOL DISTRICT BUDGET

SHALL the Budget for the 2025-2026 school year be approved? RESOLVED, that the Board of Education of the Pine Plains Central School District be authorized to expend the sum of \$38,712,336 for School District Purposes for the 2025-2026 school year and to levy the necessary tax therefor?

PROPOSITION NUMBER TWO: ESTABLISHMENT OF CAPITAL RESERVE FUND

SHALL the Board of Education of the Pine Plains Central School District, Dutchess and Columbia Counties, New York, be authorized to establish a capital reserve fund pursuant to Section 3651 of the Education Law, to be known as the "Buildings and Facilities Improvements Reserve Fund 2025," which shall be for the purpose of paying all or a portion of the costs of renovation, construction, reconstruction and improvements to the District's buildings and facilities, including athletic facilities and fields, including original furnishings, equipment, machinery, apparatus, planning costs, site improvements, and incidental improvements and expenses in connection therewith; the maximum amount of such fund shall be \$15,000,000 (plus accrued interest and investment earnings thereon), with a maximum term of 10 years; the source of the funding to be (1) funds to be transferred from the previously established capital reserve funds, in the amount of \$2,300,000 from the 2019 capital reserve and \$3,365,209.75 from the 2021 capital reserve (plus any additional interest in said funds on the date of transfer), and such transfers are hereby authorized; (2) unexpended unassigned fund balance in the general fund at the end of each fiscal year; (3) funds transferred from other existing reserves; and/or 4) legally available funds available to the District?

PROPOSITION NUMBER THREE: BUS PURCHASES

SHALL the Board of Education of the Pine Plains Central School District, Dutchess and Columbia Counties, New York be authorized to purchase two (2) 71-passenger school buses, at a maximum estimated cost of \$164,163 each, for an aggregate maximum estimated cost of \$328,326, and (1) 8-passenger Chevy Suburban, at a maximum estimated cost of \$68,043; and that the sum of \$396,369, or so much thereof as may be necessary, plus an additional sum of up to \$118,911 for additional costs as a result of tariffs, if necessary, are authorized to be expended from the District's "Bus Purchase Reserve Fund" approved by the voters on May 17, 2022, to pay for the cost of the bus purchases?

ELECTION OF TWO (2) BOARD OF EDUCATION MEMBERS

To elect two (2) members of the Board of Education for three-year terms commencing July 1, 2025 and ending on June 30, 2028. The combination of votes and/or write-ins must be no more than two votes. Two candidates are running for the two seats on the Board of Education this year: Fred "Chip" Couse, Jr. and Amie Fredericks.

PINE PLAINS CSD BUDGET SUMMARY

Comparison of 2024-25 Adopted Budget with 2025-26 Proposed Budget

	2024-2025 ADOPTED BUDGET	2025-2026 PROPOSED BUDGET	INCREASE / (DECREASE)
ADMINISTRATIVE BUDGET			
General Support	1,371,058	1,445,896	74,838
Building Administration	1,141,037	1,095,949	(45,088)
Employee Benefits	1,049,567	1,065,310	15,743
TOTAL ADMINISTRATIVE BUDGET	3,561,662	3,607,155	45,493
PROGRAM BUDGET			
Teaching, Regular School	7,993,116	7,967,034	(26,082)
Academic Intervention	658,171	551,092	(107,079)
Special Education	4,723,054	5,088,264	365,210
Occupational Education	672,500	690,000	17,500
Summer School	17,100	70,667	53,567
School Lib., A/V, Computer Assisted Instruction	1,594,797	1,660,502	65,705
Pupil Services	1,310,508	1,377,041	66,533
Interscholastic Athletics & Co-curricular Activities	500,896	529,329	28,433
Pupil Transportation	2,575,351	2,750,821	175,470
Interfund Transfers	150,000	175,000	25,000
Employee Benefits	10,253,846	10,424,741	170,895
TOTAL PROGRAM BUDGET	30,449,339	31,284,490	835,151
CAPITAL BUDGET			
Operations and Maintenance	2,258,295	2,394,260	135,964
Judgments/Claims, Assessments, Tax Refunds	25,000	25,000	-
Debt Service	225,931	221,219	(4,712)
Interfund Transfers	100,000	100,000	-
Employee Benefits	1,069,516	1,080,211	10,695
TOTAL CAPITAL BUDGET	3,678,743	3,820,690	141,948
TOTAL BUDGET	37,689,744	38,712,336	1,022,592

Budget to Budget Increase	2.71%
Tax Levy Increase*	3.20%
*BELOW 2025-26 TAX LEVY LIMIT	

	PINE PLAI				
	2025-2026 PROP	OSED BUDGET			
Account	<u>Description</u>	2024-2025 Adopted Budget	2025-2026 Proposed Budget	Dollar Change From 2024-2025	Percent Change
Administrative Components					
A 1010.400	CONTRACTUAL EXPENSE - BOE	12,000.00	12,000.00	-	
A 1010.405	DISTRICT POLICY MANUAL SVC, NYSSBA	1,000.00	1,000.00	-	
A 1010.430	TRAVEL & CONFERENCE - BOE	3,000.00	3,000.00	-	
A 1010.450	MATERIALS & SUPPLIES - BOE	800.00	800.00	-	
A 1010.451	MATERIALS & SUPPLIES - BOE ARCHIVE COMMITTEE Roard of Education *	3,000.00	3,000.00	-	0.0000
1010	Board of Education *	19,800.00	19,800.00	0.00	0.000%
A 1040.169	SALARY, DISTRICT CLERK	17,136.08	17,481.00	344.92	2.013%
A 1040.401	LEGAL ADVERTISING - DISTRICT CLERK	1,500.00	1,500.00	-	
A 1040.430	TRAVEL & CONFERENCE - DISTRICT CLERK	1,500.00	1,500.00	-	
A 1040.450	MATERIALS & SUPPLIES - DISTRICT CLERK	1,250.00	1,600.00	350.00	28.000%
1040	District Clerk *	21,386.08	22,081.00	694.92	3.249%
A 1060.401	LEGAL ADVERTISING - DISTRICT MEETING	2,500.00	2,500.00	_	
A 1060.450	MATERIALS & SUPP - DISTRICT MEETING	3,000.00	3,000.00	-	
1060.450 1060	District Meeting *	5,500.00	5,500.00	0.00	0.000%
10	Total Board of Education **	45 505 00	47 204 00	504.03	4.4000
10	Total Board of Education **	46,686.08	47,381.00	694.92	1.488%
A 1240.157	SALARY, CHIEF SCHOOL OFFICER	213,282.00	217,548.00	4,266.00	2.000%
A 1240.167	SALARY, SUPERINTENDENT SECRETARY	71,813.04	73,940.00	2,126.96	2.962%
A 1240.400	CONTRACTUAL EXP - SUPERINTENDENT	6,000.00	6,000.00	-	
A 1240.430	TRAVEL & CONF - SUPERINTENDENT	7,000.00	7,000.00	-	
A 1240.431	PROFESSIONAL DUES - SUPERINTENDENT	6,000.00	6,000.00	-	
A 1240.432	CONTR EXP, MEALS - SUPERINTENDENT	250.00	250.00	-	
A 1240.450	MATERIALS & SUPP - SUPERINTENDENT	4,000.00	4,000.00	-	
1240	Chief School Administrator *	308,345.04	314,738.00	6,392.96	2.073%
	Finance **				
A 1310.160	SALARIES, BUSINESS OFFICE STAFF	55,000.00	57,670.00	2,670.00	4.855%
A 1310.161	SALARIES, BUSINESS OFFICIAL	133,890.33	138,866.00	4,975.67	3.716%
A 1310.400	CONTR EXP - BUSINESS OFFICE	10,000.00	10,000.00		3.71070
A 1310.430	TRAVEL & CONF - BUSINESS OFFICE	3,000.00	4,000.00	1,000.00	33.333%
A 1310.431	PROFESSIONAL DUES - BUSINESS OFFICE	700.00	1,000.00	300.00	42.857%
A 1310.450	MATERIALS & SUPPLIES, BUSINESS OFFICE	5,000.00	5,000.00	-	
A 1310.490	BOCES SVCS - BUSINESS OFFICE	36,651.50	34,000.00	-2,651.50	-7.234%
1310	Business Administration *	244,241.83	250,536.00	6,294.17	2.577%
A 1320.169	SALARY, CLAIMS AUDITOR	7,000.00	7,500.00	500.00	7.143%
A 1320.400	CONTRACTUAL EXP - IND AUDITOR	32,000.00	32,000.00	300.00	7.14370
A 1320.400 A 1320.401	CONTRACTUAL EXP - IND AUDITOR CONTRACTUAL EXP - INTERNAL AUDIT	5,000.00	5,000.00	-	
A 1320.410	CONTRACTUAL EXPENSE - GASB-45	7,000.00	7,000.00		
1320	Auditing *	51,000.00	51,500.00	500.00	0.980%
A 1325.169	SALARY, DISTRICT TREASURER	61,526.40	66,010.00	4,483.60	7.287%
A 1325.400	CONTRACTUAL EXPENSE - TREASURER	1,500.00	1,500.00	-	
A 1325.430 1325	TRAVEL & CONFERENCE - TREASURER Treasurer *	1,000.00 64,026.40	1,000.00 68,510.00	4,483.60	7.003%
1323	ireasurei	04,020.40	08,310.00	4,463.00	7.00376
A 1330.160	SALARY, TAX COLLECTION OTHER	2,000.00	2,800.00	800.00	40.000%
A 1330.168	SALARY, DEPUTY TAX COLLECTOR	2,363.92	2,400.00	36.08	1.526%
A 1330.169	SALARY, TAX COLLECTOR	17,726.80	18,260.00	533.20	3.008%
A 1330.400	CONTRACTUAL EXP - TAX COLLECTOR	6,000.00	6,000.00	-	
A 1330.401	LEGAL ADVERTISING - TAX COLLECTOR	750.00	750.00	-	
A 1330.406	SOFTWARE SUPPORT - TAX COLLECTOR	1,200.00	1,300.00	100.00	8.333%
A 1330.430	TRAVEL & CONF - TAX COLLECTOR	200.00	200.00	-	4.0500
1330	Tax Collection *	30,240.72	31,710.00	1,469.28	4.859%
A 1345.167	SALARIES, ACCT CLERK, PURCHASING	58,150.93	62,635.00	4,484.07	7.711%
A 1345.400	CONTRACTUAL EXPENSE - PURCHASING	150.00	150.00	-	
A 1345.401	LEGAL ADVERTISING - PURCHASING	1,000.00	1,000.00	-	
A 1345.430	TRAVEL & CONFERENCE - PURCHASING	200.00	200.00	-	
A 1345.490	BOCES SERVICES - PURCHASING	460.00	456.00	-4.00	-0.870%
1345	Purchasing *	59,960.93	64,441.00	4,480.07	7.472%

449,469.88

466,697.00

17,227.12

3.833%

13

Total Finance

		AINS CSD POSED BUDGET			
<u>Account</u>	Description Staff **	2024-2025 Adopted Budget	2025-2026 Proposed Budget	Dollar Change From 2024-2025	Percent Change
A 1420.400	Staff ** BOARD ATTORNEY - BASIC FEE	60,000.00	60,000.00	_	
A 1420.401	OTHER LEGAL/ COURT FEES	20,000.00	20,000.00	_	
1420	Legal *	80,000.00	80,000.00	0.00	0.000%
A 1430.167	SALARY, PERSONNEL ADMINISTRATOR	90,168.00	95,161.00	4,993.00	5.537%
A 1430.169	SALARY, HIPAA OFFICER	3,545.36	3,652.00		3.008%
A 1430.400	CONTRACTUAL - PERSONNEL	1,500.00	1,500.00	-	
A 1430.430	TRAVEL & CONFERENCE - PERSONNEL	500.00	1,000.00	500.00	100.000%
A 1430.450	MATERIALS & SUPPLIES - PERSONNEL	2,000.00	2,000.00	-	
A 1430.460	SOFTWARE - PERSONNEL	3,000.00	3,100.00	100.00	3.333%
A 1430.490	BOCES SERVICES - PERSONNEL	19,875.00	35,500.00		78.616%
1430	Personnel *	120,588.36	141,913.00	21,324.64	17.684%
A 1480.169	SALARY, WEBSITE COORDINATOR	2,365.00	2,365.00	-	
A 1480.409	NEWSLETTER MAILING / POSTAGE	4,500.00	4,500.00	-	
A 1480.490	BOCES SERVICES - PUBLIC INFORMATION	8,150.00	8,800.00	650.00	7.975%
1480	Public Information & Services *	15,015.00	15,665.00	650.00	4.329%
14	Total Staff **	215,603.36	237,578.00	21,974.64	10.192%
	0 . 10				
A 1670.409	Central Printing & Mailing * POSTAGE - DISTRICT-WIDE	25,000.00	27,000.00	2.000.00	8.000%
A 1670.410	RENTAL - POSTAGE METER	2,800.00	2,800.00	,	8.00070
A 1670.450	COPY PAPER & STAPLES	20,000.00	20,000.00		
A 1670.490	BOCES SERVICES - PRINTING	31,263.00	29,755.00	-1,508.00	-4.824%
1670	Central Printing & Mailing *	79,063.00	79,555.00	492.00	0.622%
A 1680.406	SOFTWARE & SUPPORT - DISTRICT OFFICE	2,100.00	2,100.00	_	0.000%
1680	Central Data Processing *	2,100.00	2,100.00	0.00	0.000%
16	Total Central Services **	81,163.00	81,655.00	492.00	0.606%
	Special Home **				
A 1910.402	Special Items ** INSURANCE - UNALLOCATED	108,225.00	132,100.00	23,875.00	22.061%
1910	Unallocated Insurance *	108,225.00	132,100.00	23,875.00	22.061%
A 1920.400	SCHOOL ASSOCIATION DUES	12,000.00	12,000.00	_	
1920	School Association Dues *	12,000.00	12,000.00	0.00	0.000%
A 1981.490	BOCES - ADMINISTRATIVE CHARGES	149,566.00	153,747.00	4,181.00	2.795%
1981	BOCES Administrative Cost *	149,566.00	153,747.00		2.795% 2.795%
19	Total Special Items **	269,791.00	297,847.00	-	10.399%
	1 Total: General Support ***	1,371,058.36	1,445,896.00	-	5.46%
	Administration 9 Improvements				
	Administration & Improvements Curriculum Development				
A 2010.150	SALARIES, DIRECTOR OF CURRICULUM	138,344.25	146,250.00	7,905.75	5.715%
A 2010.150-7	LONGEVITY, DIRECTOR OF CURRICULUM	3,450.00	6,900.00	3,450.00	100.000%
A 2010.151	SALARIES, TECHNOLOGY INTEGRATION TEACHER	90,027.00		-90,027.00	-100.000%
A 2010.153	SALARIES, CURRICULUM WORK	30,000.00	30,000.00	-	
A 2010.400	CONTRACTUAL-CURRICULUM	4,000.00	4,000.00	-	
A 2010.430	TRAVEL & CONFERENCE - CURRICULUM	2,000.00	2,000.00	-	
A 2010.450	MATERIALS & SUPPLIES - CURRICULUM	2,500.00	2,500.00		
2010	Curriculum Development & Supervision *	270,321.25	191,650.00	-78,671.25	-29.103%
	Instructional Supervision				
A 2020.155	SALARIES, PRINCIPALS	493,068.00	537,225.00		8.956%
A 2020.155-7	SALARIES, PRINCIPALS - LONGEVITY	13,800.00	13,800.00		0.005
A 2020.160	SALARIES, CLERICAL (SRP)	205,378.81	200,574.00		-2.339%
A 2020.160-6	SALARIES, CLERICAL (SRP) O.T.	2,000.00	2,000.00		C7 C0404
A 2020.160-7	SALARIES, CLERICAL (SRP) - LONGEVITY	14,198.00	4,600.00		-67.601%
A 2020.161 A 2020.400-1	SALARIES, CLERICAL SUBSTITUTES CONTRACTUAL - HS PRINCIPAL	1,000.00 2,500.00	1,000.00 2,500.00		
A 2020.400-1 A 2020.400-3	CONTRACTUAL - HS PRINCIPAL CONTRACTUAL - SS PRINCIPAL	150.00	150.00		
A 2020.400-4	CONTRACTUAL - CS PRINCIPAL	900.00	400.00		-55.556%
A 2020.430-1	TRAVEL & CONFERENCE - HS PRINCIPAL	2,000.00	2,000.00		23.33370
A 2020.430-3	TRAVEL & CONFERENCE - SS PRINCIPAL	1,050.00	1,050.00		
A 2020.430-4	TRAVEL & CONFERENCE - CS PRINCIPAL	1,250.00	1,000.00		-20.000%

	PINE PLAI				
	2025-2026 PROP	OSED BUDGET			
		2024-2025	2025-2026	Dollar Change From	
Account	Description	Adopted Budget	Proposed Budget	2024-2025	Percent Change
A 2020.431-1	PROFESSIONAL DUES - HS PRINCIPAL	250.00		-	r creene enunge
A 2020.432	Contractual - Admin Contin Ed Tuition	10,000.00	10,000.00	-	
A 2020.450-1	MATERIALS & SUPPLIES - HS PRINCIPAL	4,300.00			
A 2020.450-3	MATERIALS & SUPPLIES - SS PRINCIPAL	3,000.00			
A 2020.450-4	MATERIALS & SUPPLIES - CS PRINCIPAL	2,350.00			
2020.450-4 2020			786,199.00	20.004.10	3.830%
2020	Caper reserving magazine conserving	757,194.81	786,199.00	29,004.19	3.830%
A 2070.150	In-Service Training - Instruction * SALARIES, INSTRUCTIONAL	3,000.00	3,000.00		
A 2070.400	CONTRACTUAL EXPENSE - INSERVICE	14,000.00	,		
A 2070.403	CONTRACTUAL EXP - SUPT CONF DAYS	5,000.00			
				-	
A 2070.450	MATERIALS & SUPPLIES - INSERVICE	2,000.00	2,000.00	-	
A 2070.490	BOCES SERVICES - INSERVICE	89,521.00		4,579.00	5.115%
2070	In-Service Training - Instruction *	113,521.00	118,100.00	4,579.00	4.034%
20	Total Instruction Administration & Improvement **	1,141,037.06	1,095,949.00	-45,088.06	-3.951%
	Administrative Employee Benefits				
A 9098.999	Total Employee Benefits	1,049,566.00	1,065,310.00	15,744.00	1.50%
Totals for Administrative (Components:	3,561,661.42	3,607,155.00	45,493.58	1.28%
•					

	PINE PLAINS CSD
2025	202C DRODOCED BURGET

	2025-2026 PRC	POSED BUDGET			
		2024-2025	2025-2026	Dollar Change From	
<u>Account</u>	<u>Description</u>	Adopted Budget	Proposed Budget	<u>2024-2025</u>	Percent Change
Program Components					
A 2110.100	SALARIES, TEACHERS - PRE-K	210,045.00	177,836.00	-32,209.00	-15.334%
A 2110.120	SALARIES, TEACHERS - K-3	1,283,866.00	1,349,226.00	65,360.00	5.091%
A 2110.122	SALARIES, TEACHERS - 4-6	1,227,080.00	1,276,492.00	49,412.00	4.027%
A 2110.125	SALARIES, TEACHING ASSTS - K-6	101,796.00	105,237.00	3,441.00	3.380%
A 2110.130	SALARIES, TEACHERS - 7-12	3,683,216.00	3,587,504.00	-95,712.00	-2.599%
A 2110.131	SALARIES, TEACHING ASSTS - 7-12	43,000.00		-43,000.00	-100.000%
A 2110.132	SALARIES, SUPERVISION		500.00	500.00	
A 2110.133	SALARIES, STUDY HALL/DETENTION	2,000.00	2,000.00	- 20.000.00	45.45.40/
A 2110.134	SALARIES, EXTRA COVERAGE - 7-12	65,000.00	95,000.00	30,000.00	46.154%
A 2110.135	SALARIES, HOME TEACHING	50,000.00	25,000.00 750.00	-25,000.00 750.00	-50.000%
A 2110.136 A 2110.140	SALARIES, MUSIC STIPENDS SALARIES, SUBSTITUTE TEACHERS	120,000.00	120,000.00	750.00	
A 2110.141	SALARIES, TEACHING ASST SUBSTITUTE	6,000.00	15,000.00	9,000.00	150.000%
A 2110.152	SALARY, STRATEGIC PLANNING COORD. STIPEND	5,330.00	13,000.00	-5,330.00	-100.000%
A 2110.153	SALARY, DATA ADMINISTRATOR STIPEND	4,728.00	4,870.00	142.00	3.003%
A 2110.155	SALARY, DATA PROTECTION OFFICER STIPEND	5,693.00	5,865.00	172.00	3.021%
A 2110.156	Salary, Dir of Athletics/Dean of Students	40,000.00	70,000.00	30,000.00	75.000%
A 2110.160	SALARIES, TEACHER AIDES	406,088.00	461,473.00	55,385.00	13.639%
A 2110.160-6	SALARIES, TEACHER AIDES, O.T.	3,000.00	3,500.00	500.00	16.667%
A 2110.160-7	SALARIES, LONGEVITY	13,075.00	13,100.00	25.00	0.191%
A 2110.161	SALARIES, TEACHER AIDE SUBSTITUTE	9,500.00	10,000.00	500.00	5.263%
A 2110.162	SALARIES, EVENT CHAPERONE		750.00	750.00	
A 2110.163	SALARIES, DATA ADMINISTRATOR STIPEND	5,624.00		-5,624.00	-100.000%
A 2110.200	EQUIPMENT - DISTRICT-WIDE	5,000.00	5,000.00	-	
A 2110.200-1	EQUIPMENT - JR/SR HS	10,000.00	10,000.00	-	
A 2110.200-4	EQUIPMENT - CS	5,000.00	5,000.00	-	
A 2110.400	CONTRACTUAL - DISTRICT WIDE	22,500.00	25,000.00	2,500.00	11.111%
A 2110.400-1	CONTRACTUAL - JR/SR HS CONTRACTUAL - Online Learning	5,000.00	5,000.00	-	
A 2110.400-1-09 A 2110.400-1-10	CONTRACTUAL - Unline Learning CONTRACTUAL - HS GRADUATION	6,000.00 4,000.00	6,000.00	-	
A 2110.400-1-10 A 2110.400-1-22	CONTRACTUAL - HS GRADUATION CONTRACTUAL - JR/SR HS, MUSIC/THEATER	1,000.00	4,000.00 1,000.00		
A 2110.400-3	CONTRACTUAL - SS	650.00	650.00		
A 2110.400-4	CONTRACTUAL - CS	650.00	400.00	-250.00	-38.462%
A 2110.405	SCHOOL RESOURCE OFFICER	112,000.00	117,000.00	5,000.00	4.464%
A 2110.406-1	SOFTWARE & SUPPORT - JR/SR HS	500.00	500.00	-	
A 2110.420-1	EQUIPMENT REPAIR - JR/SR HS	5,000.00	5,000.00	-	
A 2110.420-3	EQUIPMENT REPAIR - SS	500.00	500.00	-	
A 2110.420-4	EQUIPMENT REPAIR - CS	500.00	500.00	-	
A 2110.430-1	TRAVEL & CONFERENCE - JR/SR HS	4,000.00	5,000.00	1,000.00	25.000%
A 2110.430-3	TRAVEL & CONFERENCE - SS	1,000.00	1,000.00	-	
A 2110.430-4	TRAVEL & CONFERENCE - CS	1,900.00	1,000.00	-900.00	-47.368%
A 2110.435	MILEAGE, HOME TEACHING	1,000.00	1,000.00	-	
A 2110.450	MATERIALS & SUPPLIES - DISTRICT WIDE	5,300.00	5,500.00	200.00	3.774%
A 2110.450-1	MATERIAL & SUPPLIES - JR/SR HS	12,000.00	12,000.00	-	
A 2110.450-1-11	MATERIAL & SUPPLIES - JR/SR HS, AGRICULTURE	2,500.00	2,500.00	-	
A 2110.450-1-12	MATERIAL & SUPPLIES - JR/SR HS, ART	13,000.00	13,000.00	-	
A 2110.450-1-15 A 2110.450-1-16	MATERIAL & SUPPLIES - JR/SR HS, ENGLISH MATERIAL & SUPPLIES - JR/SR HS, LANGUAGE	1,800.00 4,000.00	1,800.00 4,000.00		
A 2110.450-1-10 A 2110.450-1-17	MATERIAL & SUPPLIES - JR/SR HS, HEALTH	1,200.00	1,200.00		
A 2110.450-1-17 A 2110.450-1-18	MATERIAL & SUPPLIES - JR/SR HS, PHYS ED	6,000.00	6,000.00	<u> </u>	
A 2110.450-1-18	MATERIAL & SUPPLIES - JR/SR HS, MATH	2,000.00	2,000.00		
A 2110.450-1-22	MATERIAL & SUPP - JR/SR HS, MUSIC/ THEATER	15,000.00	12,000.00	-3,000.00	-20.000%
A 2110.450-1-23	MATERIAL & SUPPLIES - JR/SR HS, SCIENCE	13,000.00	13,000.00	-	
A 2110.450-1-25	MATERIAL & SUPP - JR/SR HS, SOCIAL STUDIES	1,800.00	1,800.00	-	
A 2110.450-1-26	MATERIAL & SUPPLIES - TECH ED	14,000.00	14,000.00	-	
A 2110.450-1-28	MATERIAL & SUPPLIES - FACS	5,300.00	5,300.00	-	
A 2110.450-3	MATERIAL & SUPPLIES - SS	22,325.00	22,325.00	-	
A 2110.450-4	MATERIAL & SUPPLIES - CS	20,000.00	21,900.00	1,900.00	9.500%
A 2110.450-9	MATERIAL & SUPPLIES, PRE-K	5,000.00	5,000.00	-	
A 2110.480-1	TEXTBOOKS - JR/SR HS	27,500.00	27,500.00	-	
A 2110.480-3	TEXTBOOKS - SS	22,150.00	22,150.00	-	
A 2110.480-4	TEXTBOOKS - CS	25,000.00	25,000.00		•
A 2110.490	BOCES SERVICES, REGULAR ED	290,000.00	218,405.91	-71,594.09	-24.688%
A 2110.490-0-1234	BOCES - ARTS IN EDUCATION Regular School *	13,000.00	13,000.00	30,003,00	0.33551
2110	Regular School *	7,993,116.00	7,967,033.91	-26,082.09	-0.326%

	PINE PLAI	NS CSD			
	2025-2026 PROP	OSED BUDGET			
		2024 2025	2025 2025	5 II 6I 5	
		2024-2025	2025-2026	Dollar Change From	
Account	<u>Description</u>	Adopted Budget	Proposed Budget	2024-2025	Percent Change
A 2111.150	SALARIES, INSTRUCTIONAL - AI	644,671.00	537,592.00	-107,079.00	-16.610%
A 2111.400	CONTRACTUAL - AI	4,000.00	4,000.00	-	
A 2111.430	TRAVEL & CONFERENCE - AI	500.00	500.00	-	
A 2111.450	MATERIALS & SUPPLIES - AI	4,000.00	4,000.00	-	
A 2111.480	TEXTBOOKS - AI Academic Intervention *	5,000.00	5,000.00	-107.079.00	16 2600
2111	Academic intervention "	658,171.00	551,092.00	-107,079.00	-16.269%
A 2250.135	SALARIES, HOME TEACHING SPECIAL ED	30,000.00	30,000.00	-	
A 2250.150	SALARIES, TEACHERS - SPECIAL ED	1,081,013.00	1,135,536.00	54,523.00	5.044%
A 2250.151	SALARIES, TEACHING ASSTS - SPECIAL ED	320,851.00	333,267.00	12,416.00	3.870%
A 2250.152	SALARIES, SPEECH	313,066.00	321,294.00	8,228.00	2.6289
A 2250.153	SALARIES, CSE TESTING	2,000.00	2,000.00	-	
A 2250.158	SALARY, DIRECTOR - SPECIAL EDUCATION	119,477.00	124,256.00	4,779.00	4.000%
A 2250.158-7	SALARY, DIRECTOR SP ED - LONGEVITY	3,536.00	6,900.00	3,364.00	95.136%
A 2250.160	SALARIES, TEACHER AIDES - SP ED	118,392.00	116,377.00	-2,015.00	-1.702%
A 2250.160-7	SALARIES, T AIDES, SP ED - LONGEVITY	4,297.00	4,250.00	-47.00	-1.094%
A 2250.162	SALARIES, CLERICAL - SPECIAL ED	105,991.00	108,335.00	2,344.00	2.212%
A 2250.162-6	SALARIES, CLERICAL - SP ED - OT	500.00	500.00	-	
A 2250.162-7	SALARIES, CLERICAL - SP ED - LONGEVITY	3,726.00	9,100.00	5,374.00	144.230%
A 2250.200	EQUIPMENT - SPECIAL ED	10,000.00	10,000.00	-	
A 2250.400	CONTRACTUAL - SPECIAL ED	211,200.00	232,778.00	21,578.00	10.217%
A 2250.401	HEARING EXPENSE - SP ED	10,000.00	10,000.00	-	
A 2250.407	EVALUATIONS - SPECIAL ED	10,000.00	10,000.00	-	
A 2250.412	CONTRACTUAL - OT/PT	203,000.00	209,563.00	6,563.00	3.233%
A 2250.413	CONTRACTUAL - SPEECH	10,000.00	10,000.00	-	
A 2250.430	TRAVEL & CONFERENCE, SPECIAL ED	4,000.00	4,000.00	-	
A 2250.435	MILEAGE - HOME TEACHING - SP ED	3,200.00	3,200.00	-	
A 2250.450	MATERIALS & SUPPLIES - SPECIAL ED	35,000.00	36,000.00	1,000.00	2.857%
A 2250.471	TUITION CHARGES - PUBLIC SCHOOLS	25,000.00	25,000.00	-	
A 2250.472	TUITION CHARGES - OTHER SCHOOLS	1,236,280.00	1,257,663.00	21,383.00	1.730%
A 2250.480	TEXTBOOKS - SPECIAL EDUCATION	5,000.00	5,000.00	-	
A 2250.490	BOCES SERVICES - SPECIAL ED	857,525.00	1,083,245.00	225,720.00	26.322%
2250	Programs for Handicapped Children *	4,723,054.00	5,088,264.00	365,210.00	7.732%
A 2280.490	BOCES SERVICES - CAREER / TECH ED	672,500.00	690,000.00	17,500.00	2.602%
2280	Occupational Education Grades 10-12 *	672,500.00	690,000.00	17,500.00 17.500.00	2.602%
	Occupational Education Grades 10 12	0,2,300.00	030,000.00	17,500.00	2.002
A 2330.150	SALARIES, TEACHERS - SUMMER SCHOOL		41,000.00	41,000.00	
A 2330.151	SALARIES, TEACHER ASSISTANTS - SUMMER SCHOOL		7,000.00	7,000.00	
A 2330.152	SALARIES, SOCIAL WORKER - SUMMER SCHOOL	4,500.00	4,500.00	-	
A 2330.153	SALARIES, SPEECH - SUMMER SCHOOL	1,100.00	1,100.00	-	
A 2330.155	SALARIES, PRINCIPALS - SUMMER SCHOOL	7,000.00	8,347.00	1,347.00	19.243%
A 2330.160	SALARIES, TEACHER AIDES - SUMMER SCHOOL		3,720.00	3,720.00	
A 2330.400	CONTRACTUAL - SUMMER SCHOOL	2,500.00		-2,500.00	-100.000%
A 2330.450	MATERIALS & SUPP - SUMMER SCHOOL		5,000.00	5,000.00	
A 2330.480	TEXTBOOKS - SUMMER SCHOOL	2,000.00		-2,000.00	-100.000%
2330	Special Schools *	17,100.00	70,667.00	53,567.00	313.257%
A 2610.150	SALARIES, LIBRARIANS	101 700 00	100 002 00	6 202 00	2 2070
A 2610.150 A 2610.151	SALARIES, LIBRARIANS SALARIES, TEACHING ASSTS - LIBRARY	191,700.00 35,914.00	198,002.00 37,221.00	6,302.00 1,307.00	3.287% 3.639%
A 2610.151 A 2610.400-1	CONTRACTUAL - LIBRARY, JR/SR HS	100.00	100.00	1,507.00	3.039%
A 2610.400-1 A 2610.400-3	CONTRACTUAL - LIBRARY, JR/SR HS CONTRACTUAL - LIBRARY, SS	100.00	100.00	-	
A 2610.400-3 A 2610.400-4	CONTRACTUAL - LIBRARY, SS CONTRACTUAL - LIBRARY, CS	100.00	100.00	-	
A 2610.400-4 A 2610.430	TRAVEL & CONFERENCE - LIBRARY	400.00	400.00	-	
A 2610.430 A 2610.450-1	MATERIALS & SUPPLIES - LIBRARY, HS	3,200.00	3,200.00	-	
A 2610.450-1	MATERIALS & SUPPLIES - LIDRARY, IIS	1 200 00	1 200.00	-	

1,800.00

1,800.00

5,000.00

4,775.00

3,000.00

1,125.00

450.00

300.00

850.00

2,600.00

1,075.00

34,700.00

288,989.00

1,800.00

1,800.00

5,000.00

4,775.00

3,000.00

1,125.00

450.00

300.00

850.00

675.00

8,284.00

1.945%

2.867%

2,600.00

1,075.00

35,375.00

297,273.00

A 2610.450-3

A 2610.450-4

A 2610.460-1

A 2610.460-3

A 2610.460-4

A 2610.461-1

A 2610.461-3

A 2610.461-4

A 2610.462-1

A 2610.462-3

A 2610.462-4

A 2610.490

2610

MATERIALS & SUPPLIES - LIBRARY, SS

MATERIALS & SUPPLIES - LIBRARY, CS

LIBRARY PERIODICALS - JR/SR HS

LIBRARY BOOKS - JR/SR HS

LIBRARY PERIODICALS - SS

LIBRARY PERIODICALS - CS

LIBRARY MEDIA - JR/SR HS

BOCES SERVICES - LIBRARY

LIBRARY BOOKS - SS

LIBRARY BOOKS - CS

LIBRARY MEDIA - SS

LIBRARY MEDIA - CS

School Library

1		PLAINS CSD			
	2025-2026 Pl	ROPOSED BUDGET			
		2024-2025 2025-2026	Dollar Change From		
<u>Account</u>	<u>Description</u>	Adopted Budget	Proposed Budget	2024-2025	Percent Change
A 2611.420	EQUIPMENT REPAIR - A/V	600.00	600.00	-	
A 2611.450	MATERIALS & SUPPLIES - A/V	2,000.00	2,000.00	-	
A 2611.463-1	FILM LIBRARY - JR/SR HS	500.00	500.00	-	
2611	Audio Visual *	3,100.00	3,100.00	0.00	0.0009
A 2630.150	SALARIES, INSTRUCTIONAL TECHNOLOGY	70,841.00	74,225.00	3,384.00	4.7779
A 2630.161 A 2630.162	SALARY, NETWORK SPECIALIST - IT	97,787.00	100,786.00	2,999.00	3.0679 9.5369
A 2630.163	SALARY, CLERICAL - IT SALARY, IT TECHNICIAN	53,838.00 66,322.00	58,972.00 68,505.00	5,134.00 2,183.00	3.2929
A 2630.167	SALARY, DIRECTOR OF TECHNOLOGY	118,070.00	127,643.00	9,573.00	8.1089
A 2630.220	HARDWARE - IT	225,000.00	225,000.00	-	0.1007
A 2630.400	CONTRACTUAL - IT	70,000.00	70,000.00	-	
A 2630.405	DISTRICT WEB SITE	4,200.00	4,200.00	-	
A 2630.430	TRAVEL & CONFERENCE - IT	2,200.00	3,000.00	800.00	36.3649
A 2630.450	MATERIALS & SUPPLIES - IT	18,000.00	18,000.00	-	
A 2630.455	Printer Cartridges - District Wide	10,500.00	17,000.00	6,500.00	61.905%
A 2630.460-1	Instructional Software - JR/SR HS	3,000.00	3,000.00	-	
A 2630.460-3	Instructional Software - SS	6,000.00	6,000.00	-	
A 2630.460-4	Instructional Software - CS	3,500.00	3,500.00	-	
A 2630.460-5	Instructional Software - SpEd	10,500.00	10,500.00	-	
A 2630.463	SOFTWARE - IT	6,000.00	6,000.00	-	
A 2630.490	BOCES SERVICES - IT	536,950.00	563,798.00	26,848.00	5.000%
2630	Computer-Assisted Instruction *	1,302,708.00	1,360,129.00	57,421.00	4.408%
A 2805.160	SALARY, ATTENDANCE - CLERICAL	34,455.00	37,576.00	3,121.00	9.058%
A 2805.160-7	SALARY, ATTENDANCE, LONGEVITY	3,113.00	3,450.00	337.00	10.8269
A 2805.165	SALARY, MS/HS SUBSTITUTE CALLING	4,569.00	4,707.00	138.00	3.020%
A 2805.450	MATERIALS & SUPPLIES - ATTENDANCE	300.00	300.00	-	
2805	Attendance - Regular School *	42,437.00	46,033.00	3,596.00	8.474%
A 2810.150	SALARIES, GUIDANCE	322,799.00	337,006.00	14,207.00	4.401%
A 2810.160	SALARIES, GUIDANCE - CLERICAL	52,996.00	53,976.00	980.00	1.849%
A 2810.400	CONTRACTUAL - GUIDANCE	500.00	500.00	-	
A 2810.430	TRAVEL & CONFERENCE - GUIDANCE	200.00	200.00	-	
A 2810.450	MATERIALS & SUPPLIES - GUIDANCE	2,000.00	2,000.00	-	
2810	Guidance - Regular School *	378,495.00	393,682.00	15,187.00	4.0129
A 2815.160	SALARIES, NURSES	228,555.00	241,352.00	12,797.00	5.599%
A 2815.160-6	SALARIES, NURSES - OT	2,500.00	2,500.00	-	
A 2815.160-7	SALARIES, NURSES - LONGEVITY	6,000.00	12,000.00	6,000.00	100.000%
A 2815.161	SALARIES, NURSE SUBSTITUTES	2,000.00	2,000.00	1 000 00	4.0640
A 2815.162	SALARIES, HEALTH AIDES	22,451.00	21,359.00	-1,092.00	-4.864%
A 2815.200	EQUIPMENT - HEALTH OFFICE	2,000.00	2,000.00	-	
A 2815.400 A 2815.404	CONTRACTUAL - HEALTH OFFICE HEALTH SERVICES - OTHER DISTRICTS	1,300.00 80,000.00	1,300.00	5,000.00	6.250%
A 2815.430	TRAVEL & CONFERENCE - HEALTH OFFICE	1,000.00	85,000.00 1,000.00	5,000.00	0.2307
A 2815.449	PHYSICIAN'S SERVICES, DISTRICT	19,500.00	22,000.00	2,500.00	12.8219
A 2815.450	MATERIALS & SUPPLIES, HEALTH OFFICE	25,000.00	25,000.00	2,300.00	12.621/
2815	Health Services - Regular School *	390,306.00	415,511.00	25,205.00	6.458%
A 2820.155	SALARIES, PSYCHOLOGISTS	146,668.20	152,535.00	5,866.80	4.000%
A 2820.400	CONTRACTUAL - PSYCHOLOGISTS	500.00	500.00	5,000.00	7.0007
A 2820.430	TRAVEL & CONF - PSYCHOLOGISTS	1,500.00	1,500.00	-	
A 2820.450	MATERIALS & SUPPLIES - PSYCHOLOGISTS	1,000.00	1,000.00	-	
	Psychological Services - Regular School *	149,668.20	155,535.00	5,866.80	3.920%
2820	CALABIES COCIAL MODIFES	247,852.00	250 520 00	11 (70.00	4 74 20
		/47.857.00	259,530.00	11,678.00	4.7129
A 2825.150	SALARIES - SOCIAL WORKERS CONTRACT MENTAL HEALTH CLINIC		105 000 00	5,000,00	E 0000
A 2825.150 A 2825.412	CONTRACT, MENTAL HEALTH CLINIC	100,000.00	105,000.00	5,000.00	5.000%
A 2825.150 A 2825.412 A 2825.430 A 2825.450	CONTRACT, MENTAL HEALTH CLINIC TRAVEL & CONFERENCES, SOCIAL WRKR	100,000.00 1,500.00	1,500.00	5,000.00	5.000%
A 2825.150 A 2825.412	CONTRACT, MENTAL HEALTH CLINIC	100,000.00		5,000.00 - - 16,678.00	
A 2825.150 A 2825.412 A 2825.430 A 2825.450 2825	CONTRACT, MENTAL HEALTH CLINIC TRAVEL & CONFERENCES, SOCIAL WRKR MATERIALS & SUPPLIES - SOCIAL WORK Social Work Services - Regular School *	100,000.00 1,500.00 250.00 349,602.00	1,500.00 250.00 366,280.00	16,678.00	5.0009 4.7719 2.8049
A 2825.150 A 2825.412 A 2825.430 A 2825.450	CONTRACT, MENTAL HEALTH CLINIC TRAVEL & CONFERENCES, SOCIAL WRKR MATERIALS & SUPPLIES - SOCIAL WORK	100,000.00 1,500.00 250.00	1,500.00 250.00	-	

PINE PLAINS CSD
2025-2026 DRODOSED BLIDGET

	2025-2026 PROPO	DSED BODGET			
		2024-2025	2025-2026	Dollar Change From	
<u>Account</u>	<u>Description</u>	Adopted Budget	Proposed Budget	2024-2025	Percent Change
A 2855.153-1-31	COACHES-BASEBALL-BOYS	12,697.36	12,956.00	258.64	2.037%
A 2855.153-1-32	COACHES-BASKETBALL-BOYS	12,946.96	13,211.00	264.04	2.039%
A 2855.153-1-33	COACHES-BASKETBALL-GIRLS	12,946.96	13,211.00	264.04	2.039%
A 2855.153-1-34	COACHES-CHEERLEADING	1,835.00	1,872.00	37.00	2.016%
A 2855.153-1-35	COACHES-CROSS COUNTRY COACHES-FIELD HOCKEY-GIRLS	4,539.60	4,632.00	92.40	2.035%
A 2855.153-1-36 A 2855.153-1-37	SALARIES, COACHES-FOOTBALL	8,843.12 20,655.44	9,024.00 18,556.00	180.88 -2,099.44	2.045%
A 2855.153-1-38	COACHES-GOLF	4,988.58	10,181.00	5,192.42	104.086%
A 2855.153-1-39	COACHES-SOCCER-BOYS	3,854.54	9,024.00	5,169.46	134.114%
A 2855.153-1-40	COACHES-SOCCER-GIRLS	8,843.12	9,024.00	180.88	2.045%
A 2855.153-1-41	COACHES-SOFTBALL-GIRLS	12,697.36	9,024.00	-3,673.36	-28.930%
A 2855.153-1-42	COACHES-TENNIS	4,539.60	4,632.00	92.40	2.035%
A 2855.153-1-43	COACHES-TRACK & FIELD-SPRING	12,697.36	13,211.00	513.64	4.045%
A 2855.153-1-44	COACHES-TRCK & FIELD-WINTER	12,697.36	13,211.00	513.64	4.045%
A 2855.153-1-45	COACHES-VOLLEYBALL-GIRLS	12,697.36	13,211.00	513.64	4.045%
A 2855.153-1-46	COACHES-JV LAX BOYS	3,854.24		-3,854.24	-100.000%
A 2855.153-1-48	COACHES-UNIFIED BASKETBALL	3,854.24	3,932.77	78.53	2.037%
A 2855.154-1	Game Staff - Additional Sports	4,888.00	4,000.00	-888.00	-18.167%
A 2855.154-1-32	GAME STAFF-BASKETBALL-BOYS	4,160.00	4,500.00	340.00	8.173%
A 2855.154-1-33	GAME STAFF-BASKETBALL-GIRLS	3,328.00	3,300.00	-28.00	-0.841%
A 2855.154-1-37	GAME STAFF-FOOTBALL	2,444.00	2,400.00	-44.00	-1.800%
A 2855.154-1-45	GAME STAFF-VOLLEYBALL-GIRLS	1,872.00	1,900.00	28.00	1.496%
A 2855.160	SALARY, ATHLETICS - CLERICAL	47,207.00	48,073.00	866.00	1.834%
A 2855.160-7	SALARY, ATHLETICS - CLERICAL, LONGEV.	5,241.00	5,000.00	-241.00	-4.598%
A 2855.161	SALARY, ATHLETIC TRAINER	52,193.00	54,118.00	1,925.00	3.688%
A 2855.200	EQUIPMENT, SPORTS	10,000.00	10,000.00	-	
A 2855.400	CONTRACTUAL, SPORTS	10,500.00	10,500.00	-	
A 2855.405	LEAGUE DUES, SPORTS	5,000.00	5,000.00	3 000 00	150,000%
A 2855.416 A 2855.422-1	ENTRY FEES, SPORTS	2,000.00 8,000.00	5,000.00 8,000.00	3,000.00	150.000%
A 2855.430	EQUIPMENT RECONDITIONING TRAVEL & CONF - ATHLETICS DIRECTOR	1,000.00	1,000.00	-	
A 2855.448-1	CPR Training	1,500.00	1,500.00	-	
A 2855.450-1	MATERIAL & SUPPL-SPORTS, ALL	21,000.00	23,000.00	2,000.00	9.524%
A 2855.450-1-37	MATERIAL & SUPPL-FOOTBALL-BOYS	2,000.00	2,000.00	2,000.00	3.3247
A 2855.451-1-31	UNIFORMS	8,375.00	5,375.00	-3,000.00	-35.821%
A 2855.490	BOCES SERVICES, SPORTS	40,000.00	57,750.00	17,750.00	44.375%
2855	Interscholastic Athletics *	385,896.20	411,328.77	25,432.57	6.591%
		,	•	,	
A 5510.160	SALARIES, BUS DRIVERS	992,775.00	1,013,175.00	20,400.00	2.055%
A 5510.160SUMM	SALARIES, BUS DRIVERS-SUMMER	30,000.00	20,000.00	-10,000.00	-33.333%
A 5510.160-6	SALARIES, BUS DRIVERS - OT	35,000.00	35,000.00	-	
A 5510.160-7	SALARIES, LONGEVITY	50,000.00	54,750.00	4,750.00	9.500%
A 5510.161	SALARIES, SUBSTITUTE DRIVERS	10,000.00	10,000.00	-	
A 5510.162	SALARIES, BUS DRIVERS - EXTRA TIME	15,000.00	15,000.00	-	
A 5510.162-5	SALARIES, EXTRA TIME - ATHLETICS	20,000.00	20,000.00	-	
A 5510.162-8	SALARIES, EXTRA TIME - FIELD TRIPS	15,000.00	15,000.00	-	
A 5510.163	SALARY, TRANSPORTATION SECRETARY	24,281.00		-24,281.00	-100.000%
A 5510.164	SALARY, HEAD BUS DRIVER		65,200.00	65,200.00	
A 5510.164-7	SALARY, HEAD BUS DRIVER, LONGEVITY	75 706 00	2,500.00	2,500.00	400 0000
A 5510.165	SALARY, TRANSPORTATION SUPERVISOR	75,706.00		-75,706.00	-100.000%
A 5510.165-7 A 5510.166	SALARY, TRANSPORTATION SUPERVISOR-LONGEVITY	3,526.00		-3,526.00	-100.000%
A 5510.166 A 5510.166-6	SALARY, DISPATCHER SALARY, DISPATCHER, OT	24,281.00 2,500.00		-24,281.00 -2,500.00	-100.000% -100.000%
A 5510.168	SALARY, ASST. SUPERVISOR OF TRANSPORTATION	2,300.00	67,200.00	67,200.00	-100.000%
A 5510.168-7	SALARY, ASST. SUPERVISOR OF TRANSPORTATION SALARY, ASST. SUPERVISOR OF TRANSPLONGEVITY		5,000.00	5,000.00	
A 5510.400	CONTRACTUAL - TRANSPORTATION	30,000.00	30,000.00	3,000.00	
A 5510.401	CONTRACTUAL, BUS WASH SYSTEM	16,500.00	19,500.00	3,000.00	18.182%
A 5510.402	INSURANCE - BUS FLEET	94,500.00	115,290.00	20,790.00	22.000%
A 5510.403	DMV FEES	1,000.00	1,000.00	-	22.0007
A 5510.405	CONTRACTUAL - ELECTRONIC COMMUNICATION	1,800.00	1,800.00	-	
A 5510.420	EQUIPMENT REPAIR - TRANSPORTATION	20,000.00	30,000.00	10,000.00	50.000%
A 5510.421	MAINT. AGREEMENTS - FUEL SYST	1,300.00	1,000.00	-300.00	-23.077%
A 5510.422	MAINT. AGREEMENTS - RADIOS	30,000.00	15,000.00	-15,000.00	-50.000%
A 5510.430	TRAVEL & CONF - TRANSPORTATION	2,000.00	3,000.00	1,000.00	50.000%
A 5510.449	PHYSICIAN'S SERVICES	12,000.00	12,000.00	_,;;;;;;	22.2307.
A 5510.500	MATERIALS & SUPP - TRANSPORTATION	5,300.00	5,300.00	-	
A 5510.502	PARTS - TRANSPORTATION	110,000.00	115,000.00	5,000.00	4.545%
A 5510.503	GAS/DIESEL FUEL - TRANSPORTATION	225,000.00	225,000.00	-,	
-	MOTOR OIL - TRANSPORTATION	4,000.00	6,000.00		

	PINE PLAINS CSD 2025-2026 PROPOSED BUDGET					
		2024-2025	2025-2026	Dollar Change From		
Account Account	<u>Description</u>	Adopted Budget	Proposed Budget	<u>2024-2025</u>	Percent Change	
A 5510.505	TIRES - TRANSPORTATION District Transportation Services *	37,100.00	40,000.00	2,900.00	7.817%	
5510	District Transportation Services *	1,888,569.00	1,942,715.00	54,146.00	2.867%	
A 5530.160	SALARIES, MECHANICS	114,512.00	66,436.00	-48,076.00	-41.983%	
	-	5,000.00		-46,076.00	-41.965%	
A 5530.160-6	SALARIES, MECHANICS - OT	,	5,000.00	2 400 00	2.0000/	
A 5530.161	SALARY, HEAD MECHANIC	80,000.00	82,400.00	2,400.00	3.000%	
A 5530.162	SALARY, AUTO MECHANIC HELPER		52,770.00	52,770.00		
A 5530.200	EQUIPMENT - BUS GARAGE		11,500.00	11,500.00		
A 5530.419	UNIFORM CLEANING/PURCHASING	4,770.00	5,200.00	430.00	9.015%	
A 5530.426	BUILDING REPAIRS - BUS GARAGE	1,000.00	1,000.00	-		
A 5530.441	UTILITIES, ELECTRICITY - BUS GARAGE	37,100.00	37,100.00	-		
A 5530.443	UTILITIES, PROPANE - BUS GARAGE	21,200.00	25,000.00	3,800.00	17.925%	
A 5530.444	WATER - BUS GARAGE	5,000.00	2,000.00	-3,000.00	-60.000%	
A 5530.445	SEPTIC - BUS GARAGE	500.00	1,000.00	500.00	100.000%	
A 5530.446	RUBBISH REMOVAL - BUS GARAGE	7,700.00	7,700.00	-		
A 5530.447	TELEPHONE - BUS GARAGE	500.00	500.00	-		
A 5530.450	MATERIALS & SUPPLIES - BUS GARAGE	2,500.00	2,500.00	-		
A 5530.451	TOOLS - BUS GARAGE	5,000.00	6,000.00	1,000.00	20.000%	
5530	Garage Building *	284,782.00	306,106.00	21,324.00	7.488%	
	oo	20-17-02:00	220,200,00		21-00/0	
A 5540.400	CONTRACT TRANSPORTATION	2,000.00	2,000.00			
A 5540.400 A 5540.490	COOPERATIVE TRANSP BOCES	400,000.00	500,000.00	100,000.00	25.000%	
		,				
5540	Contract Transportation *	402,000.00	502,000.00	100,000.00	24.876%	
55	Total Pupil Transportation **	2,575,351.00	2,750,821.00	175,470.00	6.813%	
	Duaguaga Faralassaa Damafita					
A 9098.999	Program Employee Benefits Total Employee Benefits	10,253,846.00	10,424,741.00	170,895.00	1.67%	
A 0001 0F0	TRANSFER TO SPECIAL AID FUND	F0 000 00	FF 000 00	Г 000 00	10.0000/	
A 9901.950	TRANSFER TO SPECIAL AID FUND	50,000.00	55,000.00	5,000.00	10.000%	
A 9901.970 99	TRANSFER TO CAFETERIA FUND Total Interfund Transfers **	100,000.00 150,000.00	120,000.00 175,000.00	20,000.00 25,000.00	20.000% 16.667%	
Totals for Program Compo	onents:	30,449,339.40	31,284,490.68	835,151.28	2.74%	

	PINE PLAINS CSD
2025	202C DRODOCED BURGET

	2025-2026 PROPO	SED BUDGET			
		2024-2025	2025-2026	Dollar Change From	
Account	Description	Adopted Budget	Proposed Budget	2024-2025	Percent Change
Capital Components					
A 1620.160	SALARIES, CUSTODIAL	708,613.81	728,040.00	19,426.19	2.741%
A 1620.160-6	SALARIES, CUSTODIAL O.T.	3,500.00	4,000.00	500.00	14.286%
A 1620.160-7	SALARIES, CUSTODIAL LONGEVITY	29,100.00	34,400.00	5,300.00	18.213%
A 1620.161	SALARIES, CUSTODIAL SUBSTITUTES	8,500.00	15,000.00	6,500.00	76.4719
A 1620.162	SALARY, HEAD CUSTODIAN	59,061.17	60,154.00	1,092.83	1.850%
A 1620.162-6	SALARY, HEAD CUSTODIAN, O.T.	250.00	500.00	250.00	100.000%
A 1620.162-7	SALARY, HEAD CUSTODIAN, LONGEVITY	4,133.00	4,100.00	-33.00	-0.798%
A 1620.163	SALARIES, SUMMER - EXTRA HELP	28,000.00	28,000.00	-	
A 1620.165	SALARY, DIRECTOR OF FACILITIES	90,025.00	92,725.00	2,700.00	2.999%
A 1620.165-7	SALARY, DIR OF FACILITIES - LONGEVITY	5,000.00	5,000.00	-	
A 1620.165-8	SALARY, DIR OF FACILITIES - ADMIN. TRANSP. STIPEND	15,000.00	15,000.00	-	
A 1620.200	EQUIPMENT - OPERATIONS	9,500.00	10,000.00	500.00	5.2639
A 1620.400	CONTRACTUAL - OPERATIONS	30,500.00	30,500.00	-	
A 1620.403	FEES & LICENSES	2,000.00	2,000.00	-	
A 1620.421	MAINT AGREEMENT - PHONE SYSTEM	11,150.00	11,150.00	-	
A 1620.430	TRAVEL & CONFERENCE - OPERATIONS	1,500.00	1,500.00	-	
A 1620.441	ELECTRICITY	120,000.00	120,000.00	-	
A 1620.442	FUEL OIL	100,000.00	100,000.00	-	
A 1620.443	LP GAS	170,000.00	170,000.00	-	
A 1620.444	WATER	6,750.00	6,750.00	-	
A 1620.445	SEPTIC SYSTEM	10,000.00	10,000.00	-	
A 1620.446	RUBBISH REMOVAL	28,000.00	28,000.00	-	
A 1620.447	PHONE	24,000.00	48,000.00	24,000.00	100.0009
A 1620.448	PHONE REPAIRS	2,500.00	2,500.00	-	
A 1620.490	BOCES - TELECOMM SERVICES	77,586.00	74,600.00	-2,986.00	-3.849%
A 1620.550	MATERIALS & SUPPLIES - OPERATIONS	60,000.00	72,000.00	12,000.00	20.000%
1620	Total Operation of Plant *	1,604,668.98	1,762,645.00	157,976.02	9.845%
		,,,,,,,,,,,,,,,,,,,,,,,,,,,,,,,,,,,,,,,	, , , , , , , , , , , , , , , , , , , ,	. ,	
A 1621.160	SALARIES, MAINTENANCE	236,075.54	176,925.00	-59,150.54	-25.056%
A 1621.160-6	SALARIES, MAINTENANCE O.T.	15,000.00	15,000.00	-	
A 1621.160-7	SALARIES, MAINTENANCE - LONGEVITY	8,036.00	5,250.00	-2,786.00	-34.669%
A 1621.161	SALARIES, MAINTENANCE SUBSTITUTES	2,500.00	2,500.00	-	3037
A 1621.163	SALARIES, ASBESTOS PAY	7,000.00	8,400.00	1,400.00	20.0009
A 1621.167	SALARY, HEAD MAINTENANCE MECHANIC	- 7,000.00	82,200.00	82,200.00	20.0007
A 1621.167-7	SALARY, HEAD MAINTENANCE MECHANIC - LONGEVITY		6,526.00	6,526.00	
A 1621.200	EQUIPMENT - PLANT MAINTENANCE	37,000.00	58,000.00	21,000.00	56.757%
A 1621.400	GROUNDS - CONTRACTUAL	18,000.00	18,000.00	21,000.00	30.7377
A 1621.413	RENTALS - MAINTENANCE	1,000.00	1,000.00	_	
A 1621.420	EQUIPMENT REPAIRS	40,000.00	43,000.00	3,000.00	7.500%
A 1621.421	SECURITY / CLOCK CONTRACT	12,000.00	18,240.00		52.0009
A 1621.422	DISTRICT RADIOS - LEASE / MAINTENANCE	13,200.00	8,000.00		-39.3949
A 1621.423	HEATING CONTROLS	10,000.00	10,000.00		33.3347
A 1621.424	HEATING SYSTEM REPAIR	30,000.00	30,000.00		
A 1621.425	ELEVATOR MAINTENANCE	4,800.00	4,800.00		
A 1621.426	CONTRACTORS / BUILDING EXPENSE	30,000.00	30,000.00	_	
A 1621.427	ARCHITECT FEES	20,000.00	20,000.00		
A 1621.427 A 1621.428	UNDERGROUND TANKS	4,000.00	4,000.00		
A 1621.429	CONTRACTUAL - DISTRICT-WIDE SECURITY	25,000.00	25,000.00		
A 1621.429 A 1621.430	TRAVEL & CONFERENCE - MAINTENANCE	2,500.00	2,500.00	-	
A 1621.450	MAT & SUPP - DISTRICT-WIDE SAFETY/SECURITY	5,000.00	5,000.00	-	
A 1621.490	BOCES - SAFETY / RISK MANAGEMENT	42,515.00	41,000.00	-1,515.00	-3.563%
A 1621.490 A 1621.550	M&S - MAINTENANCE	65,000.00	80,000.00		23.077%
A 1621.551	M&S - GROUNDS	25,000.00	25,000.00		23.0777
1621	Total Maintenance of Plant *	653,626.54	631,615.00	-22,011.54	-3.368%
1021	Total Maintellance of Flant	033,020.34	031,013.00	-22,011.34	-3.306/
A 1930.400	JUDGMENTS & CLAIMS	15,000.00	15,000.00	-	
A 1964.400	REFUND OF REAL PROPERTY TAXES	10,000.00	10,000.00		
19	Total Special Items **	25,000.00	25,000.00	0.00	0.000%
A 0000 000	Capital Employee Benefits	4 000 717 77	4 000 011 5	40 000	
A 9098.999	Total Employee Benefits	1,069,517.00	1,080,211.00	10,694.00	1.00%
A 9711.600	PRINCIPAL: SERIAL BOND	145,000.00	145,000.00	-	
A 9711.700	INTEREST, SERIAL BOND	80,931.00	76,219.00	-4,712.00	-5.822%
97	Total Debt Service **	225,931.00	221,219.00	-4,712.00	-2.086%

	PIN	IE PLAINS CSD			
	2025-2026	PROPOSED BUDGET			
Account	Description	2024-2025 Adopted Budget	2025-2026 Proposed Budget	Dollar Change From 2024-2025	Percent Change
A 9950.900	TRANSFER TO CAPITAL FUND		100,000.00		Percent Change
		100,000.00	·		
9950	Total Interfund Transfers *	100,000.00	100,000.00	0.00	0.000%
Totals for Capital Components	:	3,678,743.52	3,820,690.00	141,946.48	3.86%
	Grand Totals:	37,689,744.00	38,712,336.00	1,022,592.00	2.71%
Component Percentage Analys	i <u>s</u>				
Administrative		9.45%	9.32%	<n a=""></n>	-0.13%
Capital		9.76%	9.87%	<n a=""></n>	0.11%
Program		80.79%	80.81%	<n a=""></n>	0.02%
	Budget to Budget Increase			\$ 1,022,592.00	2.71%

Pine Plains Central School District 2025-2026 REVENUE ESTIMATE / COMPARISON	Actual 2024-2025 Revenue Budget	Estimated 2025-2026 Revenue Budget	\$ Change	Percent Change
TOTAL STATE AID (BASED ON JANUARY 2025 LEGISLATIVE BUDGET)	6,497,593	8,526,534	2,028,941	31.23%
NON-TAX REVENUE	1,566,025	1,255,000	-311,025	-19.86%
Other Charges for Services	85,000	85,000	0	0.00%
Interest and Earnings	670,025	675,000	4,975	0.74%
Miscellaneous	415,000	270,000	-145,000	-34.94%
BOCES Refund	321,000	150,000	-171,000	-53.27%
Medicaid	75,000	75,000	0	0.00%
TOTAL STATE AID + NON-TAX REVENUE	8,063,618	9,781,534	1,717,916	21.30%
Real Property Taxes (including STAR)	27,021,126	27,885,802	864,676	3.20%
Penalties and Interest on Taxes	45,000	45,000	0	0.00%
Balance of District Wide Capital Project Funds	760,000	0		
Appropriated Fund Balance	1,800,000	1,000,000	-800,000	-44.44%
TOTAL REVENUE*	37,689,744	38,712,336	1,022,592	2.71%

*Revenue Estimates based upon information as of 01/21 2025. Subject to change upon Governer's Budget.

PROPERTY TAX REPORT CARD						
PINE PLAINS CENTRAL SCHOOL DISTRICT	BUDGETED 2024-2025	PROPOSED BUDGET 2025-2026	PERCENT CHANGE			
Total Budgeted Amount, not including Separate Propositions	\$37,689,744	\$38,712,336	2.71%			
A. Proposed Tax Levy to Support the Total Budgeted Amount	\$27,021,126	\$27,885,802	3.20%			
B. Tax Levy to Support Library Debt, if Applicable	\$0	\$0				
C. Tax Levy for Non-Excludable Propositions, if Applicable	\$0	\$0				
D. Total Tax Cap Reserve Amount Used to Reduce Current Year Levy, if Applicable	\$0	\$0				
E. Total Proposed School Year Tax Levy (A + B + C - D)	\$27,021,126	\$27,885,802				
F. Permissable Exclusions to the School Tax Levy Limit	\$4,194	\$0				
G. School Tax Levy Limit. <u>Excluding Levy for Permissable Exclusions</u>	\$27,016,932	\$27,885,802				
H. Total Proposed Tax Levy for School Purposes, <u>Excluding</u> Levy for Library Debt and/or Permissable Exclusions (E - B - F + B)	\$27,016,932	\$27,885,802				
I. Difference (G-H); (Negative value requires 60.0% voter approval)	\$0	\$0				
Public School Enrollment	800	783	2.12%			
Consumer Price Index (CPI)			2.95%			
	ACTUAL 2024-2025	ESTIMATED 2025-2026				
Adjusted Restricted Fund Balance	\$7,765,209	\$9,265,209				
Assigned Appropriated Fund Balance	\$1,800,000	\$1,000,000				
Adjusted Unrestricted Fund Balance	\$1,507,590	\$1,548,493				
Adjusted Unrestricted Fund Balance, as a Percent of the Total Budget	4.00%	4.00%				

SCHEDULE OF RESERVE FUNDS

Reserve Type	Reserve Name	Reserve Description	3/31/25 Actual Balance	6/30/25 Estimated Ending Balance	Intended Use of the Reserve in the 2025-2026 School Year
Capital	DWRRC 2019	To pay the cost of any object or purpose for which bonds may be issued.	\$2,300,000	\$0	Transfer to new Capital Reserve Fund - Prop on vote ballot on May 20, 2025.
Capital	DWRRC 2021	To pay the cost of any object or purpose for which bonds may be issued.	\$3,365,210	\$0	Transfer to new Capital Reserve Fund - Prop on vote ballot on May 20, 2025.
Capital	BUS RESERVE	For the cost of any object or purpose for which bonds may be issued.	\$2,000,000	\$2,000,000	Purchase of buses in 25/26.
Repair	Repair	To pay the cost of repairs to capital improvements or equipment.	\$750,000	\$750,000	For unexpected and emergency repairs.
Unemployment Insurance	Unemployment Insurance	To pay the cost of reimbursement to the State Unemployment Insurance Fund.	\$225,000	\$225,000	For future unemployment claims.
Insurance	Insurance	To pay liability, casualty, and other types of uninsured losses.	\$282,779	\$282,779	For unanticipated loss liability.
Tax Certiorari	Tax Certiorari	To establish a reserve fund for tax certiorari settlements	\$1,059,849	\$1,040,000	Payment of settled tax certiorari proceedings.
Employee Benefit Accrued Liability	EBALR	For the payment of accrued 'employee benefits' due upon termination of service.	\$223,275	\$225,000	No planned use in 2025-2026
Retirement Contribution	ERS Reserve	To fund employer retirement contributions to the State and Local Employees' Retirement System	\$2,430,685	\$2,500,000	For Employer retirement contributions.
Other Reserve	TRS Reserve	To fund employer retirement contributions to the NYS Teachers' Retirement System (TRS.)	\$1,305,618	\$1,315,700	For Employer retirement contributions.

Other

Official - as of 04/25/2025 02:17 PM

Remuneration

Employee

Benefits

Form Due May 12, 2025

Title

131301 - PINE PLAINS CSD

2025-2026 Salary Threshold = \$174,000

In response to legislative efforts to encourage greater cost sharing in service provision and local government administration, we now provide a section for districts that share administrative staff to highlight these efforts for the upcoming school year. Each sharing district should identify in the form the other district(s) with which they will be sharing administrative staff for school year 2025-2026.

If you will be sharing a <u>Superintendent</u>, list the other district (or districts) in the text box. If you will be sharing other administrative staff required to be reported, please send an email to <u>EMSCMGTS@nysed.gov</u> indicating the title of the staff persons(s) as well as the other district(s) involved in the cost-sharing.

The salaries, benefits and other compensation reported in the form should reflect <u>only</u> the financial support or commitment that <u>your</u> district will be making. They should **not** reflect the <u>total</u> amounts budgeted to be paid by all participating districts over the school year.

Report Estimated Salaries in the Budget for the 2025-2026 School Year

Sections 1608 and 1716 of the Education Law (Please read the instructions and definitions before completing this form.)

Salary

Superintendent of Scho	ols	217,548		82,539	
Please list the district	or districts with which	vou will			
be sharing a superinte	endent (if applicable):	you will			
so onamig a caponina	macin (ii appiicazio).				
		Associate, Assistant a	nd Deputy Superintendents		
(Example Titles	: Associate Superinter	ndent for Instruction, De	puty Superintendent, Assistar	nt Superintendent for Bu	usiness, etc.)

Title	Salary		Employee Benefits	Other Remuneration
		-		

Other Supervisory and Administrative Employees Scheduled to Receive \$174,000 or More in Salary

71.	
72.	
73.	
74.	
75.	
76.	
77.	
78.	
79.	
80.	
81.	
82.	
83.	
84.	
85.	
86.	
87.	
88.	
89.	
90.	
91.	
92.	
93.	
94.	
95.	
96.	
97.	
98.	
99.	

100.		
101.		
102.		
103.		
104.		
105.		
106.		
107.		
108.		
109.		
110.		
111.		
112.		
	ry: Administrative Compensation Information	
1313	01 - PINE PLAINS CSD	
113.		
114.		
115.		
116.		
117.		
118.		
119.		
120.		
121.		
122.		
123.		
124.		
125.		
126.		
127.		
128.		
129.		
130.		
131.		
132.		
133.		
134.		
135.		
136.		
137.		
138.		
139.		
140.		
141.		
142.		
143.		
144.		
145.		
146.		
147.		
148.		
149.		
150.		
151.		
152.		
153.		
154.		
155.		
156.		
157.		

2024-2025 Claim Year - Page 4 Official - as of 04/25/2025 02:17 PM

Salary: Administrative Compensation Information 2024-2025 - Page 5 131301 - PINE PLAINS CSD Official - as of 04/25/2025 02:17 PM

158.	
159.	
160.	
161.	
162.	
163.	
164.	
165.	
166.	
167.	
168.	
169.	
170.	
171.	
172.	
173.	
174.	
175.	
176.	
177.	
178.	
179.	
180.	
181.	
182.	
183.	
184.	
185.	
186.	
187.	
188.	
189.	
190.	

NY STATE - NEW YORK STATE REPORT CARD [2023 - 24]

The New York State Report Card is an important part of the Board of Regents' effort to create educational equity and raise learning standards for all students. Knowledge gained from the report card on a school's or district's strengths and weaknesses can be used to improve instruction and services to students. The report card provides information to the public on school/district staff, students, and measures of school and district performance as required by the Every Student Succeeds Act (ESSA). Fundamentally, ESSA is about creating a set of interlocking strategies to promote educational equity by providing support to districts and schools as they work to ensure that every student succeeds. New York State is committed to ensuring that all students succeed and thrive in school no matter who they are, where they live, where they go to school, or where they come from.

NYS DISTRICT AND SCHOOL ACCOUNTABILITY STATUSES

The link below provides a list of all NYS district and school statuses and support models, as well as subgroup statuses and support models, for the 2024-25 school year.

NYS District and School Accountability Statuses and Support Models (Excel, 770.79 kilobytes)

SECTION 1003 SCHOOL IMPROVEMENT FUNDS (2023-24)

The link below provides a list of all Local Education Agencies and public schools that received Section 1003 school improvement funds, including the amount of funds each school received and the types of strategies implemented in each school with such funds.

Section 1003 School Improvement Funds Data (74.01 kilobytes)

For information on the use of Title I School Improvement funds, see:

- 2023-24 Title I School Improvement Grant 1003 (Basic)
- 2023-24 Title I School Improvement Grant 1003 Coaching for Excellence Grant
- 2023-24 Title I School Improvement Grant 1003 High School Redesign (HSR) Continuation Grant
- 2023-24 Title I School Improvement Grant 1003 Targeted Support for Long-term Identified Schools Grant
- 2024 Title I School Improvement Grant 1003 (Planning)
- 2024 Title I School Improvement Grant 1003 Supplemental Support
- 2024 Title I School Improvement Grant 1003 Resource Allocation Review (RAR) Pilot
- 2020-24 NYSIP-PLC Phase III

NYS MEASURES OF INTERIM PROGRESS (MIP) AND LONG-TERM GOALS (2023-24)

ELEMENTARY/MIDDLE WEIGHTED AVERAGE PERFORMANCE

Subgroup	Subject	2023-24 Index	2023-24 State MIP	2023-24 State Long Term Goal
All Students	ELA	118.2	113.0	121.6
All students	Mathematics	130.3	115.3	123.5
American Indian or Alaska Native	ELA	115.8	110.1	118.5
Afficilitation Alaska Native	Mathematics	122.9	108.0	116.6
Asian or Native Hawaiian/Other Pacific Islander	ELA	172.5	160.8	164.4
Asian of Native Hawaiian Other Facility Islander	Mathematics	192.6	176.3	178.7
Black or African American	ELA	108.1	107.1	116.1
Diack Of African American	Mathematics	110.0	97.8	107.4
Hispanic or Latino	ELA	99.0	104.6	113.4

Subgroup	Subject	2023-24 Index	2023-24 State MIP	2023-24 State Long Term Goal
	Mathematics	107.8	101.1	110.5
Multiracial	ELA	124.9	110.5	118.7
Multiraciai	Mathematics	133.3	111.9	120.3
Milita	ELA	121.5	110.6	119.4
White	Mathematics	137.9	118.0	125.8
English Language Learner	ELA	80.6	78.2	89.8
	Mathematics	106.7	93.2	103.2
Chudanta with Disabilitia	ELA	61.4	72.7	84.5
Students with Disabilities	Mathematics	71.3	72.7	84.5
	ELA	103.1	104.5	113.3
Economically Disadvantaged	Mathematics	113.1	103.2	112.4

SECONDARY WEIGHTED AVERAGE PERFORMANCE

Subgroup	Subject	2023-24 Index	2023-24 State MIP	2023-24 State Long Term Goal
All Students	ELA	164.8	192.7	193.6
All Students	Mathematics	85.2	155.4	157.6
American Indian or Alaska Native	ELA	142.8	174.1	175.9
American Indian or Alaska Native	Mathematics	61.4	137.1	140.1
Asian or Native Hawaiian/Other Pacific Islander	ELA	198.4	209.6	209.7
Asian or Native nawaiian/Other Pacific Islander	Mathematics	142.9	192.2	192.5
Black or African American	ELA	126.4	167.3	169.5
Black or African American	Mathematics	40.2	123.7	127.4
Lienania autorina	ELA	137.6	169.7	172.0
Hispanic or Latino	Mathematics	51.3	130.6	133.9
	ELA	172.5	199.8	200.6
Multiracial	Mathematics	89.4	156.8	158.7
White	ELA	188.6	208.7	209.0
vonite	Mathematics	109.0	170.6	172.0
English Language Language	ELA	68.3	103.6	108.9
English Language Learner	Mathematics	43.2	107.3	111.8
Chudanta with Disabilities	ELA	94.8	128.6	132.8
Students with Disabilities	Mathematics	37.0	100.4	105.0
Francomically Disadyantas - 1	ELA	139.4	174.5	176.5
Economically Disadvantaged	Mathematics	59.8	136.9	139.9

SECONDARY GRADUATION RATE

Subgroup	Cohort	2023-24 Graduation Rate	2023-24 State MIP	2023-24 State Long Term Goal
	4-year	86.6	83.8	85.0
All Students	5-year	89.2	86.0	86.8
	6-year	89.6	86.1	87.3
	4-year	81.9	71.9	74.1
American Indian or Alaska Native	5-year	85.9	76.9	78.7
	6-year	86.4	74.4	76.4
	4-year	92.8	88.9	89.5
Asian or Native Hawaiian/Other Pacific Islander	5-year	94.5	90.8	91.0
	6-year	94.3	90.3	91.1
	4-year	81.5	75.1	77.3
Black or African American	5-year	85.6	78.3	80.3
	6-year	85.5	78.7	80.3
	4-year	80.7	75.2	76.8
Hispanic or Latino	5-year	84.1	77.5	79.1
	6-year	84.8	77.9	79.7
	4-year	84.5	84.7	85.7
Multiracial	5-year	88.6	86.0	86.8
	6-year	89.6	84.5	85.7
	4-year	91.1	90.6	91.0
White	5-year	92.6	91.9	92.3
	6-year	93.0	91.6	92.4
	4-year	68.1	56.6	60.4
English Language Learner	5-year	74.6	63.4	66.8
	6-year	76.4	63.8	66.8
	4-year	69.3	62.7	66.1
Students with Disabilities	5-year	73.9	65.8	69.0
	6-year	73.4	64.4	67.8
	4-year	82.2	78.5	79.9
Economically Disadvantaged	5-year	85.4	81.8	83.0
	6-year	85.9	82.1	83.5

ENGLISH LANGUAGE PROFICIENCY

Subgroup	2023-24 Percent Made Progress	2023-24 State MIP	2023-24 State Long Term Goal
English Language Learner	33.5	51.0	53.0

ELEMENTARY/MIDDLE CORE SUBJECT PERFORMANCE

Subgroup	Subject	Cohort	Index
	ELA	917,126	129.7
All Students	Math	927,539	142.8
	Combined	1,844,665	136.3
	ELA	7,165	121.4
American Indian or Alaska Native	Math	7,164	129.6
	Combined	14,329	125.5
	ELA	103,850	172.8
Asian or Native Hawaiian/Other Pacific Islander	Math	106,555	192.6
	Combined	210,405	182.9
	ELA	143,970	113.4
Black or African American	Math	143,692	116.3
	Combined	287,662	114.8
	ELA	272,715	107.7
Hispanic or Latino	Math	277,263	117.7
	Combined	549,978	112.7
	ELA	32,935	136
Multiracial	Math	32,708	146.2
	Combined	65,643	141.1
	ELA	356,491	140.1
White	Math	360,157	157.8
	Combined	716,648	149
	ELA	133,328	84.1
English Language Learner	Math	142,781	111.4
	Combined	276,109	98.2
	ELA	176,696	73.3
Students with Disabilities	Math	174,707	86
	Combined	351,403	79.6
	ELA	548,208	110.2
Economically Disadvantaged	Math	551,685	121.8
	Combined	1,099,893	116

ELEMENTARY/MIDDLE WEIGHTED AVERAGE PERFORMANCE

Subgroup	Subject	Cohort	Index
All Students	ELA	1,005,993	118.2

Subgroup	Subject	Cohort	Index
	Math	1,015,973	130.3
	Combined	2,021,966	124.3
	ELA	7,510	115.8
American Indian or Alaska Native	Math	7,558	122.9
	Combined	15,068	119.4
	ELA	104,050	172.5
Asian or Native Hawaiian/Other Pacific Islander	Math	106,555	192.6
	Combined	210,605	182.7
	ELA	151,016	108.1
Black or African American	Math	152,024	110
	Combined	303,040	109
	ELA	296,512	99
Hispanic or Latino	Math	302,707	107.8
	Combined	599,219	103.5
	ELA	35,863	124.9
Multiracial	Math	35,878	133.3
	Combined	71,741	129.1
	ELA	411,042	121.5
White	Math	411,988	137.9
	Combined	823,030	129.7
	ELA	139,200	80.6
English Language Learner	Math	149,118	106.7
	Combined	288,318	94.1
	ELA	210,683	61.4
Students with Disabilities	Math	210,614	71.3
	Combined	421,297	66.4
	ELA	586,017	103.1
Economically Disadvantaged	Math	594,178	113.1
	Combined	1,180,195	108.1

ELEMENTARY/MIDDLE ELP

Subgroup	Number Of ELLs	Benchmark	Progress Rate	Success Ratio
Subgroup	Number Of ELLs	Benchmark	Progress Rate	Success Ratio
All Students	140,719	47%	48%	1.0
American Indian or Alaska Native	574	48%	52%	1.1
Asian or Native Hawaiian/Other Pacific Islander	23,391	49%	58%	1.2
Black or African American	6,003	46%	49%	1.1
Hispanic or Latino	96,783	46%	44%	1.0
Multiracial	547	50%	56%	1.1
White	13,421	49%	59%	1.2
English Language Learner	140,719	47%	48%	1.0
Students with Disabilities	30,464	42%	33%	0.8
Economically Disadvantaged	123,983	46%	47%	1.0

ELEMENTARY/MIDDLE CHRONIC ABSENTEEISM

Subgroup	Students Enrolled	Students Chronically Absent	Chronic Absenteeism Rate
All Students	1,478,504	370,476	25.1%
American Indian or Alaska Native	10,963	4,000	36.5%
Asian or Native Hawaiian/Other Pacific Islander	156,615	24,206	15.5%
Black or African American	214,259	77,563	36.2%
Hispanic or Latino	453,198	150,319	33.2%
Multiracial	54,154	14,014	25.9%
White	589,315	100,374	17%
English Language Learner	254,174	76,548	30.1%
Students with Disabilities	276,992	87,459	31.6%
Economically Disadvantaged	880,294	297,698	33.8%

Data were not reported for one or more schools within the state. Caution should be used when interpreting results.

ELEMENTARY/MIDDLE ELA PARTICIPATION RATE

Subgroup	Tested 95% In Current Year	Current Year Enrollment	Current Year Participation Rate
All Students	X	1,113,231	86.8%
American Indian or Alaska Native	x	8,367	90.7%
Asian or Native Hawaiian/Other Pacific Islander	✓	116,458	94.8%
Black or African American	X	168,821	90.5%
Hispanic or Latino	X	338,668	87.8%
Multiracial	X	38,955	87.2%
White	X	441,962	82.5%
Subgroup	Tested 95% In Current Year	Current Year Enrollment	Current Year Participation Rate
English Language Learner	X	122,609	90.8%
Students with Disabilities	X	223,235	79.6%
Economically Disadvantaged	X	657,082	89.1%

ELEMENTARY/MIDDLE MATHEMATICS PARTICIPATION RATE

Subgroup	Tested 95% In Current Year	Current Year Enrollment	Current Year Participation Rate
All Students	X	1,113,397	86.7%
American Indian or Alaska Native	X	8,356	89.9%
Asian or Native Hawaiian/Other Pacific Islander	✓	116,400	95.5%
Black or African American	X	169,234	89.6%
Hispanic or Latino	X	338,637	86.9%
Multiracial	X	38,961	86.6%
White	X	441,809	83.1%
English Language Learner	X	122,392	89.2%
Students with Disabilities	X	222,973	78.6%
Economically Disadvantaged	X	656,843	88.1%

NYSESLAT USED FOR PARTICIPATION

Grade	Number Taking NYSESLAT
Grade 3	4,204
Grade 4	4,140
Grade 5	3,947
Grade 6	4,066
Grade 7	3,884
Grade 8	3,726

SECONDARY CORE SUBJECT PERFORMANCE

Subgroup	Subject	Cohort	Index	Combined Index
	ELA	176,239	171.8	
All Students	Math	151,198	100.4	141.8
	Science	149,389	159	
	ELA	1,142	151	
American Indian or Alaska Native	Math	1,017	71.5	115.6
	Science	965	128.7	
	ELA	19,082	201.8	
Asian or Native Hawaiian/Other Pacific Islander	Math	17,918	152.1	178.5
	Science	17,396	183.3	
	ELA	26,553	138.3	
Black or African American	Math	21,488	51.9	98.4
	Science	20,057	108.4	
	ELA	48,734	146	
Hispanic or Latino	Math	39,683	63.6	109.5
	Science	37,970	123.6	
	ELA	4,410	180	
Multiracial	Math	3,725	107.2	150.6
	Science	3,738	171.4	
	ELA	76,318	192.3	
White	Math	67,367	123.9	165.2
	Science	69,263	186.6	
	ELA	13,803	73.9	
English Language Learner	Math	11,546	53.4	72.8
	Science	10,668	100.3	
	ELA	29,141	103.4	
Students with Disabilities	Math	22,737	49.7	83.9
	Science	22,290	105.9	
	ELA	93,577	148	
Economically Disadvantaged	Math	77,781	73.5	116.1
	Science	74,959	132.1	

SECONDARY WEIGHTED AVERAGE PERFORMANCE

Subgroup	Subject	Cohort	Index	Combined Index	
All Students	ELA	183,800	164.8	127.1	

Subgroup	Subject	Cohort	Index	Combined Index
	Math	178,271	85.2	
	Science	178,194	133.3	
	ELA	1,207	142.8	
American Indian or Alaska Native	Math	1,185	61.4	103
	Science	1,177	105.5	
	ELA	19,408	198.4	
Asian or Native Hawaiian/Other Pacific Islander	Math	19,065	142.9	169.8
	Science	19,061	167.3	
	ELA	29,056	126.4	
Black or African American	Math	27,743	40.2	82.2
	Science	27,602	78.8	
	ELA	51,728	137.6	
Hispanic or Latino	Math	49,274	51.3	94.8
	Science	48,875	96	
	ELA	4,602	172.5	
Multiracial	Math	4,468	89.4	133.8
	Science	4,504	142.3	
	ELA	77,799	188.6	
White	Math	76,536	109	153.6
	Science	76,975	167.9	
	ELA	14,932	68.3	
English Language Learner	Math	14,276	43.2	61.1
	Science	13,843	77.3	
	ELA	31,784	94.8	
Students with Disabilities	Math	30,558	37	68.7
	Science	30,627	77.1	
	ELA	99,283	139.4	
Economically Disadvantaged	Math	95,522	59.8	100.8
	Science	95,007	104.2	

SECONDARY GRADUATION RATE

Subgroup	Cohort	Number In Cohort	Number Graduated	Grad Rate	Average Grad Rate	
Subgroup	Cohort	Number In Cohort	Number Graduated	Grad Rate	Average Grad Rate	
	4-year	199,656	172,834	86.6%		
All Students	5-year	201,714	179,984	89.2%	88.5%	
	6-year	205,463	184,188	89.6%		
	4-year	1,468	1,202	81.9%		
American Indian or Alaska Native	5-year	1,609	1,382	85.9%	84.7%	
	6-year	1,469	1,269	86.4%		
	4-year	20,177	18,721	92.8%		
Asian or Native Hawaiian/Other Pacific Islander	5-year	20,340	19,225	94.5%	93.9%	
	6-year	20,342	19,180	94.3%		
	4-year	32,975	26,883	81.5%		
Black or African American	5-year	33,335	28,523	85.6%	84.2%	
	6-year	34,503	29,491	85.5%		
	4-year	56,167	45,351	80.7%		
Hispanic or Latino	5-year	53,844	45,264	84.1%	83.2%	
	6-year	53,448	45,350	84.8%		
	4-year	4,584	3,872	84.5%		
Multiracial	5-year	4,378	3,877	88.6%	87.6%	
	6-year	3,944	3,535	89.6%		
	4-year	84,285	76,805	91.1%		
White	5-year	88,208	81,713	92.6%	92.2%	
	6-year	91,757	85,363	93%		
	4-year	19,808	13,497	68.1%		
English Language Learner	5-year	20,224	15,085	74.6%	73%	
	6-year	19,538	14,928	76.4%		
	4-year	36,126	25,025	69.3%		
Students with Disabilities	5-year	35,098	25,947	73.9%	72.2%	
	6-year	35,309	25,911	73.4%		
	4-year	108,938	89,555	82.2%		
Economically Disadvantaged	5-year	104,356	89,095	85.4%	84.5%	
	6-year	106,705	91,671	85.9%		

SECONDARY ELP

Subgroup	Number Of ELLs	Benchmark	Progress Rate	Success Ratio
	'	1	'	1
Subgroup	Number Of ELLs	Benchmark	Progress Rate	Success Ratio
All Students	45,710	41%	40%	1.0
American Indian or Alaska Native	171	44%	40%	0.9
Asian or Native Hawaiian/Other Pacific Islander	5,537	41%	42%	1.0
Black or African American	2,921	42%	44%	1.1
Hispanic or Latino	33,154	40%	38%	1.0
Multiracial	320	52%	59%	1.1
White	3,607	42%	47%	1.1
English Language Learner	45,710	41%	40%	1.0
Students with Disabilities	10,065	30%	22%	0.7
Economically Disadvantaged	39,251	40%	39%	1.0

SECONDARY CHRONIC ABSENTEEISM

Subgroup	Students Enrolled	Students Chronically Absent	Chronic Absenteeism Rate
All Students	807,606	254,697	31.5%
American Indian or Alaska Native	5,483	2,338	42.6%
Asian or Native Hawaiian/Other Pacific Islander	83,229	16,233	19.5%
Black or African American	132,370	55,921	42.2%
Hispanic or Latino	249,161	100,620	40.4%
Multiracial	24,230	7,754	32%
White	313,133	71,831	22.9%
English Language Learner	104,689	43,616	41.7%
Students with Disabilities	140,836	58,608	41.6%
Economically Disadvantaged	473,091	193,520	40.9%

Data were not reported for one or more schools within the state. Caution should be used when interpreting results.

SECONDARY ELA PARTICIPATION RATE

Subgroup	Tested 95% In Current Year	Current Year 12th Grade Enrollment	Current Year Participation Rate
All Students	√	189,747	96.2%
American Indian or Alaska Native	x	1,297	94.4%
Asian or Native Hawaiian/Other Pacific Islander	✓	19,943	97.6%
Black or African American	X	30,834	91.6%
Hispanic or Latino	✓	54,718	94.7%
Multiracial	✓	4,725	97.1%

Subgroup	Tested 95% In Current Year	Current Year 12th Grade Enrollment	Current Year Participation Rate
White	✓	78,230	98.8%
English Language Learner	X	10,903	92.1%
Students with Disabilities	X	29,557	92.9%
Economically Disadvantaged	√	102,582	95%

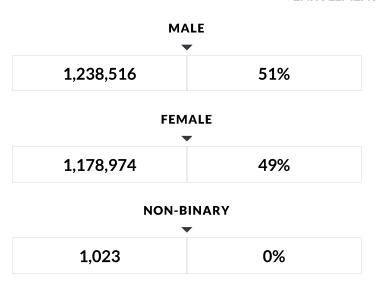
SECONDARY MATHEMATICS PARTICIPATION RATE

Subgroup	Tested 95% In Current Year	Current Year 12th Grade Enrollment	Current Year Participation Rate
All Students	X	182,912	84.7%
American Indian or Alaska Native	X	1,262	86.6%
Asian or Native Hawaiian/Other Pacific Islander	X	19,551	93.7%
Black or African American	X	29,189	77.2%
Hispanic or Latino	X	51,718	80.8%
Multiracial	X	4,547	83.6%
White	X	76,645	88%
English Language Learner	X	10,316	80.8%
Students with Disabilities	X	28,072	73.6%
Economically Disadvantaged	X	97,986	81.7%

© COPYRIGHT NEW YORK STATE EDUCATION DEPARTMENT, ALL RIGHTS RESERVED. THIS DOCUMENT WAS CREATED ON: APRIL 25, 2025, 11:11 AM EST This report provides enrollment counts for schools and districts by various demographic groups for the 2023 - 24 school year. These enrollment data are collected as part of NYSED's Student Information Repository System (SIRS). These counts are as of "BEDS Day" which is typically the first Wednesday in October. For nonpublic school enrollment data please see the Non-Public School Enrollment and Staff information on our Information and Reporting Services webpage.

NY STATE PUBLIC SCHOOL ENROLLMENT (2023 - 24)

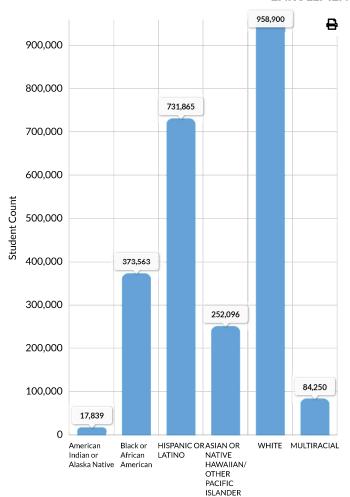
ENROLLMENT BY GENDER

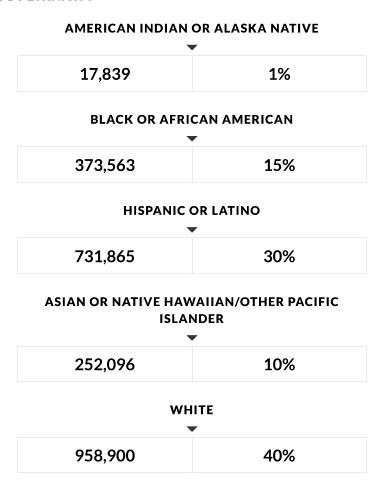




K-12 Enrollment: 2,418,513

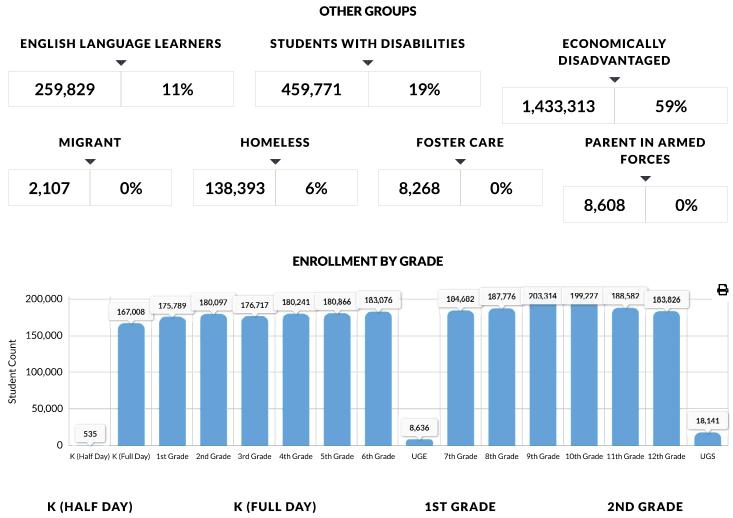
ENROLLMENT BY ETHNICITY





MULTIRACIAL

84,250 3%



K (HALF DAY)		K (FULL	DAY)	1ST GR	ADE	2ND GR	ADE
535	0%	167,008	6%	175,789	7%	180,097	7%
3RD G	RADE	4TH GR	ADE	5TH GR	ADE	6TH GR	ADE
176,717	7%	180,241	7%	180,866	7%	183,076	7%
UNGRADED ELEMEN		7TH GRADE		8TH GRADE		9TH GRADE	
8,636	0%	184,682	7%	187,776	7%	203,314	8%
10TH GRADE		11TH GI	RADE	12TH GF	RADE	UNGRADED S	SECOND
199,227	8%	188,582	7%	183,826	7%	18,141	1%

© COPYRIGHT NEW YORK STATE EDUCATION DEPARTMENT, ALL RIGHTS RESERVED. THIS DOCUMENT WAS CREATED ON: APRIL 25, 2025, 10:57 AM EST

NYS - Real Property System County of Dutchess Town of Clinton SWIS Code - 132400

Assessor's Report - 2024 - Prior Year File S495 Exemption Impact Report School Detail Report

Equalized Total Assessed Value 85,933,812

School District - 134201 Pine Plains CSD

Exemption Code	Exemption Name	Statutory Authority	Number of Exemptions	Total Equalized Value of Exemptions	Percent of Value Exempted
12100	NYS - GENERALLY	RPTL 404(1)	2	19,819,000	23.06
41120	ALT VET EX-WAR PERIOD-NON-COMB	RPTL 458-a	2	24,000	0.03
41130	ALT VET EX-WAR PERIOD-COMBAT	RPTL 458-a	1	20,000	0.02
41700	AGRICULTURAL BUILDING	RPTL 483	2	240,000	0.28
41720	AGRICULTURAL DISTRICT	AG-MKTS L 305	10	2,324,412	2.70
41834	ENHANCED STAR	RPTL 425	6	664,380	0.77
41854	BASIC STAR 1999-2000	RPTL 425	15	608,850	0.71
42100	SILOS, MANURE STORAGE TANKS,	RPTL 483-a	1	65,000	0.08
47450	FOREST/REF LAND - FISHER ACT	RPTL 480	6	1,105,567	1.29
47460	FOREST LAND CERTD AFTER 8/74	RPTL 480-a	2	321,436	0.37
Total Exemption System Exemple Total System Exemple Totals:			47 0 47	25,192,645 0 25,192,645	29.32 0.00 29.32

Amount	if any	attributable to	navments	in liau	of tayes
niiiouiit,	II ally,	, alli ibulabie lu	payment	<i>,</i> ,,, ,,,	UI LANGS.

NYS - Real Property System County of Dutchess Town of Milan SWIS Code - 133600

Assessor's Report - 2024 - Prior Year File S495 Exemption Impact Report School Detail Report

RPS221/V04/L001
Date/Time - 3/26/2025 10:19:28
Total Assessed Value 295,418,646
Uniform Percentage 100.00

Equalized Total Assessed Value 295,418,646

School District - 134201 Pine Plains CSD

Exemption Code	Exemption Name	Statutory Authority	Number of Exemptions	Total Equalized Value of Exemptions	Percent of Value Exempted
12100	NYS - GENERALLY	RPTL 404(1)	5	1,888,900	0.64
13100	CO - GENERALLY	RPTL 406(1)	1	1,290,600	0.44
13500	TOWN - GENERALLY	RPTL 406(1)	2	1,388,600	0.47
21600	RES OF CLERGY - RELIG CORP OWN	RPTL 462	1	143,400	0.05
25110	NONPROF CORP - RELIG(CONST PRO	RPTL 420-a	3	2,878,900	0.97
25130	NONPROF CORP - CHAR (CONST PRO	RPTL 420-a	1	372,000	0.13
26400	INC VOLUNTEER FIRE CO OR DEPT	RPTL 464(2)	3	594,900	0.20
27350	PRIVATELY OWNED CEMETERY LAND	RPTL 446	2	91,000	0.03
41120	ALT VET EX-WAR PERIOD-NON-COMB	RPTL 458-a	17	204,000	0.07
41124	ALT VET EX-WAR PERIOD-NON-COMB	RPTL 458-a	2	24,000	0.01
41130	ALT VET EX-WAR PERIOD-COMBAT	RPTL 458-a	11	220,000	0.07
41140	ALT VET EX-WAR PERIOD-DISABILI	RPTL 458-a	6	227,775	0.08
41700	AGRICULTURAL BUILDING	RPTL 483	1	25,000	0.01
41720	AGRICULTURAL DISTRICT	AG-MKTS L 305	9	1,749,000	0.59
41800	PERSONS AGE 65 OR OVER	RPTL 467	12	1,632,550	0.55
41804	PERSONS AGE 65 OR OVER	RPTL 467	5	445,680	0.15
41805	PERSONS AGE 65 OR OVER	RPTL 467	2	366,050	0.12
41834	ENHANCED STAR	RPTL 425	63	6,801,060	2.30
41854	BASIC STAR 1999-2000	RPTL 425	89	3,519,950	1.19
41930	DISABILITIES AND LIMITED INCOM	RPTL 459-c	1	291,550	0.10
42100	SILOS, MANURE STORAGE TANKS,	RPTL 483-a	1	30,000	0.01
47460	FOREST LAND CERTD AFTER 8/74	RPTL 480-a	14	4,107,300	1.39

NYS - Real Property System County of Dutchess Town of Milan SWIS Code - 133600

Assessor's Report - 2024 - Prior Year File S495 Exemption Impact Report School Detail Report

RPS221/V04/L001
Date/Time - 3/26/2025 10:19:28
Total Assessed Value 295,418,646
Uniform Percentage 100.00

Equalized Total Assessed Value 295,418,646

School District - 134201 Pine Plains CSD

Exemption Code	Exemption Name	Statutory Authority	Number of Exemptions	Total Equalized Value of Exemptions	Percent of Value Exempted
49500	SOLAR OR WIND ENERGY SYSTEM	RPTL 487	14	529,542	0.18
	ons Exclusive of				
System Exemp	ouons:		265	28,821,757	9.76
Total System E	xemptions:		0	0	0.00
Totals:			265	28,821,757	9.76
Values have be	een equalized using the Uniform Percentage o	f Value. The Exempt amounts	do not take into consideration, pay	ments in lieu of taxes or other payment	s
for municipal s	services.				

NYS - Real Property System County of Dutchess Town of Northeast SWIS Code - 133889

Assessor's Report - 2024 - Prior Year File S495 Exemption Impact Report School Detail Report

Equalized Total Assessed Value 165,922,276

School District - 134201 Pine Plains CSD

Exemption Code	Exemption Name	Statutory Authority	Number of Exemptions	Total Equalized Value of Exemptions	Percent of Value Exempted
27350	PRIVATELY OWNED CEMETERY LAND	RPTL 446	3	12,100	0.01
41120	ALT VET EX-WAR PERIOD-NON-COMB	RPTL 458-a	2	24,000	0.01
41720	AGRICULTURAL DISTRICT	AG-MKTS L 305	50	18,422,257	11.10
41730	AGRIC LAND-INDIV NOT IN AG DIS	AG MKTS L 306	2	575,500	0.35
41800	PERSONS AGE 65 OR OVER	RPTL 467	1	116,600	0.07
41834	ENHANCED STAR	RPTL 425	5	553,650	0.33
41854	BASIC STAR 1999-2000	RPTL 425	6	237,300	0.14
47460	FOREST LAND CERTD AFTER 8/74	RPTL 480-a	8	3,250,800	1.96
49500	SOLAR OR WIND ENERGY SYSTEM	RPTL 487	4	132,500	0.08
Total Exemptic System Exemp	ons Exclusive of otions:		81	23,324,707	14.06
Total System E	Exemptions:		0	0	0.00
Totals:			81	23,324,707	14.06

mount, if an	y, attributable to	payments in lieu of taxes:	
amount, it an	y, attributable to	payments in lieu of taxes:	

NYS - Real Property System County of Dutchess Town of Pine Plains SWIS Code - 134200

Assessor's Report - 2024 - Prior Year File S495 Exemption Impact Report School Detail Report

RPS221/V04/L001
Date/Time - 3/26/2025 10:19:28
Total Assessed Value 612,702,027
Uniform Percentage 100.00

Equalized Total Assessed Value 612,702,027

School District - 134201 Pine Plains CSD

Exemption Code	Exemption Name	Statutory Authority	Number of Exemptions	Total Equalized Value of Exemptions	Percent of Value Exempted
12100	NYS - GENERALLY	RPTL 404(1)	8	1,575,400	0.26
13100	CO - GENERALLY	RPTL 406(1)	3	645,600	0.11
13500	TOWN - GENERALLY	RPTL 406(1)	16	3,942,363	0.64
13800	SCHOOL DISTRICT	RPTL 408	3	25,405,000	4.15
25110	NONPROF CORP - RELIG(CONST PRO	RPTL 420-a	4	1,917,600	0.31
25130	NONPROF CORP - CHAR (CONST PRO	RPTL 420-a	2	2,841,700	0.46
25300	NONPROF CORP - SPECIFIED USES	RPTL 420-b	13	2,378,900	0.39
26100	VETERANS ORGANIZATION	RPTL 452	1	318,200	0.05
26250	HISTORICAL SOCIETY	RPTL 444	1	165,000	0.03
26400	INC VOLUNTEER FIRE CO OR DEPT	RPTL 464(2)	3	645,400	0.11
27350	PRIVATELY OWNED CEMETERY LAND	RPTL 446	4	340,600	0.06
41120	ALT VET EX-WAR PERIOD-NON-COMB	RPTL 458-a	62	744,000	0.12
41130	ALT VET EX-WAR PERIOD-COMBAT	RPTL 458-a	36	720,000	0.12
41140	ALT VET EX-WAR PERIOD-DISABILI	RPTL 458-a	18	701,895	0.11
41634	VOL/FIRE/AMB	RPTL 466-a	7	158,002	0.03
41700	AGRICULTURAL BUILDING	RPTL 483	4	918,300	0.15
41720	AGRICULTURAL DISTRICT	AG-MKTS L 305	107	32,894,687	5.37
41730	AGRIC LAND-INDIV NOT IN AG DIS	AG MKTS L 306	3	132,200	0.02
41800	PERSONS AGE 65 OR OVER	RPTL 467	28	3,875,735	0.63
41804	PERSONS AGE 65 OR OVER	RPTL 467	10	759,590	0.12
41806	PERSONS AGE 65 OR OVER	RPTL 467	1	61,600	0.01
41834	ENHANCED STAR	RPTL 425	150	16,434,390	2.68
41854	BASIC STAR 1999-2000	RPTL 425	230	9,096,500	1.48
41934	DISABILITIES AND LIMITED INCOM	RPTL 459-c	1	20,290	0.00

NYS - Real Property System County of Dutchess Town of Pine Plains SWIS Code - 134200

Assessor's Report - 2024 - Prior Year File S495 Exemption Impact Report School Detail Report

RPS221/V04/L001
Date/Time - 3/26/2025 10:19:28
Total Assessed Value 612,702,027
Uniform Percentage 100.00

Equalized Total Assessed Value 612,702,027

School District - 134201 Pine Plains CSD

Exemption Code	Exemption Name	Statutory Authority	Number of Exemptions	Total Equalized Value of Exemptions	Percent of Value Exempted
47460	FOREST LAND CERTD AFTER 8/74	RPTL 480-a	30	8,728,949	1.42
•	ns Exclusive of				
System Exemp	uons.		745	115,421,901	18.84
Total System E	xemptions:		0	0	0.00
Totals:			745	115,421,901	18.84
Values have be	en equalized using the Uniform Percentage	of Value The Exempt amounts d	o not take into consideration have	ments in lieu of taxes or other payment	
for municipal s		or value. The Exempt amounts a	o not take into consideration, pay	mente in nea of taxes of other payment	

NYS - Real Property System County of Dutchess Town of Stanford SWIS Code - 135200

Assessor's Report - 2024 - Prior Year File S495 Exemption Impact Report School Detail Report

RPS221/V04/L001
Date/Time - 3/26/2025 10:19:28
Total Assessed Value 1,058,652,668
Uniform Percentage 100.00

Equalized Total Assessed Value 1,058,652,668

School District - 134201 Pine Plains CSD

Exemption Code	Exemption Name	Statutory Authority	Number of Exemptions	Total Equalized Value of Exemptions	Percent of Value Exempted
12100	NYS - GENERALLY	RPTL 404(1)	6	1,814,000	0.17
13500	TOWN - GENERALLY	RPTL 406(1)	14	4,586,900	0.43
13800	SCHOOL DISTRICT	RPTL 408	2	2,610,500	0.25
25110	NONPROF CORP - RELIG(CONST PRO	RPTL 420-a	4	3,204,700	0.30
25120	NONPROF CORP - EDUCL(CONST PRO	RPTL 420-a	1	383,300	0.04
25300	NONPROF CORP - SPECIFIED USES	RPTL 420-b	17	24,203,500	2.29
26050	AGRICULTURAL SOCIETY	RPTL 450	1	271,300	0.03
26250	HISTORICAL SOCIETY	RPTL 444	1	67,700	0.01
26400	INC VOLUNTEER FIRE CO OR DEPT	RPTL 464(2)	2	1,024,100	0.10
27350	PRIVATELY OWNED CEMETERY LAND	RPTL 446	10	365,500	0.03
41120	ALT VET EX-WAR PERIOD-NON-COMB	RPTL 458-a	49	588,000	0.06
41130	ALT VET EX-WAR PERIOD-COMBAT	RPTL 458-a	34	680,000	0.06
41140	ALT VET EX-WAR PERIOD-DISABILI	RPTL 458-a	12	452,140	0.04
41634	VOL/FIRE/AMB	RPTL 466-a	20	769,885	0.07
41700	AGRICULTURAL BUILDING	RPTL 483	10	2,532,272	0.24
41720	AGRICULTURAL DISTRICT	AG-MKTS L 305	132	59,650,460	5.63
41730	AGRIC LAND-INDIV NOT IN AG DIS	AG MKTS L 306	11	2,034,560	0.19
41800	PERSONS AGE 65 OR OVER	RPTL 467	36	6,626,189	0.63
41804	PERSONS AGE 65 OR OVER	RPTL 467	16	1,828,278	0.17
41834	ENHANCED STAR	RPTL 425	177	19,448,790	1.84
41854	BASIC STAR 1999-2000	RPTL 425	259	10,528,350	0.99
41930	DISABILITIES AND LIMITED INCOM	RPTL 459-c	2	448,900	0.04
42100	SILOS, MANURE STORAGE TANKS,	RPTL 483-a	6	383,009	0.04
47450	FOREST/REF LAND - FISHER ACT	RPTL 480	1	978,897	0.09
47460	FOREST LAND CERTD AFTER 8/74	RPTL 480-a	36	10,431,175	0.99
47610	BUSINESS INVESTMENT PROPERTY P	RPTL 485-b	1	599,250	0.06

NYS - Real Property System County of Dutchess Town of Stanford SWIS Code - 135200

Assessor's Report - 2024 - Prior Year File S495 Exemption Impact Report School Detail Report

RPS221/V04/L001
Date/Time - 3/26/2025 10:19:28
Total Assessed Value 1,058,652,668
Uniform Percentage 100.00

Equalized Total Assessed Value 1,058,652,668

School District - 134201 Pine Plains CSD

Exemption Code	Exemption Name	Statutory Authority	Number of Exemptions	Total Equalized Value of Exemptions	Percent of Value Exempted
49500	SOLAR OR WIND ENERGY SYSTEM	RPTL 487	12	8,338,802	0.79
	ons Exclusive of				
System Exemp	otions:		872	164,850,457	15.57
Total System E	exemptions:		0	0	0.00
Totals:			872	164,850,457	15.57
Values have be for municipal s	een equalized using the Uniform Percentage of services.	f Value. The Exempt amounts	do not take into consideration, pay	ments in lieu of taxes or other payment	is

NYS - Real Property System County of Columbia Town of ANCRAM SWIS Code - 102000

Assessor's Report - 2024 - Prior Year File S495 Exemption Impact Report School Detail Report

RPS221/V04/L001
Date/Time - 1/28/2025 14:16:45
Total Assessed Value 287,791,299
Uniform Percentage 97.00

Equalized Total Assessed Value 296,692,061

School District - 134201 Pine Plains

Exemption Code	Exemption Name	Statutory Authority	Number of Exemptions	Total Equalized Value of Exemptions	Percent of Value Exempted
13500	TOWN - GENERALLY	RPTL 406(1)	1	757,732	0.20
21600	RES OF CLERGY - RELIG CORP OWN	RPTL 462	1	287,629	0.10
25110	NONPROF CORP - RELIG(CONST PRO	RPTL 420-a	1	453,608	0.1
41120	ALT VET EX-WAR PERIOD-NON-COMB	RPTL 458-a	12	148,282	0.0
41130	ALT VET EX-WAR PERIOD-COMBAT	RPTL 458-a	7	144,333	0.0
41140	ALT VET EX-WAR PERIOD-DISABILI	RPTL 458-a	2	82,474	0.03
41630	VOL/FIRE/AMB	RPTL 466-a	6	238,908	0.0
41700	AGRICULTURAL BUILDING	RPTL 483	4	958,032	0.32
41720	AGRICULTURAL DISTRICT	AG-MKTS L 305	99	22,626,244	7.63
41800	PERSONS AGE 65 OR OVER	RPTL 467	11	1,440,343	0.49
41804	PERSONS AGE 65 OR OVER	RPTL 467	3	425,103	0.14
41834	ENHANCED STAR	RPTL 425	39	4,002,438	1.39
41854	BASIC STAR 1999-2000	RPTL 425	49	2,052,953	0.69
41864	Basic STAR (land belongs to ot	RPTL 425	4	98,472	0.03
41930	DISABILITIES AND LIMITED INCOM	RPTL 459-c	2	330,928	0.1
41934	DISABILITIES AND LIMITED INCOM	RPTL 459-c	1	53,258	0.02
42100	SILOS, MANURE STORAGE TANKS,	RPTL 483-a	4	99,989	0.03
47460	FOREST LAND CERTD AFTER 8/74	RPTL 480-a	9	2,706,637	0.9
49500	SOLAR OR WIND ENERGY SYSTEM	RPTL 487	4	275,154	0.09
Total Exempti System Exem	ons Exclusive of prions:		252	07.400.547	
-			259	37,182,517	12.53
Total System	Exemptions:		0	0	0.00
Totals:			259	37,182,517	12.53

Values have been equalized using the Uniform Percentage of Value. The Exempt amounts do not take into consideration, payments in lieu of taxes or other payments for municipal services.

NYS - Real Property System County of Columbia Town of CLERMONT SWIS Code - 103000

Assessor's Report - 2024 - Prior Year File S495 Exemption Impact Report School Detail Report

Equalized Total Assessed Value 38,410,810

School District - 134201 Pine Plains

Exemption Code	Exemption Name	Statutory Authority	Number of Exemptions	Total Equalized Value of Exemptions	Percent of Value Exempted
12100	NYS - GENERALLY	RPTL 404(1)	1	652,000	1.70
41120	ALT VET EX-WAR PERIOD-NON-COMB	RPTL 458-a	4	48,000	0.12
41130	ALT VET EX-WAR PERIOD-COMBAT	RPTL 458-a	2	40,000	0.10
41630	VOL/FIRE/AMB	RPTL 466-a	1	52,488	0.14
41720	AGRICULTURAL DISTRICT	AG-MKTS L 305	1	147,544	0.38
41834	ENHANCED STAR	RPTL 425	6	491,340	1.28
41854	BASIC STAR 1999-2000	RPTL 425	19	623,200	1.62
47460	FOREST LAND CERTD AFTER 8/74	RPTL 480-a	1	133,120	0.35
Total Exemption System Exempt Total System Ex			35 0	2,187,692 0	5.70 0.00
Totals:			35	2,187,692	5.70

Amount, if any, attributable to payments in lieu of taxes:	
--	--

NYS - Real Property System County of Columbia Town of GALLATIN SWIS Code - 103400

Assessor's Report - 2024 - Prior Year File S495 Exemption Impact Report School Detail Report

Equalized Total Assessed Value 371,955,884

School District - 134201 Pine Plains

Exemption Code	Exemption Name	Statutory Authority	Number of Exemptions	Total Equalized Value of Exemptions	Percent of Value Exempted
13500	TOWN - GENERALLY	RPTL 406(1)	6	1,171,129	0.31
13510	TOWN - CEMETERY LAND	RPTL 446	1	107,581	0.03
25110	NONPROF CORP - RELIG(CONST PRO	RPTL 420-a	2	588,709	0.16
26400	INC VOLUNTEER FIRE CO OR DEPT	RPTL 464(2)	1	3,226	0.00
41120	ALT VET EX-WAR PERIOD-NON-COMB	RPTL 458-a	21	274,365	0.07
41130	ALT VET EX-WAR PERIOD-COMBAT	RPTL 458-a	14	304,836	0.08
41140	ALT VET EX-WAR PERIOD-DISABILI	RPTL 458-a	6	197,852	0.05
41630	VOL/FIRE/AMB	RPTL 466-a	6	261,045	0.07
41700	AGRICULTURAL BUILDING	RPTL 483	3	365,720	0.10
41720	AGRICULTURAL DISTRICT	AG-MKTS L 305	49	13,702,574	3.68
41800	PERSONS AGE 65 OR OVER	RPTL 467	9	1,465,257	0.39
41804	PERSONS AGE 65 OR OVER	RPTL 467	5	381,449	0.10
41834	ENHANCED STAR	RPTL 425	57	6,488,561	1.74
41854	BASIC STAR 1999-2000	RPTL 425	129	5,338,923	1.44
41930	DISABILITIES AND LIMITED INCOM	RPTL 459-c	4	751,613	0.20
41934	DISABILITIES AND LIMITED INCOM	RPTL 459-c	1	43,677	0.01
47460	FOREST LAND CERTD AFTER 8/74	RPTL 480-a	28	2,099,315	0.56
Total Exemption	ons Exclusive of ptions:		342	33,545,832	9.02
Total System I	Exemptions:		0	0	0.00
Totals:			342	33,545,832	9.02

Values have been equalized using the Uniform Percentage of Value. The Exempt amounts do not take into consideration, payments in lieu of taxes or other payments for municipal services.

NYS - Real Property System County of Columbia Town of LIVINGSTON SWIS Code - 104600

Assessor's Report - 2024 - Prior Year File S495 Exemption Impact Report School Detail Report

Equalized Total Assessed Value 111,663,980

School District - 134201 Pine Plains

Exemption Code	Exemption Name	Statutory Authority	Number of Exemptions	Total Equalized Value of Exemptions	Percent of Value Exempted
13500	TOWN - GENERALLY	RPTL 406(1)	1	285,333	0.26
25110	NONPROF CORP - RELIG(CONST PRO	RPTL 420-a	2	317,333	0.28
26400	INC VOLUNTEER FIRE CO OR DEPT	RPTL 464(2)	2	624,266	0.56
27350	PRIVATELY OWNED CEMETERY LAND	RPTL 446	1	1,025,333	0.92
41120	ALT VET EX-WAR PERIOD-NON-COMB	RPTL 458-a	11	142,351	0.13
41124	ALT VET EX-WAR PERIOD-NON-COMB	RPTL 458-a	1	12,941	0.01
41130	ALT VET EX-WAR PERIOD-COMBAT	RPTL 458-a	13	280,397	0.25
41140	ALT VET EX-WAR PERIOD-DISABILI	RPTL 458-a	5	186,764	0.17
41720	AGRICULTURAL DISTRICT	AG-MKTS L 305	5	1,867,266	1.67
41800	PERSONS AGE 65 OR OVER	RPTL 467	2	285,796	0.26
41804	PERSONS AGE 65 OR OVER	RPTL 467	1	32,747	0.03
41834	ENHANCED STAR	RPTL 425	29	3,243,359	2.90
41854	BASIC STAR 1999-2000	RPTL 425	72	2,952,000	2.64
41930	DISABILITIES AND LIMITED INCOM	RPTL 459-c	2	218,800	0.20
Total Exemption	ons Exclusive of otions:		147	11,474,686	10.28
Total System Exemptions:		0	11,474,666	0.00	
_	Exemptions.		•	•	
Totals:			147	11,474,686	10.28

Amount, if any, attributable to payments in lieu of taxes:	
--	--