Bridging the Gap

Supporting Students
Through Change

Thursday, April 24 | 6-7:30 pm







DIGITAL CITIZENSHIP | GRADE 7

The Power of Digital Footprints





Essential Question

How might our digital footprints shape our future?



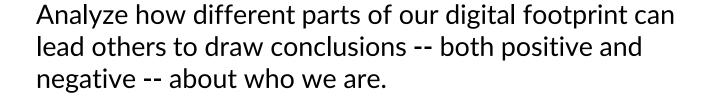


Learning Objectives



Define the term "digital footprint" and explain how it can affect our online privacy.







Use the Take a Stand thinking routine to examine a dilemma about digital footprints.









To watch this video on the Common Sense Education site, click here.

Discuss:

- What images are used in the video?
- What do they represent?





Digital footprint

All the information online about a person posted either by that person or by others, intentionally or unintentionally

Persistent

Lasting a long time







Invisible audience

Unknown or unanticipated people who can see information about you posted online.



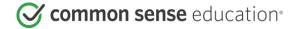




Take a Stand

Chat App Document No. 6: Private Chat. Description: Private chat between Iliana and anonymous friend Search notes: Received by anonymous sender Hey I saw your blog, I thought you hated cooking?!! Oh yah I don't LOVE it...I made it because the Truth Be Told application wanted people to have a blog or something to show you have an audience online. Isn't that like cheating tho?.... No, why would it be? I'm just doing it for the job application. If I'm hired they don't need to know I can barely make toast! Who cares!



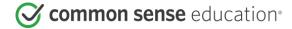




Take a Stand

On your own	TAKE A STAND What do you think? Explain your perspective.
As a group	STAND BACK Where do your classmates stand? Listen to their perspectives.
On your own	LOOK AGAIN Look again at your original response. What had you <u>not</u> considered that other people brought up? (Maybe you changed your mind, maybe you didn't that's OK! Either way, you heard other views. How has your thinking shifted after hearing your classmates' perspectives, even if you haven't changed your mind?)
As a group	LOOK BEYOND Look beyond this specific case. How does this dilemma remind you of other situations we've explored in class or that you've seen, heard about, or experienced?







Ways to Shape Your Footprint

1. [Capture student responses here.]



We define who we are.



Feedback Survey

Please help us improve by sharing your feedback about today's event through a 3-minute survey:

Encuesta posterior al evento: !Ayúdenos a mejorar!

Sau buổi sự kiện: Hãy giúp chúng tôi cải thiện!

Опрос мнения по окончании мероприятия: Помогите нам учесть недочёты!

پست-نظرسنجی : رویدادبه ما کمک می کند بهبود یابیم!



Scan the QR code or, Visit: www.fwps.org/FamilyAcademySurvey

Please make your way to your next breakout session

6:55-7:30 pm

- Ready, Set, Kindergarten!
- Future Ready: How Your Digital Footprint Shapes Opportunities
- What Happens When the Bus Stops? Supporting Secondary Transitions for Scholars with IEPs
- Navigating Change: Empowering Scholars for Successful Transitions

- Together We Grow: Family
 Strategies for Emotional Support
 in School Changes
- Family Tech Empowerment: Helping Families Navigate District Tools
- Ready, Set, Register: How to Enroll in College Classes