

Shelter Island UFSD

2018-2019 Proposed Budget:

Budget Introduction—Salaries & Benefits

January 8, 2018



Budget

Budget is an estimation of revenue and expenses over a specified future period of time; it is compiled and re-evaluated on a periodic basis.



School Budget Organization

NYS requires a standardized budget and accounting format with three components clearly defined:

- Administration
- Educational Program
- Capital/Facilities



School Budget Organization

Expenses broken down in the following categories

- Salaries
- Employee Benefits
- Service and Contractual Expenses
- Materials and Supplies
- BOCES Services
- Debt Service



School Budget Organization Administration

- Administrative Salaries
- Board of Education
- District Clerk
- District Meetings
- Central Administration, Superintendent's Office
- Business Administration, Purchasing, Auditing
- Personnel/Human Resources Management
- Treasury and Banking

Presentation on January 16, 2018



School Budget Organization Educational

- Faculty salaries
- Aide and clerical salaries
- Textbooks, materials, and supplies expenses
- Contractual expenses for teaching
- Special Education
- Support service (library, guidance, health services, psychologist, social worker, computer technology)
- Athletics
- Co-curricular activities
- Transportation

Presentation on January 29, 2018



School Budget Organization Facilities & Capital

- Custodial and Maintenance salaries
- Facilities service provided by contractors
- Utilities
- Materials and supplies
- Debt service for capital improvements

Presentation on February 12, 2018



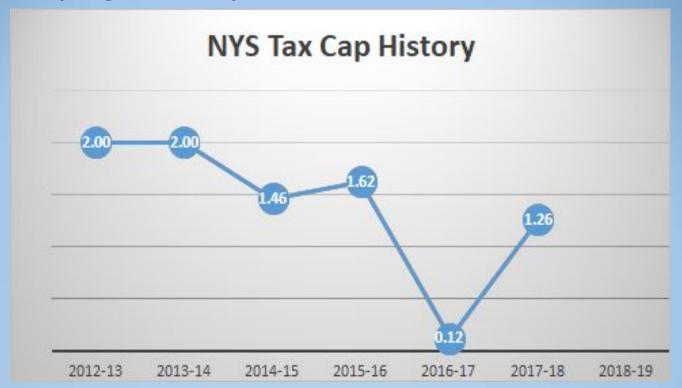
The New York State Property Tax (AKA The 2% Cap)

- The Tax Cap law dictates how much money a municipality can ask tax payers for from year to year
- The Tax Cap law limits any increase a municipality can ask tax payers for—up to 2%
- New York State dictates what the Tax Cap will be each year
- NYS uses the Consumer Price Index (CPI) to set the Tax Cap
- The Tax Cap will be the CPI or 2%—whichever is lower
- SIUFSD tax cap projects to be between 1.00% and 2.2% depending on capital exclusions (building aid, debt service)



The New York State Property Tax Cap (AKA The 2% Cap)

The new tax cap figure is expected to released around Jan. 20





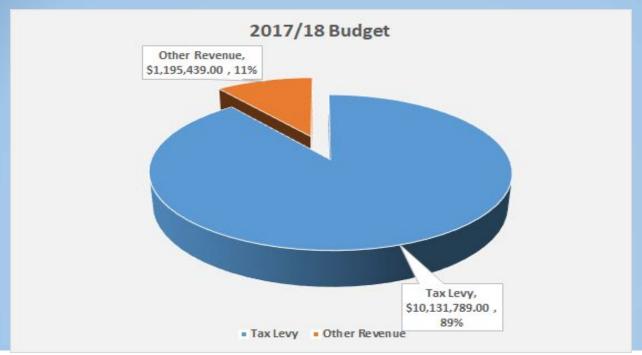
Recapping the 2017-18 Budget

- Total proposed budget was \$11,327,228, an increase of 3.29% over the prior year (2016/17 budget) by \$360,375
- Last spring (2017/18 budget) the District asked taxpayers for \$10,131,789 in TAX LEVY, an increase over the year before (2016/17 budget) by \$130,972
- The Tax Cap on the Tax Levy for 2017-18 was 1.26%, an increase of 1.14% from 2016-17.



Recapping the 2017-18 Budget

- The community approved budget 2017-18 was \$11,327,228
- The tax payer portion was \$10,131,789
- The difference: \$1,195,439, was funded by State Aid and District reserves





Recapping the 2017-18 Budget

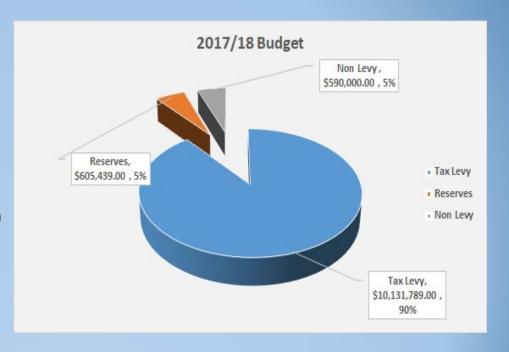
- The community approved budget 2017-18 was \$11,327,228
- The tax payer portion was \$10,131,789

The difference: \$1,195,439, was funded by State Aid and District

reserves

Non Tax Levy Resources:

- State Aid- \$590,000
- District Reserves-\$605,439





Shelter Island School: Salaries

	2016-17 Actual	2017-18 Projected	2018-19 Proposed
Regular Instruction	\$3,035,248	\$3,157,423	\$3,290,957
All Other Instruction	\$600,972	\$687,613	\$726,915
Special Education	\$542,180	\$596,462	\$627,162
Student Support	\$316,894	\$354,837	\$382,683
Administration	\$532,449	\$545,391	\$561,915
Facilities	\$375,343	\$386,494	\$398,933
TOTAL	\$5,403,087	\$5,728,219	\$5,988,565

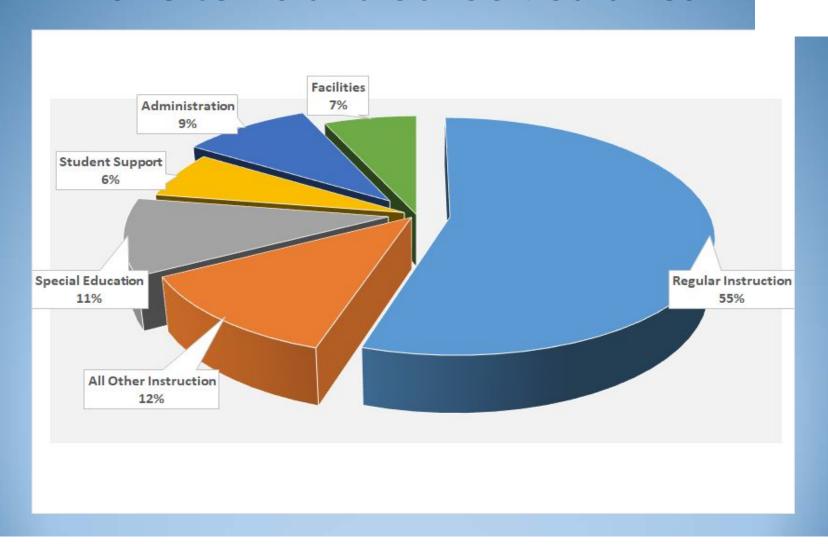


Shelter Island School: Salaries

	2017-18 Projected	2018-19 Proposed	\$Δ	%∆
Regular Instruction	\$3,157,423	\$3,290,957	\$133,534	4.23%
All Other Instruction	\$687,613	\$726,915	\$39,302	5.72%
Special Education	\$596,462	\$627,162	\$30,700	5.15%
Student Support	\$354,837	\$382,683	\$27,846	7.85%
Administration	\$545,391	\$561,915	\$16,524	3.03%
Facilities	\$386,494	\$398,933	\$12,439	3.22%
TOTAL	\$5,728,219	\$5,988,565	\$260,346	4.54%



Shelter Island School: Salaries





Shelter Island School: Benefits

	2016/17 Actual	2017/18 Projected	2018/19 Proposed
ERS	\$111,708	\$157,578	\$168,170
TRS	\$526,261	\$570,183	\$572,505
SS/Medicare	\$393,979	\$450,000	\$477,287
Health Insurance	\$1,908,563	\$1,924,898	\$2,008,560
All Others	\$57,547	\$68,870	\$68,987
TOTAL	\$2,998,059	\$3,171,529	\$3,295,510

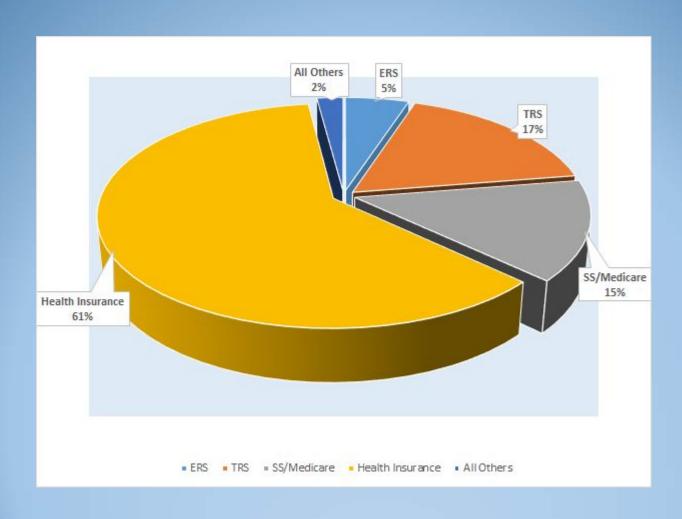


Shelter Island School: Benefits

	2017-18 Projected	2018-19 Proposed	\$∆	%∆
ERS	\$157,578	\$168,170	\$10,592	6.72%
TRS	\$570,183	\$572,505	\$2,322	0.41%
SS/Medicare	\$450,000	\$477,287	\$27,287	6.06%
Health Insurance	\$1,924,898	\$2,008,560	\$83,662	4.35%
All Others	\$68,870	\$68,987	\$117	0.17%
TOTAL	\$3,171,529	\$3,295,510	\$123,980	3.91%



Shelter Island School: Benefits





In review...

- SIUFSD tax cap projecting between 1.2% and 2.2%
- SI tax base growth factor for 2018 is 1.0017, one of the variables in calculating tax cap
- District-wide employee benefits costs to increase 3.91%.
- Projected increase in health insurance rate, TRS, etc.
- District-wide salaries to increase 4.54%



Future Budget Meetings

Date	Time	Topic
January 16	6 p.m.	Administrative
January 29	6 p.m.	Education
February 12	6 p.m.	Facilities
March 5	6 p.m.	Workshop
March 19	6 p.m.	Budget Overview
March 21	6 p.m.	Workshop (if needed)
April 18	6 p.m.	Board Budget Adoption
May 7	6 p.m.	Budget Hearing
May 15	12 p.m. to 9 p.m.	Budget Vote



For more information Idowu Ogundipe,CPA School District Business Leader 749-0302 x136

Idowu.ogundipe@ShelterIsland.k12.ny.us

http://www.edline.net/pages/Shelter Island UFSD