



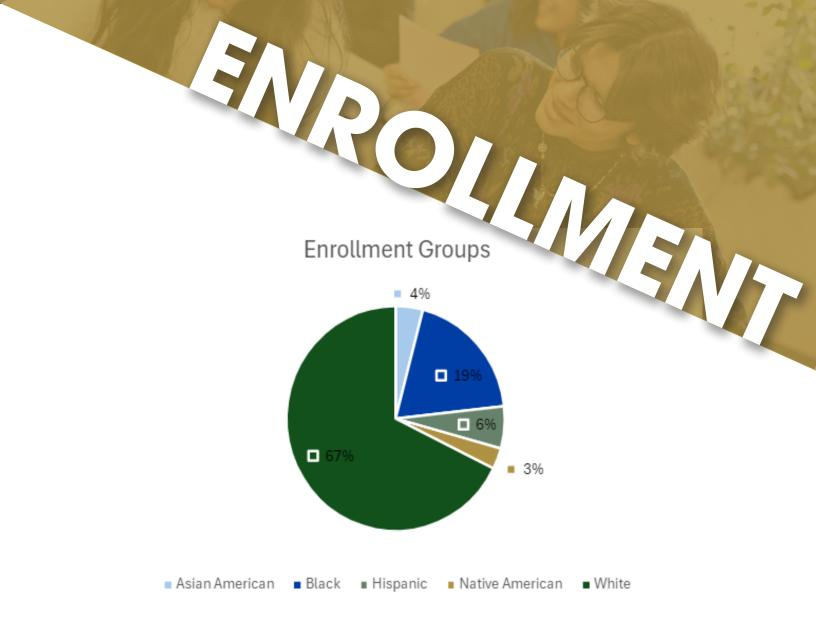


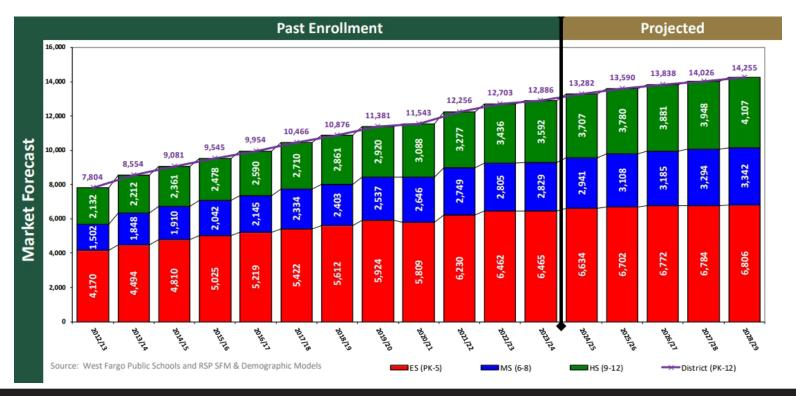
Our facilities include one early childhood center, fifteen elementary schools, three middle schools, three high schools, one alternative program, one aquatic center, one ice arena, and various operational buildings.

The efforts of the West Fargo community to welcome people from around the world have created a widely diverse EL population with over 57 language groups spoken by West Fargo Public Schools families.

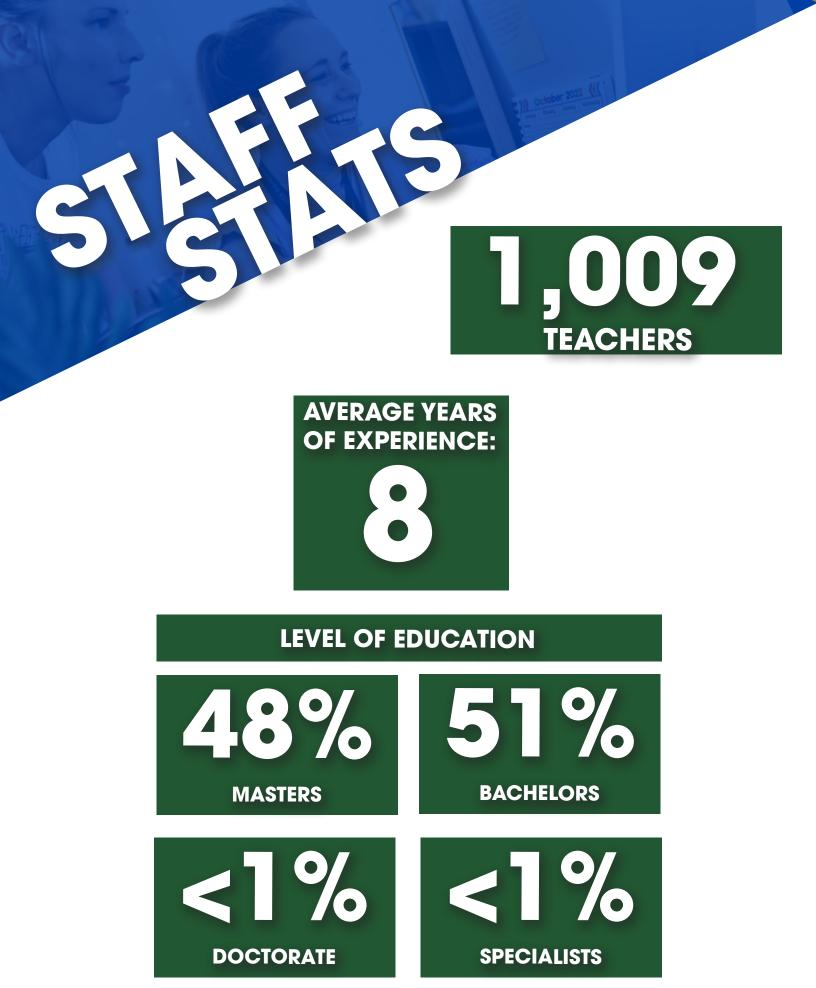








Data presented is the most up to date information from insights.nd.gov and is from the 2023-2024 school year unless otherwise noted.



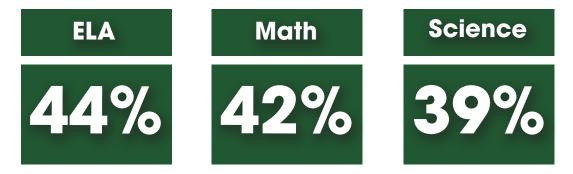


Percent of learners meeting the ACT benchmark for college readiness in English language arts, reading, math, and science.

Subject	Benchmark	State	District
Composite Score	22	33%	36%
Reading	22	39%	42%
Math	22	32%	34%
Science	23	32%	34%
English Language Arts	18	52%	51%

State Assessment Performance

Percent of district learners identified as "proficient or "advanced" in the North Dakota State Assessement.



Data presented is the most up to date information from insights.nd.gov and is from the 2023-2024 school year unless otherwise noted.



REVENUE

 State Funding
 \$116,611,167

 Local Funding
 \$45,698,240

 Federal Funding
 \$19,740,836

 Other
 \$1,362,346

Total Revenue

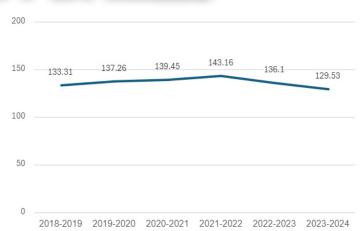
\$183,412,589

EXPENDITURES

Salaries & Benefits	\$139,563,014
Services	\$10,923,151
Supplies	\$8,656,213
Capital Expenditures	\$5,945,414
Debt Service	\$168,731
Other	\$4,938,192

Total Expenditures \$170,194,715

TOTAL LEVY IN MILLS



Financial data is available on our website at www.west/fargo-k12.nd.us/departments/accounting/financials