

Dashboard 22-23 and 23-24

Legend

Exceeds
State Avg.

Meets State Avg. Below State Avg.

Chambersburg High School Graduates (CASHS & CMS)

22-23SY 23-24SY 22-23SY 23-24SY 22-23SY 23-24SY 22-23SY 23-24SY 22-23SY 23-24SY



66%

73%

49%

43%

Career

45%

College

TBD

On Time Graduation

Attendance

Rigorous Courses

Career Certifications College Credits

TBD

High School Exam Performance

Keystone Exam
Proficiency

22-23SY

23-24SY

AP- Advanced Placement

IB-International Baccalaureate

22-23SY 23-24SY



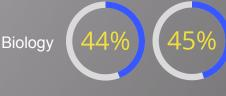
Number of Students in Courses



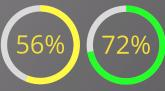
Number of Students in Courses

217

286



Pass Rates with a 3 or higher



Number of Diploma Program Students

IB Diploma

Pass Rates

15

17



22-23SY

23-24SY

22-23SY

75%

23-24SY

Financial Literacy



9th Grade Passing Rate 85%

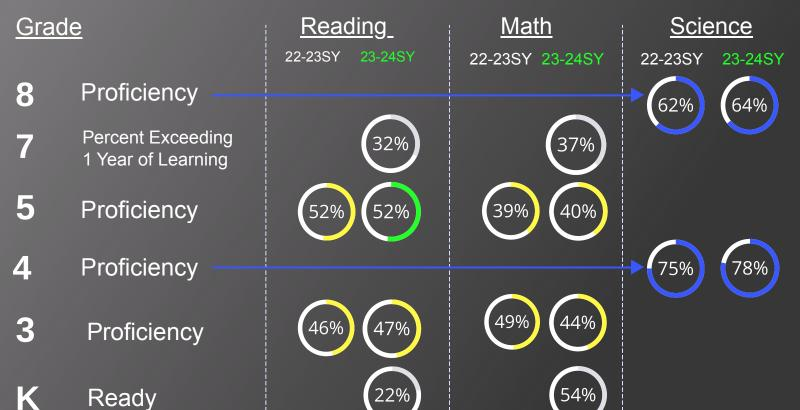
82%

Work Experience

25%

16%

Key Performance Indicators 22-23 and 23-24



Data Sources

<u>IB Programme</u>

College Board

Future Ready Index

<u>PVAAS</u>

Emetric N

NWEA