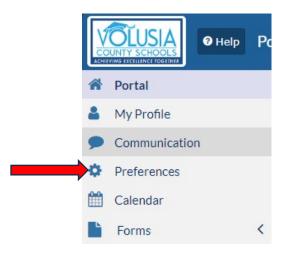




## **Directions for Parents to set up Notifications in Parent Portal**

- 1. Setting up Notifications can only be done through a browser, not on the VCS Focus App.
- 2. Log into Parent Portal using your credentials. For assistance: <u>Portals Volusia County</u> Schools
- 3. From the left-hand menu, choose Preferences.



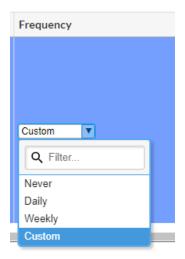
4. In addition to setting up Notifications, in this area, you can update your Display Options and Password. Choose the Notifications tab.

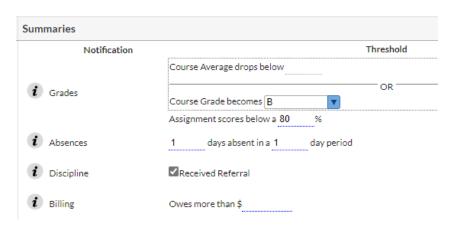


- 5. Here you can view which email you are using with your Parent Portal account and set up the notifications you want to receive about your child(ren)'s Grades, Absences, Discipline, and Billing. These settings will apply to every child you have an account for in Parent Portal.
- 6. You can choose the Frequency you want to receive notifications and then set up the Summaries and Thresholds for the 4 categories mentioned in Step 4.









In the example below, the parent has chosen "Custom" frequency so they receive a notification each time (no more than daily):

- a child's grade becomes a B or they have earned a grade less than 80%
- their child is absent
- their child receives a discipline referral
- they will be notified if their child incurs a bill more than \$

