# JUNIOR COLLEGE NIGHT CLASS OF 2026

**165** students applied to **400** institutions

**2493** applications processed by Guidance Office

Applied to an average of **15** colleges

## **College Statistics for the Class of 2024**





# ED/EA

### Early Decision:

- Earlier deadline sometimes as early as 10/15, generally 11/1 or 11/15
- Binding means an ethical commitment to withdraw all other applications
- Often higher acceptance rate for qualified applicants

### Early Action:

- Earlier deadline just as with Early Decision
- Non-Binding
- Seen as instant gratification
- Often leads to deferral
- Can increase student anxiety
- No guarantee of early acceptance

# "

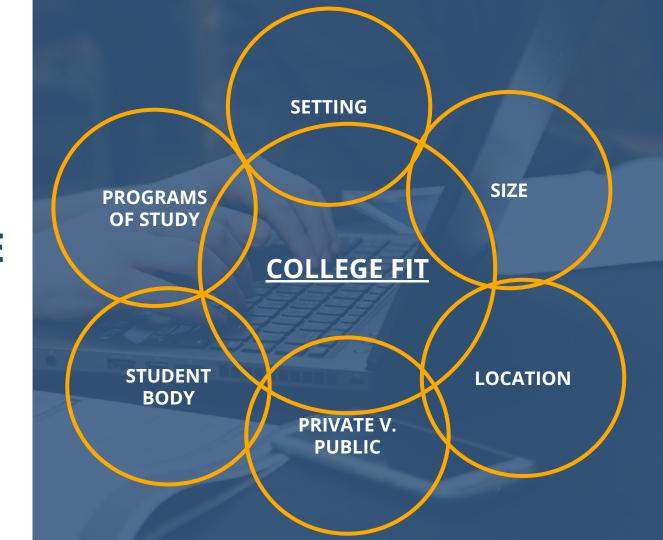
### In 2020:

80% of undergraduates attended a public institution of higher education (IHE), according to the Department of Education's Integrated Postsecondary Education Data Survey (IPEDS).

- 75% of undergrads went to a public institution that admitted more than half of all applicants.
  - 9% of undergrads went to an IHE that admits less than half of its applicants.

James Murphy, Where Undergrads Go to College - 9/20/2023

# THE COLLEGE SEARCH



# **Academic Reflection**

- Be realistic when reviewing transcript
- What do your classes say about your areas of interest?
- What story does your transcript tell?
- Look at the kinds of courses, the level and the grades received
- Improvement, consistency, rigor, balance

7

# **Financial Considerations**

- Be aware of the cost of attendance.
- Remember the cost is quadrupled.
- There are financial dream schools as well as financial safety schools.
- Students should consider all financial resources before applying.

# **Campus Visits**

## How

- Call to verify access to campus tours
- If you cannot make it to campus utilize virtual tours or open houses
- In person or virtual COLLEGE FAIRS
- DEMONSTRATE INTEREST!

# When

- Throughout the year
  - Campus visit program days--Spring, Summer, or Fall trips



## Single-Sign On through Panthers Link

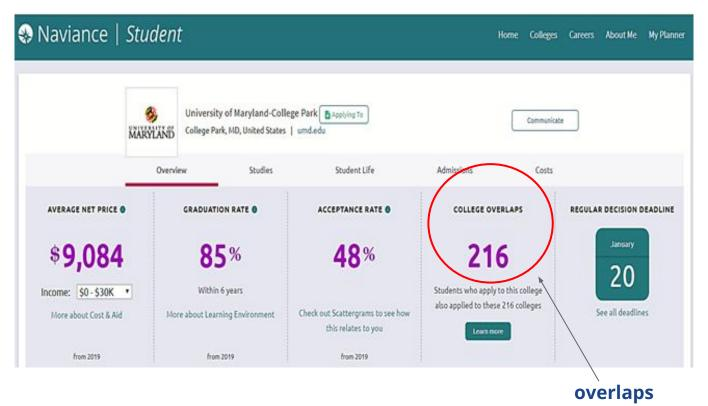




# Naviance

- Admissions Information
- Keeping Track of Applications
- Teacher Recommendations
- Notification of Materials Sent
- College Rep Visits
- Update Decisions
- College Search

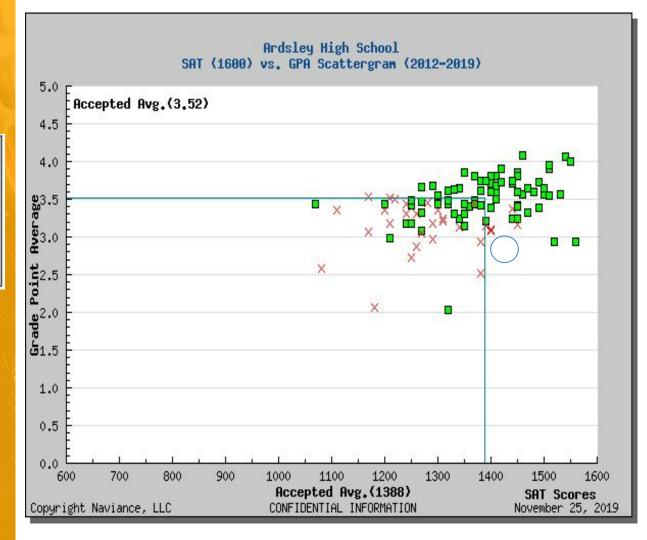
## **Naviance Tools**



### Graph Legend

- Accepted
- × Denied
- Waitlisted or Deferred
- Waitlisted or Deferred (Accepted)
- Waitlisted or Deferred (Denied)

Using the Naviance Scattergram Feature



## Using the Naviance Overlaps Feature

| Ardsley High School |         | Lc       | ogged in as: Jane Smith ( <u>log out)</u> | <u>Manage n</u> |
|---------------------|---------|----------|---|-----------------|
| family cor          | nection |          |   |                 |
|                     |         |          |   |                 |
| colleges            | careers | about me | 💽 my planner                              |                 |

search for colleges: Go Fordham University :: Bronx, NY :: U.S.

Go [back to college profile] MORE SEARCH OPTIONS >>

### Top 10 Application Overlaps (2011 - 2017) :: compare me

| my colleges                                    | Overlaps | College              | Apps | Accept | Accept<br>% | Accept SAT Avg.<br>1600 | Accept SAT Avg.<br>2400 | Accept ACT<br>Avg. | Accept GPA<br>Avg. |
|--|----------|----------------------|------|--------|-------------|-------------------------|-------------------------|--------------------|--------------------|
| colleges I'm thinking                          |          | Fordham Univ         | 134  | 77     | 57%         | 1310                    | 1908                    | 28                 | 3.5                |
| about  | 62       | Binghamton           | 426  | 247    | 58%         | 1407                    | 2034                    | 31                 | 3.59               |
| colleges I'm applying                          | 49       | New York Univ        | 161  | 54     | 34%         | -                       | 2013                    | 30                 | 3.61               |
| to   | 43       | SUNY Stony<br>Brook  | 232  | 102    | 44%         | 72                      | 1935                    | 29                 | 3.42               |
| college research                               | 35       | UConn                | 178  | 96     | 54%         | -                       | 1882                    | 28                 | 3.37               |
| SuperMatch™ college                            | 35       | Boston Univ          | 160  | 70     | 44%         | -                       | 2021                    | 30                 | 3.65               |
| search   | 34       | Manhattan Coll       | 79   | 54     | 68%         | 1280                    | 1716                    | 24                 | 3.24               |
| <u>college match</u><br><u>college compare</u> | 29       | Northeastern<br>Univ | 174  | 55     | 32%         | 21                      | 2037                    | 30                 | 3.70               |
| college lookup                                 | 28       | Iona College         | 84   | 57     | 68%         | 1040                    | 1624                    | 23                 | 2.90               |
| college search                                 | 27       | U of Delaware        | 222  | 134    | 60%         | 1290                    | 1881                    | 28                 | 3.34               |
| college resources                              | 27       | Cornell Univ         | 201  | 44     | 22%         | 51                      | 2177                    | 33                 | 3.91               |

college maps

scattergrams

> acceptance history

## DEVELOP PASSIONS AND INTERESTS (NOT JUST FOR COLLEGE!!!!)

## **Extracurricular activities**

- Demonstrated commitment
- Examples of leadership
- Depth, not breadth of activities

Athletics/special talent pursuits Summer opportunities

# **Athletics/Special Talents**

- Discuss plans
- Complete NCAA Eligibility Center requirements (Division I and Division II athletes only)
- Research Audition Requirements
- Prepare portfolios



# **Testing Information**

- Students may take the ACT and SAT more than once
- Colleges will take the best scores the student submits
- It is the student's responsibility to request official test scores from ACT/SAT
- Growing trend of test optional schools (fairtest.org)

## TO TEST or NOT TO TEST...That is the question...

Hofstra University shares their advice on whether to submit scores:

### Wise Words from Hofstra University

- "My test scores are above
- average, but I didn't do as well on SAT/ACT as I personally would have liked" They say: Submit
- "Testing has been a weakness for me. My grades are competitive, but my SAT/ACT scores aren't as strong as I would have liked them to be." They say: Don't Submit
- "My best test scores are significantly below the Universities published average and mid-range." **They say: Don't Submit**

# Upcoming Test Schedule



- March 8th
- May 3rd
- June 7th
- August 23rd
- September 13th



Sign up at: www.collegeboard.org www.act.org

• February 8th

ACT

- April 5th
- June 14th
- July 12th\*not in NY

## Counseling Department Services

- Individual Student Meetings
- Parent Meetings
- Applying to College for Students with Learning Differences Seminar
- Junior Seminars: ex. Common App Bootcamp
- Suggesting Colleges that fit your criteria
- Creating the Senior Course Schedule
- Identifying Websites for Scholarships
- Setting up and helping with Naviance
- Organizing Google Classroom

# **THE STUDENT SPRING TO DO LIST:**

- ✓ Realistic assessment of academic records and personal interests and learning style
- ✓ Individual and Family meeting with guidance counselor upon completion of brag sheets
- ✓ Research colleges using available resources
- ✓ Visit college campuses or do virtual tours/information sessions
- Register for the ACT and/or SAT

Plan summer activities or attend Pre-College Sessions

# **THE PARENT SPRING TO DO LIST:**

- Think about your child's readiness factor
- ✓ Utilize Net Price Calculator on College Sites
- Be cognizant that 2024 tax forms are used in the financial aid process--file early because FAFSA opens in early October
- Fill out Parent Brag Sheet before Junior Family Meeting with Counselor
- Do not take control of the process
- Make sure your child applies to a range of schools
- Reassure your child that you will be proud, regardless of the outcome

### **Student and Parent Brag Sheets**



#### AHS Junior Parent Brag Sheet

As a parent, you have valuable information that can assist us in writing the most thorough recommendation for your child. You have spent more hours with your child than any person and can therefore provide important personal insights. Thank you for sharing!

#### Student Biographical Info.

- List the two or three most pertinent events or circumstances that have shaped your child's personal or family history.
- We are sure that she/he has many, but what do you consider to be your child's greatest achievement to date? What skills did she/he utilize to achieve that goal?
- List your child's three most important <u>non-academic</u> interests and experiences; be sure to include descriptions and details that show commitment, growth, success, or leadership.
- 4. What three adjectives best describe your child? Please explain.
- Colleges often want us to assess students in areas of leadership, confidence, maturity, warmth of
  personality, dedication to others, and contribution to the community. How would you describe
  your child in these areas? Please provide supporting examples.
- Please share a recent story or event that best illustrates a quality that is central to your child's personality.
- 7. What is the single most important thing you want colleges to know about your child?

#### Academic Setting.

Signature

- 1. How does your child learn best?
- 2. What are your child's greatest strengths?
- 3. What are your child's most notable academic and/or social challenges?
- 4. Possible Majors or areas of academic interest.
- 5. Desired Geographic Location.
- Northeast: Maine to Washington, DC
- Southeast: Virginia to Florida
- South: Tennessee, Alabama, Mississippi, Louisiana, Oklahoma, Kentucky
- Midwest: Ohio, Michigan, Wisconsin, Minnesota, Illinois, Indiana, Wisconsin
- If there are specific colleges you have in mind for your child, please list them and tell us why you think they are appropriate choices.

Date

Pl yourself. \*\* - Cr

#### **AHS Junior Brag Sheet**

Please fill out this form as accurately and completely as possible. Don't be afraid to "brag" about yourself. \* 🗆 – Check if applies.

| Last name             | First name               | Email Address   | Cell # |
|-----------------------|--------------------------|---|--------|
| Name of parent/gu     | ardian                   | Name of parent/guardian                               |        |
|                       |                          | o-father □ Mother □ Step<br>□ Uncle □ Legal Guardians |        |
| Father/Guardian P     | lace of Employment M     | other/Guardian Place of Emplo                         | yment  |
| Are you the first pe  | rson in your family to a | ttend college 🗆 Yes 🔲 No                              |        |
|                       | attend college and whe   | ere: 1  |        |
| List siblings/if they |                          |   |        |

If you receive accommodations, do you hope to continue to receive them in college?: 🗆 Yes 🗆 No

#### Start Bragging!: Awards and Honore

| Award                   | Reason for Award              | Year<br>received |
|-------------------------|-------------------------------|------------------|
| Example - Honor Society | Receiving a 3.5 GPA or above. | 2016-201         |
|                         |                               |                  |
|                         |                               |                  |
|                         |                               |                  |
|                         |                               | 3                |

Athletics:

Are

| Sports   | Grades              | Position/Leadership Role       |  |
|--|---------------------|--------------------------------|--|
| Example - Girls Varsity Volleyball Team          | 10,11               | Varsity Captain                |  |
|  |                     |                                |  |
|  | 1                   |                                |  |
|  |                     |                                |  |
| you hoping to play a sport in college/university | ? If yes, please in | dicate the sport and division. |  |
| Sport  | Division            |                                |  |
|  |                     |                                |  |

MAKE A COPY OF THE DOCUMENT IN GOOGLE DOCS AND RENAME IT. UPON COMPLETION, SHARE THE DOCUMENT WITH YOUR COUNSELOR AND PROVIDE A HARD COPY AT YOUR MEETING.

1

## What Factors Do College Admission Officers Review?

- ✓ Grades
- Extracurricular Activities/Community Service
- ✓ Essay
- Teacher and Counselor Recommendations
- ✓ Standardized Test Scores

- Personal Accomplishments
- / Diversity
- Demonstrated Interest
- ✓ Personality
- Work Experience
- Special Talents
- Intended Major
  - / Interview (optional)

# "

## **Interesting College Facts**

- There are over 27,000 high schools in the United States. Over the past 15 years, 1 in 11 students at Harvard have come from just 21 high schools, so basically, 9.1% of Harvard students come from .07% of US Schools.
- UMASS just received a record number of Early Action Applications this year of over 30,000, yet they will still end up admitting about the same incoming class for next year, thus, producing a lower acceptance rate. When a college receives a higher number of applications, it can appear more selective, which can enhance its reputation. A college that is perceived as selective often attracts more high-achieving students.
- Understand the importance of searching beyond the name brands in today's college application landscape!

# 2024-2025 ED | Applicant Pool

| Emory College           |       |                     | Emory<br>College<br>ED I Class |
|-------------------------|-------|---------------------|--------------------------------|
| ED I Applicants         | 3,170 | Mean GPA            | 3.81                           |
| ED I Admits             | 807   | 50th Percentile Max | 1460-1530                      |
| Students Deferred to RD | 5     | Testing*            | 1400-1550                      |
| <u></u>                 | JI    | % Without SAT/ACT   | 35%                            |
|                         |       |                     |                                |

# of States Represented^

# of Non-US Citizenships

43

19