Assessment Report



Ellis M. Ott, Ph.D. Senior Research Analyst

Assessments

- mClass
 - 3 times a year
 - grades K-3
 - Reading
 - AK Reads Act
 - Reading
 Achievement
 Plans

- Measures of Academic Progress (MAP)
 - 3 times a year
 - grades 3-9
 - Reading, Math



Assessments

- AK System of Academic Readiness (AK STAR)
 - Once a year
 - grades 3-9
 - ELA, Math

- National Assessment of Educational Progress (NAEP)
 - Every other year
 - Grades 4 and 8
 - Reading, Math
 - Results for states and very large districts



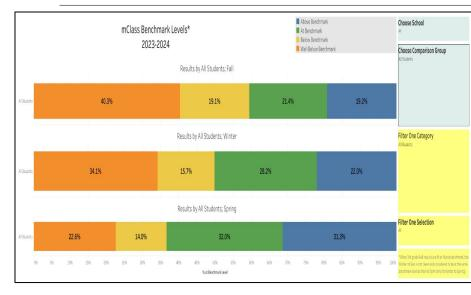
Achievement

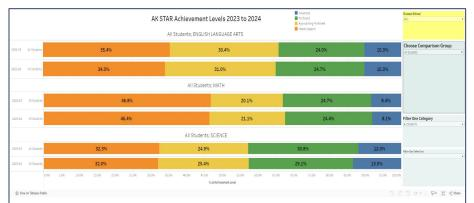
• Assessment Performance is one example of Achievement

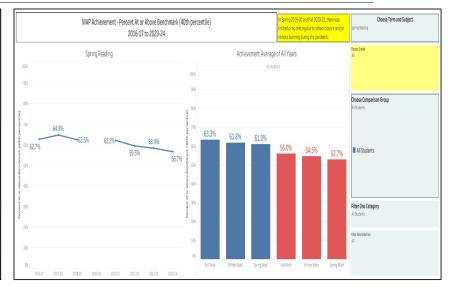
- Measures of Assessment Performance
 - Proficiency
 - Benchmark
 - Growth



Data Dashboards







Link to Dashboards https://public.tableau.com/ app/profile/k12northstar



mClass (Reading K-3)

- At or above benchmark increased from Fall to Spring 23-24 (40.6% to 63.3%)
- 69.4% of students had average or better growth between Fall and Spring



MAP Reading (Grades 3-9)

• Spring Reading at or above benchmark: 62.7% to 56.7% 2017 vs. 2024

 Fall to Spring Growth: 59.7% of students at or above average growth in 23-24



MAP Math (Grades 3-9)

 Spring Math at or above benchmark: 56.7% in 16-17, 45.2% in 20-21, then 51.5% recently in 23-24

• Fall to Spring Growth: 62.9% at or above average growth in 23-24



AK STAR (3-9) Proficiency 2023 to 2024

• ELA - increased from 34.2% to 35.0%

• Math - decreased from 33.1% to 32.5%

• Science - decreased from 42.8% to 42.6%



Summary

- District close to national average for proficiency, benchmark
- District at or above national average for growth in Reading and Math
- Progress in District goals of:
 - Literacy
 - Growth for All



Questions/Comments?

Contact Info:

ELLIS OTT, PH.D.

FAIRBANKS NORTH STAR BOROUGH SCHOOL DISTRICT

520 FIFTH AVENUE

FAIRBANKS AK 99701





ELLIS.OTT@K12NORTHSTAR.ORG

907-452-2000 X. 11364

