

Dear Family:

At last, we are ready to begin the final unit in Fundations®. You have been a wonderful coach and support.

In Unit 5, your child will continue to practice reading sentences in phrases and will learn how to write a sentence. Emphasize capitalization and punctuation.

We will also learn the difference between stories that are real and stories that are make-believe. This is a list of narrative (makebelieve) and informational (real) stories to read together.

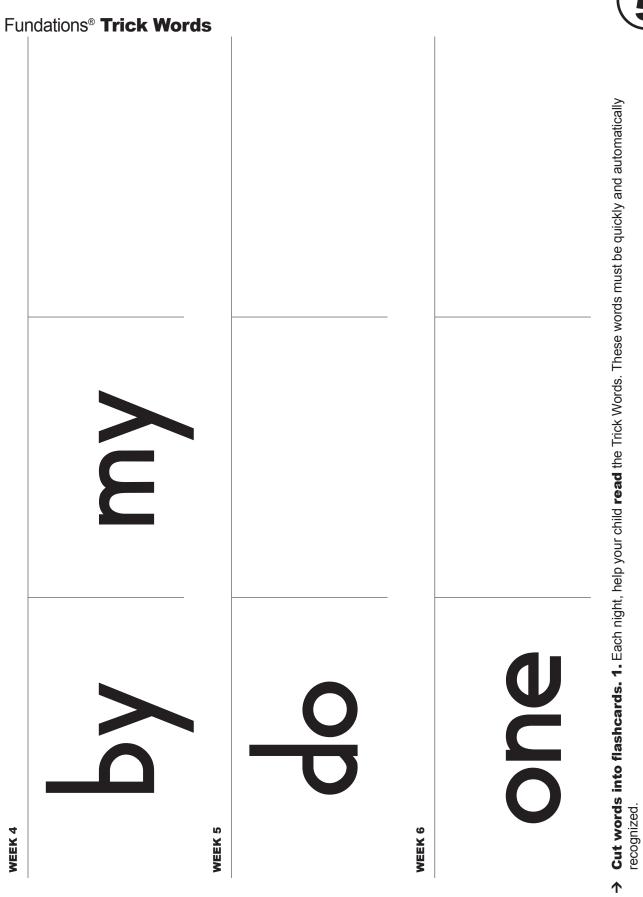
All About Bears by Jennifer Szymanski (National Geographic Kids; 2019) Bear's New Friend by Karma Wilson (Margaret K. McElderry; 2006) A Ladybug's Life by John Himmelman (Scholastic; 1998) The Grouchy Ladybug by Eric Carle (HarperCollins; 1996) All About Frogs by Jim Aronosky (Scholastic; 2008) I Don't Want to Be a Frog by Dev Petty (Dragonfly Books; 2018) Everything Dogs by Becky Baines (National Geographic Kids; 2012) Carl's Sleepy Afternoon by Alexandra Day (Farrar, Straus and Giroux; 2005) Manatees by Laura Marsh (National Geographic Kids; 2014) I'm a Manatee by John Lithgow (Simon & Schuster; 2003) About Marsupials by Catherine Sill (Peachtree; 2009) Marsupial Sue by John Lithgow (Simon & Schuster; 2001) Ink! by Stephanie Warren Drimmer (National Geographic Kids; 2019) Octavia and Her Purple Ink Cloud by Donna and Doreen Rathmell (Sylvan Dell; 2006)

We have had a wonderful year exploring the world of print. I am so pleased with the progress made this year. Thank you for all of your help at home.

Sincerely,



©2002, 2012 Wilson Language Training Corporation. All Rights Reserved. Permission to photocopy granted.



©2002, 2012 Wilson Language Training Corporation. All Rights Reserved. Permission to photocopy granted.





Have your child read the sentence and follow the 'scoops' with a finger while reading. Ask your child to draw a picture below the sentence and tell you about it. Encourage oral expression by asking open-ended questions.

The pup had a nap in the sun.

Mom sat on the log.



Have your child read the sentence and follow the 'scoops' with a finger while reading. Ask your child to draw a picture below the sentence and tell you about it. Encourage oral expression by asking open-ended questions.



Max had a big dog.



Have your child read the sentence and follow the 'scoops' with a finger while reading. Ask your child to draw a picture below the sentence and tell you about it. Encourage oral expression by asking open-ended questions.

The pig is in the mud.

The cat is in the box.



Have your child read the sentence and follow the 'scoops' with a finger while reading. Ask your child to draw a picture below the sentence and tell you about it. Encourage oral expression by asking open-ended questions.

The bug is in the pot.

Mom and Deb had a sip of pop.





Help Your Child Write Sentences

Use the next several pages for this activity. As you can see, some words are left blank. Your child will write in the missing word.

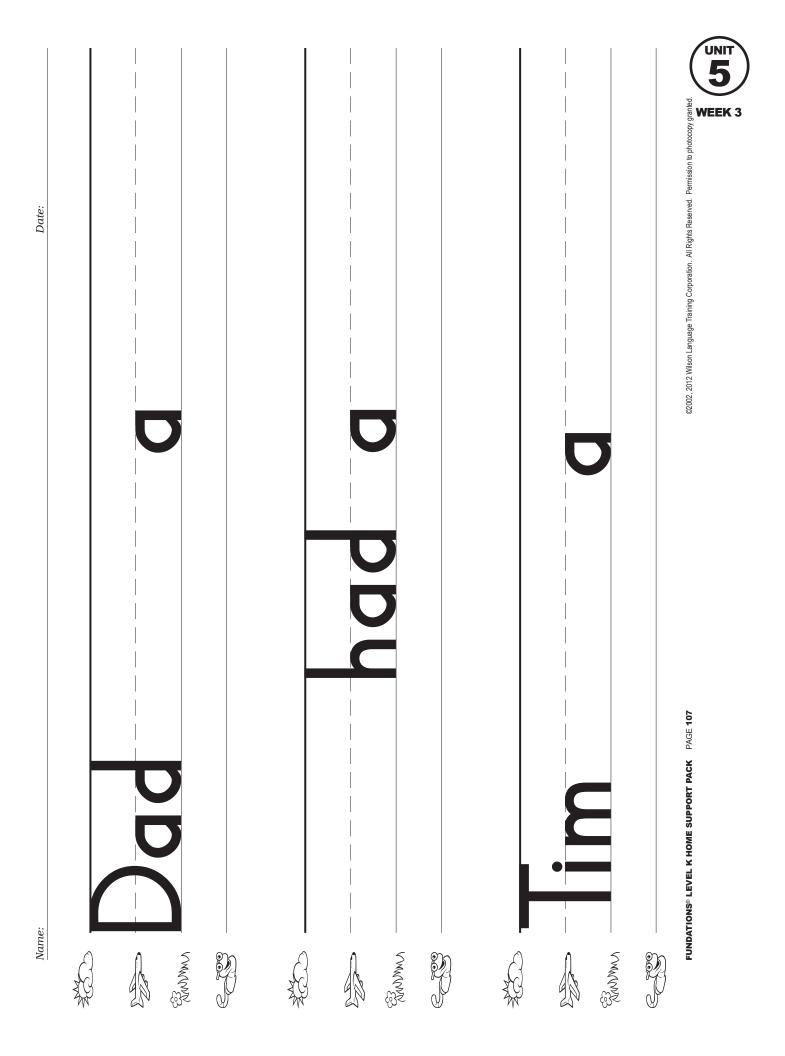
Remind them to leave a finger-space between words.

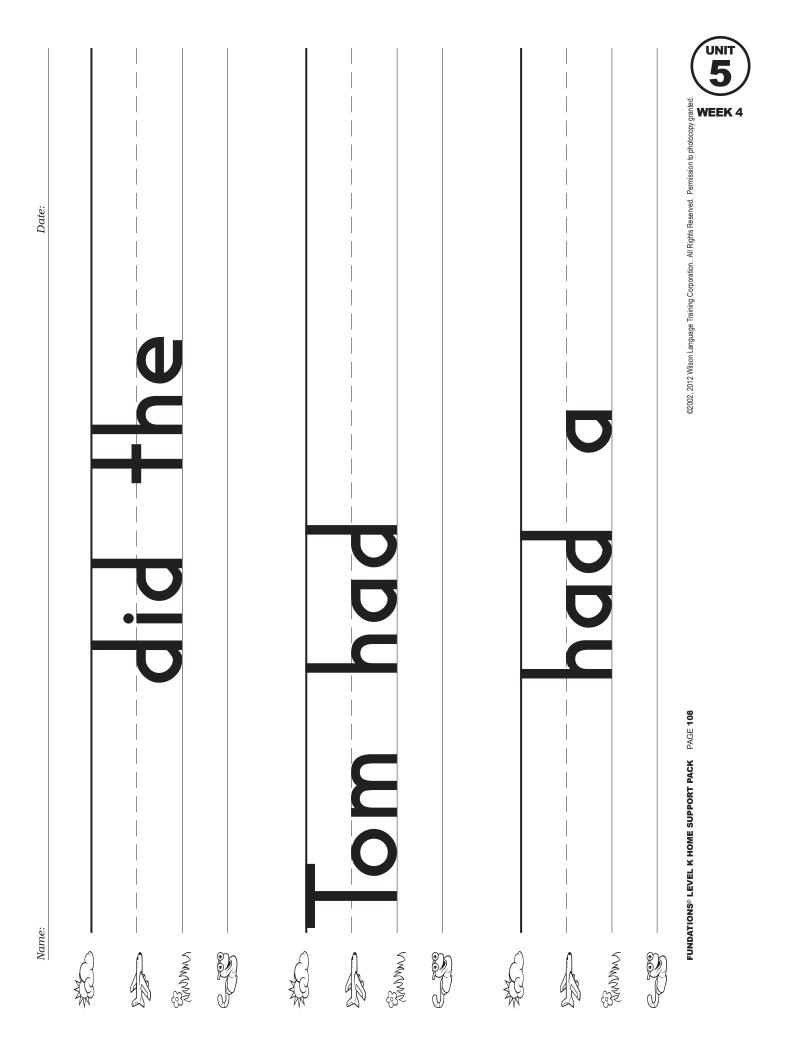
Follow These Steps:

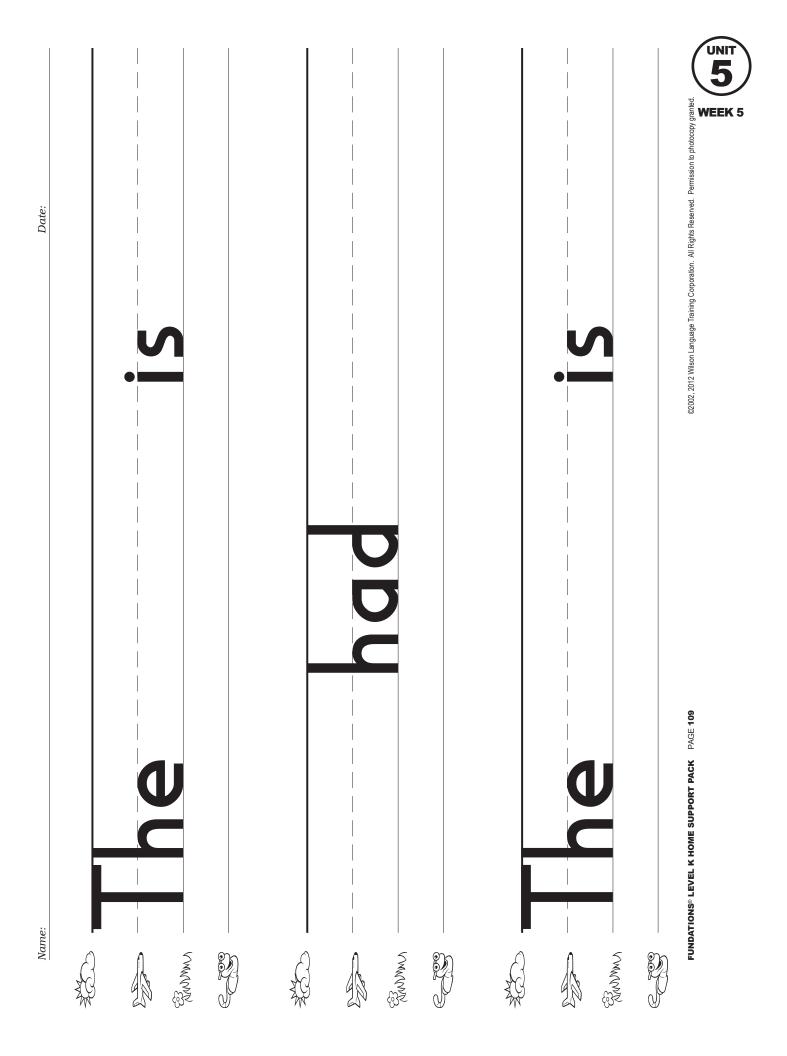
- **1.** Dictate a sentence from this list.
- **2.** Have your child repeat the sentence.
- **3.** Your child adds the words to complete the sentence. You may repeat the sentence as often as needed. Have your child tap the sounds in each word to spell it. Note: Do not tap Trick Words (**the**, **a**, **is**)
- **4.** When your child has finished writing, re-read the sentence as your child points to each word.
- **5.** Ask, **"Does the first word have a** capital letter?"
- 6. Ask, "Do you have a period at the end?"
- **7.** Check to see if there is a finger space between each word.
- **8.** Help your child make corrections as needed (re-tapping the word).

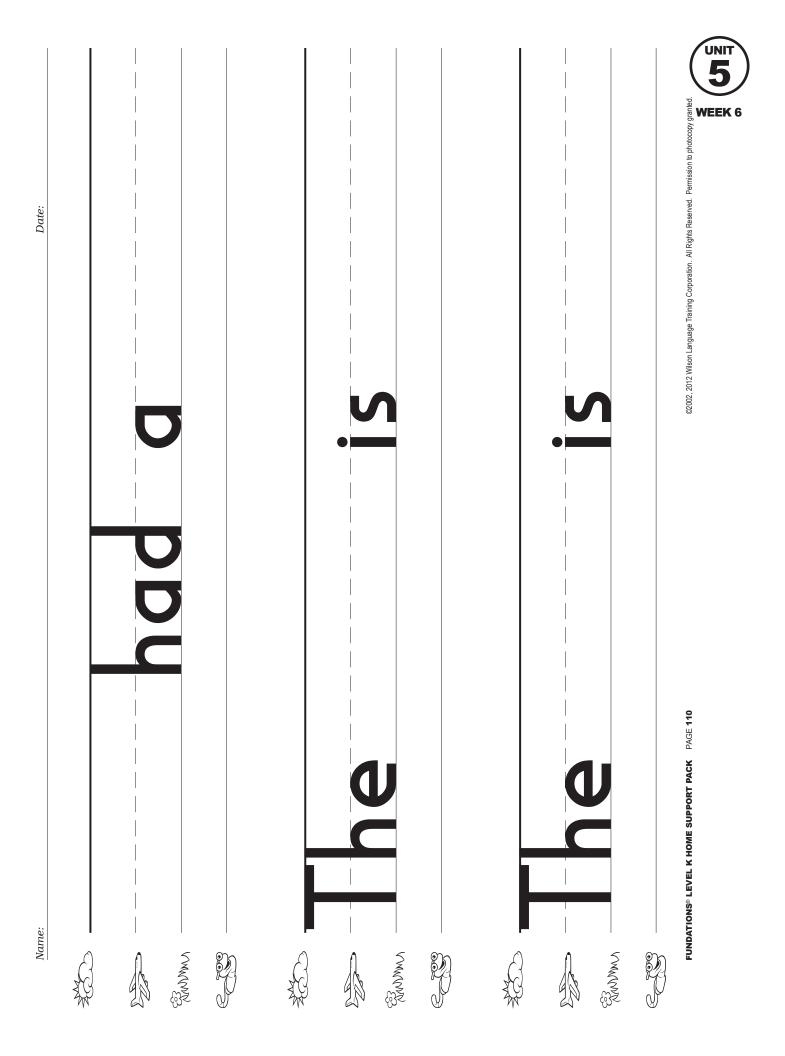
On Tuesday and Thursday dictate a sentence from below and ask your child to fill in the missing word on the following pages.

Dad had a sip. Tom had a map. Tim had a nap. Pat did the job. Tom had fun. Pat had a dog. The pup is sad. Mom had fun. The pup is wet. Jen had a chip. The box is shut.











Dear Family:

This has been a very exciting year! Fundations® has given your child a solid *foundation* as a beginning reader.

Thank you for being your child's coach and my helpmate. As mentioned in September, a child needs to be guided as well as encouraged in order to be successful. Your involvement has done that.

I suggest that you continue working with your child during the summer vacation. If possible, take time each day to read with your child.

Thank you again. I sincerely hope that you have an enjoyable summer. Please do not hesitate to call if you have questions or concerns.

Sincerely,



©2002, 2012 Wilson Language Training Corporation. All Rights Reserved. Permission to photocopy granted.





Read! Read! Read!

Hopefully, you will be able to set aside time each day to enjoy reading with your child.

This partial list of books is appropriate to read aloud to your child. Your library should have them available.

Do not hesitate to read the same book several times. Use techniques that will help your child such as reading the title of the book; saying the author's name; following the words with your finger; pausing at the punctuation marks.

Remember to ask questions such as, "How do you think (name a character) feels? What do you think will happen next? Why do you think that happened? What would you do next?"

Your child can also start to read books with short vowel words. Try some of the Dr. Seuss books like **Hop on Pop** and **Cat in the Hat**.

Title	Author	Publisher / Date
A Baby Sister for Frances	Hoban, R.	Harper Trophy; 1992
Arthur's Teacher Trouble	Brown, M.	Little Brown; 1986
Cloudy With a Chance of Meatballs	Barrett, J.	Macmillan; 1978
Corduroy	Freeman, D.	Viking Penguin; 1968
Curious George books	Rey, H.A.	Houghton Mifflin; 1969
Fry Bread	Maillard, K.	Roaring Brook Press; 2019
Make Way for Ducklings	McCloskey, R.	Viking, Penguin; 1969
Mike Mulligan and his Steam Shovel	Burton, V.	Houghton Mifflin; 1967
Millions of Cats	Gag, W.	Coward McCann; 1928
Miss Nelson is Missing	Allard, H.	Houghton Mifflin; 1977