

## Facilities Assessment Community Team (FACT)



# Agenda

## Welcome / Introductions

- Intentional Intro. | Table Intros.
- New members- Sign Charter
- Introduce All Students
- <u>State Funding Update</u>

## Review of Quorum & Voting Decisions

- •Annie Blake motioned to define "quorum" as 50%+ of the final membership for voting. Steve Brownlow seconded the motion, and it was carried.
- Steve Brownlow motioned that a supermajority will be required for any action taken after a vote is on the table. Adrianne Garner seconded the motion, and it was carried.

## Approval of 9.25.24 Meeting Minutes

9.25.24 Review Data Requested

•Elementary enrollment numbers for the past 5 yrs analyze trends Anticipated Data Needed (see handout)

- Consolidation Funding Savings by School-Jake
- Information and Condition of Schools (ICOS) Reports-Jake

## Data Gathering/What are we missing?

Table Group Discussion

Adjourn

15 min.

## 15 min.

## 5 min. 30 min. 30 min.

### 25 min.



## Welcome & Table Introductions

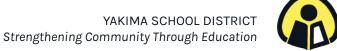
- Intentional Intro. | Table Intros.
- New members- Sign Charter
- Introduce All Students
- <u>State Funding Update</u>





# **Review of Quorum and Voting Decisions**

- •Annie Blake motioned to define "quorum" as 50%+ of the final membership for voting. Steve Brownlow seconded the motion, and it was carried.
- Steve Brownlow motioned that a supermajority will be required for any action taken after a vote is on the table. Adrianne Garner seconded the motion, and it was carried.



# Approval of 9.25.24 FACT Meeting Minutes

• <u>9.25.24 FACT Meeting Minutes</u> previously sent out



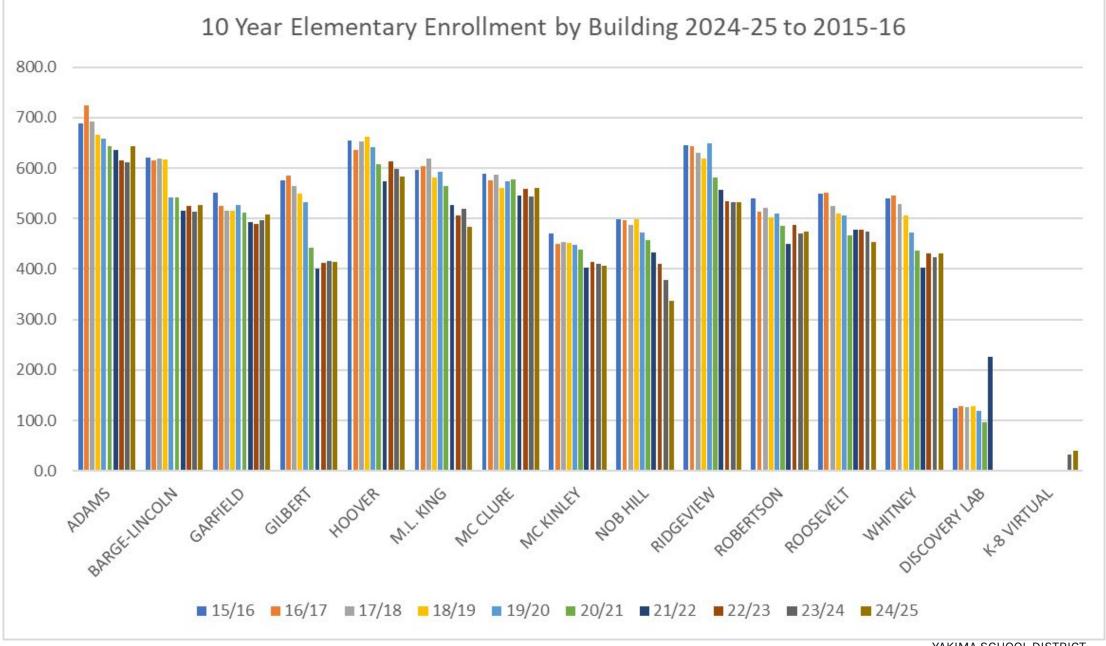
## **Review 9.25.24 Data Requested**

# •Elementary enrollment numbers for the past 5 yrs analyze trends



School Name	15/16	16/17	17/18	18/19	19/20	20/21	21/22	22/23	23/24	24/25	Change from 2015-16
ADAMS	689.0	724.0	693.0	665.0	659.0	644.0	636.0	615.0	611.0	643.0	-46.0
BARGE-LINCOLN	621.0	616.0	618.0	617.0	542.0	541.0	515.0	524.0	514.0	526.0	-95.0
GARFIELD	552.0	524.0	516.0	516.0	526.0	511.0	492.0	489.0	496.0	508.0	-44.0
GILBERT	575.7	585.0	564.0	549.0	533.0	442.0	401.0	412.0	415.0	413.0	-162.7
HOOVER	654.0	635.0	652.0	663.0	641.0	608.0	573.0	613.0	599.0	584.0	-70.0
M.L. KING	597.0	603.0	619.0	581.7	591.7	565.0	527.0	507.0	519.0	484.0	-113.0
MC CLURE	588.0	576.0	587.7	561.0	574.0	577.0	546.0	558.0	544.0	561.0	-27.0
MC KINLEY	470.0	450.0	454.0	451.0	447.0	439.0	402.0	413.0	411.0	406.0	-64.0
NOB HILL	498.0	496.0	487.3	499.0	473.0	458.1	432.1	411.0	379.0	336.0	-162.0
RIDGEVIEW	645.0	643.0	631.0	619.0	649.0	582.0	556.0	535.0	533.0	533.0	-112.0
ROBERTSON	540.0	514.0	521.0	502.0	510.0	486.0	449.0	487.0	470.2	474.2	-65.8
ROOSEVELT	550.0	551.0	524.0	509.0	506.0	467.0	477.0	478.0	474.0	454.0	-96.0
WHITNEY	539.0	546.0	528.0	506.0	473.0	436.0	403.0	431.0	423.0	431.0	-108.0
DISCOVERY LAB	124.0	128.0	127.0	129.0	119.0	96.0	225.0	0.0	0.0	0.0	-124.0
K-8 VIRTUAL	0.0	0.0	0.0	0.0	0.0	0.0	0.0	0.0	33.0	39.0	39.0
		-									
Total Elementary FTE	7,642.69	7,591.00	7,521.97	7,367.65	7,243.65	6,852.10	6,634.06	6,473.08	6,421.23	6,392.23	-1250.5
Average FTE (13 Elementary)	578.36	574.08	568.84	556.82	548.05	519.70	493.00	497.93	491.40	488.71	-89.7
Change from PY		(51.69)	(69.03)	(154.32)	(124.00)	(391.55)	(218.04)	(160.98)	(51.85)	(29.00)	
% Change from PY		-0.7%	-0.9%	-2.1%	-1.7%	-5.4%	-3.2%	-2.4%	-0.8%	-0.5%	-16.4%





YAKIMA SCHOOL DISTRICT Strengthening Community Through Education




## **Anticipated Data Needed**

- <u>Consolidation Funding Savings for Schools</u>-Jake
- Information and Condition of Schools (ICOS) Reports-Jake



## **School Overhead Costs**

		Annual Cost	Elementary Annual			
	F	Per FTE	FTE		Cost	
Para-educators	\$	65,000	5.00	\$	325,000	
Counselor	\$	132,000	1.00	\$	132,000	
Custodians	\$	90,000	2.00	\$	180,000	
Library Services	\$	132,000	1.00	\$	132,000	
Principal/Admin	\$	216,000	1.00	\$	216,000	
TOSA/Specialists	\$	132,000	3.00	\$	396,000	
Office Support/Clerical	\$	93,000	2.00	\$	186,000	
Utilities				\$	164,500	
Maintenance (EST)				\$	100,000	
Insurance				\$	115,500	
Total				\$	1,947,000	



### Yakima School District No. 7

### 2022 STUDY & SURVEY

### SITE / BUILDING NAME

	BCS RATING	APP YEAR	ORIGINAL	ADDITION	ADDITION	MODERNIZATION
Adams Elementary School (BUILDING A & B) - Prototype 3	50	31	1991			
M.L.K. Jr. Elementary School (BLDG A & B) - Prototype 3	50	36	1986			
Ridgeview Elementary School (BLDG A & B) - Prototype 3	50	32	1990			
Roosevelt Elementary School (BUILDING A & B) - Prototype 3	50	31	1991			
Robertson Elementary School (BUILDING A)	50	31	1958			1991
Robertson Elementary School (BUILDING B)	50	31	1958			1991
Robertson Elementary School (BUILDING C)	50	31	1958			1991
Robertson Elementary School (BUILDING D)	50	31	1958			1991
Robertson Elementary School (BUILDING E)	50	31	1958			1991
Robertson Elementary School (BUILDING F)	50	31	1958			1991
Hoover Elementary School (BLDG D)	43	47	1975			
Hoover Elementary School (BLDG E)	43	47	1975			
Hoover Elementary School (BLDG F)	43	47	1975			
Adams Elementary School (BUILDING C)	41	45	1977			
Garfield Elementary School (BLDG A & B) - Prototype 2	37	51	1971	1975		
McKinley Elementary School (BLDG A & B) - Prototype 2	37	51	1971	1975		
Garfield Elementary School (BLDG C) - Prototype 1	31	57	1965			
McKinley Elementary School (BLDG C) - Prototype 1	31	56	1966			
Adams Elementary School (BUILDING D)	29	62	1960			
Nob Hill Elementary School (AREA & B)	29	63	1959			
Hoover Elementary School (BLDG A & B)	16	75	1947			
Hoover Elementary School (BLDG C)	16	74	1948			

#### Loofburrow Wetch Architects, P.S.

Z:IData/22002 - Yakima School District No. 7 - Study & Survey/Study & Survey 2022/Chapter 1 - Site Plan, Floor Plan, Area Calculations/BCA Summary-2022 STUDY & SURVEY (ICOS)



# Capital Facilities Projects Proposal | Phase 1

Priority	Facility Project (sq ft. of new school)	*Est. Project Cost	Est. Local Share	Est. State Match
	Hoover Elementary (96,000 sq ft)	\$93,591,933	\$81,489,958	\$12,101,975
First	ADA compliance upgrades for all elementary schools	\$2,000,000	\$2,000,000	Not available
	Land procurement and development of <b>softball/fastpitch facilities at Davis</b> High School	\$2,500,000	\$2,500,000	Not available
Second	Garfield Elementary (90,000 sq ft)	\$90,849,019	\$82,511,124	\$8,337,895
Third	McKinley Elementary (78,000 sq ft)	\$78,784,579	\$71,980,127	\$6,804,452
Fourth	Nob Hill Elementary (78,000 sq ft)	\$78,702,006	\$71,314,136	\$7,387,870

\*Based on 2022 constructions costs + 6% per year inflationary factor





# Capital Facilities Projects Proposal | Phase 2

- Modernize or Replace **Adams** Elementary
- Modernize or Replace **Robertson** Elementary
- Modernize or Replace **Barge-Lincoln** Elementary
- Modernize or Replace Lewis and Clark Middle School
- Modernize or Replace **Wilson** Middle School

# Data Gathering | What are we missing?

• Table Group Discussion



# **Committee Next Steps:**

- Outcomes: FACT committee vote on the Phase 1 (CFAC) Proposal of priority of schools
- Jake bring updated estimates of cost per school



# Thank you! Adjourn: Next meeting October 23rd at Davis Commons 6-8pm

