Oregon achieves . . . together!

#### Students We Serve



Total Students in the Special Education Child Count

#### **REGULAR CLASS**

B5A. Students placed inside regular class 80% or more of day.



71.40%

Students

Oregon target - 77.00% or more

## SEPARATE CLASS

B5B. Students placed inside regular class less than 40% of day.



16.23%

Students

Oregon target - 8.70% or less

# **SEPARATE SETTINGS**

B5C. Students served in separate public or private schools, residential placements, or homebound/hospital settings.



0.41%

Students

Oregon target - 1.60% or less

# OREGON AT-A-GLANCE SPECIAL EDUCATION PROFILE St Helens SD 502

SUPERINTENDENT: Scot Stockwell | 474 N 16th St, St Helens 97051 | 503-397-3085 DIRECTOR OF SPECIAL EDUCATION: Lori Thompson | 503-397-3085



# **Eligibility Timeline**

# **B11. SPECIAL EDUCATION ELIGIBILITY**

Students with parental consent to evaluate who were evaluated and had eligibility determined within 60 school days.

# **Improving Services**

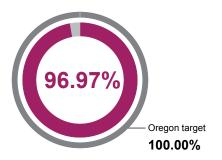
#### **B8. PARENT SURVEY RESULTS**

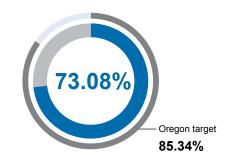
Parents who report schools facilitated parent involvement as means of improving services and results.

#### **Transition**

#### **B13. SECONDARY TRANSITION**

IEPs in effect when a student turns 16 that include post-secondary goals, transition services, and district evidence of IEP team meeting.







# Information Provided by District/Program

\*Information was not submitted for this section.

Oregon achieves . . . together!

# **Equity and Disproportionality**

#### DISTRICT IDENTIFICATION

Target: No Significant Discrepancy or Disproportionate Representation

#### Suspension/expulsion

B4A. Significant discrepancy in rate of suspension/expulsion for more than 10 days



NO SIGNIFICANT DISCREPANCY **FOUND** 

B4B. Significant discrepancy, by race or ethnicity, for more than 10 days; and, policies, procedures, or practices contributed and do not comply with requirements relating to IEP development and implementation.



NO **SIGNIFICANT** DISCREPANCY **FOUND** 

# Students Receiving Special **Education Services**

B9. Disproportionate representation of racial/ethnic groups in special education resulting from inappropriate identification



NO DISPROPORTIONATE REPRESENTATION **FOUND** 

B10. Disproportionate representation of racial/ethnic groups in specific disability categories resulting from inappropriate identification



NO DISPROPORTIONATE REPRESENTATION **FOUND** 

# OREGON AT-A-GLANCE SPECIAL EDUCATION PROFILE St Helens SD 502

SUPERINTENDENT: Scot Stockwell | 474 N 16th St. St Helens 97051 | 503-397-3085 DIRECTOR OF SPECIAL EDUCATION: Lori Thompson | 503-397-3085

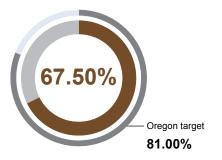
**Academic Success** 

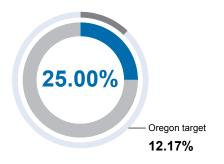
#### **B1. GRADUATION RATE**

Students with IEPs earning a regular or modified diploma

#### **B2. DROPOUT RATE**

Students with IEPs who drop out.





#### **Outcomes**

#### **B14A. HIGHER ED**

Students with an IEP who enrolled in higher education within one year of leaving high school.

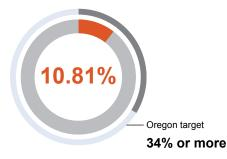
#### **B14B. HIGHER ED/EMPLOYED**

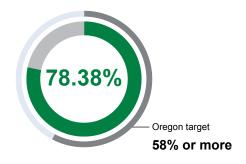
Students with an IEP who enrolled in higher education or were competitively employed within one year of leaving hiah school.

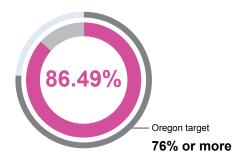
## **B14C. HIGHER** ED/TRAINING/EMPLOYED

Students with an IEP who enrolled in higher education, enrolled in post secondary education/training or were competitively employed or had other employment within one year of leaving high school.

2022-23







# **Individualized Education Program (IEP)**

A written statement for a child with a disability that is developed, reviewed, and revised by an IEP Team.

# **Special Education (SE)**

Special education means specially designed instruction, at no cost to the parents, to meet the unique needs of a child with a disability.

District website: www.sthelens.k12.or.us



# OREGON AT-A-GLANCE SPECIAL EDUCATION PROFILE St Helens SD 502

2022-23

SUPERINTENDENT: Scot Stockwell | 474 N 16th St, St Helens 97051 | 503-397-3085 DIRECTOR OF SPECIAL EDUCATION: Lori Thompson | 503-397-3085

#### **Academic Achievement**

# **B3A: Participation**

- Participation Rates for Students with IEPs
- Oregon target

# **B3B: Regular Assessment**

- Proficiency Rates for Students with IEPs
  Meeting or Exceeding Grade Level
  Academic Achievement Standards
- Oregon target

#### **B3C: Alternate Assessment**

- Proficiency Rates for Students with IEPs
  Meeting or Exceeding Alternate Academic
  Achievement Standards
- Oregon target

# **B3D: Gap in Proficiency**

- Gap in Proficiency for Students with IEPs and All Students Against Grade Level Academic Achievement Standards (Goal is to be less than or equal to Oregon target)
- Oregon target

