NORWICH PUBLIC SCHOOLS

greeneville + stanton elementary schools



BOARD of EDUCATION UPDATE | 11-12-24



AGENDA | Greeneville + Stanton Elementary Schools

DISCUSSION ITEMS

- I CONSTRUCTION DOCUMENTS Document Overview
- II SAMPLE DOCUMENTS | Plans / Elevations / Sections / Details

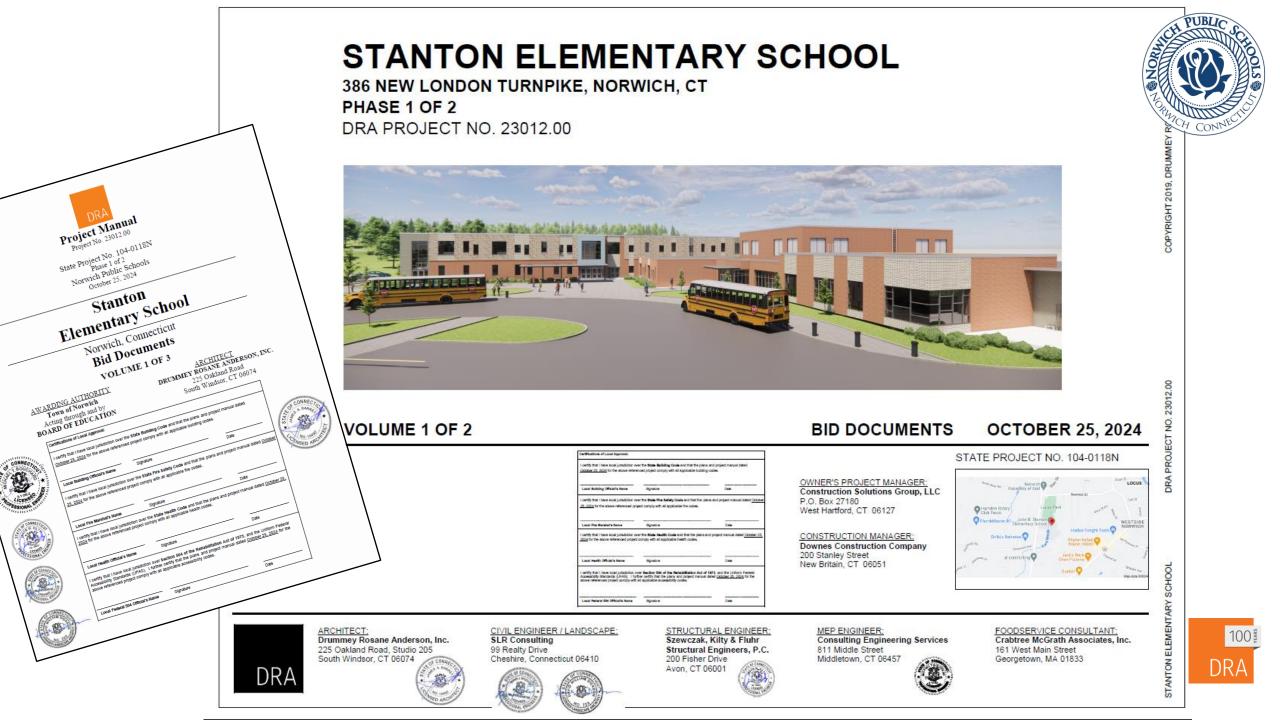


AGENDA | Greeneville + Stanton Elementary Schools

DISCUSSION ITEMS

- I CONSTRUCTION DOCUMENTS Document Overview
- II SAMPLE DOCUMENTS | Plans / Elevations / Sections / Details







DRAWING LIST – VOLUME 1

	DRAWING NAME	DRAWING NO.	DRAWING NAME	DRAWING NO.	DRAWING NAME
GENERAL					
66-0-0	COVER SHEET	A1-4-1A	FIRST FLOOR EDGE OF SLAB PLAN - AREA A	A9-0-0	MILLWORK PLANS AND DETAILS
G0-0-1	DRAWING LIST	A1-4-18	FIRST FLOOR EDGE OF SLAB PLAN - AREA B	A9-0-1	MILLWORK PLANS AND DETAILS
31-0-0	ABBREVIATIONS AND SYMBOLS	A1-4-1C	FIRST FLOOR EDGE OF SLAB PLAN - AREA C	A9-0-2	MILLWORK PLANS AND DETAILS
31-0-1	FIRST FLOOR CODE ANALYSIS	A1-4-2A	SECOND FLOOR EDGE OF SLAB PLAN - AREA A		
G1-0-2 G1-0-3	SECOND FLOOR CODE ANALYSIS THIRD FLOOR CODE ANALYSIS	A1-4-28 A1-4-20	SECOND FLOOR EDGE OF SLAB PLAN - AREA B SECOND FLOOR EDGE OF SLAB PLAN - AREA C	AQ-1-1	MISCELLANEOUS DETAILS
01-0-3	THIRD FLOOR CODE ANALYSIS	A1-4-2C A1-4-3A	SECOND FLOOR EDGE OF SLAB PLAN - AREA C THIRD FLOOR EDGE OF SLAB PLAN - AREA A	A9-2-1	SIGNAGE SCHEDULE
CIVIL/LANDSCAPE		A1-4-38	THIRD FLOOR EDGE OF SLAB PLAN - AREA B	A9-2-2	SIGNAGE TYPES & DETAILS
C1.00	NOTES	A1-4-3C	THIRD FLOOR EDGE OF SLAB PLAN - AREA C	AP-2-2 ALT	SIGNAGE TYPES & DETAILS - ALTERNATE
	Holes	A1-4-3D	THIRD FLOOR EDGE OF SLAB PLAN - AREA D	Constanting of the second s	
C1.01	SURVEY			AF1-1-1A	FIRST FLOOR FINISH PLAN - AREA A
01.02	SURVEY	A2-0-1	OVERALL BUILDING ELEVATIONS	AF1-1-18	FIRST FLOOR FINISH PLAN - AREA B
C1.03	SURVEY			AF1-1-1C	FIRST FLOOR FINISH PLAN - AREA C
		A2-1-1	BUILDING EXTERIOR ELEVATIONS	AF1-1-2A	SECOND FLOOR FINISH PLAN - AREA A
C2.00	EXISTING CONDITIONS PLAN	A2-1-2	BUILDING EXTERIOR ELEVATIONS	AF1-1-28	SECOND FLOOR FINISH PLAN - AREA B
C2.01	SITE REMOVALS	A2-1-3	BUILDING EXTERIOR ELEVATIONS	AF1-1-20	SECOND FLOOR FINISH PLAN - AREA C
C3.00	LAYOUT & MATERIALS PLAN	A2-1-4	BUILDING EXTERIOR ELEVATIONS	AF1-1-3A AF1-1-38	THIRD FLOOR FINISH PLAN - AREA A THIRD FLOOR FINISH PLAN - AREA B
03.00	LATOUT & MATERIALS POAN	A2-2-1	INTERIOR ELEVATIONS - AREA A	AP1-1-30 AP1-1-30	THRD FLOOR FINISH PLAN - AREA D
C4.00	LANDSCAPING PLAN	A2-2-2	INTERIOR ELEVATIONS - AREA A	A/1-1-3D	THIRD FLOOR FINISH PLAN - AREA D
		A2-2-3	INTERIOR ELEVATIONS - AREA A		
C5.00	GRADING PLAN	A2-2-4	INTERIOR ELEVATIONS - AREA A	AF1-2-1A	FIRST FLOOR WALL FINISH PLAN - AREA A
		A2-2-5	INTERIOR ELEVATIONS - AREA A	AF1-2-18	FIRST FLOOR WALL FINISH PLAN - AREA B
C8.00	UTILITIES PLAN	A2-2-6	INTERIOR ELEVATIONS - AREA B	AF1-2-10	FIRST FLOOR WALL FINISH PLAN - AREA C
		A2-2-7	INTERIOR ELEVATIONS - AREA B	AF1-2-2A	SECOND FLOOR WALL FINISH PLAN - AREA A
C7.00	SIGNAGE, PAVEMENT AND MARKINGS PLAN	A2-2-8	INTERIOR ELEVATIONS - AREA B	AF1-2-28	SECOND FLOOR WALL FINISH PLAN - AREA B
		A2-2-0	INTERIOR ELEVATIONS - AREA C	AF1-2-20	SECOND FLOOR WALL FINISH PLAN - AREA C
C8.00	ENLARGEMENTS - LAYOUT & MATERIALS PLAN	A2-2-10	INTERIOR ELEVATIONS - AREA C	AF1-2-3A	THIRD FLOOR WALL FINISH PLAN - AREA A
C8.01	ENLARGEMENT - PLAYGROUNDS	A2-2-11 A2-2-12	INTERIOR ELEVATIONS - AREA C INTERIOR ELEVATIONS - AREA D	AF1-2-38 AF1-2-30	THIRD FLOOR WALL FINISH PLAN - AREA B THIRD FLOOR WALL FINISH PLAN - AREA C
C8.02	ENLARGEMENT - PLAYGROUNDS	A2-2-12 A2-2-13	INTERIOR ELEVATIONS - AREA D INTERIOR ELEVATIONS - AREA D	AF1-2-3C AF1-2-3D	THIRD FLOOR WALL FINISH PLAN - AREA C THIRD FLOOR WALL FINISH PLAN - AREA D
C8.03	ENLARGEMENT - UTILITIES	CHEMICAL STREET, STREE	AND A DESCRIPTION OF A DECK	Per transmi	WHILE FLOORS THAT FIRST FLORE AREA D
C9.00	ACCESSIBLE ROUTES PLAN	43-1-1	BUILDING SECTIONS	AF1-3-1	CERAMIC TILE PATTERN
00.00	AUGESSIBLE ROUTES PLAN	A3-1-2	BUILDING SECTIONS BUILDING SECTIONS	AP1-3-1	CERAMIC TILE PATTERN
C10.00	SEDIMENT AND EROSION CONTROL PLAN	A3-1-3	BUILDING SECTIONS	AP1-3-2 AP1-3-3	TOILET FINISH DETAIL
C10.00	SEDMENT AND EROSION CONTROL PLAN SEDIMENT AND EROSION CONTROL DETAILS			AJ1-3-4	WATERJET CUT ENLARGED NODE DETAILS
		A3-2-1	WALL SECTIONS	AF1-3-5	TRANSITION DETAILS
C11.00	SITE DETAILS	A3-2-2	WALL SECTIONS	AF1-3-6	BASE DETAILS
C11.01	SITE DETAILS	A3-2-3	WALL SECTIONS	AF1-3-7	CUSTOM GRAPHIC VINYL WALLCOVERING
C11.02	SITE DETAILS	A3-24	WALL SECTIONS	AF1-3-8	WALL PANEL FINISH
C11.03	SITE DETAILS	A3-26	WALL SECTIONS		
C11.04	SITE DETAILS	A3-26 A3-27	WALL SECTIONS WALL SECTIONS	EQ0-0-1	CASEWORK NOTES & SCHEDULES
C11.05	SITE DETAILS	A3-2-7 A3-2-8	WALL SECTIONS WALL SECTIONS	E01-1-1A	FIRST FLOOR CASEWORK PLAN - AREA A
C11.06	SITE DETAILS	A3-28 A3-20	WALL SECTIONS WALL SECTIONS	EQ1-1-1A EQ1-1-1B	FIRST FLOOR CASEWORK PLAN - AREA A
C11.07	SITE DETAILS	A3-2-10	WALL SECTIONS WALL SECTIONS	EQ1-1-1B EQ1-1-1C	FIRST FLOOR CASEWORK PLAN - AREA B ERST ELOOR CASEWORK PLAN - AREA C
		Para la	WHEL BECTIONS	E01-1-1C E01-1-2A	SECOND FLOOR CASEWORK PLAN - AREA C SECOND FLOOR CASEWORK PLAN - AREA A
C12.00 C12.01	STRUCTURAL DETAILS STRUCTURAL DETAILS	A3-3-1	VERTICAL DETAILS	EQ1-1-28	SECOND FLOOR CASEWORK PLAN - AREA B
C12.02	STRUCTURAL DETAILS	A3-32	VERTICAL DETAILS	EQ1-1-2C	SECOND FLOOR CASEWORK PLAN - AREA C
C12.03	STRUCTURAL DETAILS	A3-3-3	VERTICAL DETAILS	EQ1-1-3A	THIRD FLOOR CASEWORK PLAN - AREA A
C12.04	STRUCTURAL DETAILS	A3-3-4	VERTICAL DETAILS	EQ1-1-38	THIRD FLOOR CASEWORK PLAN - AREA B
				EQ1-1-3C	THIRD FLOOR CASEWORK PLAN - AREA C
C13.00	TRAFFIC CONTROL SIGNAL PLAN	A4-2-1	ENLARGED TOILET ROOM PLANS		
C13.01	TRAFFIC CONTROL SIGNAL DETAILS	A4-2-2	ENLARGED TOLET ROOM ELEVATIONS	EQ2-0-1	CASEWORK ELEVATIONS
C13.02	TRAFFIC CONTROL SIGNAL DETAILS	A4-2-3	ENLARGED TOLET ROOM ELEVATIONS	EQ2-0-2	CASEWORK ELEVATIONS
C13.03	TRAFFIC CONTROL SIGNAL DETAILS			E02-0-3	CASEWORK ELEVATIONS
C13.04	TRAFFIC CONTROL SIGNAL DETAILS	A5-1-1	EXTERIOR PLAN DETAILS	EQ2-0-4	CASEWORK ELEVATIONS
C13.05	TRAFFIC CONTROL SIGNAL DETAILS	A5-1-2 A5-1-3	EXTERIOR PLAN DETAILS EXTERIOR PLAN DETAILS	E02-0-5	CASEWORK ELEVATIONS
C13.06	TRAFFIC CONTROL SIGNAL DETAILS	A5-1-3 A5-1-4	EXTERIOR PLAN DETAILS EXTERIOR PLAN DETAILS	EQ3-0-0	CASEWORK DETAILS
C13.07	TRAFFIC CONTROL SIGNAL DETAILS TRAFFIC CONTROL SIGNAL DETAILS	A014	EXTERIOR PLAN DETAILS	E03-0-1	CASEWORK DETAILS
C13.08 C13.09	TRAFFIC CONTROL SIGNAL DETAILS	A5-2-1	INTERIOR PLAN DETAILS	E GOOT	CHOLING DE THEO
C13.00	TRAFFIC CONTROL SIGNAL DETAILS	A5-2-2	INTERIOR PLAN DETAILS	FOODSERVICE	
C13.11	TRAFFIC CONTROL SIGNAL DETAILS			K100	FOODSERVICE EQUIPMENT PLAN
C13.12	TRAFFIC CONTROL SIGNAL DETAILS	A5-3-1	ROOF DETAILS	K101	FOODSERVICE EQUIPMENT ROUGHIN PLAN
C13.13	TRAFFIC CONTROL SIGNAL DETAILS	A5-3-2	ROOF DETAILS	K102	FOODSERVICE EQUIPMENT BUILDING PLAN
C13.14	TRAFFIC CONTROL SIGNAL DETAILS	A5-3-3	ROOF DETAILS	K103	FOODSERVICE EQUIPMENT VENTILATION PLA
C13.15	TRAFFIC CONTROL SIGNAL DETAILS TRAFFIC CONTROL SIGNAL DETAILS				
		A6-1-1	DOOR SCHEDULE		
C14.00	2-5 PLAYGROUND - EQUIPMENT PLAN & DETAILS	A8-1-2	DOOR SCHEDULE, DOOR AND FRAME TYPES		
C14.01	2-5 PLAYGROUND - ADA PLAN AND FOOTING PLAN 2-5 PLAYGROUND - ELEVATIONS & NOTES	A6-1-3	HOLLOW METAL FRAME AND DOOR DETAILS		
C14.02	2-5 PLAYGROUND - ELEVATIONS & NOTES	A6-1-4	HOLLOW METAL FRAMES AND DOOR DETAILS		
C14.03	5-12 PLAYGROUND - EQUIPMENT PLAN & DETAILS	A6-3-1	CONTRACTOR TRANSPORT		
C14.04	5-12 PLAYGROUND - ADA PLAN AND FOOTING PLAN 5-12 PLAYGROUND - ELEVATIONS & NOTES	A5-3-1 A5-3-2	CURTAINWALL & TRANSLUCENT PANEL TYPES STOREFRONT TYPES		
014.05	5-12 PLATOROUND - ELEVATIONS & NOTES	A6-3-3	INTERIOR STOREFRONT TYPES		
ARCHITECTURAL		A5-3-4	CURTAIN WALL DETAILS		
AGO1	PARTITION TYPES	A6-35	STOREFRONT AND TRANSLUCENT PANEL DETAILS		
AD-0-2	EXTERIOR ENVELOPE ASSEMBLIES, EXTERIOR WALL MOCKUPS	A6-3-6	STOREFRONT DETAILS		
	EXTERIOR ENVELOPE POSENELLES, EXTERIOR INFLE MOUNTS	A6-3-7	INTERIOR STOREFRONT DETAILS		
A1-0-1	OVERALL FIRST FLOOR PLAN	A6-3-8	INTERIOR STOREFRONT DETAILS		
A1-0-2	OVERALL SECOND FLOOR PLAN				
A1-0-3	OVERALL THIRD FLOOR PLAN	A7-1-1	STAIR PLANS AND SECTIONS		
A1-0-4	OVERALL ROOF PLAN	A7-1-2	STAIR PLANS AND SECTIONS		
		A7-1-3	STAIR PLANS, SECTIONS, AND DETAILS		
A1-1-1A	FIRST FLOOR PLAN - AREA A	A7-1-4	ELEVATOR PLANS, SECTIONS, AND DETAILS		
A1-1-1B	FIRST FLOOR PLAN - AREA B	A7-1-5	STAIR DETAILS		
A1-1-1C	FIRST FLOOR PLAN - AREA C				
A1-1-2A	SECOND FLOOR PLAN - AREA A	AB-1-1A	FIRST FLOOR REFLECTED CEILING PLAN - AREA A		
A1-1-2B	SECOND FLOOR PLAN - AREA B	A8-1-18	FIRST FLOOR REFLECTED CEILING PLAN - AREA B		
A1-1-20	SECOND FLOOR PLAN - AREA C	A8-1-1C	FIRST FLOOR REFLECTED CEILING PLAN - AREA C		
A1-1-3A	THIRD FLOOR PLAN - AREA A	A8-1-2A A8-1-28	SECOND FLOOR REFLECTED CEILING PLAN - AREA A		
	THIRD FLOOR PLAN - AREA B		SECOND FLOOR REFLECTED CEILING PLAN - AREA B		
A1-1-38	THRD FLOOR PLAN - AREA C	A8-1-20	SECOND FLOOR REFLECTED CEILING PLAN - AREA C		
A1-1-3C	THRD FLOOR PLAN - AREA D THRD FLOOR PLAN - AREA D - ALTERNATE	A8-1-3A A8-1-38	THRD FLOOR REFLECTED CEILING PLAN - AREA A THRD FLOOR REFLECTED CEILING PLAN - AREA B		
A1-1-30 A1-1-30		A5-1-38 A5-1-30	THIRD FLOOR REFLECTED CEILING PLAN - AREA B THIRD FLOOR REFLECTED CEILING PLAN - AREA C		
A1-1-3C A1-1-3D A1-1-3D ALT	THRU FLOOR FLAN - AREA D - ALTERNATE		THIRD FLOOR REFLECTED CEILING PLAN - AREA C		
A1-1-3C A1-1-3D A1-1-3D ALT	UPPER GYMNAGUM FLOOR PLAN - AREA D		THEO DOOD DED SOTED OF LINE OF MILLION OF		
A1-1-30 A1-1-30 A1-1-30 ALT A1-1-40	UPPER GYMNASIUM FLOOR PLAN - AREA D	A5-1-3D	THIRD FLOOR REFLECTED CEILING PLAN - AREA D		
A1-1-3C A1-1-3D A1-1-3D ALT A1-1-4D A1-2-1A	UPPER GYMNASIUM FLOOR PLAN - AREA D	A8-1-3D	THIRD FLOOR REFLECTED CEILING PLAN - AREA D		
A1-1-3C A1-1-3D A1-1-3D ALT A1-1-4D A1-2-1A A1-2-1B	UPPER GYMNASIUM FLOOR PLAN - AREA D ROOF PLAN - AREA A ROOF PLAN - AREA B	A5-1-3D A5-2-0	THIRD FLOOR REFLECTED CEILING PLAN - AREA D CEILING DETAILS		
A1-1-38 A1-1-30 A1-1-30 A1-1-30 A1-30 A1-2-10 A1-2-16 A1-2-16 A1-2-10	UPPER GYMNASIUM FLOOR PLAN - AREA D	A8-1-3D	THIRD FLOOR REFLECTED CEILING PLAN - AREA D		

	-	
	Crammey Roams A 225 Calabord Rue Ruelo 225 Conferences Conferences Revenue Jackie March School SCH 1655 GOLDS	RA Solution and Solution and
	STATE PROJEC	T NO. 104-0119N
ст нискоо	DOCU	1D MENTS R 25, 2024
Sauthanian d'ant Agenus		
Toeffy that I have host predictive over the Balle Building Code and that the piece and project remost dated <u>Outputs 20, 2020</u> for the above referenced project comply with all applicable building code.	PROJECT NORTH	
Load Rubing Olivaite Name Reputsive Reputsive Data and the Top Reputsive Rep		
Land fire like watch likes Baptise Die Land fire like sind photos watch and the first Web Date and bit of a pars and puppin music start <u>Dates Th</u> Table is a size watch and pipel unity will all applicable to the size Land fire like Start Allers Baptise Dates Da	DRAWI	NG LIST
Learth for Learn and public in our Berline Mid of the NetaBillion Act of VID, and the Schlam Middle NetaBill for Schward (NC). Under certify the grant of pages and pages and pages and the Schlam Middle Action and Action and Act	State: Job No.: 22013.00 Drawn Ry: D/RA Data: 00010888.20, 2014	G0-0-1



DRAWING LIST – VOLUME 1

GENERAL	8	
SURVEY	3	
CIVIL / LANDSCAPE	50	
ARCHITECTURAL	161	
FOOD SERVICE	4	
STRUCTURAL	33	
FIRE PROTECTION	12	
PLUMBING	23	
MECHANICAL	31	
ELECTRICAL	38	
FIRE ALARM	12	
TECHNOLOGY	18	
SUB-TOTAL SHEETS	226	
SPECIFICATIONST – VOLUME 1/2		
VOLUME 1	1150	

VOLUME 1	1150
VOLUME 2	1100
TOTAL SHEETS	2250



DRAWING LIST – VOLUME 2

GENERAL	DRAWING NAME	DRAWING NO.	DRAWING NAME	DRAWING NO.	DRAW
		MECHANICAL		TECHNOLOGY	
60-0-0	COVER SHEET	MD-1-1	MECHANICAL ABBREVIATIONS, NOTES AND SYMBOLS	TD-1-1	TECHNOL
00-0-1	DRAWING LIST	M1-1-1A	MECHANICAL DUCTWORK FIRST FLOOR PLAN - AREA A	TE1-1-1	TECHNOL
STRUCTURAL		M1-1-1A M1-1-1B	MECHANICAL DUCTWORK FIRST FLOOR PLAN - AREA A MECHANICAL DUCTWORK FIRST FLOOR PLAN - AREA B	151-1-1	TECHNOL
50-0-1	STRUCTURAL GENERAL NOTES & DESIGN DATA	M1-1-1C	MECHANICAL DUCTWORK FIRST FLOOR PLAN - AREA C	71-1-14	TECHNOL
		M1-1-2A	MECHANICAL DUCTWORK SECOND FLOOR PLAN - AREA A	T1-1-1B	TECHNOL
50-0-2	TYPICAL CONCRETE DETAILS	M1-1-2B	MECHANICAL DUCTWORK SECOND FLOOR PLAN - AREA B	T1-1-1C	TECHNOL
80-0-3	TYPICAL STRUCTURAL STEEL DETAILS	M1-1-2C	MECHANICAL DUCTWORK SECOND FLOOR PLAN - AREA C	T1-1-2A	TECHNOL
50-0-4	TYPICAL MASONRY DETAILS	M1-1-3A	MECHANICAL DUCTWORK THIRD FLOOR PLAN - AREA A	T1-1-28	TECHNOL
S1-1-1A	FOUNDATION PLAN - AREA A	M1-1-38	MECHANICAL DUCTWORK THIRD FLOOR PLAN - AREA B	T1-1-20	TECHNOL
S1-1-1B	FOUNDATION PLAN - AREA B	M1-1-3C	MECHANICAL DUCTWORK THIRD FLOOR PLAN - AREA C	T1-1-3A	TECHNOL
81-1-1C	FOUNDATION PLAN - AREA C	M1-1-3D	MECHANICAL DUCTWORK THIRD FLOOR PLAN - AREA D	T1-1-38	TECHNOL
\$1-1-1D	FOUNDATION PLAN - AREA D	MP1-1-1A MP1-1-18	MECHANICAL PIPING FIRST FLOOR PLAN - AREA A	T1-1-3C	TECHNOL
\$1-1-2A \$1-1-2B	SECOND FLOOR FRAMING PLAN - AREA A	MP1-1-18	MECHANICAL PIPING FIRST FLOOR PLAN - AREA B	T1-1-3D	TECHNOL
51-1-2B 81-1-2C	SECOND FLOOR & LOW ROOF FRAMING PLAN - AREA B	MP1-1-1C MP1-1-2A	MECHANICAL PIPING FIRST FLOOR PLAN - AREA C MECHANICAL PIPING SECOND FLOOR PLAN - AREA A	TAL	TECHNOL
S1-1-3A	SECOND FLOOR & LOW ROOF FRAMING PLAN - AREA C THIRD FLOOR & ROOF FRAMING PLAN - AREA A	MP1-1-28	MECHANICAL PIPING SECOND FLOOR PLAN - AREA B	T4-1-1	TECHNOL
\$1-1-38	THIRD FLOOR & ROOF FRAMING PLAN - AREA B	MP1-1-20	MECHANICAL PIPING SECOND FLOOR PLAN - AREA C		TEORITOR.
81-1-30	THIRD FLOOR & ROOF FRAMING PLAN - AREA C	MP1-1-3A	MECHANICAL PIPING THIRD FLOOR PLAN - AREA A	T5-1-1	TECHNOL
\$1-2-1A	ROOF FRAMING PLAN - AREA A	MP1-1-38	MECHANICAL PIPING THIRD FLOOR PLAN - AREA B	T5-1-2	TECHNOL
\$1-2-1B	ROOF FRAMING PLAN - AREA B	MP1-1-3C	MECHANICAL PIPING THIRD FLOOR PLAN - AREA C	T5-1-3	TECHNOL
\$1-2-1C	ROOF FRAMING PLAN - AREA C	MP1-1-3D	MECHANICAL PIPING THIRD FLOOR PLAN - AREA D	15-1-4	TECHNOL
\$1-2-1D	ROOF FRAMING PLAN - AREA D				
82-1-1	BRACE FRAME ELEVATIONS	M1-2-1	MECHANICAL ROOF PLAN		
82-1-2	BRACE FRAME ELEVATIONS AREA D CONNECTOR BRIDGE	M4-0-0	MECHANICAL ENLARGED PLANS		
82-2-1 63-1-1	AREA D CONNECTOR BRIDGE COLUMN SCHEDULE - AREA A	M5-0-0	MECHANICAL DETAILS		
53-1-1 53-1-2	COLUMN SCHEDULE - AREA A COLUMN SCHEDULE - AREA B	M5-0-0 M5-0-1	MECHANICAL DETAILS MECHANICAL DETAILS		
83-1-3	COLUMN SCHEDULE - AREA C	M5-0-2	MECHANICAL DETALS		
63.1.4	COLUMN SCHEDULE - AREA D				
63-1-5	COLUMN PLAN DETAILS	M5-0-0	MECHANICAL SCHEDULES		
84-1-1	FOUNDATION SECTIONS	M6-0-1	MECHANICAL SCHEDULES		
84-1-2	FOUNDATION SECTIONS				
84-1-3	FOUNDATION SECTIONS	M7-0-1	MECHANICAL CONTROL DIAGRAMS		
84-1-4	FOUNDATION SECTIONS	M7-0-2	MECHANICAL VRF DIAGRAMS		
84-1-5	FOUNDATION SECTIONS	M7-0-3	MECHANICAL VRF DIAGRAMS		
65-1-1	STRUCTURAL SECTIONS				
85-1-2	STRUCTURAL SECTIONS	ELECTRICAL		DRAWING LIST – V	OLUME 2
65-1-3 65-1-4	STRUCTURAL SECTIONS STRUCTURAL SECTIONS	ED-1-1	ELECTRICAL ABBREVIATIONS, NOTES AND SYMBOLS		
05-1-4 05-1-5	STRUCTURAL SECTIONS				
00-1-0 05-1-6	STRUCTURAL SECTIONS	ES1-1-1 ES1-1-2	ELECTRICAL SITE UTILITY PLAN ELECTRICAL SITE LIGHTING PLAN		
85-1-7	STRUCTURAL SECTIONS	ES1-1-3 ALT	ELECTRICAL DIGITAL SIGNAGE PLAN (ALTERNATE)		
95-1-8	STRUCTURAL SECTIONS	E05-1-1	ELECTRICAL SITE UTILITY DETAILS		
		E95-1-2	ELECTRICAL SITE UTILITY DETAILS		
FIRE PROTECTION					
FP0-1-1	FIRE PROTECTION ABBREVIATIONS, NOTES AND SYMBOLS	EL1-1-1A	ELECTRICAL LIGHTING FIRST FLOOR PLAN - AREA A		
		EL1-1-1B	ELECTRICAL LIGHTING FIRST FLOOR PLAN - AREA B		
FP1-1-1A FP1-1-1B	FIRE PROTECTION FIRST FLOOR PLAN - AREA A FIRE PROTECTION FIRST FLOOR PLAN - AREA B	EL1-1-1C	ELECTRICAL LIGHTING FIRST FLOOR PLAN - AREA C		
FP1-1-1B FP1-1-1C	FIRE PROTECTION FIRST FLOOR PLAN - AREA B FIRE PROTECTION FIRST FLOOR PLAN - AREA C	EL1-1-2A EL1-1-2B	ELECTRICAL LIGHTING SECOND FLOOR FLAN - AREA A ELECTRICAL LIGHTING SECOND FLOOR FLAN - AREA B		
FP1-1-1G FP1-1-2A	FIRE PROTECTION FIRST FLOOR PLAN - AREA C FIRE PROTECTION SECOND FLOOR PLAN - AREA A	EL1-1-28 EL1-1-20	ELECTRICAL LIGHTING SECOND FLOOR PLAN - AREA B ELECTRICAL LIGHTING SECOND FLOOR PLAN - AREA C		
FP1-1-28	FIRE PROTECTION SECOND FLOOR PLAN - AREA B	EL1-1-20 EL1-1-3A	ELECTRICAL LIGHTING SECOND FLOOR PLAN - AREA C ELECTRICAL LIGHTING THIRD FLOOR PLAN - AREA A		
FP1-1-2C	FIRE PROTECTION SECOND FLOOR PLAN - AREA C	EL1-1-38	ELECTRICAL LIGHTING THIRD FLOOR PLAN - AREA B		
FP1-1-3A	FIRE PROTECTION THIRD FLOOR PLAN - AREA A	EL1-1-3C	ELECTRICAL LIGHTING THIRD FLOOR PLAN - AREA C		
FP1-1-38	FIRE PROTECTION THIRD FLOOR PLAN - AREA B	EL1-1-3D	ELECTRICAL LIGHTING THIRD FLOOR PLAN - AREA D		
FP1-1-3C	FIRE PROTECTION THIRD FLOOR PLAN - AREA C	EP1-1-1A	ELECTRICAL POWER FIRST FLOOR PLAN - AREA A		
FP1-1-3D	FIRE PROTECTION THIRD FLOOR PLAN - AREA D	EP1-1-18	ELECTRICAL POWER FIRST FLOOR PLAN - AREA B		
		EP1-1-1C	ELECTRICAL POWER FIRST FLOOR PLAN - AREA C		
FP5-0-0	FIRE PROTECTION DETAILS	EP1-1-2A	ELECTRICAL POWER SECOND FLOOR PLAN - AREA A		
PLUMBING		EP1-1-28 EP1-1-20	ELECTRICAL POWER SECOND FLOOR PLAN - AREA B ELECTRICAL POWER SECOND FLOOR PLAN - AREA C		
PLOMBING P0-1-1	PLUMBING ABBREVIATIONS, NOTES AND SYMBOLS	EP1-1-2C EP1-1-3A	ELECTRICAL POWER SECOND FLOOR PLAN - AREA C ELECTRICAL POWER THIRD FLOOR PLAN - AREA A		
P041-1	PLUMBING ABBREVIATIONS, NOTES AND SYMBOLS	EP1-1-3A EP1-1-3B	ELECTRICAL POWER THIRD FLOOR PLAN - AREA A ELECTRICAL POWER THIRD FLOOR PLAN - AREA B		
P\$1-1-1	PLUMBING SITE UTILITY PLAN	EP1-1-30 EP1-1-3C	ELECTRICAL POWER THRD FLOOR PLAN - AREA D		
P01-1-1	PLUMBING SITE OTILITY PLAN	EP1-1-30	ELECTRICAL POWER THIRD FLOOR PLAN - AREA D		
PO-1-1A	PLUMBING UNDERGROUND FLOOR PLAN - AREA A				
PO-1-18	PLUMBING UNDERGROUND FLOOR PLAN - AREA B	EP1-2-1	ELECTRICAL POWER ROOF PLAN		
P0-1-1C	PLUMBING UNDERGROUND FLOOR PLAN - AREA C				
P0-1-1D	PLUMBING UNDERGROUND FLOOR PLAN - AREA D	E3-1-1	ELECTRICAL RISER DIAGRAM		
P1-1-1A	PLUMBING FIRST FLOOR PLAN - AREA A	E4-1-1	ELECTRICAL KITCHEN PART PLAN		
	PLUMBING FIRST FLOOR PLAN - AREA B				
P1-1-18	PLUMBING FIRST FLOOR PLAN - AREA C	E5-1-1	ELECTRICAL DETAILS		
P1-1-1C	BUILDERING PERCENT FLOOR PLAN AND A	E5-1-2 E5-1-3	ELECTRICAL DETAILS ELECTRICAL DETAILS		
P1-1-1C P1-1-2A	PLUMBING SECOND FLOOR PLAN - AREA A				
P1-1-1C P1-1-2A P1-1-2B	PLUMBING SECOND FLOOR PLAN - AREA A PLUMBING SECOND FLOOR PLAN - AREA B				
P1-1-1C P1-1-2A P1-1-2B P1-1-2C	PLUMBING SECOND FLOOR PLAN - AREA A PLUMBING SECOND FLOOR PLAN - AREA B PLUMBING SECOND FLOOR PLAN - AREA C	E5-1-4	ELECTRICAL DETAILS		
P1-1-1C P1-1-2A P1-1-2B	PLUMBING SECOND FLOOR PLAN - AREA A PLUMBING SECOND FLOOR PLAN - AREA B PLUMBING SECOND FLOOR PLAN - AREA C PLUMBING THIRD FLOOR PLAN - AREA A				
P1-1-1C P1-1-2A P1-1-2B P1-1-2C P1-1-2A P1-1-3A P1-1-38	PLUMEING SECOND FLOOR FLAN-AREA A PLUMEING SECOND FLOOR FLAN-AREA B PLUMEING SECOND FLOOR FLAN-AREA C PLUMEING THERD FLOOR FLAN-AREA A PLUMEING THERD FLOOR FLAN-AREA A PLUMEING THERD FLOOR FLAN-AREA C	E5-1-4	ELECTRICAL DETAILS ELECTRICAL DETAILS		
P1-1-1C P1-1-2A P1-1-2B P1-1-2C P1-1-3A	PLUMEING SECOND FLOOR FLAN-AREA A PLUMEING SECOND FLOOR FLAN-AREA B PLUMEING SECOND FLOOR FLAN-AREA C PLUMEING THERD FLOOR FLAN-AREA A PLUMEING THERD FLOOR FLAN-AREA A PLUMEING THERD FLOOR FLAN-AREA C	E5-1-4 E5-1-5	ELECTRICAL DETAILS ELECTRICAL DETAILS ELECTRICAL SCHEDULES ELECTRICAL PANEL SCHEDULES		
P1-1-1C P1-1-2A P1-1-25 P1-1-25 P1-1-3A P1-1-36 P1-1-35 P1-1-3D	PLUMEND SECOND PLON - AREA A PLUMEND SECOND FLOOR PLAN - AREA B PLUMEND SECOND FLOOR PLAN - AREA C PLUMEND THEO FLOOR PLAN - AREA A PLUMEND THEO FLOOR PLAN - AREA C PLUMEND THEO FLOOR PLAN - AREA D	E5-1-4 E5-1-5 E6-1-1 E6-1-2 E6-1-3	ELECTRICAL DETAILS ELECTRICAL DETAILS ELECTRICAL SCHEDULES ELECTRICAL PANEL SCHEDULES ELECTRICAL PANEL SCHEDULES		
P1-1-1C P1-1-2A P1-1-2B P1-1-2B P1-1-2C P1-1-3A P1-1-36 P1-1-3C	PLUMEING SECOND FLOOR FLAN-AREA A PLUMEING SECOND FLOOR FLAN-AREA B PLUMEING SECOND FLOOR FLAN-AREA C PLUMEING THERD FLOOR FLAN-AREA A PLUMEING THERD FLOOR FLAN-AREA A PLUMEING THERD FLOOR FLAN-AREA C	051-4 051-5 061-1 061-2	ELECTRICAL DETALS ELECTRICAL DETALS ELECTRICAL SCHEDULES ELECTRICAL PAREL SCHEDULES ELECTRICAL PAREL SCHEDULES ELECTRICAL PAREL SCHEDULES		
P1-1-C P1-1-2A P1-1-2B P1-1-2C P1-1-3C P1-1-3A P1-1-3C P1-1-3D P1-3-1	PLUMEND SECOND FLAN - AREA A PLUMEND SECOND FLOOR FLAN - AREA B PLUMEND SECOND FLOOR FLAN - AREA C PLUMEND SECOND FLOOR FLAN - AREA A PLUMEND SEID FLOOR FLAN - AREA D PLUMEND SEID FLOOR FLAN - AREA D PLUMEND SECOND FLAN	E5-1-4 E5-1-5 E6-1-1 E6-1-2 E6-1-3	ELECTRICAL DETAILS ELECTRICAL DETAILS ELECTRICAL SCHEDULES ELECTRICAL PANEL SCHEDULES ELECTRICAL PANEL SCHEDULES		
P1-1-1C P1-1-2A P1-1-2B P1-1-2C P1-1-3C P1-1-3B P1-1-3C P1-1-3D P1-1-3D P1-3-1	PLUMEND SICONE / JUAN - ARIA A PLUMEND SICONE / JUON FLAN - ARIA B PLUMEND SICONE / JUON FLAN - ARIA C PLUMEND THIS / JUON FLAN	15-14 15-15 15-12 15-13 15-14 15-14 15-15	ELECTRICAL DETALS ELECTRICAL DETALS ELECTRICAL SCHEDULES ELECTRICAL PAREL SCHEDULES ELECTRICAL PAREL SCHEDULES ELECTRICAL PAREL SCHEDULES		
P1-1-1C P1-1-3A P1-1-3B P1-1-3C P1-1-3C P1-1-3C P1-1-3C P1-1-3D P1-3C P1-3D P1-3C	PLUMEND SILCOND FLAN - ARIA A PLUMEND SICCID FLOOT FLAN - ARIA A PLUMEND SICCID FLOOT FLAN - ARIA A PLUMEND SICCID FLOOT FLAN - ARIA C PLUMEND SICCID FLAN PLUMEND SICCID FLAN PLUMEND SICCID FLAN FLUMEND SICCID FLAN FLUMEND SICCID FLAN	E51-4 E51-5 E51-1 E51-2 E51-3 E51-4 E51-5 FIRE ALARM	ELECTROPA DETALS ELECTROPA DETALS ELECTROPA SONDALES ELECTROPA SONDALES ELECTROPA, PANEI SONDALES ELECTROPA, PANEI SONDALES ELECTROPA, PANEI SONDALES		
P1-1-1C P1-1-28 P1-1-28 P1-1-26 P1-1-32 P1-1-38 P1-1-38 P1-1-30 P1-1-30 P1-1-30 P1-3-1 P4-00 P4-0-1 P4-0-1	PLUMEND SICONE / DAOI FLAN - ARIA A FLUMEND SICONE / DOOI FLAN - ARIA B FLUMEND SICONE / DOOI FLAN - ARIA C FLUMEND THIO / LOOI FLAN - ARIA C FLUMEND FLAN - ARIA C FLAN - ARI	E5-1-4 E5-1-5 E5-1-1 E5-1-2 E5-1-3 E5-1-4 E5-1-5 FIRE ALARM FA1-1-1A	ELICITRO-A, DETALS ELICITRO-A, SCHEDALES ELICITRO-A, SCHEDALES ELICITRO-A, PANEL SCHEDALES ELICITRO-A, PANEL SCHEDALES ELICITRO-A, PANEL SCHEDALES FIRE ALAIM FIRST FLOOR FLAN - AREA A		
P1-1-1C P1-1-3A P1-1-3B P1-1-3C P1-1-3C P1-1-3C P1-1-3C P1-1-3D P1-3C P1-3D P1-3C	PLUMEND SILCOND FLAN - ARIA A PLUMEND SICCID FLOOT FLAN - ARIA A PLUMEND SICCID FLOOT FLAN - ARIA A PLUMEND SICCID FLOOT FLAN - ARIA C PLUMEND SICCID FLAN PLUMEND SICCID FLAN PLUMEND SICCID FLAN FLUMEND SICCID FLAN FLUMEND SICCID FLAN	E5-1-4 E5-1-5 E5-1-1 E5-1-2 E5-1-3 E5-1-4 E5-1-5 FRE ALARM [A1-1-16	ELECTROPAL DETALS ELECTROPAL DETALS ELECTROPAL SHEDALES ELECTROPAL FANEL SCHEDALES ELECTROPAL FANEL SCHEDALES ELECTROPAL FANEL SCHEDALES ELECTROPAL FANEL SCHEDALES FIRE ALAIM FIRST FLOOR FLAN - AREA A FIRE ALAIM FIRST FLOOR FLAN - AREA A		
PI-14C PI-12A PI-12B PI-12C PI-13C PI-13B PI-13C PI-13D PI-13D PI-13D PI-13D PI-13D PI-13D PI-13D PI-13D PI-14C PI	PLUMEND SILCOND FLAN - ARIA A PLUMEND SILCOND FLOOT FLAN - ARIA B PLUMEND SILCOND FLAN - ARIA B PLUMEND THIO FLOOT FLAN - ARIA C PLUMEND FLOOT FLAN PLUMEND FLANAED PLANS PLUMEND FLANAED PLANS PLUMEND FLANAED PLANS PLUMEND FLANAED PLANS PLUMEND FLANAED PLANS	E5.1-4 E5.1-5 E5.1-3 E5.1-3 E5.1-4 E5.1-5 FRE ALARM [A1-1-1A [A1-1-1G	ELECTRICA, DETALS ELECTRICA, DETALS ELECTRICA, SCHEDALES ELECTRICA, PANEL SCHEDALES ELECTRICA, PANEL SCHEDALES ELECTRICA, PANEL SCHEDALES ELECTRICA, PANEL SCHEDALES FIRE ALAIM FIRST FLOOR FLAN - AREA A FIRE ALAIM FIRST FLOOR FLAN - AREA A FIRE ALAIM FIRST FLOOR FLAN - AREA A		
PI-11C PI-12A PI-12B PI-12C PI-13C PI-13B PI-13C PI-13B PI-13C PI-21 PI-21 PI-21 PI-21 PI-21 PI-21 PI-21 PI-21 PI-21 PI-21 PI-21 PI-21 PI-21 PI-22 PI-22 PI-22 PI-23 PI-23 PI-24 PI-	PLUMEND SILCOND FLAN - ARIA A PLUMEND SICCOND FLOOR FLAN - ARIA A PLUMEND SICCOND FLOOR FLAN - ARIA C PLUMEND THIO FLOOR FLAN - ARIA D PLUMEND FLAN FLOOR FLAN PLUMEND FLAN FLAN FLUMEND FLAN FLAN FLUMEND FLAN FLAN FLUMEND FLAN	E51-4 E51-1 E51-2 E51-3 E51-3 E51-4 E51-5 FINE ALARM FA1-1-16 FA1-1-16 FA1-1-16 FA1-1-0	ELICITIDO, DETALS ELICITIDO, DETALS ELICITIDO, PANEL SCHEDULES ELICITIDO, PANEL SCHEDULES ELICITIDO, PANEL SCHEDULES ELICITIDO, PANEL SCHEDULES FIRE AJAMN FIRST FLOOR PLAN - AREA A FIRE AJAMN FIRST FLOOR PLAN - AREA A FIRE AJAMN FIRST FLOOR PLAN - AREA A FIRE AJAMN FIRST FLOOR PLAN - AREA A		
PI-11C PI-12A PI-12B PI-12C PI-13C PI-13C PI-13C PI-13D PI-13D PI-13D PI-13D PI-13D PI-13D PI-13D PI-13D PI-13D PI-13D PI-13D PI-14C PI-12B PI-12C PI-12B PI-12C PI-12B PI-12C PI-12B PI-12C PI-13B PI-13C PI-13C PI-13D PI-13C PI-13D PI-13C PI-13D PI-13C PI-13D PI-13C PI-13C PI-13D PI-13C PI-13D PI-13C PI-13C PI-13D PI-13C PI	PLUMEND SILCOND FLAN - ARIA A PLUMEND SILCOND FLOOT FLAN - ARIA B PLUMEND SILCOND FLAN - ARIA B PLUMEND THIO FLOOT FLAN - ARIA C PLUMEND FLOOT FLAN PLUMEND FLANAED PLANS PLUMEND FLANAED PLANS PLUMEND FLANAED PLANS PLUMEND FLANAED PLANS PLUMEND FLANAED PLANS	251-4 251-5 251-1 251-3 251-3 251-3 251-5 7022 ALMM FA1-1-4 FA1-1-16 FA1-1-16 FA1-1-28	ELECTRICAL DETALS ELECTRICAL DETALS ELECTRICAL SHEDALES ELECTRICAL SHEDALES ELECTRICAL PANEL SCHEDALES ELECTRICAL PANEL SCHEDALES ELECTRICAL PANEL SCHEDALES FIRE AARIN FIRET FLOOR FRAN - AREA A FIRE AARIN ESCOND FLOOR FLAN - AREA A FIRE AARIN ESCOND FLOOR FLAN - AREA A		
PI-11C PI-12A PI-12B PI-12C PI-13C PI-13B PI-13C PI-13B PI-13C PI-21 PI-21 PI-21 PI-21 PI-21 PI-21 PI-21 PI-21 PI-21 PI-21 PI-21 PI-21 PI-21 PI-22 PI-22 PI-22 PI-23 PI-23 PI-24 PI-	PLUMEND SILCOND FLAN - ARIA A PLUMEND SICCOND FLOOR FLAN - ARIA A PLUMEND SICCOND FLOOR FLAN - ARIA C PLUMEND THIO FLOOR FLAN - ARIA D PLUMEND FLAN FLOOR FLAN PLUMEND FLAN FLAN FLUMEND FLAN FLAN FLUMEND FLAN FLAN FLUMEND FLAN	E5-1-4 E5-1-5 E5-1-1 E5-1-2 E5-1-3 E5-1-4 E5-1-5 FINE ALARM FA1-1-16 FA1-1-2A FA1-1-2A FA1-23 FA1-22 FA1-22	ELICITIDOL, DETALIS ELICITIDOL, DETALIS ELICITIDOL, PANEL SCHEDUES ELICITIDOL, PANEL SCHEDUES ELICITIDOL, PANEL SCHEDUES ELICITIDOL, PANEL SCHEDUES ELICITIDOL, PANEL SCHEDUES FIRE ALAIM FIRIST FLOOR PLAN - AREA B FIRE ALAIM FIRIST FLOOR PLAN - AREA B FIRE ALAIM FIRIST FLOOR PLAN - AREA B FIRE ALAIM ESCOND FLOOR PLAN - AREA B FIRE ALAIM ESCOND FLOOR PLAN - AREA B		
PI-11C PI-12A PI-12B PI-12C PI-13C PI-13B PI-13C PI-13B PI-13C PI-21 PI-21 PI-21 PI-21 PI-21 PI-21 PI-21 PI-21 PI-21 PI-21 PI-21 PI-21 PI-21 PI-22 PI-22 PI-22 PI-23 PI-23 PI-23 PI-24 PI	PLUMEND SILCOND FLAN - ARIA A PLUMEND SICCOND FLOOR FLAN - ARIA A PLUMEND SICCOND FLOOR FLAN - ARIA C PLUMEND THIO FLOOR FLAN - ARIA D PLUMEND FLAN FLOOR FLAN PLUMEND FLAN FLAN FLUMEND FLAN FLAN FLUMEND FLAN FLAN FLUMEND FLAN	251-4 251-5 251-1 251-3 251-3 251-3 251-5 7022 ALMM FA1-1-4 FA1-1-16 FA1-1-16 FA1-1-28	ELECTRICAL DETALS ELECTRICAL DETALS ELECTRICAL SHEDLES ELECTRICAL SHEDLES ELECTRICAL VANEL SCHEDLES ELECTRICAL VANEL SCHEDLES ELECTRICAL VANEL SCHEDLES ELECTRICAL VANEL SCHEDLES FIRE ALAINS FIRET FLOOR FLAN - AREA A FIRE ALAINS HIEST FLOOR FLAN - AREA A FIRE ALAINS HIEST FLOOR FLAN - AREA A FIRE ALAINS BECOND FLOOR FLAN - AREA A		
PI-11C PI-12A PI-12B PI-12C PI-13C PI-13B PI-13C PI-13B PI-13C PI-21 PI-21 PI-21 PI-21 PI-21 PI-21 PI-21 PI-21 PI-21 PI-21 PI-21 PI-21 PI-21 PI-22 PI-22 PI-22 PI-23 PI-23 PI-23 PI-24 PI	PLUMEND SILCOND FLAN - ARIA A PLUMEND SICCOND FLOOR FLAN - ARIA A PLUMEND SICCOND FLOOR FLAN - ARIA C PLUMEND THIO FLOOR FLAN - ARIA D PLUMEND FLAN FLOOR FLAN PLUMEND FLAN FLAN FLUMEND FLAN FLAN FLUMEND FLAN FLAN FLUMEND FLAN	E5-14 E5-15 E5-12 E5-13 E5-13 E5-14 E5-12	ELICITIDOL, DETALIS ELICITIDOL, DETALIS ELICITIDOL, PANEL SCHEDUES ELICITIDOL, PANEL SCHEDUES ELICITIDOL, PANEL SCHEDUES ELICITIDOL, PANEL SCHEDUES ELICITIDOL, PANEL SCHEDUES FIRE ALAIM FIRIST FLOOR PLAN - AREA B FIRE ALAIM FIRIST FLOOR PLAN - AREA B FIRE ALAIM FIRIST FLOOR PLAN - AREA B FIRE ALAIM ESCOND FLOOR PLAN - AREA B FIRE ALAIM ESCOND FLOOR PLAN - AREA B		
PI-11C PI-12A PI-12B PI-12C PI-13C PI-13B PI-13C PI-13B PI-13C PI-21 PI-21 PI-21 PI-21 PI-21 PI-21 PI-21 PI-21 PI-21 PI-21 PI-21 PI-21 PI-21 PI-22 PI-22 PI-22 PI-23 PI-23 PI-23 PI-24 PI	PLUMEND SILCOND FLAN - ARIA A PLUMEND SICCOND FLOOR FLAN - ARIA A PLUMEND SICCOND FLOOR FLAN - ARIA C PLUMEND THIO FLOOR FLAN - ARIA D PLUMEND FLAN FLOOR FLAN PLUMEND FLAN FLAN FLUMEND FLAN FLAN FLUMEND FLAN FLAN FLUMEND FLAN	E5-14 E5-15 E5-12 E5-13 E5-13 E5-14 E5-14 E5-14 E5-14 E5-14 E5-14 E5-14 E5-14 E5-14 E5-14 E5-14 E5-14 E5-12 E5-14 E5-12 E5-14 E5-12 E5-12 E5-12 E5-12 E5-13 E5-14 E5-12 E5-13 E5-14 E5-13 E5-14 E5-13 E5-14 E5-13 E5-14 E5-13 E5-14 E5-14 E5-15 E5-14 E5-15 E5-14 E5-15 E5-14 E5-15 E5-16 E5	ELECTRICAL DETALS ELECTRICAL DETALS ELECTRICAL SHEDLES ELECTRICAL FAMEL SCHEDLES ELECTRICAL FAMEL SCHEDLES ELECTRICAL FAMEL SCHEDLES ELECTRICAL FAMEL SCHEDLES ELECTRICAL FAMEL SCHEDLES FIRE AANN FIEST FLOOR FLAN - AREA A FIRE AANN FIEST FLOOR FLAN - AREA B FIRE AANN BECON FLOOR FLAN - AREA B FIRE AANN BECON FLOOR FLAN - AREA B FIRE AANN BECON FLOOR FLAN - AREA A FIRE AANN BECON FLOOR FLAN - AREA A FIRE AANN BECON FLOOR FLAN - AREA A FIRE AANN HERT FLOOR FLAN - AREA A		
PI-11C PI-12A PI-12B PI-12C PI-13C PI-13B PI-13C PI-13B PI-13C PI-21 PI-21 PI-21 PI-21 PI-21 PI-21 PI-21 PI-21 PI-21 PI-21 PI-21 PI-21 PI-21 PI-22 PI-22 PI-22 PI-23 PI-23 PI-23 PI-24 PI	PLUMEND SILCOND FLAN - ARIA A PLUMEND SICCOND FLOOR FLAN - ARIA A PLUMEND SICCOND FLOOR FLAN - ARIA C PLUMEND THIO FLOOR FLAN - ARIA D PLUMEND FLAN FLOOR FLAN PLUMEND FLAN FLAN FLUMEND FLAN FLAN FLUMEND FLAN FLAN FLUMEND FLAN	E5-14 E5-15 E5-15 E5-13 E5-13 E5-13 FRE-1-16 FRE-1-16 FRE-1-16 FRE-1-16 FRE-1-10 FRE-1-10 FRE-1-10 FRE-1-30 FRE-	ELICITRICAL DETALIS ELICITRICAL DETALIS ELICITRICAL SCHEDULES ELICITRICAL PANEL SCHEDULES ELICITRICAL PANEL SCHEDULES ELICITRICAL PANEL SCHEDULES ELICITRICAL PANEL SCHEDULES ELICITRICAL PANEL SCHEDULES FIRE AJAMM FIREST FLOOR FLAN - AREA A FIRE AJAMM FIREST FLOOR FLAN - AREA A FIRE AJAMM FIREST FLOOR FLAN - AREA A FIRE AJAMM SECOND FLOOR FLAN - AREA A FIRE AJAMM SECOND FLOOR FLAN - AREA A FIRE AJAMM THEOF LOOR FLAN - AREA A		
PI-11C PI-12A PI-12B PI-12C PI-13C PI-13B PI-13C PI-13B PI-13C PI-21 PI-21 PI-21 PI-21 PI-21 PI-21 PI-21 PI-21 PI-21 PI-21 PI-21 PI-21 PI-21 PI-22 PI-22 PI-22 PI-23 PI-23 PI-23 PI-24 PI	PLUMEND SILCOND FLAN - ARIA A PLUMEND SICCOND FLOOR FLAN - ARIA A PLUMEND SICCOND FLOOR FLAN - ARIA C PLUMEND THIO FLOOR FLAN - ARIA D PLUMEND FLAN FLOOR FLAN PLUMEND FLAN FLAN FLUMEND FLAN FLAN FLUMEND FLAN FLAN FLUMEND FLAN	E5-14 E5-15 E5-12 E5-13 E5-13 E5-14 E5-14 E5-14 E5-14 E5-14 E5-14 E5-14 E5-14 E5-14 E5-14 E5-14 E5-14 E5-12 E5-14 E5-12 E5-14 E5-12 E5-12 E5-12 E5-12 E5-13 E5-14 E5-12 E5-13 E5-14 E5-13 E5-14 E5-13 E5-14 E5-13 E5-14 E5-13 E5-14 E5-14 E5-15 E5-14 E5-15 E5-14 E5-15 E5-14 E5-15 E5-16 E5	ELECTRICAL DETALS ELECTRICAL DETALS ELECTRICAL SHEDLES ELECTRICAL FAMEL SCHEDLES ELECTRICAL FAMEL SCHEDLES ELECTRICAL FAMEL SCHEDLES ELECTRICAL FAMEL SCHEDLES ELECTRICAL FAMEL SCHEDLES FIRE AANN FIEST FLOOR FLAN - AREA A FIRE AANN FIEST FLOOR FLAN - AREA B FIRE AANN BECON FLOOR FLAN - AREA B FIRE AANN BECON FLOOR FLAN - AREA B FIRE AANN BECON FLOOR FLAN - AREA A FIRE AANN BECON FLOOR FLAN - AREA A FIRE AANN BECON FLOOR FLAN - AREA A FIRE AANN HERT FLOOR FLAN - AREA A		
PI-11C PI-12A PI-12B PI-12C PI-13C PI-13B PI-13C PI-13B PI-13C PI-21 PI-21 PI-21 PI-21 PI-21 PI-21 PI-21 PI-21 PI-21 PI-21 PI-21 PI-21 PI-21 PI-22 PI-22 PI-22 PI-23 PI-23 PI-23 PI-24 PI	PLUMEND SILCOND FLAN - ARIA A PLUMEND SICCOND FLOOR FLAN - ARIA A PLUMEND SICCOND FLOOR FLAN - ARIA C PLUMEND THIO FLOOR FLAN - ARIA D PLUMEND FLAN FLOOR FLAN PLUMEND FLAN FLAN FLUMEND FLAN FLAN FLUMEND FLAN FLAN FLUMEND FLAN	E5-14 E5-15 E5-15 E5-14 E5-14 E5-15 Frite AcAMM FAL-16 FAL-18 FAL-18 FAL-20 FAL-30 FAL-30 FAL-30 FAL-30 FAL-30 FAL-30 FAL-10	ELECTRICAL DETALS ELECTRICAL DETALS ELECTRICAL DETALS ELECTRICAL PANEL SCHEDULES ELECTRICAL PANEL SCHEDULES ELECTRICAL PANEL SCHEDULES ELECTRICAL PANEL SCHEDULES ELECTRICAL PANEL SCHEDULES FIRE ALAIM FIRET FLOOR PLAN - AREA A FIRE ALAIM FIRET FLOOR PLAN - AREA A FIRE ALAIM FIRET FLOOR PLAN - AREA A FIRE ALAIM SECON FLOOR PLAN - AREA A FIRE ALAIM SECON FLOOR PLAN - AREA C FIRE ALAIM THEO FLOOR FLAN - AREA C		
PI-11C PI-12A PI-12B PI-12C PI-13C PI-13B PI-13C PI-13B PI-13C PI-21 PI-21 PI-21 PI-21 PI-21 PI-21 PI-21 PI-21 PI-21 PI-21 PI-21 PI-21 PI-21 PI-22 PI-22 PI-22 PI-23 PI-23 PI-23 PI-24 PI	PLUMEND SILCOND FLAN - ARIA A PLUMEND SICCOND FLOOR FLAN - ARIA A PLUMEND SICCOND FLOOR FLAN - ARIA C PLUMEND THIO FLOOR FLAN - ARIA D PLUMEND FLAN FLOOR FLAN PLUMEND FLAN FLAN FLUMEND FLAN FLAN FLUMEND FLAN FLAN FLUMEND FLAN	E5-14 E5-15 E6-1 E5-13 E5-13 E5-14 E5-14 E5-14 E5-15 FML-L3A FML-L3A FML-L3A FML-L3A FML-L3A FML-L3A FML-L3A FML-L3A FML-L3A FML-L3A	ELICITRICAL DETALIS ELICITRICAL DETALIS ELICITRICAL SCHEDULES ELICITRICAL PANEL SCHEDULES ELICITRICAL PANEL SCHEDULES ELICITRICAL PANEL SCHEDULES ELICITRICAL PANEL SCHEDULES ELICITRICAL PANEL SCHEDULES FIRE AJAMM FIREST FLOOR FLAN - AREA A FIRE AJAMM FIREST FLOOR FLAN - AREA A FIRE AJAMM FIREST FLOOR FLAN - AREA A FIRE AJAMM SECOND FLOOR FLAN - AREA A FIRE AJAMM SECOND FLOOR FLAN - AREA A FIRE AJAMM THEOF LOOR FLAN - AREA A		

	Distantian Monte and Distantian American American American American American American American American American	DRA Denomy Reservations. In: 20 Control of the second se
	ECONTRACT 201 DISMART	BID DOCUMENTS OCTOBER 25, 2024
Configurities of Loss of Approxis. I welly that I have had junctions one the High Building Code and that has given and popular research index Loss The Loss of Sectors and Approximate Transmissions Loss The Loss of Sectors and Approximate Transmissions		PROJECT HORTS
Locity that I have local publiclass over the XME Fite Soldy Clock and that the plane and project menual dated <u>Chokee</u> 20, 2201 for the above referenced project surgely with all applicable file solds.		NORTH N
Lace First Manda's Name Region Sec. Sec. Sec. Sec. Sec. Sec. Sec. Sec.		DRAWING LIST
Load half have been provided on an index boot of a statistication of all of the statistication index a Anamalah Sharehold 2014. The one and the factors and provided in the statistication of the sta		State: Job Hol: 2201300 Drawn Hy DRA G0-0-1 Date: 0070889 20, 3294

DRAWING NAME

TECHNOLOGY SITE PLAN

TECHNOLOGY RISER DIAGRAMS TECHNOLOGY DETALS TECHNOLOGY DETALS TECHNOLOGY DETALS TECHNOLOGY DETALS TECHNOLOGY DETALS

TECHNOLOGY ABBREVIATIONS, NOTES AND SYMBOLS

TECHNOLOGY / HEST FLOOR FLAN - AREA A TECHNOLOGY / HEST FLOOR FLAN - AREA A TECHNOLOGY / HEST FLOOR FLAN - AREA A TECHNOLOGY SECOND FLOOR FLAN - AREA A TECHNOLOGY SECOND FLOOR FLAN - AREA A TECHNOLOGY SECOND FLOOR FLAN - AREA A TECHNOLOGY FRED FLOOR FLAN - AREA A TECHNOLOGY THEO FLOOR FLAN - AREA A



DRAWING LIST – VOLUME 2

GENERAL	8
SURVEY	3
CIVIL / LANDSCAPE	50
ARCHITECTURAL	161
FOOD SERVICE	4
STRUCTURAL	39
FIRE PROTECTION	12
PLUMBING	23
MECHANICAL	31
ELECTRICAL	38
FIRE ALARM	12
TECHNOLOGY	18
SUB-TOTAL SHEETS	173

TOTAL SHEETS 399

PER SCHOOL

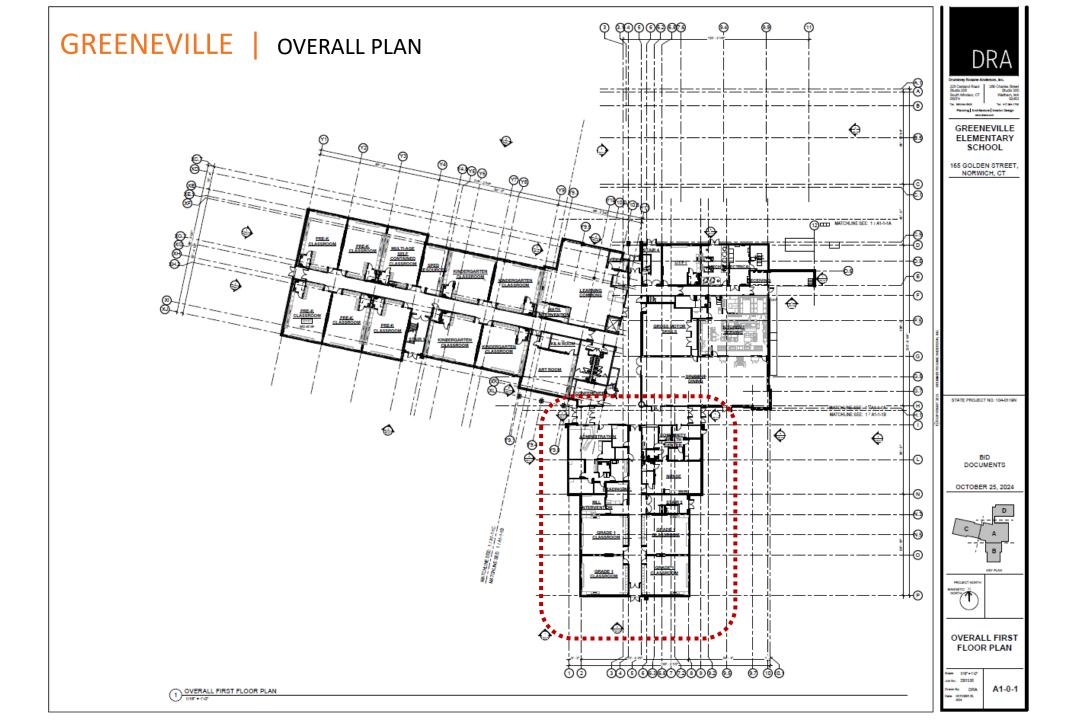


AGENDA | Greeneville + Stanton Elementary Schools

DISCUSSION ITEMS

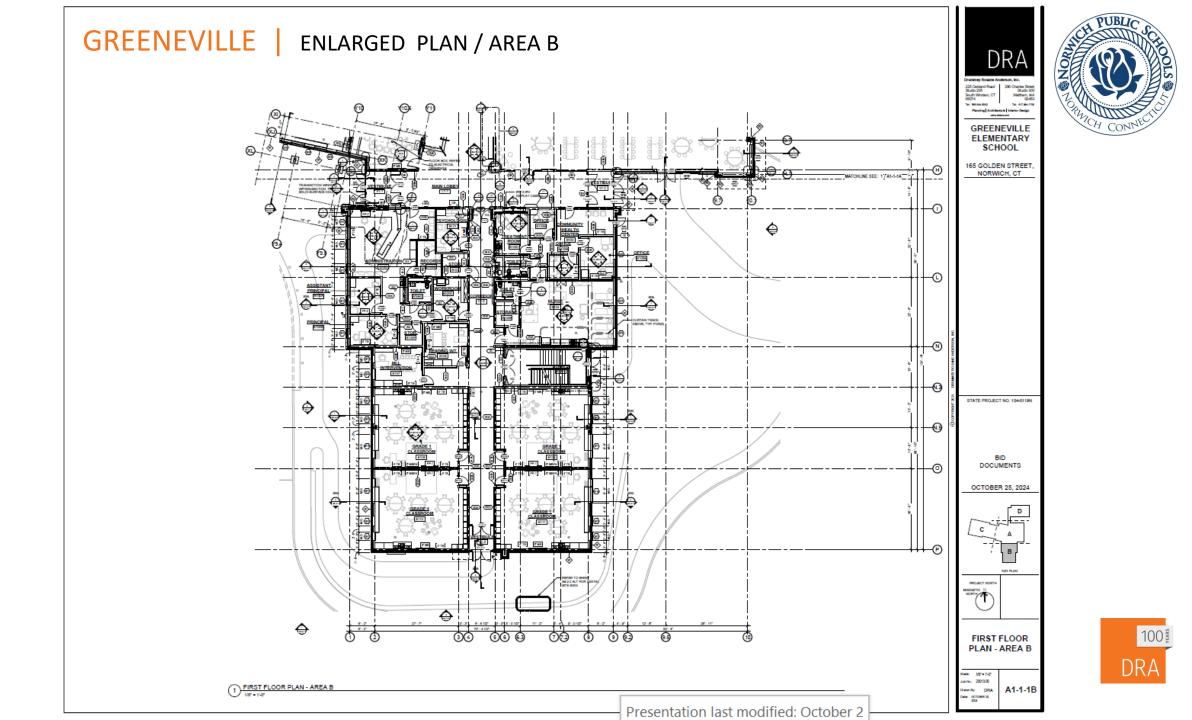
- I CONSTRUCTION DOCUMENTS Document Overview
- II SAMPLE DOCUMENTS | Plans / Elevations / Sections / Details

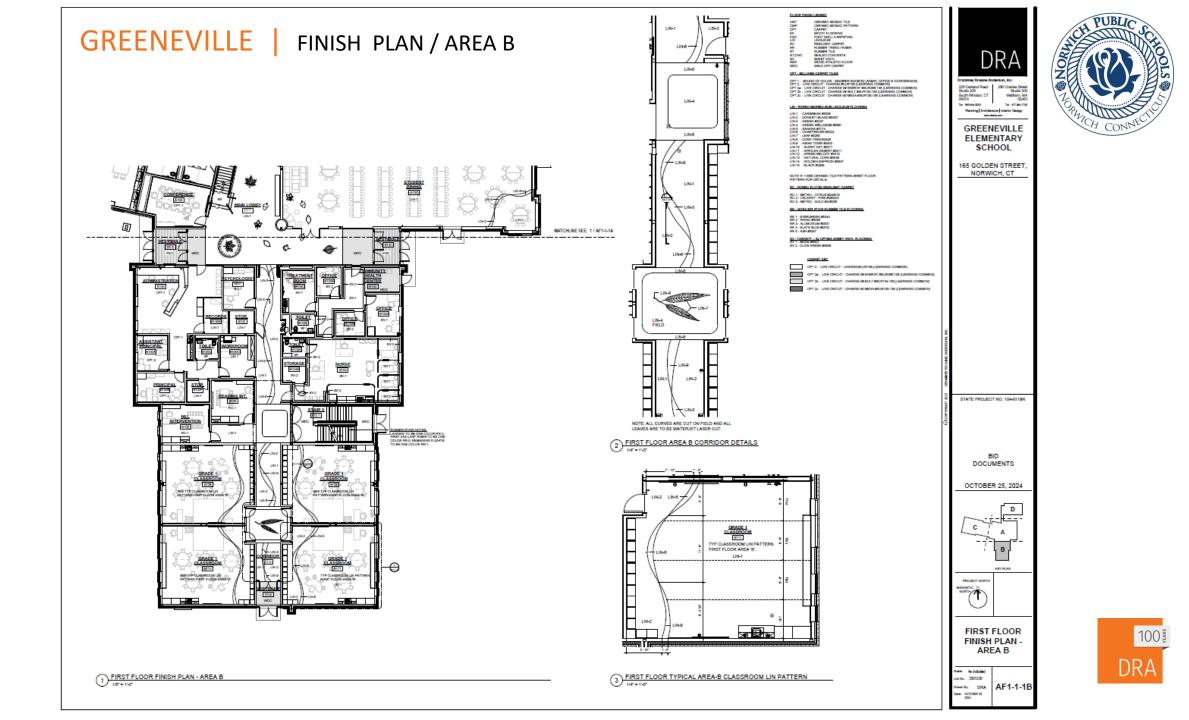


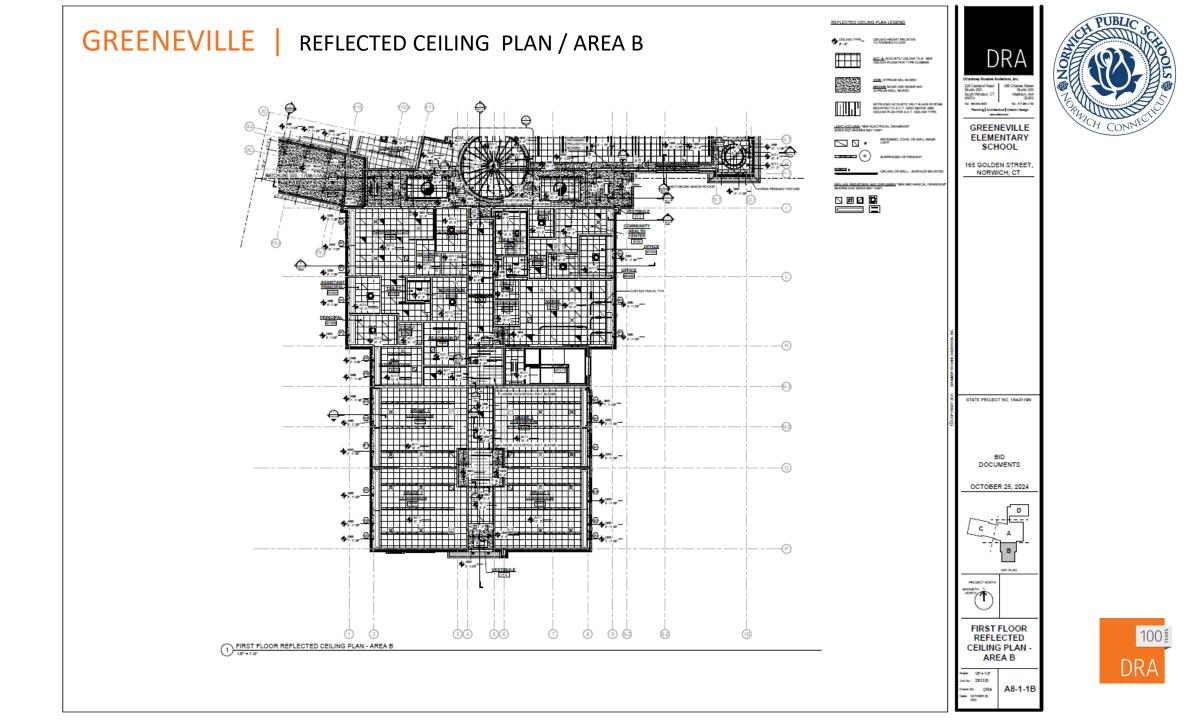


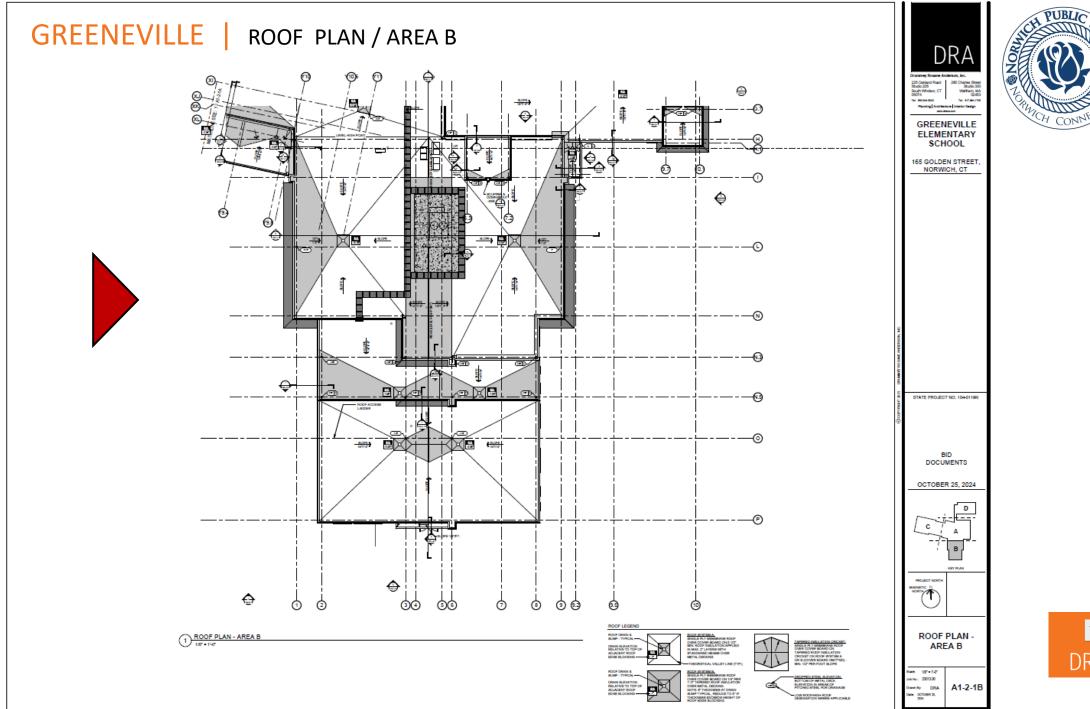












CH CONNE

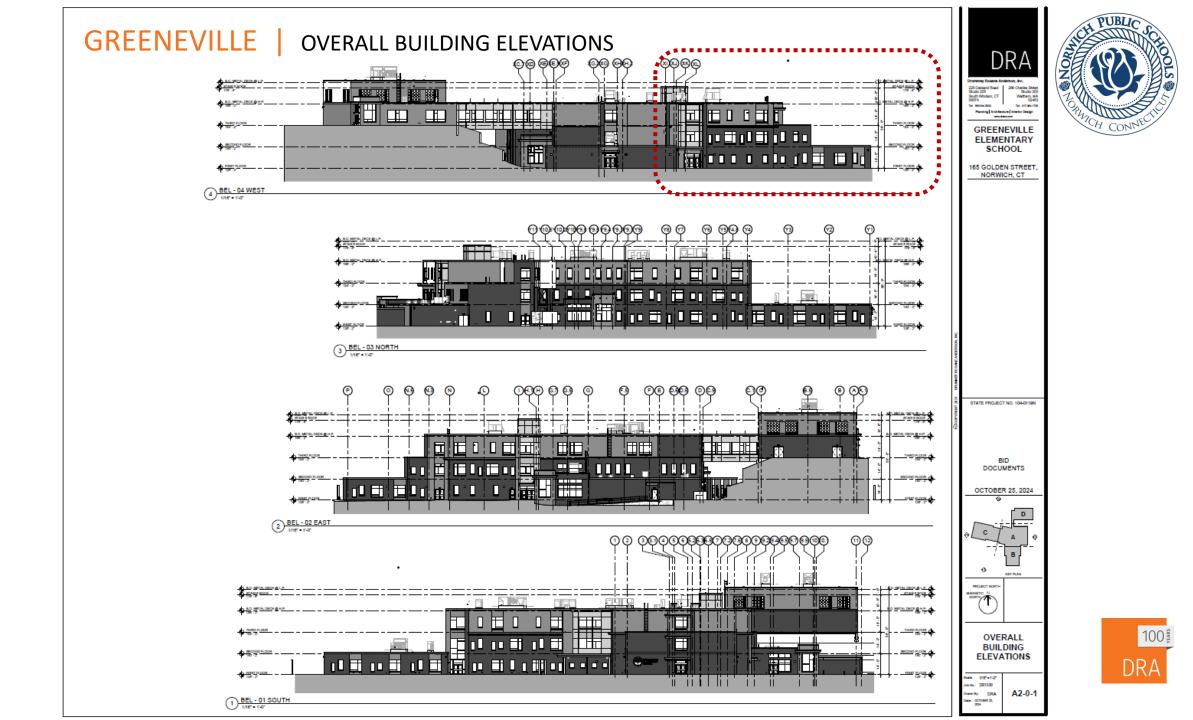
100 DRA

GREENEVILLE | PARTIAL BUILDING ELEVATIONS

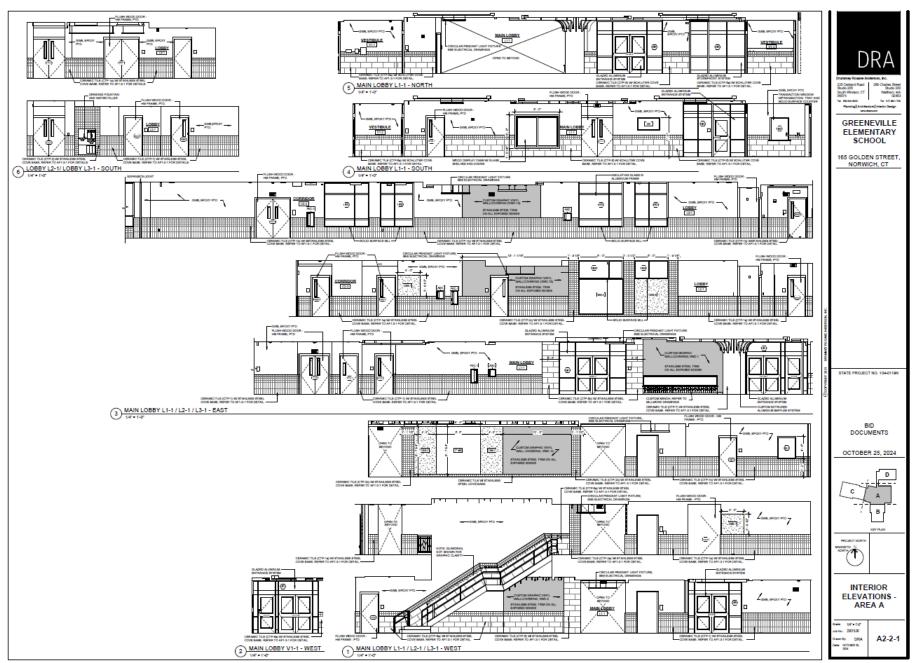


DRA





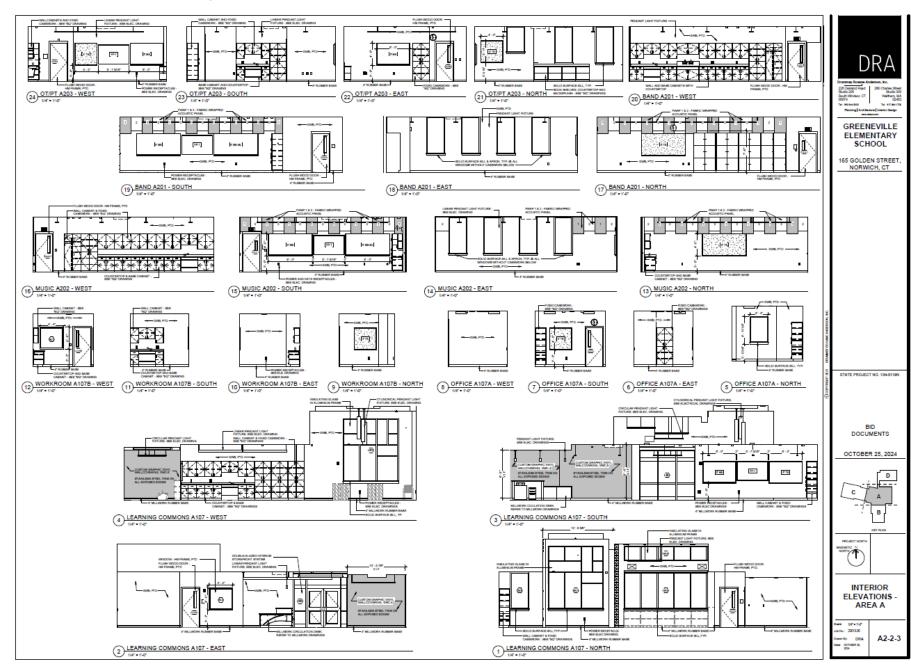
GREENEVILLE | INTERIOR ELEVATIONS





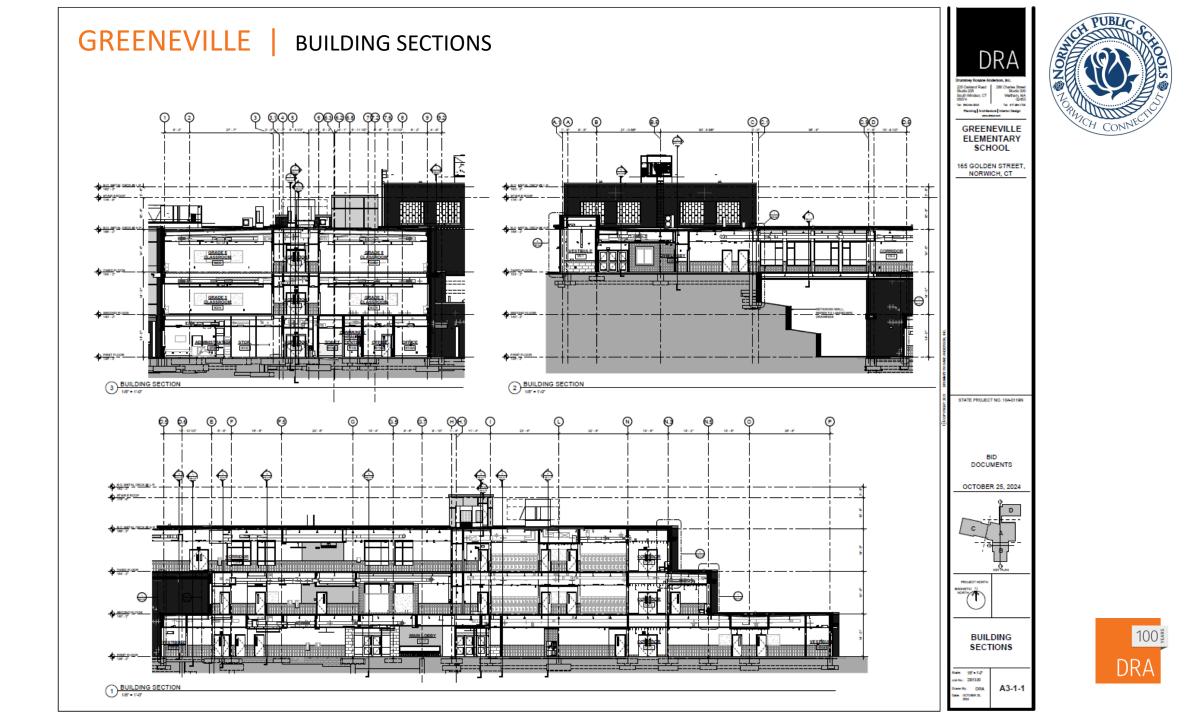


GREENEVILLE | INTERIOR ELEVATIONS

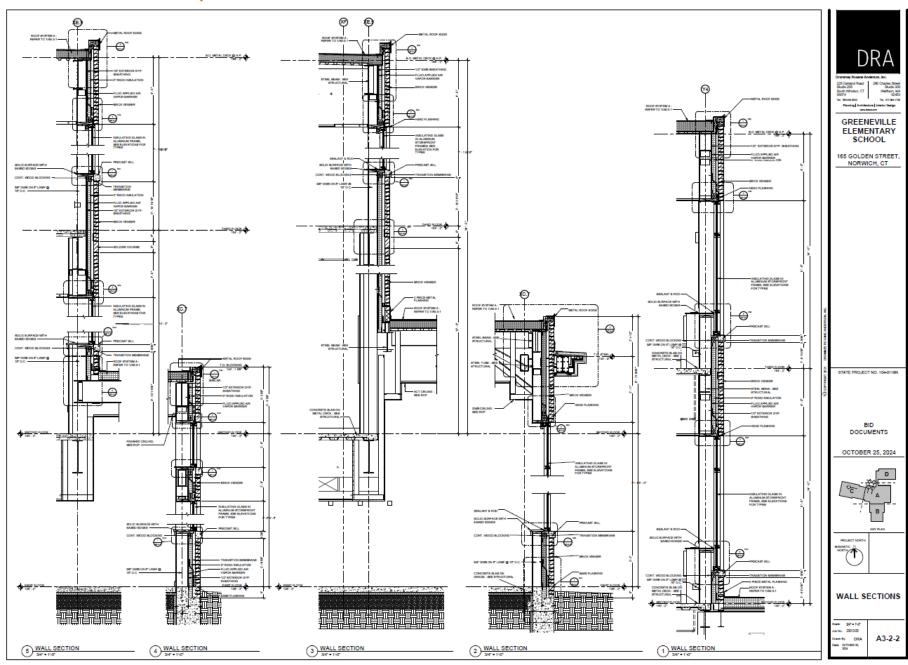






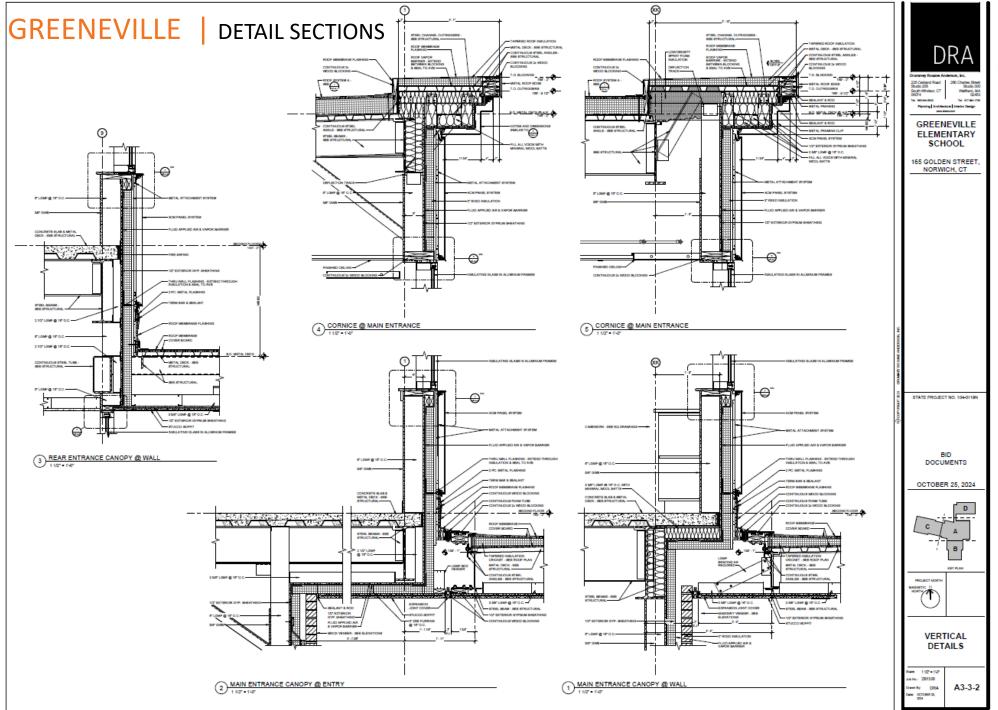


GREENEVILLE | WALL SECTIONS





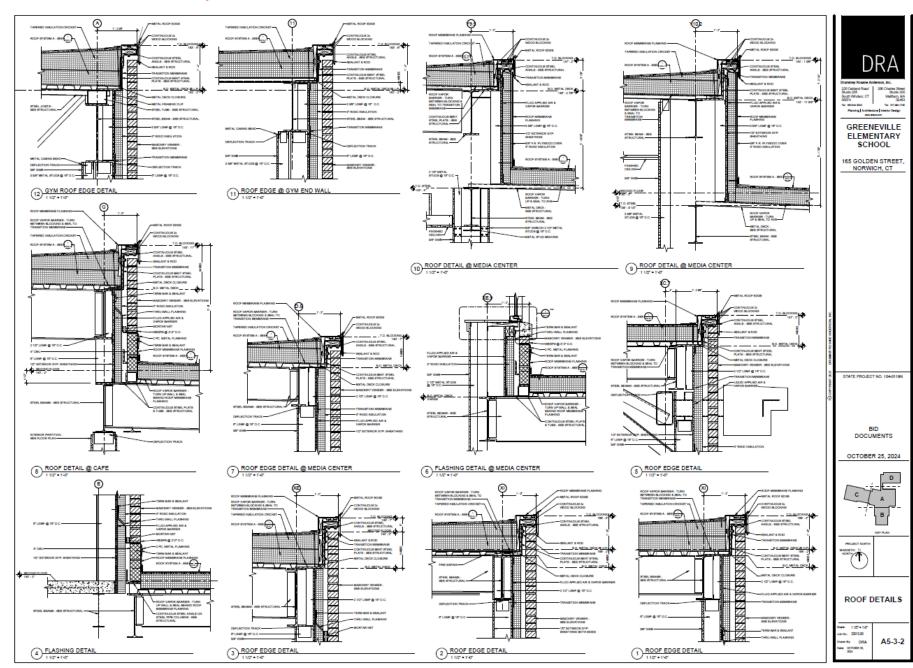






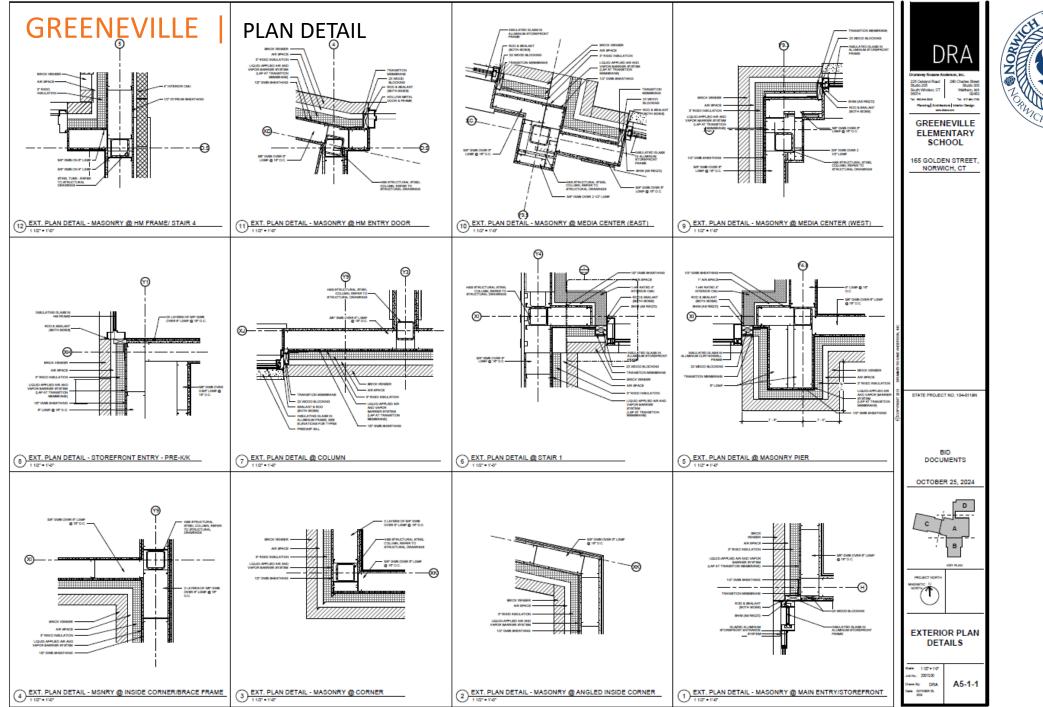
100⁵

GREENEVILLE | ROOF SECTION DETAILS



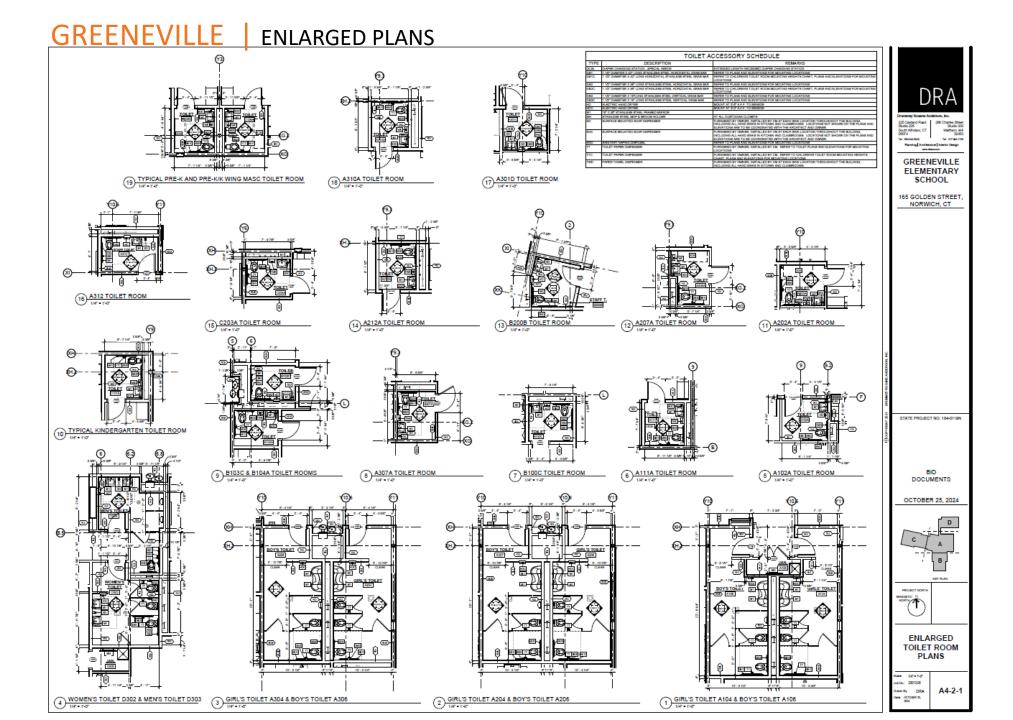






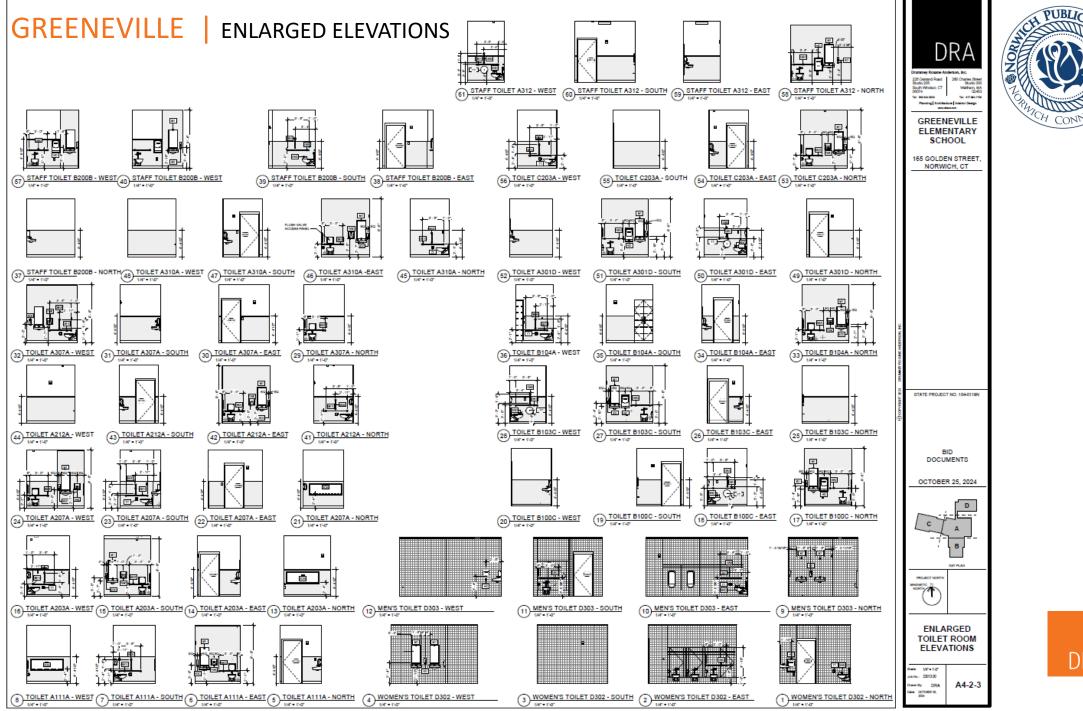


100⁵

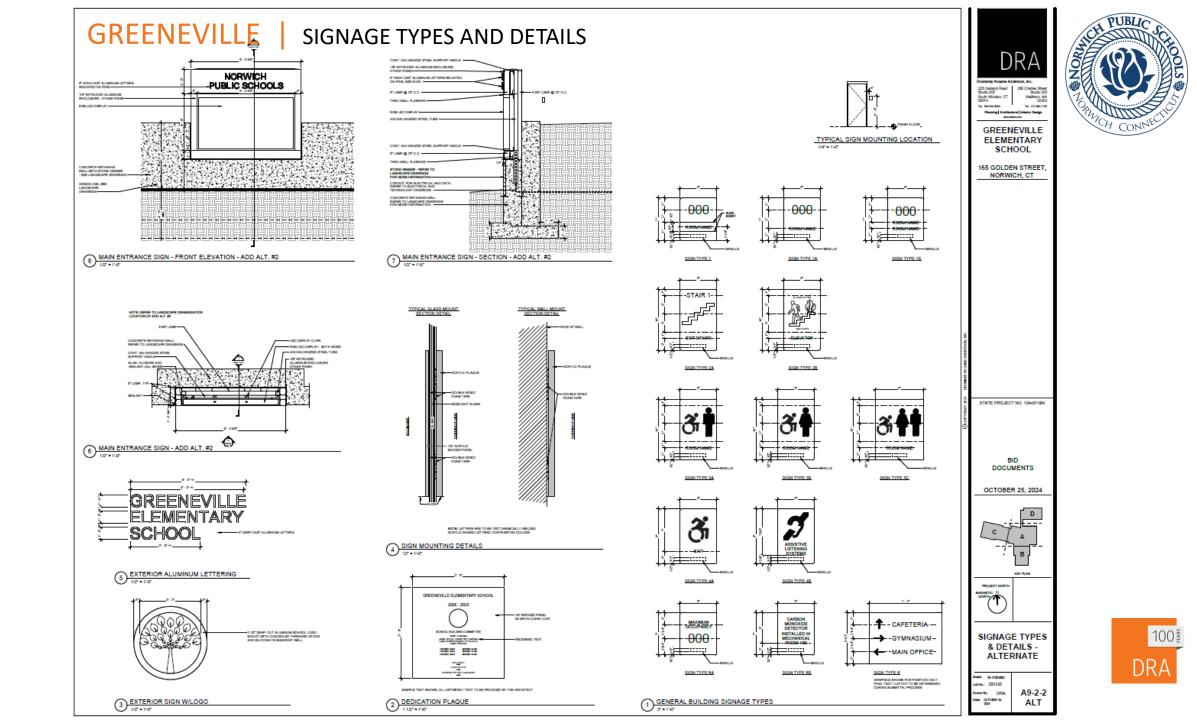




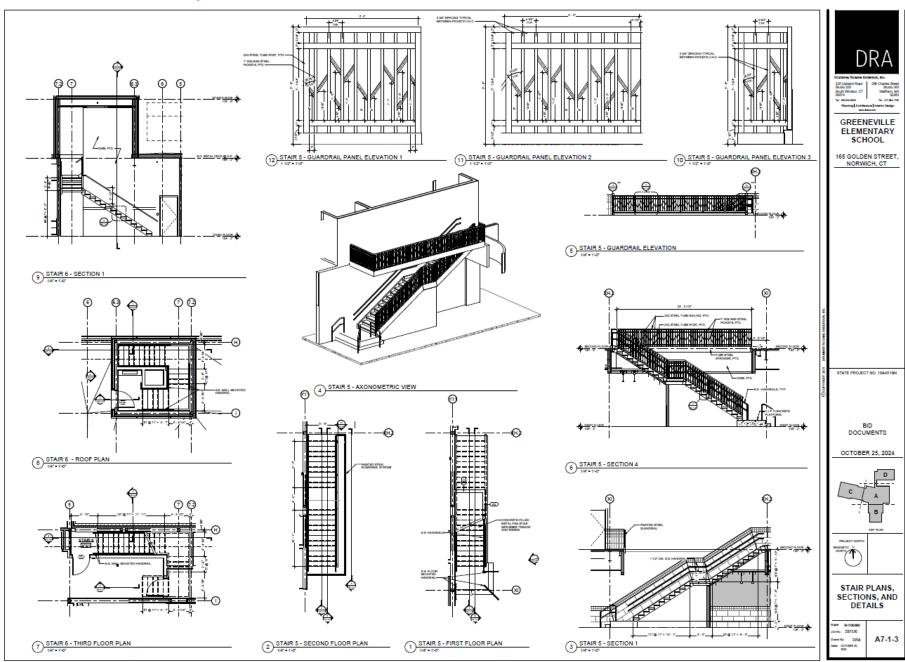




100 yr DRA



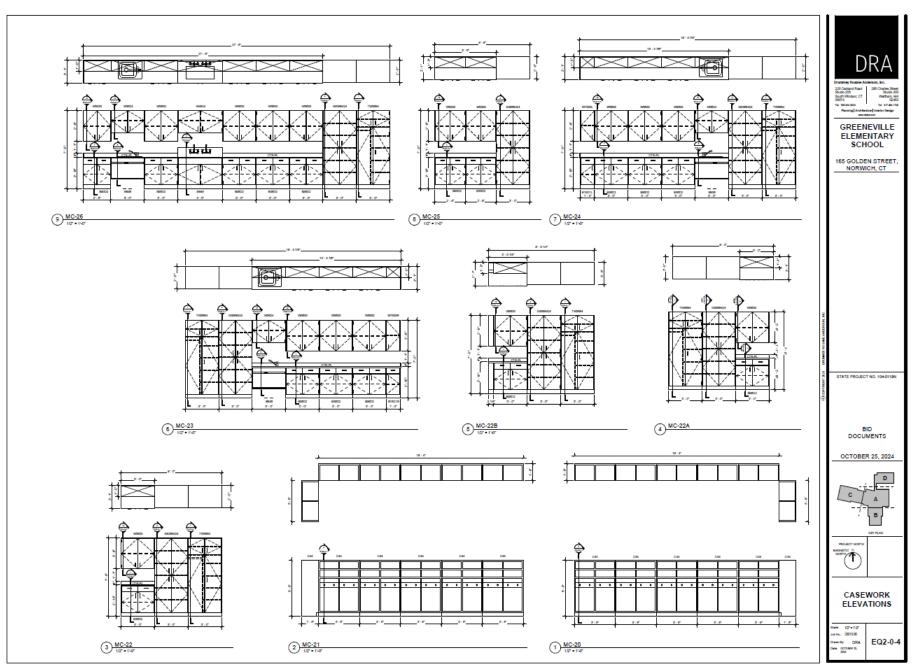
GREENEVILLE | STAIR DETAILS







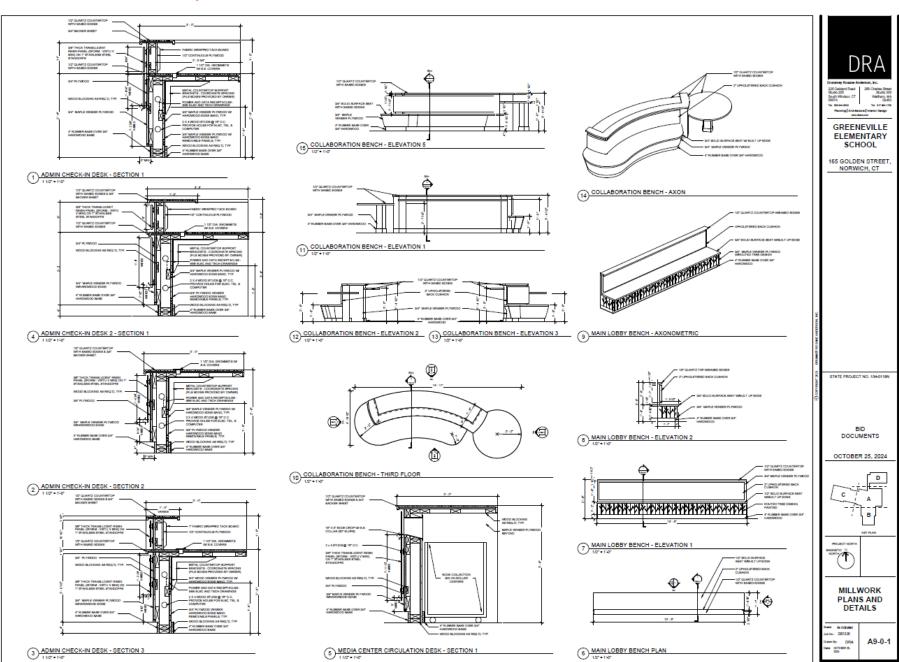
GREENEVILLE | CASEWORK DETAILS







GREENEVILLE | MILLWORK DETAILS







GREENEVILLE ELEMENTARY SCHOOL | Parent Drop-Off / Visitor Entrance

ΠD

F

EUL



WELCOMI

GREENEVILI ELEMENTAR SCHOOL



VIEW AT MAIN VISITOR ENTRANCE





100 years

VIEW AT ENTRANCE LOBBY



VIEW AT LOBBY BREAKOUT SPACE





100^{xews}

DRA

VIEW AT CAFETERIA ENTRANCE

ALC: N



VIEW AT CAFETERIA E

100 M

THE



100^t

DRA

VIEW AT LIBRARY ENTRANCE

ANTER O

Photosynthesis!



11

VIEW AT LIBRARY MAKER SPACE CLASSROOM AREA





100^{xears}

VIEW AT LIBRARY STORY TELLING AREA

T

VIEW AT GYMNASIUM FROM ENTRABNCE



PUBLIC

CH CONT

STANTON ELEMENTARY SCHOOL | Bus + Parent Drop-Off / Visitor Entrance







100^{xews}

DRA

VIEW AT LOBBY ENTRANCE



VIEW AT LOBBY ENTRANCE



nurt sustain believe authenticity envision overcome commit appreciation balance honor concentrate

itiative

character

reach

ream

achieve

empowerment

laugh

de



TO Stanton Elenentary School

NELCOMF

VIEW AT GYMNASIUM ENTRANCE





VIEW AT CAFETERIA ENTRANCE



WEW AT CAFETERIA ENTRANCE



100^x

DRA

VIEW AT GYMNASIUM ENTRANCE

NORWICH PUBLIC SCHOOLS

greeneville + stanton elementary schools



BOARD of EDUCATION UPDATE | 11-12-24



NORWICH PUBLIC SCHOOLS

WELCOM

ELEMENT

moriarity + uncas elementary schools







AGENDA | Moriarty + Uncas Elementary Schools

DISCUSSION ITEMS

- I WORK PLAN Schedule Overview
- II EDUCATIONAL PROGRAM Space Allocation Table



AGENDA | Moriarty + Uncas Elementary Schools

DISCUSSION ITEMS

- IWORK PLANSchedule Overview
- II EDUCATIONAL PROGRAM Space Allocation Table

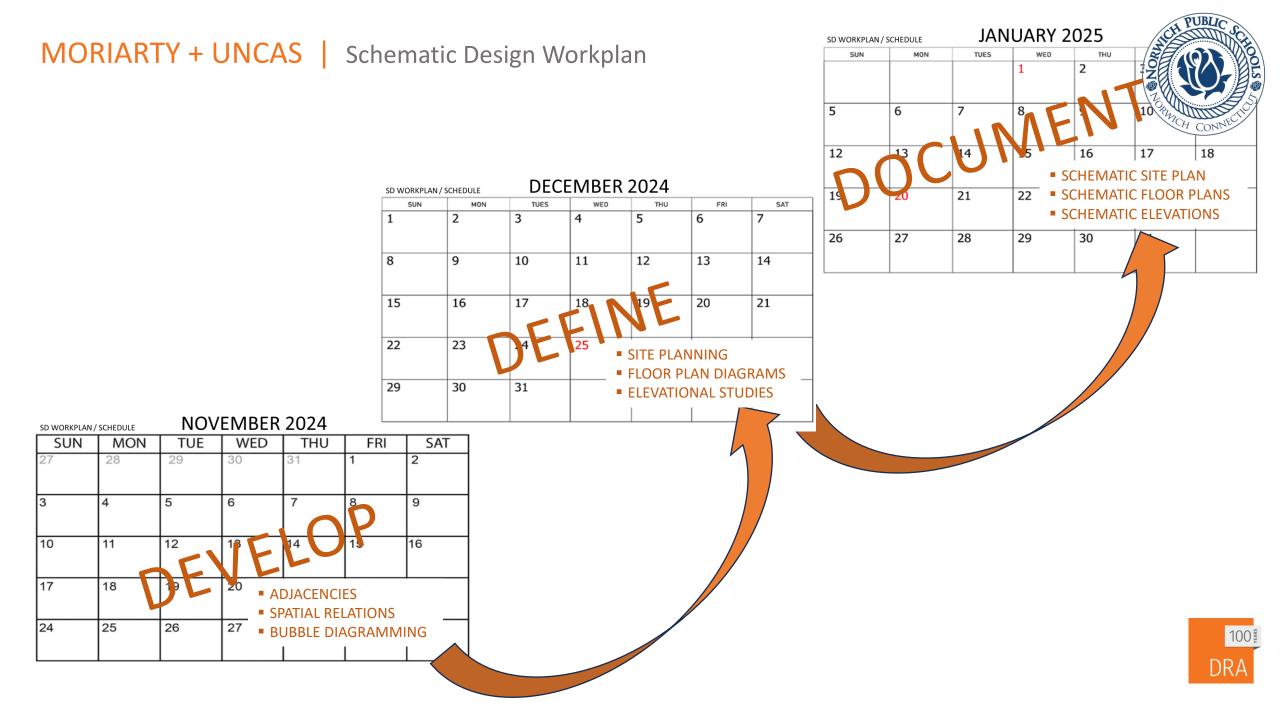


SD | WORKPLAN / SCHEDULE

OCTOBER 2024

OCTOBER 31, 2024

SUN	MON	TUE	WED	THU	FRI	SAT
29	30	 Initial Uncas Partial Wetlands Investigation 	2	3 • Pre-Schematic Test-Fits	4	5
6	7	8	9	10	11	12
13	14	15	16	17Survey Underway?Site Visits	 18 Regulatory Req'mts. Study Parking, Topo, etc Wetland Review 	19
20	21 • Confirm Oct 1 Updates • Confirm Project Size	 BUILDING COMM. Project Overview Initial Challenges Pre-Schematic Test-Fits 	23 Final Contract Signed 	24 WORKING GROUP • Review Program • Adjacency Review • Bubble Diagramming	25	26
27	28 • Coordinate Survey Activities	29	30	31 WORKING GROUP • Review Program • Square Foot Allotments	1	2



AGENDA | Moriarty + Uncas Elementary Schools

DISCUSSION ITEMS

- WORK PLAN Schedule Overview
- II EDUCATIONAL PROGRAM Space Allocation Table



MORIARTY + UNCAS | Schematic Design Workplan



100

City of Norwich - Educational Specifications for the John M. Moriarty Elementary School Space Allocation Table 601 Students Assumes Excess SF Allowance Applied						(Based on F 548 Stu	dents xcess SF		FINAL 11-1-2024
Academic Classrooms								NOT	ES
Pre-K Classrooms with Bathrooms	5	975	4,875		5	920	<mark>4,</mark> 600		
Kindergarten Classrooms with Bathrooms	4	975	3,900		4	920	3,680		
Academic Core Classrooms, Grades 1-5	20	800	16,000	2	20	760	15,200		
Reading Intervention	3	200	600		3	200	600		
Math Intervention	3	200	600		3	200	600		
MLL/TESOL Intervention	5	200	1,000		5	200	1,000		
Total	40		26,975	4	-0		25,680		
Special Education									
Special Education Resource Classroom	3	500	1,500		3	500	1,500		
OT/PT Room with shared Bathroom	2	650	1,300		2	650	1,300		
S.T.A.R.S Program Space with 2 Offices	2	350	700		2	350	700		
S.T.R.I.V.E Program Space	4	1,000	4,000		3	1,000	3,000		
Conference Room	2	300	600		2	300	600		
Book Rooms	2	100	200		2	100	200		
Total	15		8,300	1	4		7,300		
	-								

 $\boldsymbol{\nu}$

0

...

1 2 1

School-Based Health Center (Medical, Dental and Mental Health)								
Treatment Room	1	150	150	÷Ľ	1	150	150	
	1			-	-			
Office for Medical Provider and Assistant	1	150	150		1	150	150	
Behavioral Health Office	1	140	140		1	140	140	
ADA Bathroom	1	100	100		1	60	<mark>60</mark>	
Total	4		540		4		500	
Administration and Support Spaces								
Secure Vestibule	1	80	80		1	80	80	
School Resource Officer Office for Grades 3-5	1	75	75		1	86	86	
Main Office: Reception, Secretarial Area	1	750	750		1	600	600	
Principal's Office	1	150	150		1	150	150	
Assistant Principal's Office	2	120	240		2	120	240	
Vault for Personnel Records	1	80	80		1	80	80	
Work Room / Supply Storage	1	150	150		1	150	150	
Conference Room	1	250	250		1	250	250	
Administrative Restrooms	2	80	160		1	50	50	
Psychologist Office	1	140	140		1	140	140	
Social Worker Office	2	140	280		2	140	280	
Speech Language Office	2	140	280		2	140	280	
Secure Storage for Files and Testing Materials	1	50	50		1	50	50	
Counseling General Storage	1	50	50		1	50	50	
Nurses Office	1	775	775		1	775	775	
Total	19		3,510		18		3,261	



100 years

MORIARTY + UNCAS | Schematic Design Workplan



100^t

				_			1	
Learning Commons								
Learning Common Main Area	1	1,200	1,200		1	820	820	
Stacks / Circulation	1	1,200	1,200		1	900	900	
Media Center Specialist Office	1	120	120		1	100	100	
Workroom	0				1	120	120	
Maker Space	0				1	600	600	
Total	3		2,520		5		2,540	
Music Programs								
General Music Classroom	1	1,000	1,000		1	950	950	
Band Room	1	1,100	1,100		1	1,050	1,050	
Instrument Storage Room	1	200	200		1	160	160	
Total	3		2,300		3		2,160	
Arts Programs								
Art Room	1	1,000	1,000		1	950	950	
Kiln Room	1	200	200		1	150	150	
Storage	1	62	62		1	77	77	
Total	3		1,262		3		1,177	
Physical Education Programs	Physical Education Programs							
Large Gym	1	5,000	5,000		1	5,000	5,000	
PE Office	1	140	140		1	140	140	
PE Storage	1	375	375		1	145	145	
Platform / Chair Storage	1	300	300		1	300	300	
Total	4		5,815		4	4 5,585		

MORIARTY + UNCAS | Schematic Design Workplan



100^{tears}

Student & Faculty Dining Services Student Dining 1 2,750 2,520 2,520 Student Dining Lounge includes Mother's Room & 1 500 500 Student Dining Lounge includes Mother's Room & 1 500 500 Student Dining Lounge includes Mother's Room & 1 500 500 Total 2 3,250 Food Services Cludes Mother's Room & 1 500 500 Food Services I 1500 1500 1500 Cluse Serving Area 1 150 1 Malk-in Freezer #1 1 162 162 Malk-in Freezer #2 1 1 166 2,177 Custodial Services 1 106 1 1 1										
Staff Dining Lounge includes Mother's Room & 1 500 500 1 500 500 Total 2 3,250 2 3,020 3,020 Food Services	Student & Faculty Dining Services									
Restroom 1 500 500 1 500 500 Total 2 3,250 2 3,020 Food Services 2 3,020 2 3,020 Kitchen: Preparation Area + Serving Area 1 1500 1500 1 1500 1000 Dry Food Storage 1 159 159 1 159 159 Walk-in Cooler 1 162 162 1 162 162 Walk-in Freezer #1 1 190 190 1 190 190 Walk-in Freezer #2 1 141 141 0 0 0 Staff Bathroom / Locker 1 106 106 1 106 106 Director's Office 1 85 85 6 2,177 Custodial Storage Area 2 100 200 2 100 200 Total 3 350 3 350 3 350 Total Program Area 57,165 53,750 53,750 Total Building Core / Circulation / Interior W		1	2,750	2,750		1	2,520	2,520		
Restroom I <thi< th=""> I<!--</th--><th>Staff Dining Lounge includes Mother's Room &</th><th>1</th><th>500</th><th>500</th><th></th><th>1</th><th>500</th><th>500</th><th></th><th></th></thi<>	Staff Dining Lounge includes Mother's Room &	1	500	500		1	500	500		
Food Services Kitchen: Preparation Area + Serving Area 1 1500 1500 Dry Food Storage 1 159 159 1 1500 1500 Walk-in Cooler 1 162 162 1 162 162 Walk-in Freezer #1 1 190 190 1 190 190 Walk-in Freezer #2 1 141 141 0 0 0 Walk-in Freezer #2 1 141 141 0 0 0 Walk-in Freezer #2 1 141 141 0 0 0 Walk-in Freezer #2 1 141 141 0 0 0 Staff Bathroom / Locker 1 106 106 1 106 106 Director's Office 1 85 85 1 60 60 21,777 Custodial Services 7 2,343 6 2,177 2,100 200 2 100 200 Total 3 350 3 350 3 350 3	Restroom	-	500	500		'	500	500		
Kitchen: Preparation Area + Serving Area 1 1500 1500 Dry Food Storage 1 159 159 1 Walk-in Cooler 1 162 162 162 Walk-in Freezer #1 1 190 190 1 190 190 Walk-in Freezer #2 1 141 141 0 0 0 0 Staff Bathroom / Locker 1 106 106 1 106 106 1 106 106 Director's Office 1 85 85 1 60 60 2,177 Custodial Services	Total	2		3,250		2		3,020		
Dry Food Storage 1 159 159 1 159 159 Walk-in Cooler 1 162 162 1 162 162 Walk-in Freezer #1 1 190 190 190 190 Walk-in Freezer #2 1 141 141 0 0 0 Staff Bathroom / Locker 1 106 106 1 106 106 Director's Office 1 85 85 1 60 60 Total 7 2,343 6 2,177 Custodial Services	Food Services									
Walk-in Cooler 1 162 162 1 162 162 Walk-in Freezer #1 1 190 190 1 190 190 Walk-in Freezer #2 1 141 141 0 0 0 Staff Bathroom / Locker 1 106 106 1 106 106 Director's Office 1 85 85 1 60 60 Total 7 2,343 6 2,177 Custodial Services	Kitchen: Preparation Area + Serving Area	1	1500	1500		1	1500	1500		
Walk-in Freezer #1 1 190 190 1 190 190 Walk-in Freezer #2 1 141 141 0 0 0 Staff Bathroom / Locker 1 106 106 1 106 106 Director's Office 1 85 85 1 60 60 Total 7 2,343 6 2,177 Custodial Services	Dry Food Storage	1	159	159		1	159	159		
Walk-in Freezer #2 1 141 141 0 0 0 Staff Bathroom / Locker 1 106 106 1 106 106 Director's Office 1 85 85 1 60 60 Total 7 2,343 6 2,177 Custodial Services	Walk-in Cooler	1	162	162		1	162	162		
Staff Bathroom / Locker 1 106 106 1 106<	Walk-in Freezer #1	1	190	190		1	190	190		
Director's Office 1 85 85 1 60 60 Total 7 2,343 6 2,177 Custodial Services	Walk-in Freezer #2	1	141	141		0	0	0		
Total 7 2,343 6 2,177 Custodial Services	Staff Bathroom / Locker	1	106	106		1	106	106		
Custodial ServicesCustodial Office with Bathroom115015011501501150Custodial Storage Area210020021002002100Total33503350Total Program Area57,16553,750Total Building Core / Circulation / Interior Walls @ 40.14%22,86621,575	Director's Office	1	<mark>8</mark> 5	<mark>8</mark> 5		1	60	60		
Custodial Office with Bathroom 1 150 150 1 150 150 Custodial Storage Area 2 100 200 2 100 200 Total 3 350 3 350 3 350 Total Program Area 57,165 53,750 53,750 Total Building Core / Circulation / Interior Walls @ 22,866 21,575 21,575	Total	7		2,343		6 2,177				
Custodial Storage Area 2 100 200 2 100 200 Total 3 350 3 350 350 Total Program Area 57,165 53,750 53,750 Total Building Core / Circulation / Interior Walls @ 22,866 21,575 21,575	Custodial Services									
Total33503350Total Program Area57,16553,750Total Building Core / Circulation / Interior Walls @ 40.14%22,86621,575	Custodial Office with Bathroom	1	150	150		1	150	150		
Total Program Area57,16553,750Total Building Core / Circulation / Interior Walls @ 40.14%22,86621,575	Custodial Storage Area	2	100	200		2	100	200		
Total Building Core / Circulation / Interior Walls @ 22,866 21,575 40.14% 21,575 21,575	Total	3		350		3		350		
40.14%				57,165				53,750		
40.14%	Total Building Core / Circulation / Interior Walls @			22 866		21 575				
Total Building Area 80.031 75.325	40.14%			22,000		21,373				
	Total Building Area			80,031		75,325				

NORWICH PUBLIC SCHOOLS

WELCOM

ELEMENT

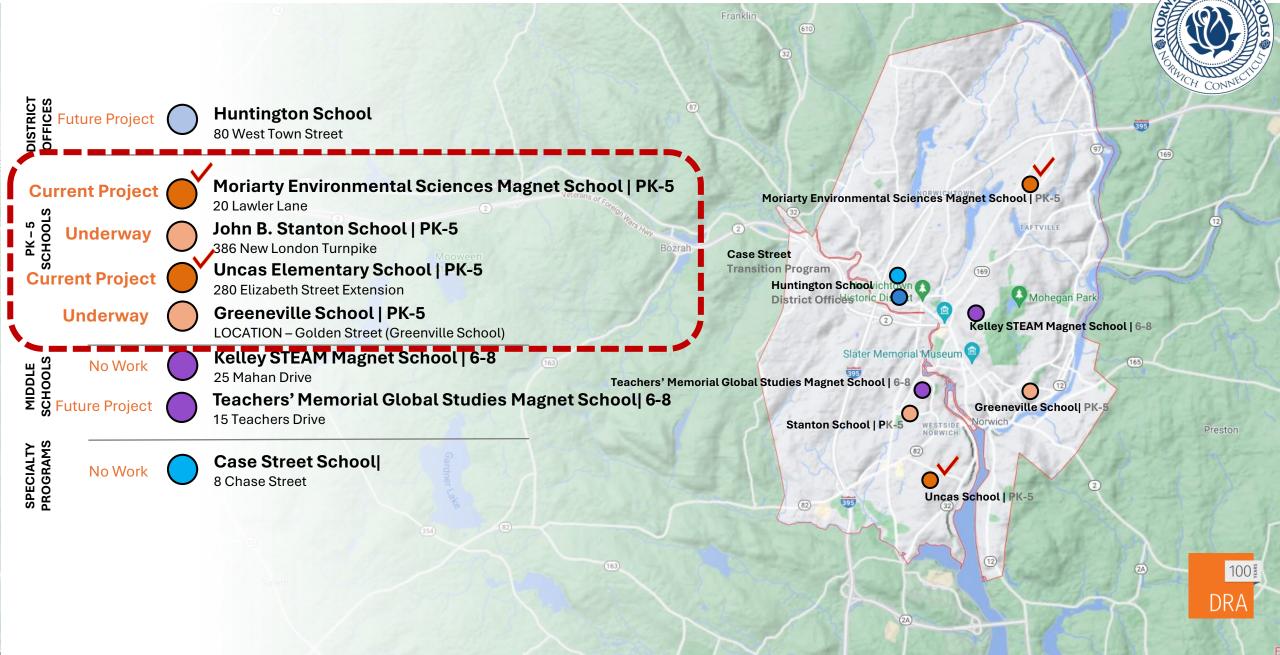
moriarity + uncas elementary schools







Norwich Public Schools



John B. Stanton School John M. Moriarty Elementary School

Uncas Elementary School

Greenville School



100^t

John M. Moriarty Elementary School

Uncas Elementary School



100 Key

healthy | sustainable learning

Novement Integration

stainability & Wellness

Investing in health and sustainability in schools pays back. Indoor Air Quality

Efficiency / User the nav Systems

100 years

DRA

CA CA

People-Focused Environment

Moriarity-Uncas | Norwich.CT

social emotional learning



- Character Education
- Growth Mindset
- **Mental Health**
- Mindfulness
- Resilience and Grit
- Classroom Management



People-Focused Environment Moriarity-Uncas | Norwich.CT

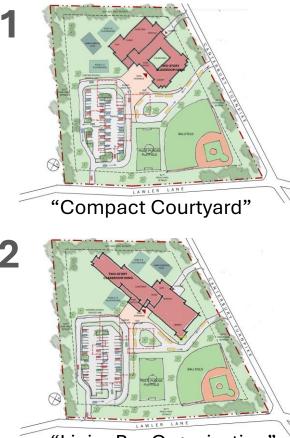


John M. Moriarty Elementary School

Uncas Elementary School



100 read



"Linier Bar Organization"



3

"Maximize Site Usage"

Opportunities:

- Improve Site Access
- No Wetlands
- Relatively Flat Site
- Improve Site Circulation

Challenges:

- Existing Central Building Location
- If Maximized, Need to Develop Parking + Site
- Shared Site During Construction

EXISTING SITE









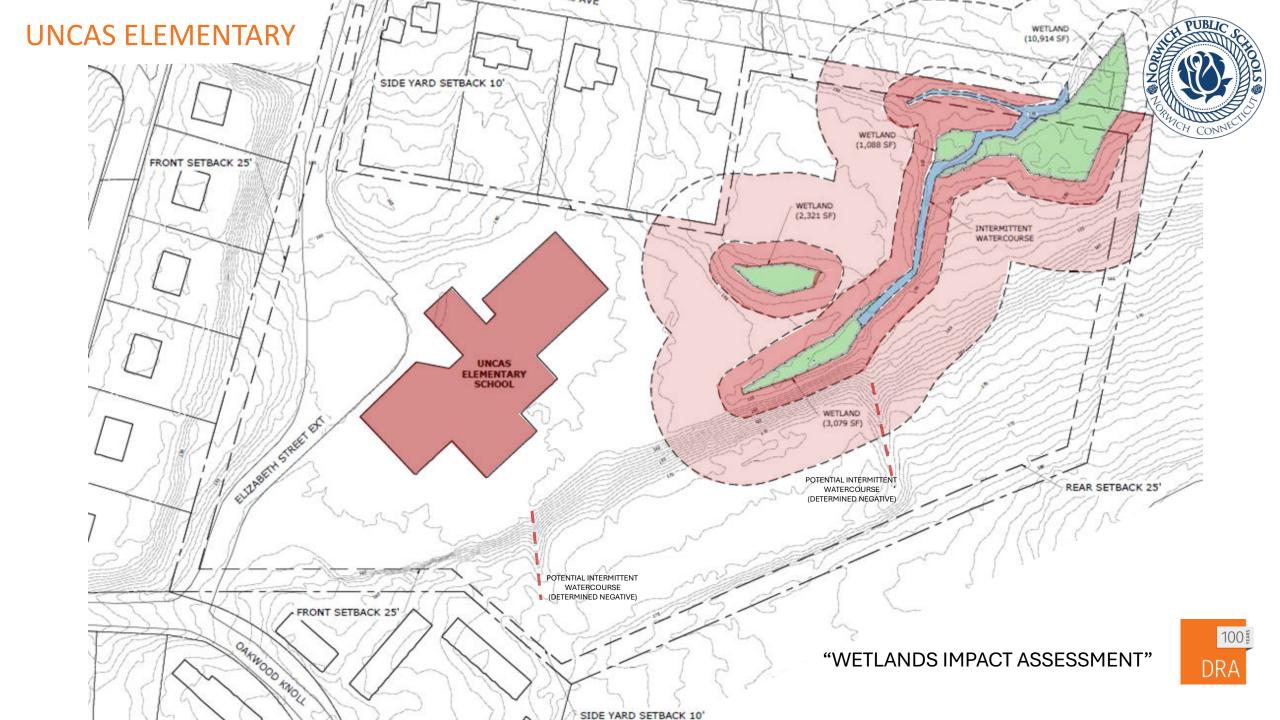


John M. Moriarty Elementary School

Uncas Elementary School

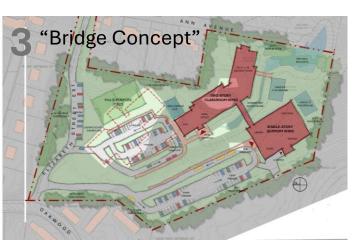


100 Key









Opportunities:

- Improve Site Access
- Wetlands Resources
- Utilize Topography
- Limit Through Access

Challenges:

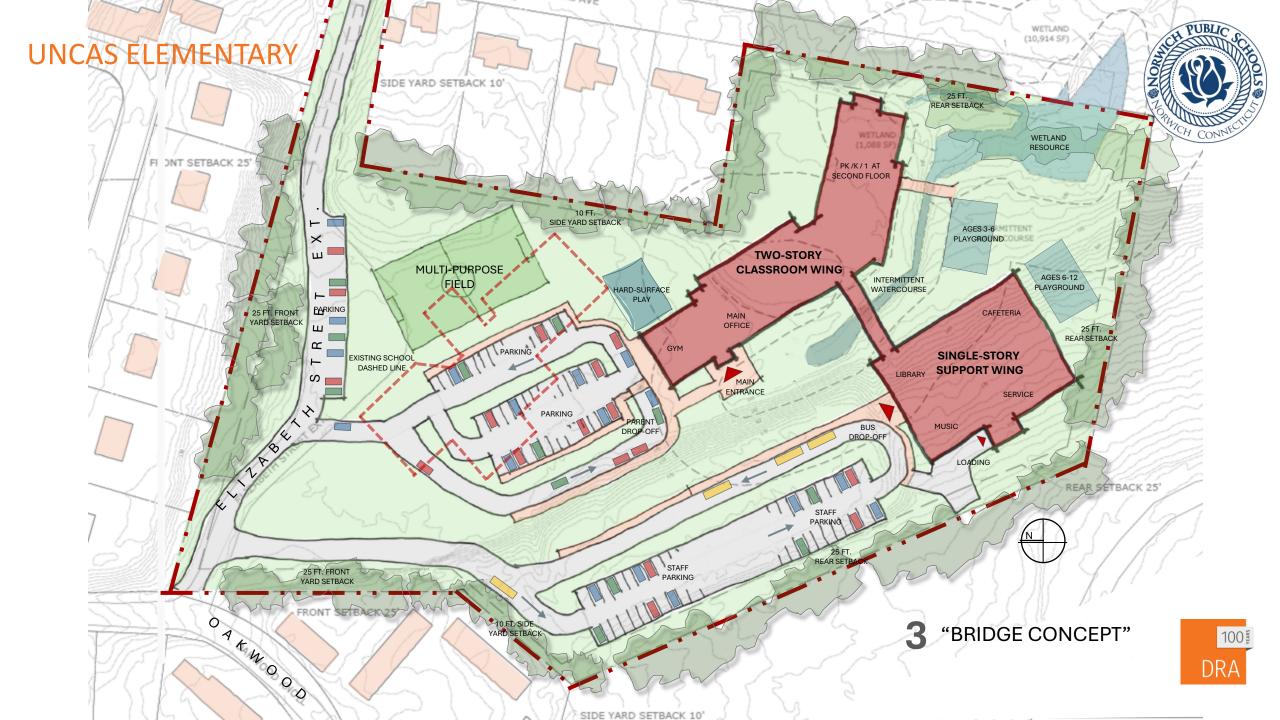
- Wetlands
- Topography
- Tight Site
- Shared Site During Construction Phasing

EXISTING SITE



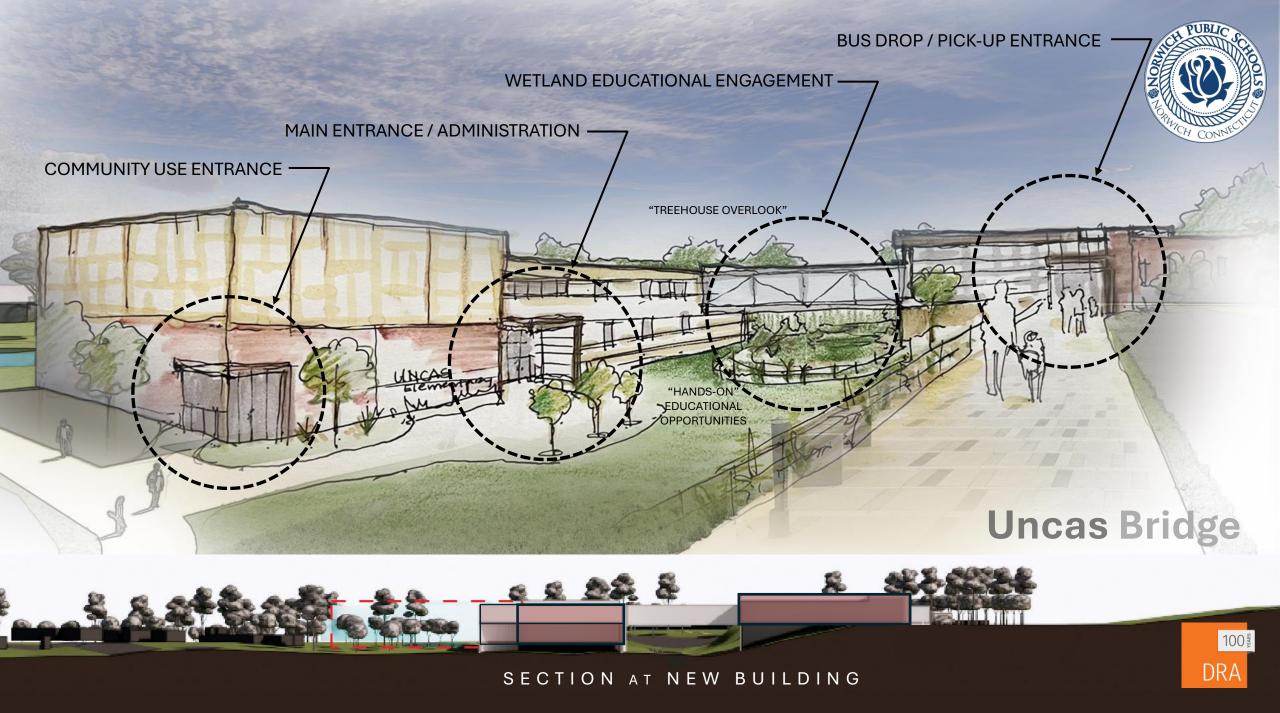









SECTION AT NEW BUILDING







NORWICH PUBLIC SCHOOLS

WELCOM

ELEMENT

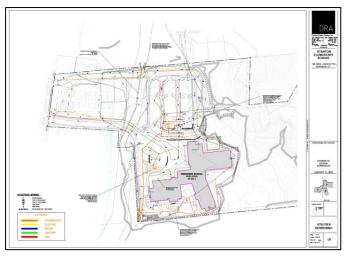
moriarity + uncas elementary schools



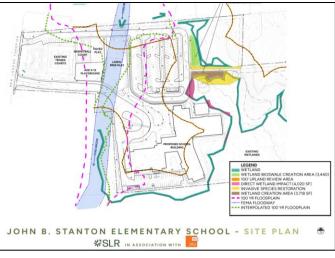
BUILDING COMMITTEE - KICKOFF MEETING | 10-22-24



INLAND WETLANDS + CCP



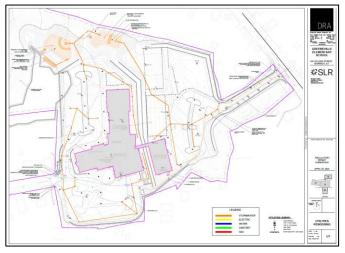
SITE UTILITIES / STORMWATER MANAGEMENT



STORMWATER MANAGEMENT / WETLAND CREATION



INLAND WETLANDS + CCP



SITE UTILITIES / STORMWATER MANAGEMENT



STORMWATER MANAGEMENT / WETLAND CREATION





VIEW AT LOBBY ENTRANCE



nurt sustain believe authenticity envision overcome commit appreciation balance honor concentrate

itiative

character

reach

ream

achieve

empowerment

laugh

de



TO Stanton Elenentary School

NELCOMF

VIEW AT GYMNASIUM ENTRANCE



WELCOMI

GREENEVILI ELEMENTAR SCHOOL



VIEW AT MAIN VISITOR ENTRANCE





VIEW AT LOBBY BREAKOUT SPACE

