Welcome to A Guide to Canvas For Parents and Guardians

Charmaine Thompson, Chief of Instructional Technology Melissa Miesowitz, Director of Secondary Education McKenna Lewis, Ed.D, Director of Elementary Education Steven Roberts, Director of Accountability Laura Metz, Instructional Technology Specialist





Listening Experience

- Spanish speaking interpreter, Rebecca Márquez-Rodríguez
- Headphones make the listening experience better.
- Everyone microphones are purposely muted.
- Questions in the chat will be monitored throughout the webinar.



Our Session

- Brief Overview of Canvas
- The Benefits of Canvas
- What to Expect Year One
- Account Setup and Management
- Accessibility and Support





A Digital Backpack



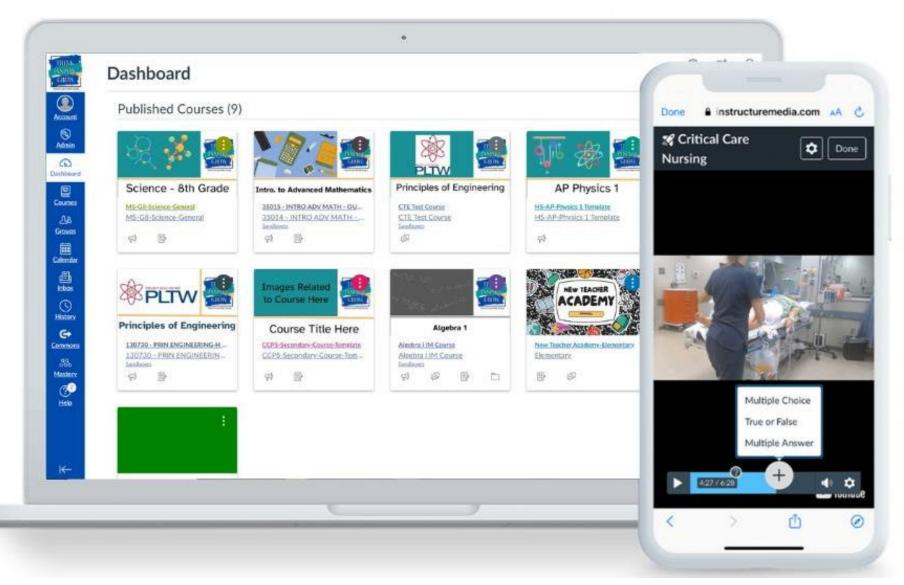


Introduction to Canvas

- An accessible web-based learning management system (LMS) developed by Instructure.
- A centralized hub of educator tools for course materials, communication, collaboration, assessment, feedback and much more.
- Used in PK-12 classrooms and professional learning opportunities.
- Available from any device with an internet connection with 30 million active users worldwide.



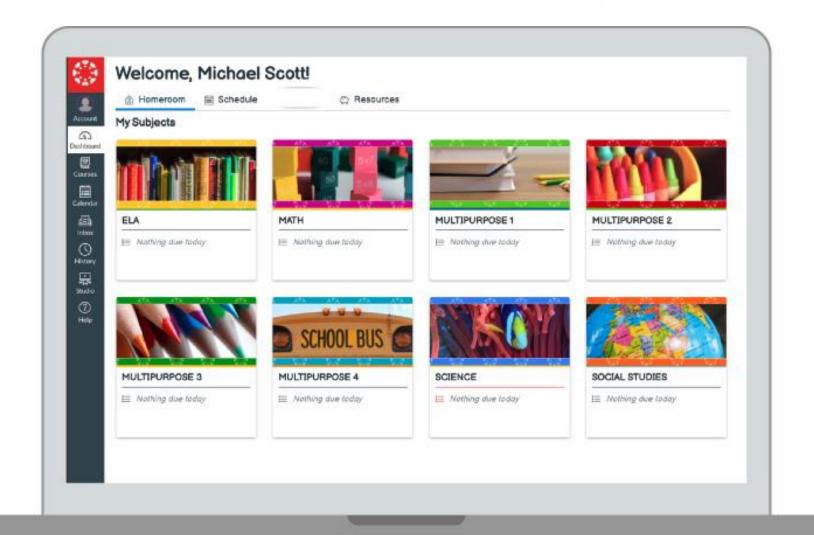




Canvas Dashboard and Mobile App



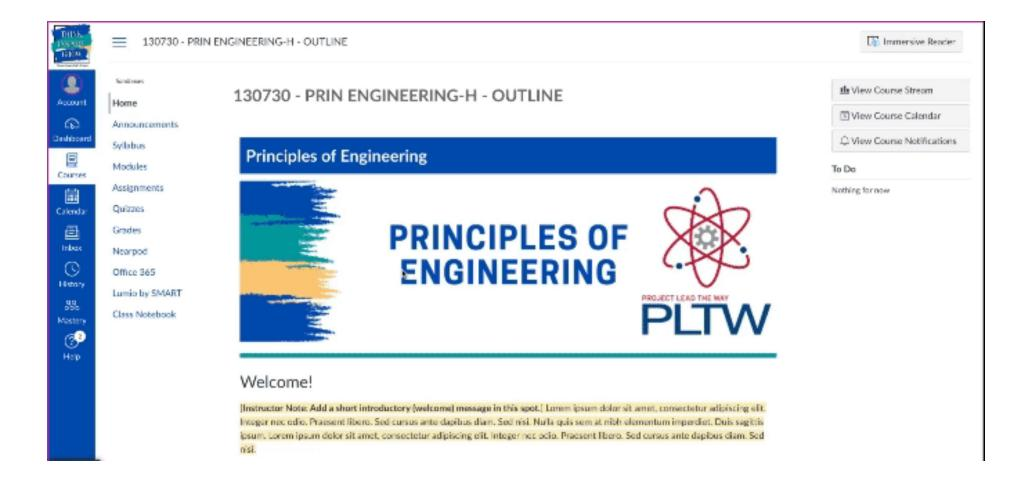




Canvas for Elementary Theme for PK through 5th Grades







Secondary and Elementary Templates for Subjects or Courses

Summary

Learning Management System

LMS is the online classroom environment focused on teaching, learning, and assessment.



Student Information System

SIS is the administrative backbone that manages student data, enrollment, scheduling, and various operational aspects of an educational institution.



Canvas LMS

Welcome information

Outline of topics

Assignments and due dates

Feedback

Assessments

Digital tools

Communication tools



Synergy SIS

Grades and report cards

Course registration

Student ID and password

Synergy mail

Interims

Course history

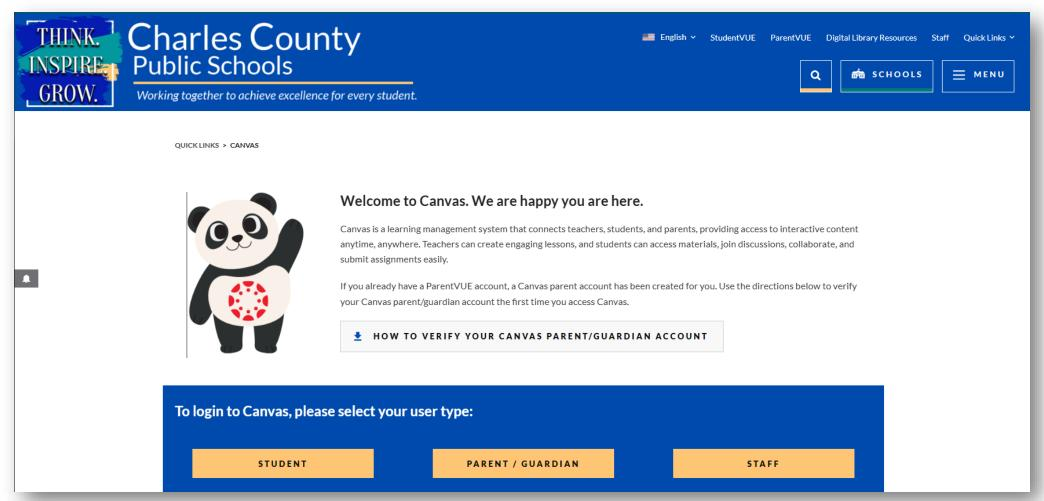
Transcripts







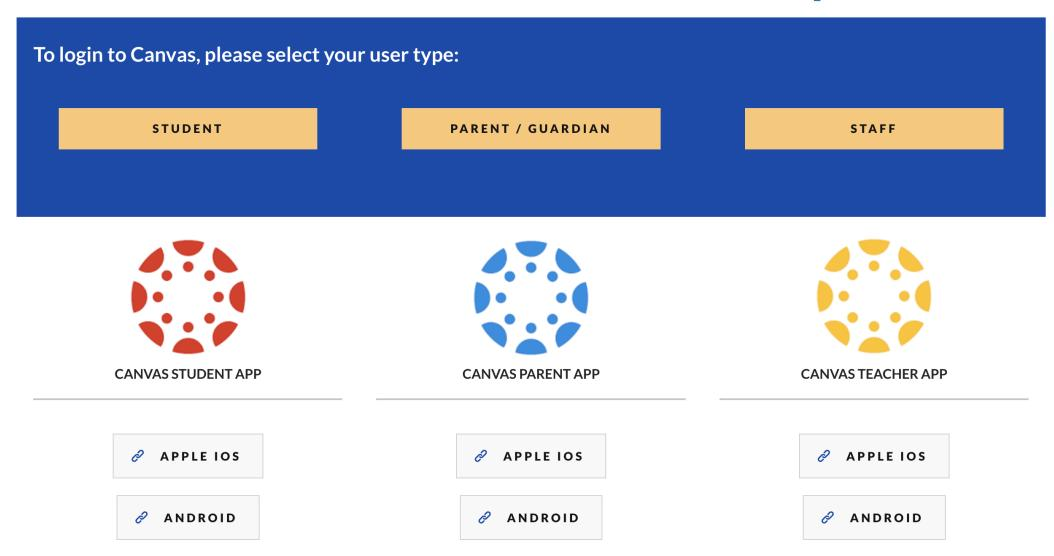
www.ccboe.com/Canvas







www.ccboe.com/Canvas





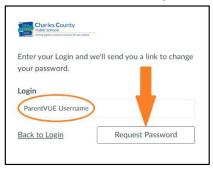


How to Verify Your Canvas Parent/Guardian Account

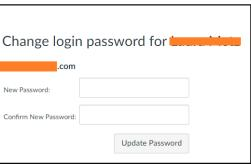
Step 1: Go to https://charlescounty.instructure.com/login/canvas and click Forgot Password. (This link is different than the student login.)



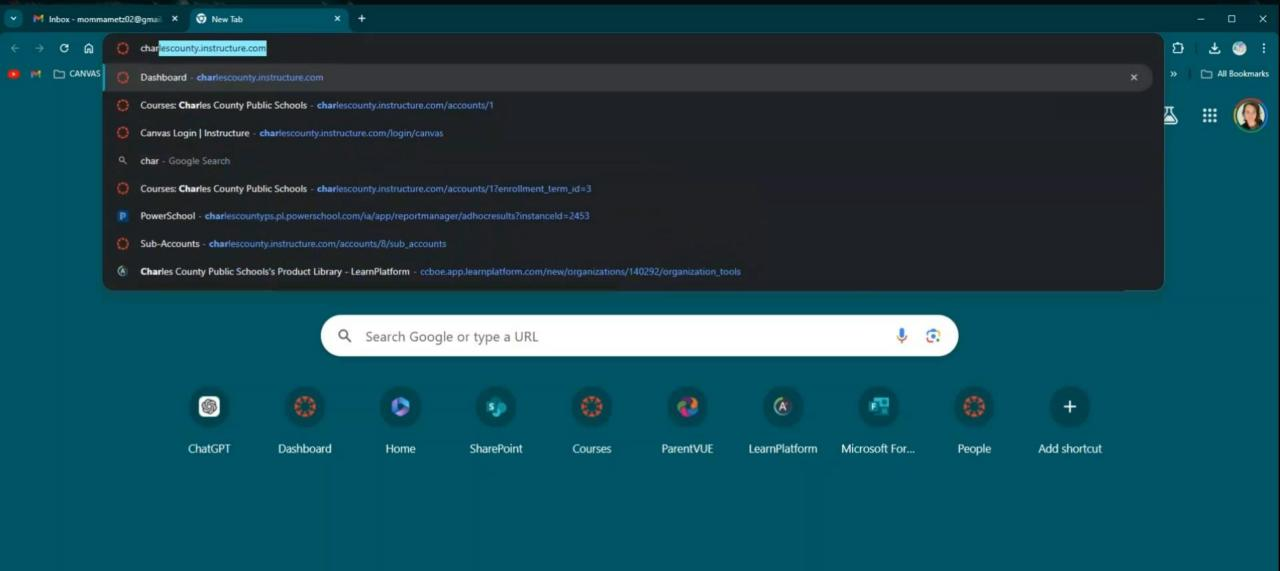
Step 2: Enter your ParentVUE Username for your Login. Click **Request Password**. The password reset email can take up to 30 minutes to send.



Step 3: Check the email used for ParentVUE for instructions to reset your Canvas password. Enter your new password.



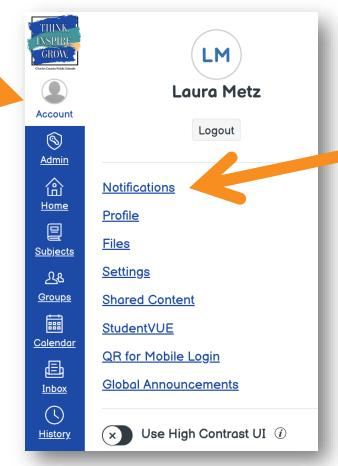
Step 4: Log back into Canvas using your ParentVUE ID as your Login.







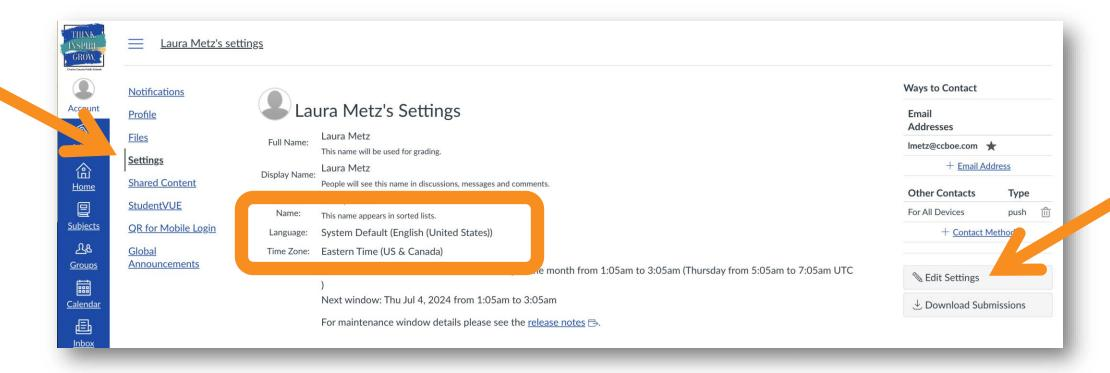
Notification Settings







Language Settings





Canvas Accessibility

Accessibility:

- Latest web technologies & international standards
- Screen reader & browser compatibility

Enhanced Navigation:

- Updated fonts & icons
- Easy access tabs for schedules & subjects

Customizable Dashboard:

- Rename & customize subject cards
- Color code subjects for easy navigation





