# What Are Advanced Placement Courses?



#### The Basics

- •AP® courses are college-level courses offered in high school.
- Courses reflect what's taught in introductory college courses.
- •Students take AP Exams at the end of the course, measuring their mastery of college-level work.
- •Students can typically earn college credit and/or placement into honors or advanced courses when they score a 3 or higher on an AP Exam.

(Students who score a 3 or higher in AP Seminar and AP Research plus 4 other AP Exams will receive a Capstone Diploma.)

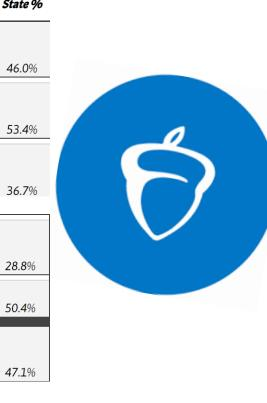
## Advanced Placement (AP) Exams

	FSPS	% of Students Scoring 3 or Higher				
Course	School	2023	2024	State %		
	NHS	24.0%	35.0%			
Calculus AB	SHS	38.5%	52.0%			
	District	32.8%	45.6%	51.1%		
	NHS	0.0%	20.0%			
Calculus BC	SHS	80.0%	27.0%			
	District	66.7%	23.8%	67.20%		
Calculus	NHS	100.0%	40.0%			
BC:AB	SHS	100.0%	63.0%			
Subscore	District	100.0%	52.4%	80.3%		
Statistics	NHS	65.8%	17.0%			
	SHS	67.3%	70.0%			
	District	66.7%	44.7%	38.9%		



	FSPS	% of Students Scoring 3 or Higher			
Course	School	2023	2024	State %	
English	NHS	32.1%	30.0%		
Language &	SHS	50.9%	52.0%		
Composition	District	40.8%	42.2%	34.4%	
English	NHS	50.0%	47.0%		
Literature &	SHS	82.0%	66.0%		
Composition	District	69.0%	54.4%	53.0%	
Research	NHS	N/A	85.0%		
	SHS	94.4%	100.0%		
	District	94.4%	97.6%	84.9%	
	NHS	69.6%	N/A		
Seminar	SHS	90.6%	96.0%		
	District	86.1%	96.0%	87.8%	
Spanish	NHS	62.2%	66.0%		
Language & Culture	SHS	83.30%	80.0%		
	District	70.5%	70.0%	75.2%	

	FSPS	% of Students Scoring 3 or Higher				
Course	School	2023	2024	State %		
	NHS	72.9%	63.0%			
Biology	SHS	52.9%	65.0%			
	District	64.6%	63.4%	46.0%		
	NHS	100.0%	100%			
Chemistry	SHS	82.9%	86.0%			
	District	85.4%	89.7%	53.4%		
Environmental Science	NHS	33.3%	37.0%			
	SHS	61.9%	65.0%			
Science	District	50.0%	42.5%	36.7%		
	NHS	22.2%	57.0%			
Physics 1	SHS	63.6%	44.0%			
	District	51.6%	46.7%	28.8%		
Dhusias 2	SHS	50.0%	75.0%			
Physics 2	District	50.0%	75.0%	50.4%		
	NHS	58.3%	72.0%			
Psychology	SHS	90.5%	84.0%			
	District	68.1%	75.7%	47.1%		



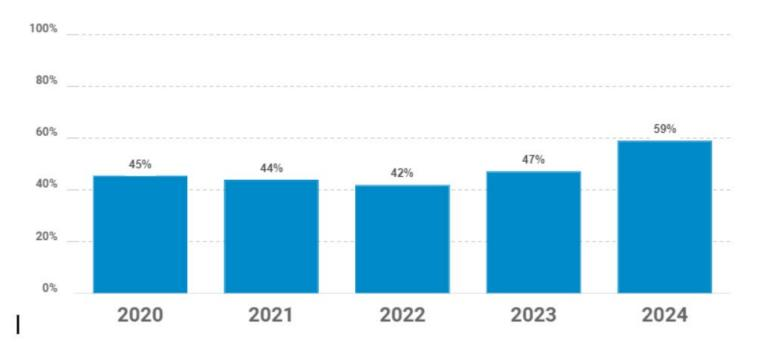
			ents Scoring 3 or Higher		
Course	School	2023	2024	State %	
	NHS	36.8%	49.0%		
Human Geography	SHS	43.5%	28.0%		
Geography	District	41.5%	36.7%	46.7%	
	NHS	27.8%	57.0%		
Micro- economics	SHS	51.1%	51.0%		
economics	District	44.4%	51.8%	61.6%	
European	SHS	58.80%	77.8%		
History	District	58.80%	77.8%	67.3%	
	NHS	23.8%	76.0%		
World History: Modern	SHS	64.6%	67.0%		
riodem	District	48.1%	70.7%	46.4%	
	NHS	22.6%	61.0%		
US Govt. & Politics	SHS	46.7%	78.0%		
Touties	District	31.3%	69.8%	65.4%	
	NHS	14.1%	60.0%		
<b>US History</b>	SHS	70.2%	89.0%		
	District	34.1%	73.2%	46.6%	

# AP° CollegeBoard

	FSPS	% of Students Scoring 3 or Higher			
Course	School	2023	2024	State %	
	NHS	16.7%	80.0%		
Drawing	SHS	100%	100.0%		
	District	37.5%	91.7%	74.1%	
2-D Art & Design	NHS	94.1%	65.0%		
	SHS	100%	100%		
	District	94.1%	70.6%	75.1%	
3-D Art &	NHS	100%	0.0%		
Design	District	100%	0.0%	61.9%	

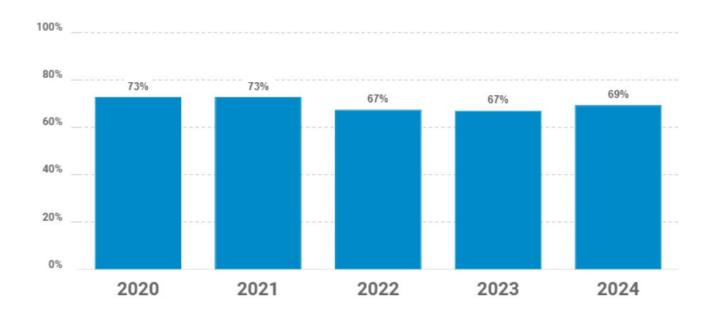
	FSPS	% of Students Scoring 3 or Higher			
Course	School	2023	2024	State %	
C	NHS	83.3%	40.0%		
Computer Science A	SHS	55.1%	75.0%		
Jeienee A	District	60.7%	61.5%	41.7%	
Computer	NHS	53.9%	44.0%		
Science	SHS	64.3%	36.0%		
Principles	District	59.3%	37.9%	43.1%	
	NHS	14.3%	60.0%		
Music Theory	SHS	11.8%	84.0%		
	District	12.5%	72.7%	41.3%	
Maraia Armal	NHS	28.6%	60.0%		
Music Aural Subscore	SHS	23.5	84.0%		
Jubscole	District	25.0%	72.7%	42.5%	
Music	NHS	0.0%	80.0%		
Non-Aural Subscore	SHS	5.9%	67.0%		
	District	4.2%	72.7%	41.3%	

## Northside High School



	2020	2021	2022	2023	2024
Total AP Students	414	308	440	412	426
Number of Exams	757	569	812	748	844
AP Students with Scores 3+	188	135	184	194	251
% of Total AP Students with Scores 3+	45.41	43.83	41.82	47.09	58.92

## Southside High School



	2020	2021	2022	2023	2024
Total AP Students	395	344	383	438	472
Number of Exams	804	690	763	924	1,007
AP Students with Scores 3+	287	250	258	293	327
% of Total AP Students with Scores 3+	72.66	72.67	67.36	66.89	69.28

## Support for Advanced Placement Classes



- College Board Consultants Provided
   Professional Development for Staff at both High Schools to understand the learning continuum for AP classes
- College Board Consultants Conducted onsite visits at each high during the 22-23 school year
- Access to College Board Portal and Albert IO
  - Sample test questions, score reports, released exams
  - Teacher hosted 'Lunch and Learn' for AP teachers to better utilize College Board quarterly
- Response to Intervention (RTI)/ (What I Need) WIN Time