

Perryville Elementary School Key Performance Indicators

124-125 DATA DASHBOARD

Student Achievement: ELA Grades 3-5



Increase the percentage of students performing **at or above** grade-level standards on the MCAP Assessment. <u>2024 Data:</u> Grade 3: 50.0% Grade 4: 39.34% Grade 5: 50.0% Goal: Increase proficiency ≥3% Student Achievement: Math Grades 3-5



2

Increase the percentage of students performing **at or above** grade-level standards on the MCAP Assessment. 3

Student Achievement: ELA/Math Grades K-2



Increase the percentage of students performing **at or above** grade-level standards on the Acadience EOY Benchmark or

<u>2024 Data:</u> Grade 3: 43.55% Grade 4: 19.67% Grade 5: 32.08% Goal: Increase proficiency ≥3% NWEA MAP Assessment. <u>2024 Data ELA/Math:</u> Grade K: 80%/82% Grade 1: 46%/32% Grade 2: 48%/51% Goal: Increase proficiency ≥3%

4 School Culture: Discipline Data


Increase student access to instruction by decreasing the number of Office Disciplinary Referrals. <u>2024 Data</u>: 720 Referrals

Goal: <648 (-10%)

5 School Culture: Attendance

Increase student access to instruction by increasing student attendance. <u>2024 Data</u>: Daily Goal: ≥94% Chronically Absent: 15.0% Habitually Truant: 0.47% Goal: Reduce 5% School Culture: Positive Behavior

6



Increase student access to instruction by increasing the number of Panda Passports each marking period. <u>2024 Data</u>: 10,339 passports Goal: ≥1800 each MP (+5%)