Div - 32 Red Clay Consolidated School District

| Accou | unt & Title | State Division Funding | Div III Equalization | Other State | Current Expense Local | Other Local | Federal | Fund 300 | Fund 450 | Total |
|-------|-------------------------------|----------------------------|-------------------------|-------------|--------------------------|--------------|----------------|----------|----------|-----------------|
| | | | • | | | | | | | |
| 51001 | Elected Officials' Salary | \$0.00 | \$0.00 | \$0.00 | \$1,664.40 | \$0.00 | \$0.00 | \$0.00 | \$0.00 | \$1,664.40 |
| 51004 | Salaries/Wages-Employees | \$0.00 | \$0.00 | \$2,295.00 | \$208.00 | \$13,000.00 | \$32,664.88 | \$0.00 | \$0.00 | \$48,167.88 |
| 51005 | Overtime Salaries | \$0.00 | \$18,990.57 | \$0.00 | \$49,098.67 | \$34,262.49 | \$0.00 | \$0.00 | \$0.00 | \$102,351.73 |
| 51006 | Shift Differential Salary | \$0.00 | \$3,289.60 | \$0.00 | \$6,085.51 | \$683.95 | \$0.00 | \$0.00 | \$0.00 | \$10,059.06 |
| 51008 | Termination Sals-Vac Leave | \$99,254.34 | \$83,825.22 | \$0.00 | \$0.00 | \$0.00 | \$0.00 | \$0.00 | \$0.00 | \$183,079.56 |
| 51009 | Termination Sals-Sick Leave | \$243,645.69 | \$0.00 | \$5,701.01 | \$12,374.53 | \$0.00 | \$0.00 | \$0.00 | \$0.00 | \$261,721.23 |
| 51100 | Teachers | \$9,414,982.67 | \$2,544,262.06 | \$37,666.58 | \$2,772,338.46 | \$494,038.43 | \$1,144,362.55 | \$0.00 | \$0.00 | \$16,407,650.75 |
| 51101 | Substitute Teachers | \$0.00 | \$28,064.05 | \$3,158.25 | \$8,484.52 | \$0.00 | \$65,318.61 | \$0.00 | \$0.00 | \$105,025.43 |
| 51102 | Speech & Hearing Teachers | \$63,327.37 | \$16,798.20 | \$0.00 | \$23,244.48 | \$0.00 | \$0.00 | \$0.00 | \$0.00 | \$103,370.05 |
| 51103 | Driver's Education Teachers | \$90,235.52 | \$24,083.89 | \$0.00 | \$33,428.98 | \$0.00 | \$0.00 | \$0.00 | \$0.00 | \$147,748.39 |
| 51104 | Paraprofessionals | \$0.00 | \$0.00 | \$0.00 | \$0.00 | \$5,803.73 | \$121,294.63 | \$0.00 | \$0.00 | \$127,098.36 |
| 51105 | Reading Specialists | \$0.00 | \$0.00 | \$0.00 | \$0.00 | \$0.00 | \$417.00 | \$0.00 | \$0.00 | \$417.00 |
| 51110 | E.P.E.R. Extra-Curricular | \$0.00 | \$1,380.02 | \$0.00 | \$441.05 | \$0.00 | \$1,600.15 | \$0.00 | \$0.00 | \$3,421.22 |
| 51111 | E.P.E.R. Miscellaneous | \$19,690.00 | \$31,145.73 | \$38,619.96 | \$95,088.73 | \$11,959.50 | \$117,511.08 | \$0.00 | \$0.00 | \$314,015.00 |
| 51130 | Nurses | \$251,424.42 | \$68,960.59 | \$0.00 | \$94,848.32 | \$0.00 | \$0.00 | \$0.00 | \$0.00 | \$415,233.33 |
| 51131 | Psychologists | \$64,284.17 | \$16,297.04 | \$0.00 | \$23,425.17 | \$0.00 | \$3,228.72 | \$0.00 | \$0.00 | \$107,235.10 |
| 51132 | Visiting Teachers | \$35,801.23 | \$10,214.31 | \$0.00 | \$14,153.42 | \$0.00 | \$0.00 | \$0.00 | \$0.00 | \$60,168.96 |
| 51150 | Supervisors | \$124,646.63 | \$40,577.13 | \$0.00 | \$58,140.80 | \$44,411.38 | \$231,887.02 | \$0.00 | \$0.00 | \$499,662.96 |
| 51151 | Specialists & Coordinators | \$71,273.58 | \$24,889.09 | \$53,566.34 | \$73,621.24 | \$47,517.36 | \$26,699.60 | \$0.00 | \$0.00 | \$297,567.21 |
| 51155 | Chief School Officer | \$24,253.36 | \$8,856.53 | \$0.00 | \$11,792.36 | \$0.00 | \$0.00 | \$0.00 | \$0.00 | \$44,902.25 |
| 51156 | Assistant Superintendents | \$39,750.99 | \$18,229.23 | \$0.00 | \$20,551.04 | \$0.00 | \$0.00 | \$0.00 | \$0.00 | \$78,531.26 |
| 51157 | Admin Assistants | \$16,061.73 | \$5,908.99 | \$0.00 | \$7,968.80 | \$0.00 | \$0.00 | \$0.00 | \$0.00 | \$29,939.52 |
| 51165 | Principals Salaries - Confdtl | \$378,421.15 | \$129,724.42 | \$30,363.29 | \$174,846.12 | \$0.00 | \$0.00 | \$0.00 | \$0.00 | \$713,354.98 |
| 51166 | Assistant Principals | \$351,334.69 | \$134,341.68 | \$0.00 | \$198,133.15 | \$0.00 | \$0.00 | \$0.00 | \$0.00 | \$683,809.52 |
| 51167 | Admin Secretaries | \$50,081.34 | \$20,225.20 | \$0.00 | \$26,545.52 | \$0.00 | \$0.00 | \$0.00 | \$0.00 | \$96,852.06 |
| 51175 | Supervisor of Bldg & Grnds | \$2,502.24 | \$2,044.13 | \$0.00 | \$0.00 | \$0.00 | \$0.00 | \$0.00 | \$0.00 | \$4,546.37 |
| 30 | 2 5. 1.00. 0. 2.0g & Omao | ψ <u>ε</u> ,ου <u>ε</u> .ε | Ψ=,0 1 1.10 | Ψ0.00 | Ψ0.00 | Ψ0.00 | Ψ0.00 | Ψ0.00 | Ψ0.00 | ψ 1,0 10.01 |

Div - 32 Red Clay Consolidated School District

| State Division Funding \$1,141,837.83 | Div III Equalization | Other State | Current Expense | | | | | |
|---|---|--|---|--|---|--|--|--|
| \$1 1 <i>1</i> 1 837 83 | | | Local | Other Local | Federal | Fund 300 | Fund 450 | Total |
| ψ1,141,037.03 | \$305,081.75 | \$2,688.98 | \$409,837.73 | \$82,950.18 | \$0.00 | \$0.00 | \$0.00 | \$1,942,396.47 |
| \$12,302.05 | \$88.14 | \$12,359.74 | \$8,420.52 | \$0.00 | \$0.00 | \$0.00 | \$0.00 | \$33,170.45 |
| \$121,296.32 | \$24,742.82 | \$0.00 | \$35,681.69 | \$9,312.62 | \$0.00 | \$0.00 | \$0.00 | \$191,033.45 |
| \$108,455.90 | \$0.00 | \$0.00 | \$0.00 | \$46,159.18 | \$0.00 | \$0.00 | \$0.00 | \$154,615.08 |
| \$62,284.29 | \$0.00 | \$0.00 | \$0.00 | \$39,855.32 | \$0.00 | \$0.00 | \$0.00 | \$102,139.61 |
| \$224,239.31 | \$0.00 | \$0.00 | \$0.00 | \$150,767.31 | \$0.00 | \$0.00 | \$0.00 | \$375,006.62 |
| \$89,831.46 | \$30,542.79 | \$0.00 | \$44,291.55 | \$0.00 | \$32,885.18 | \$0.00 | \$0.00 | \$197,550.98 |
| \$17,022.92 | \$3,454.71 | \$12,508.80 | \$4,795.48 | \$0.00 | \$0.00 | \$0.00 | \$0.00 | \$37,781.91 |
| \$71,828.77 | \$16,680.73 | \$0.00 | \$21,337.80 | \$3,532.38 | \$0.00 | \$0.00 | \$0.00 | \$113,379.68 |
| \$292,400.49 | \$61,216.09 | \$0.00 | \$85,353.30 | \$2,900.90 | \$0.00 | \$0.00 | \$0.00 | \$441,870.78 |
| \$58,670.65 | \$55,341.11 | \$203,513.66 | \$232,602.46 | \$444,347.96 | \$264,024.63 | \$0.00 | \$0.00 | \$1,258,500.47 |
| \$13,541,141.11 | \$3,729,255.82 | \$402,441.61 | \$4,548,803.80 | \$1,431,502.69 | \$2,041,894.05 | \$0.00 | \$0.00 | \$25,695,039.08 |
| \$2,271,576.08 | \$547,322.70 | \$60,592.43 | \$787,140.68 | \$219,541.62 | \$320,963.95 | \$0.00 | \$0.00 | \$4,207,137.46 |
| \$3,473,682.25 | \$38,684.21 | \$42,912.74 | \$112,875.62 | \$114,717.37 | \$265,632.79 | \$0.00 | \$0.00 | \$4,048,504.98 |
| \$0.00 | \$8,605.54 | \$409.87 | \$16,962.95 | \$2,470.41 | \$2,170.27 | \$0.00 | \$0.00 | \$30,619.04 |
| \$264,552.24 | \$65,628.38 | \$7,626.45 | \$91,061.63 | \$26,558.57 | \$39,459.31 | \$0.00 | \$0.00 | \$494,886.58 |
| \$802,487.78 | \$213,959.08 | \$24,409.49 | \$303,837.20 | \$88,462.05 | \$123,909.06 | \$0.00 | \$0.00 | \$1,557,064.66 |
| \$22,983.81 | \$5,670.57 | \$683.71 | \$7,918.84 | \$2,363.85 | \$3,429.77 | \$0.00 | \$0.00 | \$43,050.55 |
| \$0.00 | \$15.63 | \$0.00 | \$54.98 | \$0.00 | \$0.00 | \$0.00 | \$0.00 | \$70.61 |
| \$0.00 | \$96,353.53 | \$4,410.04 | \$190,131.42 | \$43,561.48 | \$23,446.97 | \$0.00 | \$0.00 | \$357,903.44 |
| \$0.00 | \$4,937.15 | \$273.49 | \$9,700.93 | \$1,542.95 | \$1,233.87 | \$0.00 | \$0.00 | \$17,688.39 |
| \$188,061.52 | \$50,217.99 | \$5,708.66 | \$71,153.62 | \$20,689.03 | \$28,978.72 | \$0.00 | \$0.00 | \$364,809.54 |
| \$0.00 | \$8,192.40 | \$493.62 | \$16,381.04 | \$5,321.44 | \$1,827.66 | \$0.00 | \$0.00 | \$32,216.16 |
| \$7,023,343.68 | \$1,039,587.18 | \$147,520.50 | \$1,607,218.91 | \$525,228.77 | \$811,052.37 | \$0.00 | \$0.00 | \$11,153,951.41 |
| \$1,687.00 | \$0.00 | \$147.70 | \$4,234.86 | \$1,808.86 | \$5,720.04 | \$0.00 | \$0.00 | \$13,598.46 |
| | \$121,296.32 \$108,455.90 \$62,284.29 \$224,239.31 \$89,831.46 \$17,022.92 \$71,828.77 \$292,400.49 \$58,670.65 \$13,541,141.11 \$2,271,576.08 \$3,473,682.25 \$0.00 \$264,552.24 \$802,487.78 \$22,983.81 \$0.00 \$0.00 \$188,061.52 \$0.00 | \$121,296.32 \$24,742.82 \$108,455.90 \$0.00 \$62,284.29 \$0.00 \$224,239.31 \$0.00 \$89,831.46 \$30,542.79 \$17,022.92 \$3,454.71 \$71,828.77 \$16,680.73 \$292,400.49 \$61,216.09 \$58,670.65 \$55,341.11 \$13,541,141.11 \$3,729,255.82 \$2,271,576.08 \$547,322.70 \$3,473,682.25 \$38,684.21 \$0.00 \$8,605.54 \$264,552.24 \$65,628.38 \$802,487.78 \$213,959.08 \$22,983.81 \$5,670.57 \$0.00 \$15.63 \$0.00 \$96,353.53 \$0.00 \$4,937.15 \$188,061.52 \$50,217.99 \$0.00 \$8,192.40 | \$121,296.32 \$24,742.82 \$0.00 \$108,455.90 \$0.00 \$0.00 \$62,284.29 \$0.00 \$0.00 \$224,239.31 \$0.00 \$0.00 \$89,831.46 \$30,542.79 \$0.00 \$17,022.92 \$3,454.71 \$12,508.80 \$71,828.77 \$16,680.73 \$0.00 \$292,400.49 \$61,216.09 \$0.00 \$58,670.65 \$55,341.11 \$203,513.66 \$13,541,141.11 \$3,729,255.82 \$402,441.61 \$2,271,576.08 \$547,322.70 \$60,592.43 \$3,473,682.25 \$38,684.21 \$42,912.74 \$0.00 \$8,605.54 \$409.87 \$264,552.24 \$65,628.38 \$7,626.45 \$802,487.78 \$213,959.08 \$24,409.49 \$22,983.81 \$5,670.57 \$683.71 \$0.00 \$15.63 \$0.00 \$0.00 \$96,353.53 \$4,410.04 \$0.00 \$4,937.15 \$273.49 \$188,061.52 \$50,217.99 \$5,708.66 \$0.00 \$8,192.40 \$493.62 | \$121,296.32 \$24,742.82 \$0.00 \$35,681.69 \$108,455.90 \$0.00 \$0 | \$121,296.32 \$24,742.82 \$0.00 \$35,681.69 \$9,312.62 \$108,455.90 \$0.00 \$0.00 \$0.00 \$0.00 \$46,159.18 \$62,284.29 \$0.00 \$0.00 \$0.00 \$0.00 \$39,855.32 \$224,239.31 \$0.00 \$0.00 \$44,291.55 \$0.00 \$17,022.92 \$3,454.71 \$12,508.80 \$4,795.48 \$0.00 \$71,828.77 \$16,680.73 \$0.00 \$85,353.30 \$2,900.90 \$58,670.65 \$55,341.11 \$203,513.66 \$232,602.46 \$444,347.96 \$13,541,141.11 \$3,729,255.82 \$402,441.61 \$4,548,803.80 \$1,431,502.69 \$2,271,576.08 \$547,322.70 \$60,592.43 \$787,140.68 \$219,541.62 \$3,473,682.25 \$38,684.21 \$42,912.74 \$112,875.62 \$114,717.37 \$0.00 \$8,605.54 \$409.87 \$16,962.95 \$2,470.41 \$264,552.24 \$65,628.38 \$7,626.45 \$91,061.63 \$26,558.57 \$802,487.78 \$213,959.08 \$24,409.49 \$303,837.20 \$88,462.05 \$22,983.81 \$5,670.57 \$683.71 \$7,918.84 \$2,363.85 \$0.00 \$4,937.15 \$273.49 \$9,700.93 \$1,542.95 \$188,061.52 \$50,217.99 \$5,708.66 \$71,153.62 \$20,689.03 \$0.00 \$8,192.40 \$493.62 \$16,381.04 \$5,321.44 \$7,023,343.68 \$1,039,587.18 \$147,520.50 \$1,607,218.91 \$525,228.77 | \$121,296.32 \$24,742.82 \$0.00 \$35,681.69 \$9,312.62 \$0.00 \$108,455.90 \$0.00 \$0.00 \$0.00 \$0.00 \$46,159.18 \$0.00 \$62,284.29 \$0.00 \$0.00 \$0.00 \$39,855.32 \$0.00 \$224,239.31 \$0.00 \$0.00 \$0.00 \$150,767.31 \$0.00 \$89,831.46 \$30,542.79 \$0.00 \$44,291.55 \$0.00 \$32,885.18 \$17,022.92 \$3,454.71 \$12,508.80 \$4.795.48 \$0.00 \$0.00 \$71,828.77 \$16,680.73 \$0.00 \$21,337.80 \$3,532.38 \$0.00 \$71,828.77 \$16,680.73 \$0.00 \$85,353.30 \$2,900.90 \$0.00 \$58,670.65 \$55,341.11 \$203,513.66 \$232,602.46 \$444,347.96 \$264,024.63 \$13,541,141.11 \$3,729,255.82 \$402,441.61 \$4,548,803.80 \$1,431,502.69 \$2,041,894.05 \$2,271,576.08 \$547,322.70 \$60,592.43 \$787,140.68 \$219,541.62 \$320,963.95 \$3,473,682.25 \$38,684.21 \$42,912.74 \$112,875.62 \$114,717.37 \$265,632.79 \$0.00 \$8,605.54 \$409.87 \$16,962.95 \$2,470.41 \$2,170.27 \$264,552.24 \$65,628.38 \$7,626.45 \$91,061.63 \$26,558.57 \$39,459.31 \$802,487.78 \$213,959.08 \$24,409.49 \$303,837.20 \$88,462.05 \$123,909.06 \$22,983.81 \$5,670.57 \$683.71 \$7,918.84 \$2,363.85 \$3,429.77 \$0.00 \$15.63 \$0.00 \$54.98 \$0.00 \$0.00 \$0.00 \$4,937.15 \$273.49 \$9,700.93 \$1,542.95 \$1,233.87 \$188,061.52 \$50,217.99 \$5,708.66 \$71,153.62 \$20,689.03 \$28,978.72 \$0.00 \$8,192.40 \$493.62 \$16,381.04 \$5,521.44 \$1,827.66 \$7,023,343.68 \$1,039,587.18 \$147,520.50 \$1,607,218.91 \$525,228.77 \$811,052.37 | \$121,296.32 \$24,742.82 \$0.00 \$35,681.69 \$9,312.62 \$0.00 \$0.00 \$108,455.90 \$0.00 \$0.00 \$0.00 \$46,159.18 \$0.00 \$0.00 \$62,284.29 \$0.00 \$0.00 \$0.00 \$39,855.32 \$0.00 \$0.00 \$224,239.31 \$0.00 \$0.00 \$44,291.55 \$0.00 \$39,855.32 \$0.00 \$0.00 \$88,831.46 \$30,542.79 \$0.00 \$44,291.55 \$0.00 \$32,885.18 \$0.00 \$17,022.92 \$3,454.71 \$12,508.80 \$4,795.48 \$0.00 \$ | \$121,296.32 \$24,742.82 \$0.00 \$36,681.69 \$9,312.62 \$0.00 \$0.00 \$0.00 \$0.00 \$10.00 \$0. |

Div - 32 Red Clay Consolidated School District

| Acco | unt & Title | State Division Funding | Div III Equalization | Other State | Current Expense Local | Other Local | Federal | Fund 300 | Fund 450 | Total |
|-------|------------------------------|---------------------------|-------------------------|--------------|--------------------------|--------------|--------------|-------------|----------|----------------|
| 55000 | Other Professional Service | \$23,105.34 | \$0.00 | \$16,449.82 | \$289,158.79 | \$3,726.20 | \$187,247.70 | \$1,660.80 | \$0.00 | \$521,348.65 |
| 55010 | Medical Services | \$261.48 | \$0.00 | \$6,998.00 | \$19,765.62 | \$130,920.00 | \$46,501.28 | \$0.00 | \$0.00 | \$204,446.38 |
| 55020 | Legal Services | \$1,600.00 | \$0.00 | \$0.00 | \$141,380.01 | \$0.00 | \$0.00 | \$0.00 | \$0.00 | \$142,980.01 |
| 55051 | Consultants | \$0.00 | \$0.00 | \$8,000.00 | \$2,911.74 | \$0.00 | \$58,000.00 | \$0.00 | \$0.00 | \$68,911.74 |
| 55061 | Temporary Employment Service | \$0.00 | \$0.00 | \$0.00 | \$42,910.85 | \$55.39 | \$0.00 | \$0.00 | \$0.00 | \$42,966.24 |
| 55073 | Computer Services | \$0.00 | \$0.00 | \$1,515.30 | \$0.00 | \$0.00 | \$0.00 | \$0.00 | \$0.00 | \$1,515.30 |
| 55074 | Environmental Services | \$2,186.80 | \$0.00 | \$0.00 | \$168.20 | \$0.00 | \$0.00 | \$0.00 | \$0.00 | \$2,355.00 |
| 55090 | Honorariums | \$0.00 | \$0.00 | \$0.00 | \$3,242.30 | \$0.00 | \$0.00 | \$0.00 | \$0.00 | \$3,242.30 |
| 55101 | Postage | \$5,422.59 | \$0.00 | \$313.18 | \$22,799.61 | \$440.00 | \$0.00 | \$0.00 | \$0.00 | \$28,975.38 |
| 55103 | Freight | \$0.00 | \$0.00 | \$0.00 | \$0.00 | \$0.00 | \$9.90 | \$0.00 | \$0.00 | \$9.90 |
| 55125 | Telecommunication | \$63,845.73 | \$0.00 | \$962.50 | \$58,334.47 | \$994.77 | \$410.21 | \$0.00 | \$0.00 | \$124,547.68 |
| 55200 | Public Utilities | \$0.00 | \$0.00 | \$0.00 | \$126,577.93 | \$0.00 | \$0.00 | \$0.00 | \$0.00 | \$126,577.93 |
| 55203 | Energy | \$26,088.19 | \$0.00 | \$0.00 | \$768,609.67 | \$0.00 | \$0.00 | \$0.00 | \$0.00 | \$794,697.86 |
| 55314 | Clothing & Incidentals | \$0.00 | \$0.00 | \$0.00 | \$210.53 | \$0.00 | \$0.00 | \$0.00 | \$0.00 | \$210.53 |
| 55371 | Tuition Reimbursements | \$0.00 | \$0.00 | \$1,290.00 | \$6,673.00 | \$0.00 | \$0.00 | \$0.00 | \$0.00 | \$7,963.00 |
| 55373 | Tuition Out/St Or Private | \$0.00 | \$0.00 | \$12,852.84 | \$0.00 | \$5,508.36 | \$0.00 | \$0.00 | \$0.00 | \$18,361.20 |
| 55400 | Equipment Rental | \$68,755.00 | \$0.00 | \$887,546.72 | \$52,495.61 | \$6,079.46 | \$10,041.88 | \$0.00 | \$0.00 | \$1,024,918.67 |
| 55402 | Buildings - Office Space | \$182,094.30 | \$0.00 | \$0.00 | \$8,773.50 | \$0.00 | \$0.00 | \$0.00 | \$0.00 | \$190,867.80 |
| 55434 | Fleet Rental | \$0.00 | \$0.00 | \$150.00 | \$750.00 | \$0.00 | \$0.00 | \$0.00 | \$0.00 | \$900.00 |
| 55440 | Other Rental | \$107.08 | \$0.00 | \$127.58 | \$16,622.65 | \$2,114.09 | \$0.00 | \$3,171.19 | \$0.00 | \$22,142.59 |
| 55452 | Insurance | \$28,121.00 | \$0.00 | \$0.00 | \$154,430.10 | \$0.00 | \$0.00 | \$0.00 | \$0.00 | \$182,551.10 |
| 55500 | Building/Grounds Repair | \$175,875.77 | \$0.00 | \$0.00 | \$270,529.51 | \$78,606.33 | \$0.00 | \$66,772.26 | \$0.00 | \$591,783.87 |
| 55506 | Custodial Svc Ofc/Bldg/Grd | \$0.00 | \$0.00 | \$0.00 | \$476.43 | \$0.00 | \$0.00 | \$0.00 | \$0.00 | \$476.43 |
| 55507 | Maintenance | \$22,202.00 | \$0.00 | \$0.00 | \$2,462.70 | \$0.00 | \$0.00 | \$0.00 | \$0.00 | \$24,664.70 |
| 55510 | Equipment Repair | \$96,592.95 | \$0.00 | \$2,839.08 | \$42,562.38 | \$52,999.29 | \$0.00 | \$0.00 | \$0.00 | \$194,993.70 |
| 55600 | Printing & Binding | \$0.00 | \$0.00 | \$0.00 | \$22,498.11 | \$0.00 | \$464.56 | \$0.00 | \$0.00 | \$22,962.67 |

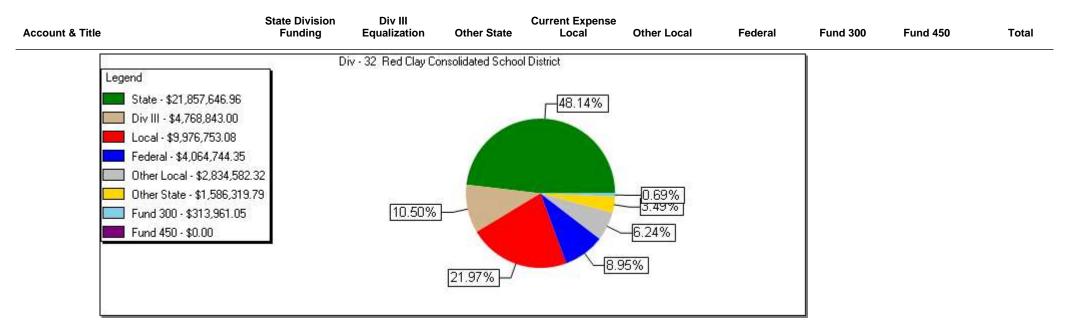
Div - 32 Red Clay Consolidated School District

| Account & Title | State Division Funding | Div III Equalization | Other State | Current Expense Local | Other Local | Federal | Fund 300 | Fund 450 | Total |
|---------------------------------------|---------------------------|-------------------------|--------------|--------------------------|--------------|--------------|-------------|------------|----------------|
| 55610 Advertising | \$562.41 | \$0.00 | \$0.00 | \$1,754.85 | \$11,092.10 | \$0.00 | \$0.00 | \$0.00 | \$13,409.36 |
| 55631 Assoc Dues And Conf Fees | \$1,422.80 | \$0.00 | \$286.20 | \$23,426.96 | \$35.00 | \$9,974.99 | \$0.00 | \$0.00 | \$35,145.95 |
| 55633 Permit/Certs/Trans/MisFee/Lics | \$83.18 | \$0.00 | \$0.00 | \$256.59 | \$0.00 | \$0.00 | \$0.00 | \$0.00 | \$339.77 |
| 55641 Food Service | \$0.00 | \$0.00 | \$0.00 | \$1,399.35 | \$338,784.48 | \$248.40 | \$0.00 | \$0.00 | \$340,432.23 |
| 55645 Late Chg-Al Otr/Int-Sv Chg | \$0.00 | \$0.00 | \$0.00 | \$23.83 | \$0.00 | \$0.00 | \$0.00 | \$0.00 | \$23.83 |
| 55647 Student Body Activity | \$0.00 | \$0.00 | \$0.00 | \$1,400.00 | \$414.00 | \$975.00 | \$0.00 | \$0.00 | \$2,789.00 |
| 55658 Reimburse Non State Emp Travel | \$0.00 | \$0.00 | \$0.00 | \$0.00 | \$0.00 | \$6,614.13 | \$0.00 | \$0.00 | \$6,614.13 |
| 55667 Training | \$0.00 | \$0.00 | \$0.00 | \$578.00 | \$92.98 | \$120,000.00 | \$0.00 | \$0.00 | \$120,670.98 |
| 55668 Non-State Employee Training | \$0.00 | \$0.00 | \$535.07 | \$0.00 | \$0.00 | \$0.00 | \$0.00 | \$0.00 | \$535.07 |
| 55692 Sanitary Services | \$18,579.63 | \$0.00 | \$0.00 | \$215.26 | \$0.00 | \$0.00 | \$0.00 | \$0.00 | \$18,794.89 |
| 55714 Moving Costs/Business | \$0.00 | \$0.00 | \$0.00 | \$500.00 | \$0.00 | \$0.00 | \$0.00 | \$0.00 | \$500.00 |
| Purchased Services | \$718,593.25 | \$0.00 | \$940,013.99 | \$2,088,133.41 | \$633,671.31 | \$446,208.09 | \$71,604.25 | \$0.00 | \$4,898,224.30 |
| 56000 Office Supplies | \$19,661.66 | \$0.00 | \$34,207.01 | \$241,248.05 | \$11,798.88 | \$309,872.56 | \$0.00 | \$0.00 | \$616,788.16 |
| 56010 Administrative Supplies | \$0.00 | \$0.00 | \$0.00 | \$16.99 | \$0.00 | \$0.00 | \$0.00 | \$0.00 | \$16.99 |
| 56011 Promotional Supplies | \$2,014.00 | \$0.00 | \$191.00 | \$8,312.27 | \$0.00 | \$0.00 | \$0.00 | \$0.00 | \$10,517.27 |
| 56070 Institutional Supplies | \$0.00 | \$0.00 | \$0.00 | \$0.00 | \$20,777.40 | \$0.00 | \$0.00 | \$0.00 | \$20,777.40 |
| 56110 Operating Supplies | \$15,660.80 | \$0.00 | \$7,105.96 | \$10,492.42 | \$0.00 | \$0.00 | \$0.00 | \$0.00 | \$33,259.18 |
| 56111 Food | \$165.00 | \$0.00 | \$4,537.93 | \$9,405.39 | \$2,589.14 | \$1,136.44 | \$0.00 | \$0.00 | \$17,833.90 |
| 56128 Medical Supplies | \$5,686.34 | \$0.00 | \$0.00 | \$6,910.17 | \$0.00 | \$0.00 | \$0.00 | \$0.00 | \$12,596.51 |
| 56141 Custodial Supplies | \$4,056.14 | \$0.00 | \$0.00 | \$98,008.64 | \$5,509.50 | \$0.00 | \$0.00 | \$0.00 | \$107,574.28 |
| 56145 Computer Supplies | \$96,419.99 | \$0.00 | \$6,538.00 | \$354,251.97 | \$8,240.18 | \$311,684.12 | \$0.00 | \$0.00 | \$777,134.26 |
| 56150 Instructional Supplies | \$260,160.25 | \$0.00 | \$21,136.99 | \$373,287.54 | \$24,049.23 | \$133,888.82 | \$0.00 | \$0.00 | \$812,522.83 |
| 56157 Books And Publications | \$37,381.57 | \$0.00 | \$20,131.93 | \$259,155.58 | \$0.00 | \$9,007.90 | \$0.00 | \$0.00 | \$325,676.98 |
| 56162 Safety Equipment | \$20,840.00 | \$0.00 | \$0.00 | \$66,579.15 | \$988.00 | \$0.00 | \$0.00 | \$0.00 | \$88,407.15 |
| 56183 Fuel(Gas, Diesel, Aviation Etc) | \$0.00 | \$0.00 | \$239.24 | \$21,639.92 | \$0.00 | \$0.00 | \$0.00 | \$0.00 | \$21,879.16 |
| 56200 Transportation Material | \$0.00 | \$0.00 | \$0.00 | \$106.93 | \$0.00 | \$0.00 | \$0.00 | \$0.00 | \$106.93 |
| | | | | | | | | Data Sanii | no Contor |

Div - 32 Red Clay Consolidated School District

| Account & Title | State Division Funding | Div III Equalization | Other State | Current Expense Local | Other Local | Federal | Fund 300 | Fund 450 | Total |
|-------------------------------------|---------------------------|-------------------------|----------------|--------------------------|----------------|----------------|--------------|----------|-----------------|
| 56210 Vehicle Materials | \$48,161.13 | \$0.00 | \$2,255.63 | \$49,557.21 | \$0.00 | \$0.00 | \$0.00 | \$0.00 | \$99,973.97 |
| 56211 Equipment Supp & Maint Mat | \$1,996.00 | \$0.00 | \$0.00 | \$330.11 | \$0.00 | \$0.00 | \$0.00 | \$0.00 | \$2,326.11 |
| 56220 Building Materials | \$50,052.20 | \$0.00 | \$0.00 | \$95,007.01 | \$1,770.00 | \$0.00 | \$0.00 | \$0.00 | \$146,829.21 |
| 56950 Institutional Equipment (Exp) | \$0.00 | \$0.00 | \$0.00 | \$602.40 | \$0.00 | \$0.00 | \$0.00 | \$0.00 | \$602.40 |
| 56960 Athletic Supplies | \$10,651.84 | \$0.00 | \$0.00 | \$78,882.16 | \$0.00 | \$0.00 | \$0.00 | \$0.00 | \$89,534.00 |
| Supplies and Materials | \$572,906.92 | \$0.00 | \$96,343.69 | \$1,673,793.91 | \$75,722.33 | \$765,589.84 | \$0.00 | \$0.00 | \$3,184,356.69 |
| 57002 Instructional Equipment | \$0.00 | \$0.00 | \$0.00 | \$24,966.78 | \$0.00 | \$0.00 | \$0.00 | \$0.00 | \$24,966.78 |
| 57004 Athletic Equipment | \$0.00 | \$0.00 | \$0.00 | \$44.95 | \$0.00 | \$0.00 | \$0.00 | \$0.00 | \$44.95 |
| 57010 Office Equipment | \$0.00 | \$0.00 | \$0.00 | \$1,026.32 | \$0.00 | \$0.00 | \$0.00 | \$0.00 | \$1,026.32 |
| 57030 Environmental Equipment | \$1,662.00 | \$0.00 | \$0.00 | \$0.00 | \$0.00 | \$0.00 | \$0.00 | \$0.00 | \$1,662.00 |
| 57040 Multimedia Equipment | \$0.00 | \$0.00 | \$0.00 | \$8,124.00 | \$0.00 | \$0.00 | \$0.00 | \$0.00 | \$8,124.00 |
| 57110 Transportation Equipment | \$0.00 | \$0.00 | \$0.00 | \$22,508.00 | \$0.00 | \$0.00 | \$0.00 | \$0.00 | \$22,508.00 |
| 57411 Communication Equipment | \$0.00 | \$0.00 | \$0.00 | \$2,133.00 | \$0.00 | \$0.00 | \$0.00 | \$0.00 | \$2,133.00 |
| 58300 Building Improvement | \$0.00 | \$0.00 | \$0.00 | \$0.00 | \$168,457.22 | \$0.00 | \$242,356.80 | \$0.00 | \$410,814.02 |
| Capital Outlay | \$1,662.00 | \$0.00 | \$0.00 | \$58,803.05 | \$168,457.22 | \$0.00 | \$242,356.80 | \$0.00 | \$471,279.07 |
| GRAND TOTALS | \$21,857,646.96 | \$4,768,843.00 | \$1,586,319.79 | \$9,976,753.08 | \$2,834,582.32 | \$4,064,744.35 | \$313,961.05 | \$0.00 | \$45,402,850.55 |

Div - 32 Red Clay Consolidated School District



Page: 7

Div - 54 Meadowood School

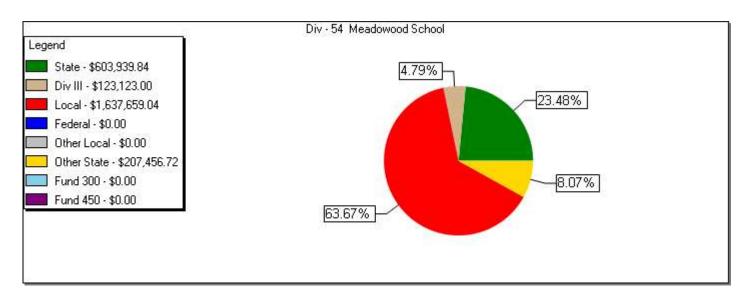
| \$2,790.47 |
|----------------|
| \$10,120.06 |
| \$473,258.54 |
| \$8,729.14 |
| \$321,489.70 |
| \$14,498.46 |
| \$29,678.83 |
| \$41,737.49 |
| \$12,773.22 |
| \$643,529.33 |
| \$1,558,605.24 |
| \$245,467.75 |
| \$285,002.82 |
| \$995.37 |
| \$29,577.07 |
| \$94,546.63 |
| \$2,608.52 |
| \$25,571.76 |
| \$590.34 |
| \$22,111.95 |
| \$2,011.13 |
| \$708,483.34 |
| \$3,175.80 |
| \$889.36 |
| \$139,796.49 |
| n vi |

Div - 54 Meadowood School

| Accoun | it & Title | State Division Funding | Div III Equalization | Other State | Current Expense Local | Other Local | Federal | Fund 300 | Fund 450 | Total |
|----------|--------------------------------|---------------------------|-------------------------|-------------|--------------------------|-------------|---------|----------|----------|--------------|
| 55061 T | Temporary Employment Service | \$0.00 | \$0.00 | \$0.00 | \$691.47 | \$0.00 | \$0.00 | \$0.00 | \$0.00 | \$691.47 |
| 55073 | Computer Services | \$0.00 | \$0.00 | \$838.82 | \$0.00 | \$0.00 | \$0.00 | \$0.00 | \$0.00 | \$838.82 |
| 55101 F | Postage | \$0.00 | \$0.00 | \$0.00 | \$101.00 | \$0.00 | \$0.00 | \$0.00 | \$0.00 | \$101.00 |
| 55125 T | Telecommunication | \$174.00 | \$0.00 | \$437.50 | \$35.00 | \$0.00 | \$0.00 | \$0.00 | \$0.00 | \$646.50 |
| 55200 F | Public Utilities | \$0.00 | \$0.00 | \$0.00 | \$4,925.13 | \$0.00 | \$0.00 | \$0.00 | \$0.00 | \$4,925.13 |
| 55203 E | Energy | \$15,538.15 | \$0.00 | \$0.00 | \$3,467.61 | \$0.00 | \$0.00 | \$0.00 | \$0.00 | \$19,005.76 |
| 55314 | Clothing & Incidentals | \$0.00 | \$0.00 | \$0.00 | \$30.54 | \$0.00 | \$0.00 | \$0.00 | \$0.00 | \$30.54 |
| 55400 E | Equipment Rental | \$0.00 | \$0.00 | \$253.66 | \$67.68 | \$0.00 | \$0.00 | \$0.00 | \$0.00 | \$321.34 |
| 55402 E | Buildings - Office Space | \$0.00 | \$0.00 | \$3,824.00 | \$2,540.00 | \$0.00 | \$0.00 | \$0.00 | \$0.00 | \$6,364.00 |
| 55440 C | Other Rental | \$0.00 | \$0.00 | \$57.74 | \$29.12 | \$0.00 | \$0.00 | \$0.00 | \$0.00 | \$86.86 |
| 55452 li | nsurance | \$0.00 | \$0.00 | \$0.00 | \$11,246.84 | \$0.00 | \$0.00 | \$0.00 | \$0.00 | \$11,246.84 |
| 55510 E | Equipment Repair | \$0.00 | \$0.00 | \$1,068.24 | \$11,832.87 | \$0.00 | \$0.00 | \$0.00 | \$0.00 | \$12,901.11 |
| 55641 F | Food Service | \$0.00 | \$0.00 | \$0.00 | \$8,965.81 | \$0.00 | \$0.00 | \$0.00 | \$0.00 | \$8,965.81 |
| 55658 F | Reimburse Non State Emp Travel | \$0.00 | \$0.00 | \$0.00 | \$2,621.41 | \$0.00 | \$0.00 | \$0.00 | \$0.00 | \$2,621.41 |
| 55692 | Sanitary Services | \$0.00 | \$0.00 | \$0.00 | \$333.61 | \$0.00 | \$0.00 | \$0.00 | \$0.00 | \$333.61 |
| Purchase | d Services | \$15,923.29 | \$0.00 | \$6,479.96 | \$190,538.60 | \$0.00 | \$0.00 | \$0.00 | \$0.00 | \$212,941.85 |
| 56000 C | Office Supplies | \$2,468.40 | \$0.00 | \$387.53 | \$33,009.49 | \$0.00 | \$0.00 | \$0.00 | \$0.00 | \$35,865.42 |
| 56111 F | Food | \$0.00 | \$0.00 | \$0.00 | \$718.36 | \$0.00 | \$0.00 | \$0.00 | \$0.00 | \$718.36 |
| 56128 N | Medical Supplies | \$1,154.86 | \$0.00 | \$0.00 | \$0.00 | \$0.00 | \$0.00 | \$0.00 | \$0.00 | \$1,154.86 |
| 56145 C | Computer Supplies | \$0.00 | \$0.00 | \$930.00 | \$451.15 | \$0.00 | \$0.00 | \$0.00 | \$0.00 | \$1,381.15 |
| 56150 li | nstructional Supplies | \$1,294.31 | \$0.00 | \$6,715.20 | \$22,459.66 | \$0.00 | \$0.00 | \$0.00 | \$0.00 | \$30,469.17 |
| 56183 F | Fuel(Gas,Diesel,Aviation Etc) | \$0.00 | \$0.00 | \$0.00 | \$5,697.91 | \$0.00 | \$0.00 | \$0.00 | \$0.00 | \$5,697.91 |
| 56200 T | Transportation Material | \$0.00 | \$0.00 | \$0.00 | \$59.20 | \$0.00 | \$0.00 | \$0.00 | \$0.00 | \$59.20 |
| 56210 \ | Vehicle Materials | \$627.93 | \$0.00 | \$1,494.93 | \$9,032.70 | \$0.00 | \$0.00 | \$0.00 | \$0.00 | \$11,155.56 |
| 56960 A | Athletic Supplies | \$267.18 | \$0.00 | \$0.00 | \$0.00 | \$0.00 | \$0.00 | \$0.00 | \$0.00 | \$267.18 |

Div - 54 Meadowood School

| Account & Title | State Division Funding | Div III Equalization | Other State | Current Expense Local | Other Local | Federal | Fund 300 | Fund 450 | Total |
|------------------------|---------------------------|-------------------------|--------------|--------------------------|-------------|---------|----------|----------|----------------|
| Supplies and Materials | \$5,812.68 | \$0.00 | \$9,527.66 | \$71,428.47 | \$0.00 | \$0.00 | \$0.00 | \$0.00 | \$86,768.81 |
| 57010 Office Equipment | \$271.96 | \$0.00 | \$0.00 | \$5,107.40 | \$0.00 | \$0.00 | \$0.00 | \$0.00 | \$5,379.36 |
| Capital Outlay | \$271.96 | \$0.00 | \$0.00 | \$5,107.40 | \$0.00 | \$0.00 | \$0.00 | \$0.00 | \$5,379.36 |
| GRAND TOTALS | \$603,939.84 | \$123,123.00 | \$207,456.72 | \$1,637,659.04 | \$0.00 | \$0.00 | \$0.00 | \$0.00 | \$2,572,178.60 |



Div - 58 Intensive Learning Center-Red Clay

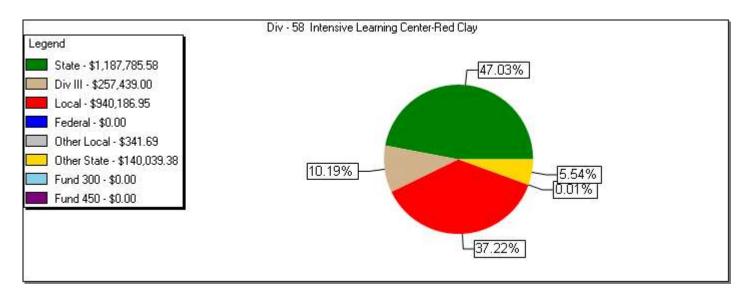
| Accou | unt & Title | State Division Funding | Div III Equalization | Other State | Current Expense Local | Other Local | Federal | Fund 300 | Fund 450 | Total |
|----------|--------------------------------|---------------------------|-------------------------|-------------|--------------------------|-------------|---------|----------|------------|----------------|
| 51009 | Termination Sals-Sick Leave | \$19,597.33 | \$8,925.92 | \$2,176.39 | \$0.00 | \$0.00 | \$0.00 | \$0.00 | \$0.00 | \$30,699.64 |
| 51100 | Teachers | \$293,517.62 | \$172,686.88 | \$0.00 | \$417,265.05 | \$0.00 | \$0.00 | \$0.00 | \$0.00 | \$883,469.55 |
| 51101 | Substitute Teachers | \$0.00 | \$0.00 | \$0.00 | \$100.00 | \$0.00 | \$0.00 | \$0.00 | \$0.00 | \$100.00 |
| 51104 | Paraprofessionals | \$247,515.12 | \$18,665.21 | \$0.00 | \$69,003.68 | \$0.00 | \$0.00 | \$0.00 | \$0.00 | \$335,184.01 |
| 51110 | E.P.E.R. Extra-Curricular | \$0.00 | \$27.00 | \$0.00 | \$0.00 | \$0.00 | \$0.00 | \$0.00 | \$0.00 | \$27.00 |
| 51111 | E.P.E.R. Miscellaneous | \$0.00 | \$1,934.97 | \$0.00 | \$7,280.76 | \$270.00 | \$0.00 | \$0.00 | \$0.00 | \$9,485.73 |
| 51165 | Principals Salaries - Confdtl | \$32,313.33 | \$3,960.86 | \$0.00 | \$24,379.35 | \$0.00 | \$0.00 | \$0.00 | \$0.00 | \$60,653.54 |
| 51166 | Assistant Principals | \$14,888.04 | \$0.00 | \$0.00 | \$9,851.34 | \$0.00 | \$0.00 | \$0.00 | \$0.00 | \$24,739.38 |
| 51176 | Custodians | \$35,673.81 | \$3,672.42 | \$0.00 | \$19,919.65 | \$0.00 | \$0.00 | \$0.00 | \$0.00 | \$59,265.88 |
| 51195 | Clerks | \$29,103.74 | \$1,616.39 | \$0.00 | \$9,530.37 | \$0.00 | \$0.00 | \$0.00 | \$0.00 | \$40,250.50 |
| 51196 | General Salaries - Unit Exempt | \$13,183.28 | \$2,355.07 | \$81,717.49 | \$4,212.88 | \$0.00 | \$0.00 | \$0.00 | \$0.00 | \$101,468.72 |
| Salaries | S | \$685,792.27 | \$213,844.72 | \$83,893.88 | \$561,543.08 | \$270.00 | \$0.00 | \$0.00 | \$0.00 | \$1,545,343.95 |
| 52001 | Pensions/Employer'S Share | \$114,585.76 | \$16,810.95 | \$13,789.01 | \$109,575.53 | \$46.44 | \$0.00 | \$0.00 | \$0.00 | \$254,807.69 |
| 52002 | Health Ins/Employers' Sh | \$231,708.88 | \$9,593.78 | \$24,698.55 | \$53,261.89 | \$0.00 | \$0.00 | \$0.00 | \$0.00 | \$319,263.10 |
| 52004 | Group Life Insurance | \$0.00 | \$324.12 | \$89.88 | \$1,458.18 | \$0.00 | \$0.00 | \$0.00 | \$0.00 | \$1,872.18 |
| 52005 | Workmen'S Compensation | \$13,422.96 | \$2,030.08 | \$1,573.74 | \$12,664.50 | \$5.40 | \$0.00 | \$0.00 | \$0.00 | \$29,696.68 |
| 52006 | Emplyr Sh/Social Security | \$40,223.38 | \$6,757.34 | \$5,042.63 | \$41,722.00 | \$15.71 | \$0.00 | \$0.00 | \$0.00 | \$93,761.06 |
| 52009 | Unemployment Ins Benefits | \$1,164.05 | \$172.29 | \$139.83 | \$1,102.81 | \$0.46 | \$0.00 | \$0.00 | \$0.00 | \$2,579.44 |
| 52011 | Dental Plan | \$0.00 | \$5,591.72 | \$3,430.14 | \$20,296.37 | \$0.00 | \$0.00 | \$0.00 | \$0.00 | \$29,318.23 |
| 52015 | Disability Insurance | \$0.00 | \$252.34 | \$39.63 | \$1,023.99 | \$0.00 | \$0.00 | \$0.00 | \$0.00 | \$1,315.96 |
| 52016 | Employer's Share-Medicare | \$9,406.93 | \$1,580.39 | \$1,179.32 | \$9,757.74 | \$3.68 | \$0.00 | \$0.00 | \$0.00 | \$21,928.06 |
| 52019 | Flex Credit Vision | \$0.00 | \$481.27 | \$285.41 | \$1,868.68 | \$0.00 | \$0.00 | \$0.00 | \$0.00 | \$2,635.36 |
| Benefits | - S | \$410,511.96 | \$43,594.28 | \$50,268.14 | \$252,731.69 | \$71.69 | \$0.00 | \$0.00 | \$0.00 | \$757,177.76 |
| 55000 | Other Professional Service | \$0.00 | \$0.00 | \$0.00 | \$364.03 | \$0.00 | \$0.00 | \$0.00 | \$0.00 | \$364.03 |
| 55010 | Medical Services | \$0.00 | \$0.00 | \$0.00 | \$36,141.68 | \$0.00 | \$0.00 | \$0.00 | \$0.00 | \$36,141.68 |
| | | | | | | | | | Data Canin | 0 |

Div - 58 Intensive Learning Center-Red Clay

| Account & Title | State Division Funding | Div III Equalization | Other State | Current Expense Local | Other Local | Federal | Fund 300 | Fund 450 | Total |
|-------------------------------------|---------------------------|-------------------------|-------------|--------------------------|-------------|---------|----------|----------|--------------|
| 55061 Temporary Employment Service | \$0.00 | \$0.00 | \$0.00 | \$2,007.22 | \$0.00 | \$0.00 | \$0.00 | \$0.00 | \$2,007.22 |
| 55073 Computer Services | \$0.00 | \$0.00 | \$351.76 | \$0.00 | \$0.00 | \$0.00 | \$0.00 | \$0.00 | \$351.76 |
| 55125 Telecommunication | \$1,038.58 | \$0.00 | \$350.00 | \$1,374.79 | \$0.00 | \$0.00 | \$0.00 | \$0.00 | \$2,763.37 |
| 55200 Public Utilities | \$0.00 | \$0.00 | \$0.00 | \$2,943.61 | \$0.00 | \$0.00 | \$0.00 | \$0.00 | \$2,943.61 |
| 55203 Energy | \$31,478.06 | \$0.00 | \$0.00 | \$12,549.95 | \$0.00 | \$0.00 | \$0.00 | \$0.00 | \$44,028.01 |
| 55402 Buildings - Office Space | \$0.00 | \$0.00 | \$2,421.00 | \$786.50 | \$0.00 | \$0.00 | \$0.00 | \$0.00 | \$3,207.50 |
| 55440 Other Rental | \$0.00 | \$0.00 | \$148.23 | \$161.78 | \$0.00 | \$0.00 | \$0.00 | \$0.00 | \$310.01 |
| 55452 Insurance | \$0.00 | \$0.00 | \$0.00 | \$11,986.02 | \$0.00 | \$0.00 | \$0.00 | \$0.00 | \$11,986.02 |
| 55510 Equipment Repair | \$0.00 | \$0.00 | \$1,495.10 | \$7,492.85 | \$0.00 | \$0.00 | \$0.00 | \$0.00 | \$8,987.95 |
| 55692 Sanitary Services | \$0.00 | \$0.00 | \$0.00 | \$1,413.21 | \$0.00 | \$0.00 | \$0.00 | \$0.00 | \$1,413.21 |
| Purchased Services | \$32,516.64 | \$0.00 | \$4,766.09 | \$77,221.64 | \$0.00 | \$0.00 | \$0.00 | \$0.00 | \$114,504.37 |
| 56000 Office Supplies | \$12,053.44 | \$0.00 | \$0.00 | \$3,083.04 | \$0.00 | \$0.00 | \$0.00 | \$0.00 | \$15,136.48 |
| 56110 Operating Supplies | \$339.98 | \$0.00 | \$0.00 | \$1,411.80 | \$0.00 | \$0.00 | \$0.00 | \$0.00 | \$1,751.78 |
| 56111 Food | \$0.00 | \$0.00 | \$0.00 | \$963.90 | \$0.00 | \$0.00 | \$0.00 | \$0.00 | \$963.90 |
| Medical Supplies | \$635.66 | \$0.00 | \$0.00 | \$0.00 | \$0.00 | \$0.00 | \$0.00 | \$0.00 | \$635.66 |
| 56141 Custodial Supplies | \$0.00 | \$0.00 | \$0.00 | \$1,279.80 | \$0.00 | \$0.00 | \$0.00 | \$0.00 | \$1,279.80 |
| 56145 Computer Supplies | \$0.00 | \$0.00 | \$390.00 | \$2,185.19 | \$0.00 | \$0.00 | \$0.00 | \$0.00 | \$2,575.19 |
| 56150 Instructional Supplies | \$45,405.94 | \$0.00 | \$169.92 | \$26,127.41 | \$0.00 | \$0.00 | \$0.00 | \$0.00 | \$71,703.27 |
| 66157 Books And Publications | \$297.16 | \$0.00 | \$0.00 | \$1,157.37 | \$0.00 | \$0.00 | \$0.00 | \$0.00 | \$1,454.53 |
| 56183 Fuel(Gas,Diesel,Aviation Etc) | \$0.00 | \$0.00 | \$0.00 | \$2,141.88 | \$0.00 | \$0.00 | \$0.00 | \$0.00 | \$2,141.88 |
| 56200 Transportation Material | \$0.00 | \$0.00 | \$0.00 | \$24.82 | \$0.00 | \$0.00 | \$0.00 | \$0.00 | \$24.82 |
| 56210 Vehicle Materials | \$232.53 | \$0.00 | \$551.35 | \$9,818.33 | \$0.00 | \$0.00 | \$0.00 | \$0.00 | \$10,602.21 |
| 56220 Building Materials | \$0.00 | \$0.00 | \$0.00 | \$497.00 | \$0.00 | \$0.00 | \$0.00 | \$0.00 | \$497.00 |
| Supplies and Materials | \$58,964.71 | \$0.00 | \$1,111.27 | \$48,690.54 | \$0.00 | \$0.00 | \$0.00 | \$0.00 | \$108,766.52 |

Div - 58 Intensive Learning Center-Red Clay

| Account & Title | State Division Funding | Div III Equalization | Other State | Current Expense Local | Other Local | Federal | Fund 300 | Fund 450 | Total |
|-----------------|---------------------------|-------------------------|--------------|--------------------------|-------------|---------|----------|----------|----------------|
| GRAND TOTALS | \$1,187,785.58 | \$257,439.00 | \$140,039.38 | \$940,186.95 | \$341.69 | \$0.00 | \$0.00 | \$0.00 | \$2,525,792.60 |



| Accou | unt & Title | State Division Funding | Div III Equalization | Other State | Current Expense Local | Other Local | Federal | Fund 300 | Fund 450 | Total |
|-------|-------------------------------|---------------------------|-------------------------|-------------|--------------------------|--------------|----------------|----------|----------|-----------------|
| 51001 | Elected Officials' Salary | \$0.00 | \$0.00 | \$0.00 | \$1,664.40 | \$0.00 | \$0.00 | \$0.00 | \$0.00 | \$1,664.40 |
| 51004 | Salaries/Wages-Employees | \$0.00 | \$0.00 | \$2,295.00 | \$208.00 | \$13,000.00 | \$32,664.88 | \$0.00 | \$0.00 | \$48,167.88 |
| 51005 | Overtime Salaries | \$0.00 | \$18,990.57 | \$0.00 | \$49,098.67 | \$34,262.49 | \$0.00 | \$0.00 | \$0.00 | \$102,351.73 |
| 51006 | Shift Differential Salary | \$0.00 | \$3,289.60 | \$0.00 | \$8,875.98 | \$683.95 | \$0.00 | \$0.00 | \$0.00 | \$12,849.53 |
| 51008 | Termination Sals-Vac Leave | \$99,254.34 | \$83,825.22 | \$0.00 | \$0.00 | \$0.00 | \$0.00 | \$0.00 | \$0.00 | \$183,079.56 |
| 51009 | Termination Sals-Sick Leave | \$263,626.60 | \$8,925.92 | \$7,877.40 | \$22,111.01 | \$0.00 | \$0.00 | \$0.00 | \$0.00 | \$302,540.93 |
| 51100 | Teachers | \$9,797,427.58 | \$2,777,898.88 | \$37,666.58 | \$3,512,984.82 | \$494,038.43 | \$1,144,362.55 | \$0.00 | \$0.00 | \$17,764,378.84 |
| 51101 | Substitute Teachers | \$0.00 | \$28,925.05 | \$3,158.25 | \$16,452.66 | \$0.00 | \$65,318.61 | \$0.00 | \$0.00 | \$113,854.57 |
| 51102 | Speech & Hearing Teachers | \$63,327.37 | \$16,798.20 | \$0.00 | \$23,244.48 | \$0.00 | \$0.00 | \$0.00 | \$0.00 | \$103,370.05 |
| 51103 | Driver's Education Teachers | \$90,235.52 | \$24,083.89 | \$0.00 | \$33,428.98 | \$0.00 | \$0.00 | \$0.00 | \$0.00 | \$147,748.39 |
| 51104 | Paraprofessionals | \$437,802.62 | \$39,810.56 | \$0.00 | \$179,060.53 | \$5,803.73 | \$121,294.63 | \$0.00 | \$0.00 | \$783,772.07 |
| 51105 | Reading Specialists | \$0.00 | \$0.00 | \$0.00 | \$0.00 | \$0.00 | \$417.00 | \$0.00 | \$0.00 | \$417.00 |
| 51110 | E.P.E.R. Extra-Curricular | \$0.00 | \$1,407.02 | \$0.00 | \$441.05 | \$0.00 | \$1,600.15 | \$0.00 | \$0.00 | \$3,448.22 |
| 51111 | E.P.E.R. Miscellaneous | \$19,690.00 | \$33,130.70 | \$38,619.96 | \$116,817.95 | \$12,229.50 | \$117,511.08 | \$0.00 | \$0.00 | \$337,999.19 |
| 51130 | Nurses | \$251,424.42 | \$68,960.59 | \$0.00 | \$94,848.32 | \$0.00 | \$0.00 | \$0.00 | \$0.00 | \$415,233.33 |
| 51131 | Psychologists | \$64,284.17 | \$16,297.04 | \$0.00 | \$23,425.17 | \$0.00 | \$3,228.72 | \$0.00 | \$0.00 | \$107,235.10 |
| 51132 | Visiting Teachers | \$35,801.23 | \$10,214.31 | \$0.00 | \$14,153.42 | \$0.00 | \$0.00 | \$0.00 | \$0.00 | \$60,168.96 |
| 51150 | Supervisors | \$124,646.63 | \$40,577.13 | \$0.00 | \$58,140.80 | \$44,411.38 | \$231,887.02 | \$0.00 | \$0.00 | \$499,662.96 |
| 51151 | Specialists & Coordinators | \$71,273.58 | \$24,889.09 | \$53,566.34 | \$73,621.24 | \$47,517.36 | \$26,699.60 | \$0.00 | \$0.00 | \$297,567.21 |
| 51155 | Chief School Officer | \$24,253.36 | \$8,856.53 | \$0.00 | \$11,792.36 | \$0.00 | \$0.00 | \$0.00 | \$0.00 | \$44,902.25 |
| 51156 | Assistant Superintendents | \$39,750.99 | \$18,229.23 | \$0.00 | \$20,551.04 | \$0.00 | \$0.00 | \$0.00 | \$0.00 | \$78,531.26 |
| 51157 | Admin Assistants | \$16,061.73 | \$5,908.99 | \$0.00 | \$7,968.80 | \$0.00 | \$0.00 | \$0.00 | \$0.00 | \$29,939.52 |
| 51165 | Principals Salaries - Confdtl | \$425,720.43 | \$135,707.72 | \$30,363.29 | \$211,895.91 | \$0.00 | \$0.00 | \$0.00 | \$0.00 | \$803,687.35 |
| 51166 | Assistant Principals | \$366,222.73 | \$134,341.68 | \$0.00 | \$207,984.49 | \$0.00 | \$0.00 | \$0.00 | \$0.00 | \$708,548.90 |
| 51167 | Admin Secretaries | \$50,081.34 | \$20,225.20 | \$0.00 | \$26,545.52 | \$0.00 | \$0.00 | \$0.00 | \$0.00 | \$96,852.06 |
| 51175 | Supervisor of Bldg & Grnds | \$2,502.24 | \$2,044.13 | \$0.00 | \$0.00 | \$0.00 | \$0.00 | \$0.00 | \$0.00 | \$4,546.37 |
| | | | | | | | | | | |

| Account & Title | State Division Funding | Div III Equalization | Other State | Current Expense Local | Other Local | Federal | Fund 300 | Fund 450 | Total |
|--------------------------------------|---------------------------|-------------------------|--------------|--------------------------|----------------|----------------|----------|----------|-----------------|
| 51176 Custodians | \$1,204,669.35 | \$310,743.76 | \$2,688.98 | \$442,347.57 | \$82,950.18 | \$0.00 | \$0.00 | \$0.00 | \$2,043,399.84 |
| 51180 Supervisors of Transportation | \$12,302.05 | \$88.14 | \$12,359.74 | \$8,420.52 | \$0.00 | \$0.00 | \$0.00 | \$0.00 | \$33,170.45 |
| 51185 Financial Secretaries | \$121,296.32 | \$24,742.82 | \$0.00 | \$35,681.69 | \$9,312.62 | \$0.00 | \$0.00 | \$0.00 | \$191,033.45 |
| 51187 Food Service Managers | \$108,455.90 | \$0.00 | \$0.00 | \$0.00 | \$46,159.18 | \$0.00 | \$0.00 | \$0.00 | \$154,615.08 |
| 51188 Food Service Cooks | \$62,284.29 | \$0.00 | \$0.00 | \$0.00 | \$39,855.32 | \$0.00 | \$0.00 | \$0.00 | \$102,139.61 |
| 51190 Food Service General Workers | \$224,239.31 | \$0.00 | \$0.00 | \$0.00 | \$150,767.31 | \$0.00 | \$0.00 | \$0.00 | \$375,006.62 |
| 51192 Directors | \$89,831.46 | \$30,542.79 | \$0.00 | \$44,291.55 | \$0.00 | \$32,885.18 | \$0.00 | \$0.00 | \$197,550.98 |
| 51193 Senior Secretaries | \$17,022.92 | \$3,454.71 | \$12,508.80 | \$4,795.48 | \$0.00 | \$0.00 | \$0.00 | \$0.00 | \$37,781.91 |
| 51194 Secretaries | \$71,828.77 | \$16,680.73 | \$0.00 | \$21,337.80 | \$3,532.38 | \$0.00 | \$0.00 | \$0.00 | \$113,379.68 |
| 51195 Clerks | \$330,015.61 | \$63,437.86 | \$0.00 | \$98,540.13 | \$2,900.90 | \$0.00 | \$0.00 | \$0.00 | \$494,894.50 |
| 51196 General Salaries - Unit Exempt | \$84,891.99 | \$61,935.65 | \$398,614.78 | \$749,683.51 | \$444,347.96 | \$264,024.63 | \$0.00 | \$0.00 | \$2,003,498.52 |
| Salaries | \$14,570,224.85 | \$4,034,963.71 | \$599,719.12 | \$6,120,413.85 | \$1,431,772.69 | \$2,041,894.05 | \$0.00 | \$0.00 | \$28,798,988.27 |
| 52001 Pensions/Employer'S Share | \$2,445,141.83 | \$578,727.35 | \$93,452.26 | \$1,049,539.45 | \$219,588.06 | \$320,963.95 | \$0.00 | \$0.00 | \$4,707,412.90 |
| 52002 Health Ins/Employers' Sh | \$3,853,223.85 | \$64,944.12 | \$110,638.17 | \$243,614.60 | \$114,717.37 | \$265,632.79 | \$0.00 | \$0.00 | \$4,652,770.90 |
| 52004 Group Life Insurance | \$0.00 | \$8,929.66 | \$625.59 | \$19,290.66 | \$2,470.41 | \$2,170.27 | \$0.00 | \$0.00 | \$33,486.59 |
| 52005 Workmen'S Compensation | \$284,695.00 | \$67,658.46 | \$11,372.95 | \$124,410.64 | \$26,563.97 | \$39,459.31 | \$0.00 | \$0.00 | \$554,160.33 |
| 52006 Emplyr Sh/Social Security | \$862,587.66 | \$220,716.42 | \$36,266.66 | \$413,414.79 | \$88,477.76 | \$123,909.06 | \$0.00 | \$0.00 | \$1,745,372.35 |
| 52009 Unemployment Ins Benefits | \$24,730.72 | \$5,842.86 | \$1,011.97 | \$10,858.88 | \$2,364.31 | \$3,429.77 | \$0.00 | \$0.00 | \$48,238.51 |
| 52010 Prescription Plan | \$0.00 | \$15.63 | \$0.00 | \$54.98 | \$0.00 | \$0.00 | \$0.00 | \$0.00 | \$70.61 |
| 52011 Dental Plan | \$0.00 | \$101,945.25 | \$12,509.98 | \$231,329.75 | \$43,561.48 | \$23,446.97 | \$0.00 | \$0.00 | \$412,793.43 |
| 52015 Disability Insurance | \$0.00 | \$5,189.49 | \$358.44 | \$11,269.94 | \$1,542.95 | \$1,233.87 | \$0.00 | \$0.00 | \$19,594.69 |
| 52016 Employer's Share-Medicare | \$202,117.02 | \$51,798.38 | \$8,481.77 | \$96,780.95 | \$20,692.71 | \$28,978.72 | \$0.00 | \$0.00 | \$408,849.55 |
| 52019 Flex Credit Vision | \$0.00 | \$8,673.67 | \$1,136.32 | \$19,903.56 | \$5,321.44 | \$1,827.66 | \$0.00 | \$0.00 | \$36,862.65 |
| Benefits | \$7,672,496.08 | \$1,114,441.29 | \$275,854.11 | \$2,220,468.20 | \$525,300.46 | \$811,052.37 | \$0.00 | \$0.00 | \$12,619,612.51 |
| 54005 Other Travel-W/In State | \$1,687.00 | \$0.00 | \$147.70 | \$7,410.66 | \$1,808.86 | \$5,720.04 | \$0.00 | \$0.00 | \$16,774.26 |

| Accou | unt & Title | State Division Funding | Div III Equalization | Other State | Current Expense Local | Other Local | Federal | Fund 300 | Fund 450 | Total |
|-------|------------------------------|---------------------------|-------------------------|--------------|--------------------------|--------------|--------------|-------------|----------|----------------|
| 55000 | Other Professional Service | \$23,105.34 | \$0.00 | \$16,449.82 | \$290,412.18 | \$3,726.20 | \$187,247.70 | \$1,660.80 | \$0.00 | \$522,602.04 |
| 55010 | Medical Services | \$472.62 | \$0.00 | \$6,998.00 | \$195,492.65 | \$130,920.00 | \$46,501.28 | \$0.00 | \$0.00 | \$380,384.55 |
| 55020 | Legal Services | \$1,600.00 | \$0.00 | \$0.00 | \$141,380.01 | \$0.00 | \$0.00 | \$0.00 | \$0.00 | \$142,980.01 |
| 55051 | Consultants | \$0.00 | \$0.00 | \$8,000.00 | \$2,911.74 | \$0.00 | \$58,000.00 | \$0.00 | \$0.00 | \$68,911.74 |
| 55061 | Temporary Employment Service | \$0.00 | \$0.00 | \$0.00 | \$45,609.54 | \$55.39 | \$0.00 | \$0.00 | \$0.00 | \$45,664.93 |
| 55073 | Computer Services | \$0.00 | \$0.00 | \$2,705.88 | \$0.00 | \$0.00 | \$0.00 | \$0.00 | \$0.00 | \$2,705.88 |
| 55074 | Environmental Services | \$2,186.80 | \$0.00 | \$0.00 | \$168.20 | \$0.00 | \$0.00 | \$0.00 | \$0.00 | \$2,355.00 |
| 55090 | Honorariums | \$0.00 | \$0.00 | \$0.00 | \$3,242.30 | \$0.00 | \$0.00 | \$0.00 | \$0.00 | \$3,242.30 |
| 55101 | Postage | \$5,422.59 | \$0.00 | \$313.18 | \$22,900.61 | \$440.00 | \$0.00 | \$0.00 | \$0.00 | \$29,076.38 |
| 55103 | Freight | \$0.00 | \$0.00 | \$0.00 | \$0.00 | \$0.00 | \$9.90 | \$0.00 | \$0.00 | \$9.90 |
| 55125 | Telecommunication | \$65,058.31 | \$0.00 | \$1,750.00 | \$59,744.26 | \$994.77 | \$410.21 | \$0.00 | \$0.00 | \$127,957.55 |
| 55200 | Public Utilities | \$0.00 | \$0.00 | \$0.00 | \$134,446.67 | \$0.00 | \$0.00 | \$0.00 | \$0.00 | \$134,446.67 |
| 55203 | Energy | \$73,104.40 | \$0.00 | \$0.00 | \$784,627.23 | \$0.00 | \$0.00 | \$0.00 | \$0.00 | \$857,731.63 |
| 55314 | Clothing & Incidentals | \$0.00 | \$0.00 | \$0.00 | \$241.07 | \$0.00 | \$0.00 | \$0.00 | \$0.00 | \$241.07 |
| 55371 | Tuition Reimbursements | \$0.00 | \$0.00 | \$1,290.00 | \$6,673.00 | \$0.00 | \$0.00 | \$0.00 | \$0.00 | \$7,963.00 |
| 55373 | Tuition Out/St Or Private | \$0.00 | \$0.00 | \$12,852.84 | \$0.00 | \$5,508.36 | \$0.00 | \$0.00 | \$0.00 | \$18,361.20 |
| 55400 | Equipment Rental | \$68,755.00 | \$0.00 | \$887,800.38 | \$52,563.29 | \$6,079.46 | \$10,041.88 | \$0.00 | \$0.00 | \$1,025,240.01 |
| 55402 | Buildings - Office Space | \$182,094.30 | \$0.00 | \$6,245.00 | \$12,100.00 | \$0.00 | \$0.00 | \$0.00 | \$0.00 | \$200,439.30 |
| 55434 | Fleet Rental | \$0.00 | \$0.00 | \$150.00 | \$750.00 | \$0.00 | \$0.00 | \$0.00 | \$0.00 | \$900.00 |
| 55440 | Other Rental | \$107.08 | \$0.00 | \$333.55 | \$16,813.55 | \$2,114.09 | \$0.00 | \$3,171.19 | \$0.00 | \$22,539.46 |
| 55452 | Insurance | \$28,121.00 | \$0.00 | \$0.00 | \$177,662.96 | \$0.00 | \$0.00 | \$0.00 | \$0.00 | \$205,783.96 |
| 55500 | Building/Grounds Repair | \$175,875.77 | \$0.00 | \$0.00 | \$270,529.51 | \$78,606.33 | \$0.00 | \$66,772.26 | \$0.00 | \$591,783.87 |
| 55506 | Custodial Svc Ofc/Bldg/Grd | \$0.00 | \$0.00 | \$0.00 | \$476.43 | \$0.00 | \$0.00 | \$0.00 | \$0.00 | \$476.43 |
| 55507 | Maintenance | \$22,202.00 | \$0.00 | \$0.00 | \$2,462.70 | \$0.00 | \$0.00 | \$0.00 | \$0.00 | \$24,664.70 |
| 55510 | Equipment Repair | \$96,592.95 | \$0.00 | \$5,402.42 | \$61,888.10 | \$52,999.29 | \$0.00 | \$0.00 | \$0.00 | \$216,882.76 |
| 55600 | Printing & Binding | \$0.00 | \$0.00 | \$0.00 | \$22,498.11 | \$0.00 | \$464.56 | \$0.00 | \$0.00 | \$22,962.67 |

| Accou | unt & Title | State Division Funding | Div III Equalization | Other State | Current Expense Local | Other Local | Federal | Fund 300 | Fund 450 | Total |
|--------|---------------------------------|---------------------------|-------------------------|--------------|--------------------------|--------------|--------------|-------------|-----------------------|------------------------------|
| 55610 | Advertising | \$562.41 | \$0.00 | \$0.00 | \$1,754.85 | \$11,092.10 | \$0.00 | \$0.00 | \$0.00 | \$13,409.36 |
| 55631 | Assoc Dues And Conf Fees | \$1,422.80 | \$0.00 | \$286.20 | \$23,426.96 | \$35.00 | \$9,974.99 | \$0.00 | \$0.00 | \$35,145.95 |
| 55633 | Permit/Certs/Trans/MisFee/Lics | \$83.18 | \$0.00 | \$0.00 | \$256.59 | \$0.00 | \$0.00 | \$0.00 | \$0.00 | \$339.77 |
| 55641 | Food Service | \$0.00 | \$0.00 | \$0.00 | \$10,365.16 | \$338,784.48 | \$248.40 | \$0.00 | \$0.00 | \$349,398.04 |
| 55645 | Late Chg-Al Otr/Int-Sv Chg | \$0.00 | \$0.00 | \$0.00 | \$23.83 | \$0.00 | \$0.00 | \$0.00 | \$0.00 | \$23.83 |
| 55647 | Student Body Activity | \$0.00 | \$0.00 | \$0.00 | \$1,400.00 | \$414.00 | \$975.00 | \$0.00 | \$0.00 | \$2,789.00 |
| 55658 | Reimburse Non State Emp Travel | \$0.00 | \$0.00 | \$0.00 | \$2,621.41 | \$0.00 | \$6,614.13 | \$0.00 | \$0.00 | \$9,235.54 |
| 55667 | Training | \$0.00 | \$0.00 | \$0.00 | \$578.00 | \$92.98 | \$120,000.00 | \$0.00 | \$0.00 | \$120,670.98 |
| 55668 | Non-State Employee Training | \$0.00 | \$0.00 | \$535.07 | \$0.00 | \$0.00 | \$0.00 | \$0.00 | \$0.00 | \$535.07 |
| 55692 | Sanitary Services | \$18,579.63 | \$0.00 | \$0.00 | \$1,962.08 | \$0.00 | \$0.00 | \$0.00 | \$0.00 | \$20,541.71 |
| 55714 | Moving Costs/Business | \$0.00 | \$0.00 | \$0.00 | \$500.00 | \$0.00 | \$0.00 | \$0.00 | \$0.00 | \$500.00 |
| Purcha | sed Services | \$767,033.18 | \$0.00 | \$951,260.04 | \$2,355,893.65 | \$633,671.31 | \$446,208.09 | \$71,604.25 | \$0.00 | \$5,225,670.52 |
| 56000 | Office Supplies | \$34,183.50 | \$0.00 | \$34,594.54 | \$277,340.58 | \$11,798.88 | \$309,872.56 | \$0.00 | \$0.00 | \$667,790.06 |
| 56010 | Administrative Supplies | \$0.00 | \$0.00 | \$0.00 | \$16.99 | \$0.00 | \$0.00 | \$0.00 | \$0.00 | \$16.99 |
| 56011 | Promotional Supplies | \$2,014.00 | \$0.00 | \$191.00 | \$8,312.27 | \$0.00 | \$0.00 | \$0.00 | \$0.00 | \$10,517.27 |
| 56070 | Institutional Supplies | \$0.00 | \$0.00 | \$0.00 | \$0.00 | \$20,777.40 | \$0.00 | \$0.00 | \$0.00 | \$20,777.40 |
| 56110 | Operating Supplies | \$16,000.78 | \$0.00 | \$7,105.96 | \$11,904.22 | \$0.00 | \$0.00 | \$0.00 | \$0.00 | \$35,010.96 |
| 56111 | Food | \$165.00 | \$0.00 | \$4,537.93 | \$11,087.65 | \$2,589.14 | \$1,136.44 | \$0.00 | \$0.00 | \$19,516.16 |
| 56128 | Medical Supplies | \$7,476.86 | \$0.00 | \$0.00 | \$6,910.17 | \$0.00 | \$0.00 | \$0.00 | \$0.00 | \$14,387.03 |
| 56141 | Custodial Supplies | \$4,056.14 | \$0.00 | \$0.00 | \$99,288.44 | \$5,509.50 | \$0.00 | \$0.00 | \$0.00 | \$108,854.08 |
| 56145 | Computer Supplies | \$96,419.99 | \$0.00 | \$7,858.00 | \$356,888.31 | \$8,240.18 | \$311,684.12 | \$0.00 | \$0.00 | \$781,090.60 |
| 56150 | Instructional Supplies | \$306,860.50 | \$0.00 | \$28,022.11 | \$421,874.61 | \$24,049.23 | \$133,888.82 | \$0.00 | \$0.00 | \$914,695.27 |
| 56157 | Books And Publications | \$37,678.73 | \$0.00 | \$20,131.93 | \$260,312.95 | \$0.00 | \$9,007.90 | \$0.00 | \$0.00 | \$327,131.51 |
| 56162 | Safety Equipment | \$20,840.00 | \$0.00 | \$0.00 | \$66,579.15 | \$988.00 | \$0.00 | \$0.00 | \$0.00 | \$88,407.15 |
| 56183 | Fuel(Gas, Diesel, Aviation Etc) | \$0.00 | \$0.00 | \$239.24 | \$29,479.71 | \$0.00 | \$0.00 | \$0.00 | \$0.00 | \$29,718.95 |
| 56200 | Transportation Material | \$0.00 | \$0.00 | \$0.00 | \$190.95 | \$0.00 | \$0.00 | \$0.00 | \$0.00 Data Servio | \$190.95 ce <i>Center</i> |

| Account & Title | State Division Funding | Div III Equalization | Other State | Current Expense Local | Other Local | Federal | Fund 300 | Fund 450 | Total |
|-------------------------------------|---------------------------|-------------------------|----------------|--------------------------|----------------|----------------|--------------|----------|-----------------|
| 56210 Vehicle Materials | \$49,021.59 | \$0.00 | \$4,301.91 | \$68,408.24 | \$0.00 | \$0.00 | \$0.00 | \$0.00 | \$121,731.74 |
| 56211 Equipment Supp & Maint Mat | \$1,996.00 | \$0.00 | \$0.00 | \$330.11 | \$0.00 | \$0.00 | \$0.00 | \$0.00 | \$2,326.11 |
| 56220 Building Materials | \$50,052.20 | \$0.00 | \$0.00 | \$95,504.01 | \$1,770.00 | \$0.00 | \$0.00 | \$0.00 | \$147,326.21 |
| 56950 Institutional Equipment (Exp) | \$0.00 | \$0.00 | \$0.00 | \$602.40 | \$0.00 | \$0.00 | \$0.00 | \$0.00 | \$602.40 |
| 56960 Athletic Supplies | \$10,919.02 | \$0.00 | \$0.00 | \$78,882.16 | \$0.00 | \$0.00 | \$0.00 | \$0.00 | \$89,801.18 |
| Supplies and Materials | \$637,684.31 | \$0.00 | \$106,982.62 | \$1,793,912.92 | \$75,722.33 | \$765,589.84 | \$0.00 | \$0.00 | \$3,379,892.02 |
| 57002 Instructional Equipment | \$0.00 | \$0.00 | \$0.00 | \$24,966.78 | \$0.00 | \$0.00 | \$0.00 | \$0.00 | \$24,966.78 |
| 57004 Athletic Equipment | \$0.00 | \$0.00 | \$0.00 | \$44.95 | \$0.00 | \$0.00 | \$0.00 | \$0.00 | \$44.95 |
| 57010 Office Equipment | \$271.96 | \$0.00 | \$0.00 | \$6,133.72 | \$0.00 | \$0.00 | \$0.00 | \$0.00 | \$6,405.68 |
| 57030 Environmental Equipment | \$1,662.00 | \$0.00 | \$0.00 | \$0.00 | \$0.00 | \$0.00 | \$0.00 | \$0.00 | \$1,662.00 |
| 57040 Multimedia Equipment | \$0.00 | \$0.00 | \$0.00 | \$8,124.00 | \$0.00 | \$0.00 | \$0.00 | \$0.00 | \$8,124.00 |
| 57110 Transportation Equipment | \$0.00 | \$0.00 | \$0.00 | \$22,508.00 | \$0.00 | \$0.00 | \$0.00 | \$0.00 | \$22,508.00 |
| 57411 Communication Equipment | \$0.00 | \$0.00 | \$0.00 | \$2,133.00 | \$0.00 | \$0.00 | \$0.00 | \$0.00 | \$2,133.00 |
| 58300 Building Improvement | \$0.00 | \$0.00 | \$0.00 | \$0.00 | \$168,457.22 | \$0.00 | \$242,356.80 | \$0.00 | \$410,814.02 |
| Capital Outlay | \$1,933.96 | \$0.00 | \$0.00 | \$63,910.45 | \$168,457.22 | \$0.00 | \$242,356.80 | \$0.00 | \$476,658.43 |
| GRAND TOTALS | \$23,649,372.38 | \$5,149,405.00 | \$1,933,815.89 | \$12,554,599.07 | \$2,834,924.01 | \$4,064,744.35 | \$313,961.05 | \$0.00 | \$50,500,821.75 |

