ELEMENTARY CAMPUS BALANCING INSTRUCTIONS

- The main purpose of classload balancing is to identify any discrepancies in scheduling and/or enrollment that could have occurred during the enrollment or withdrawal process.
- ***TEA requires student membership to be reconciled to the attendance
 accounting records at the end of every six/nine weeks***
- It is required to run the following reports on due dates designated by PEIMS to ensure accuracy in campus enrollment and scheduling data:

Run the following utilities prior to running reports:

Recount Students

PATH: WS/AF/EC/PS/UT/RS

Edit this utility to reflect current academic school year and run.

Mass Assign Homeroom

PATH: WS/ST/PS/UT/SH

Edit this utility's ranges for current grade levels to ensure all students have a homeroom.

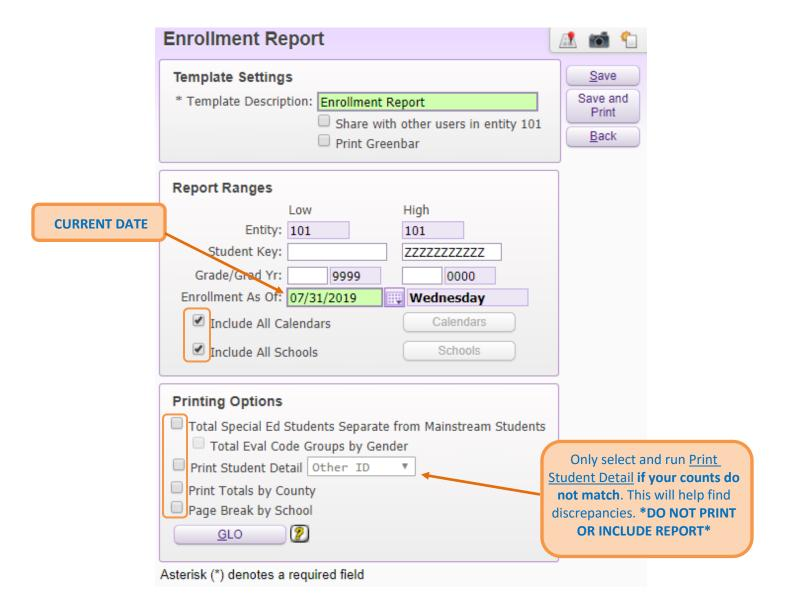
Run the following reports and print front and back of page:

Balance Reports- ADA Grade Counts

- PATH: WS/ST/DM DO NOT CLONE REPORT
- Data Mining- Filter: Balance Reports
- This report is ready to be printed, there is no need to edit.
- ***This report will provide you with current ADA counts by grade level and campus***

Attendance Enrollment Report

- PATH: WS/OF/AT/RE/ER
- Add/Edit template (see the following image for template setup)
- ***This report provides the number of students currently assigned to your campus, including breakdown by gender, grade and ethnicity. ***



Entity Counts Report

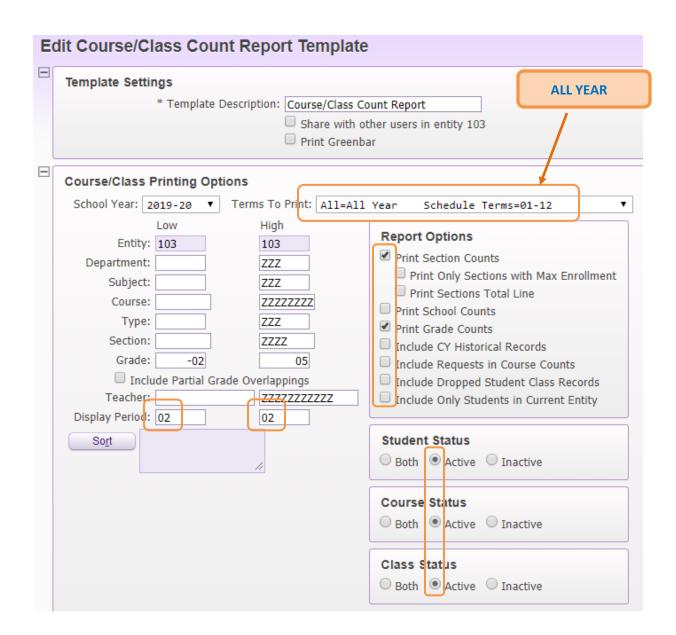
PATH: WS/AF/EC/RE/EC

- Select current school year and current year grade levels
- ***Current Count, Unduplicated, Available counts all need to match, along with your campus totals***

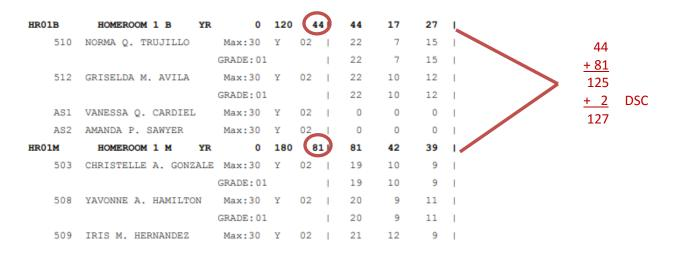
Course/Class Count Report

PATH: WS/OF/CS/BC/RE/CC

- Add/Edit template (please see image below for template set up)
- Elementary run only for 2nd period
- ***This report will provide your homeroom/section totals by grade level based off of the course master. ***



Show your notes when totaling class counts:



Balance Reports- Homeroom Counts

PATH: WS/ST/DM - DO NOT CLONE REPORT

- Data Mining- Filter: Balance Reports
- ***Total count of Homeroom listed by teacher, this report should not have any blanks***

Balance Reports- Early Ed ADA Verification

PATH: WS/ST/DM - DO NOT CLONE REPORT

- · Data Mining- Filter: Balance Reports
- ***Needs to be <u>signed by campus Diagnostician</u> ***

BALANCING TIPS

- Run the following in Data Mining, Balance Reports Filter:
 - Balance Reports ADA Student List Detail
 - Enrollment Report with 'Print Student Detail'
 - Balance Reports Grade Level Match Test (Correct grade levels that are off)
 - Balance Report Default Ent =N Active S (Active students w/ wrong Entity)
- Run 'Free Period Report' in Current Scheduling to find students missing a scheduled period:

PATH: WS/OF/CS/SS/FP

Free Period Report

Run Student Schedules to find **active** students **without a schedule** or **inactive** students who **have an active schedule**, as well as students with more or less than 8 periods. See below for printing options:

PATH: WS/OF/CS/RE/SS Student Schedules

Student Printing Options					
Print ID Number:	Other				
Family:	First Only \vee				
Teacher Name:	Short 🗸				
☐ Print Unassigned Courses					
☑ Print Blank Schedules					
☑ Print Only Blank Schedules					
☐ Print Only Auto-Scheduled Conflicts					

☑ Print Students with	Less	Than	~	8	Scheduled Course(s)