
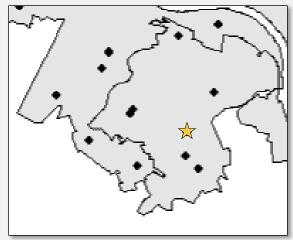
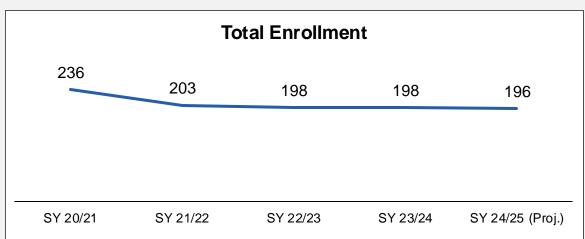
Roosevelt PreK-5 in Intermediate building would close, but the Early Childhood program stays open in Primary building







Changes to Grade Level: PreK-5 to Early Childhood

Changes to Attendance Zone: Shifts north and west section of current attendance zone to West Liberty (~150 students); shifts south and east section of current attendance zone to Concord (~150 students)

Changes to Programming: PreK-5 program closes

Modeled Enrollment: 80

Capacity: 345

Facility Assessment: In need of minor renovations; EAI = E (Intermediate); In

need of moderate renovation; EAI = E (Primary)

Proximity to Other Schools: Concord (1.2 mi), West Liberty (2.4 mi)

Need Profile: 100% Econ. Dis, 2% ELL, 28% SWD (PreK-5)

PreK-5 Students Attend: Concord or West Liberty

Rationale

- Roosevelt currently has low and slightly declining enrollment which provides a challenge for offering a full and robust K-5 experience for students
- Roosevelt primary would become an early childhood center while the Intermediate building would house specialized programs

