## CCMR, Fine Arts, and Gold Seal Programs

October 8, 2024



### **CCMR Completer Status**

#### Students at FWISD are acheiving higher rates of CCMR readiness over the last two years.



#### % of Graduates CCMR Ready

## **CCMR** Accountability Calculations

#### Domain 1: Student Achievement (SA)

**Domain 2: School Progress (SP)** 

Domain 3: Closing Gaps (CG)

#### **CCMR-40%**

**STAAR-40%** 

rates

• based on lagging data from previous year

based on STAAR assessments passing

### Based on IIA or IIB (whichever is higher)= 100% Domain 2 score

#### **IIA- ACADEMIC GROWTH**

Percentage of students who grew at least one year academically via STAAR results

#### **IIB- RELATIVE PERFORMANCE**

An average of STAAR and CCMR scores of Domain 1 compared to districts with similar percentages of student economically disadvantaged

#### Academic Achievement- 50%

 Percentage of students in targeted groups who meet/exceed the Meets level of performance in ELAR and Math

#### CCMR- 30%

 Percentage of prior year annual graduates plus students in grade 12 that did not graduate who met CCMR indicator

#### **Four-Year Federal Graduation- 10%**

• Percentage of students who graduated in a four year period

#### English Language Proficiency- 10%

 Emergent Bilingual student proficiency in English as measured by TELPAS

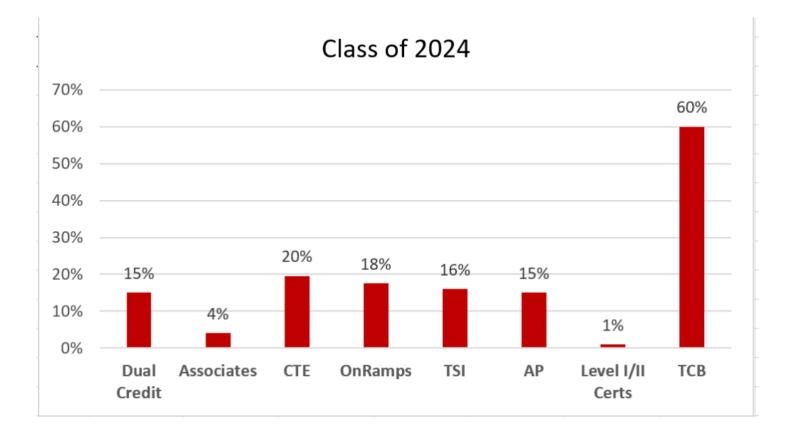
#### Graduation Rate- 20%

• based on graduation rate over four, five, or six year graduation rate (lagging data)

#### Final Calculation = (Greater of SA or SP) x 70%) + (CG) x 30%

### **CCMR Completer Status**

FWISD students are demonstrating CCMR readiness through multiple programs.



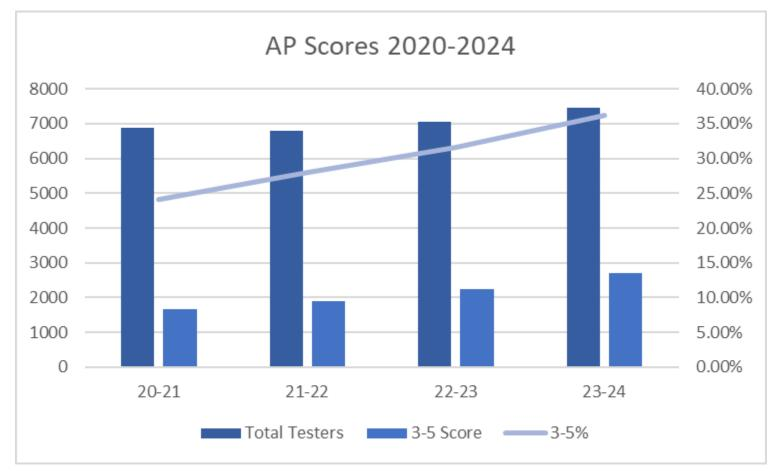
## **CCMR - ASSOCIATE DEGREES**

ISD/School	20-21	21-22	22-23	23-24
Fort Worth ISD	162	200	201	234
EASTERN HILLS HIGH SCHOOL*			12	2
TCC SOUTH COLLEGIATE HIGH SCHOOL *	39	53	68	62
MARINE CREEK COLLEGIATE HIGH SCHOOL**	53	53	50	42
NORTH SIDE HIGH SCHOOL*				10
O. D. WYATT HIGH SCHOOL**	7	15	8	22
P. L. DUNBAR HIGH SCHOOL*				1
SOUTHWEST COLLEGIATE ACADEMY**				14
TEXAS ACADEMY BIOMEDICAL SCIENCES**	63	79	62	73
WESTERN HILLS HIGH SCHOOL** planning year			1	6
YOUNG WOMEN'S LEADERSHIP ACADEMY				2
Fort Worth ISD *PTECH **ECHS	162	200	201	234

Data Source: TCC Report for associate degrees earned as of August 2024. ADQ data pulled from FOCUS lags behind TCC Report because official THECB Report release in November 2024.

## **CCMR - ADVANCED PLACEMENT**

As student participation in AP courses has increased, student college credit attainment has grown.



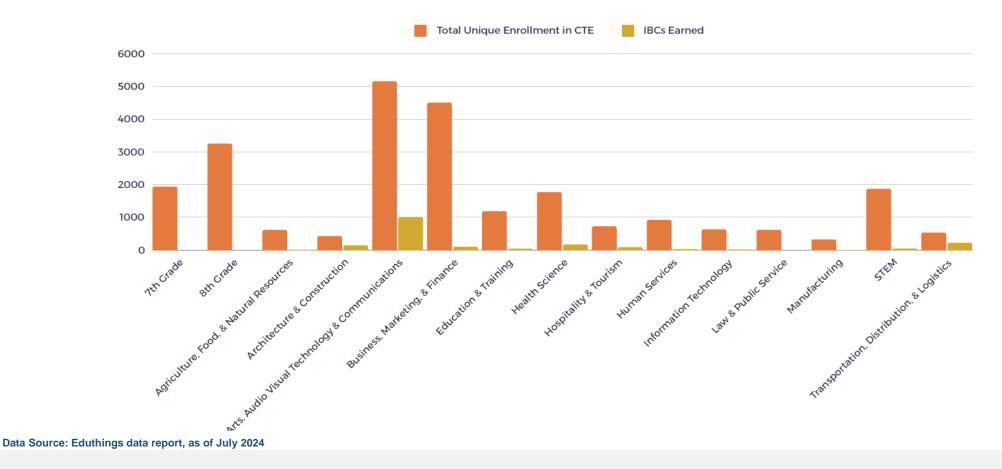
## **CCMR - DUAL CREDIT**

# FWISD is increasing participation and success for every student group through dual credit opportunities.

		2020	-2021			2021	-2022		2022-2023			2023-2024				
Student Group	Courses	# Unique Students	# DC Courses Passed	# College Credit Hours Earned	#DC	# Unique Students	#DC	# College Credit Hours Earned	#DC	# Unique Students	# DC Courses Passed	# College Credit Hours Earnded	#DC	# Unique Students	# DC Courses	# College Credit Hours Earnded
All Students	5963	1807	5204	15489	7107	1929	6403	18818	8011	2225	7319	22600	9061	2472	8321	25410
Afr. American	1029	324	853	2606	1329	387	1152	3435	1451	440	1297	4082	1660	479	1485	4479
Hispanic	4017	1222	3517	10430	4854	1308	4379	12763	5498	1507	5011	15392	6190	1669	5688	17430
White	634	190	570	1685	623	154	588	1757	644	169	610	1870	721	203	681	2097
EB	441	162	352	1018	1116	376	935	2609	1777	589	1573	4806	2321	721	2100	6305
ED	4644	1409	3988	11866	5533	1528	4951	14519	6099	1731	5542	17119	6791	1876	6178	18854
SE	62	25	48	143	98	37	72	203	115	45	100	323	160	72	143	444

## **CCMR - Industry-Based Certifications (IBC)** Fort Worth ISD is scaling CTE programs to meet industry needs, leading to increased student attainment of IBCs.

#### **ENROLLMENT AND EARNED INDUSTRY-BASED CERTIFICATIONS**





### **Outcomes Based Measures**

Outcomes Based Measures (OBM) are how TEA evaluates an early college high school (both ECHS and P-TECH). The OBMs are measured in Access, Attainment, and Achievement.

<u>Access</u> is related to the percentage of At-Risk students in the program

<u>Achievement</u> is related to EOC scores, TSIA2 scores, graduation rate, & CTE program status.

<u>Attainment</u> is related to the earning of college hours, Associate's degree, and IBC, as well as persistence



#### North Side High School P-TECH

- 137 students
- Eco Dis- 87.9%
- EB- 46.2%
- At Risk 86.3%

Data Sources: FWISD ADQ Report for Dual Credit Hours by goup, as of 10/2/2024 and

Texas Education Agency OBM report as of 7/31/24

## **P-TECH Program Spotlight**

North Side P-TECH was showcased by Educate Texas for their excellent results in September 2024.

- Students earned 10 Associate Degrees in the 23/24 school year.
- Certified Nursing Industry-Based Certification:
  - 77% (class of 24)
  - 83% (class of 25)
- On track to earn the level of Distinction (highest rating) from TEA for Access, Attainment, and Achievement.



#### **OD Wyatt High School P-TECH**


- 241 ECHS students
- Eco Dis- 89.5%
- EB- 36%
- At Risk 76.7%

Data Sources: FWISD ADQ Report for Dual Credit Hours by group, as of 10/2/2024 and

# Early College High School Spotlight

OD Wyatt ECHS program is growing and excelling with increasing opportunities for our students with an AA and AS program.

- Students earned 22 Associate Degrees in the 23/24 school year.
- Students earned 3,374 hours in 23/24.
- On track to earn the level of Designation from TEA for Access, Attainment, and Achievement.



## **CCMR- Community Partnership Spotlight**

FWISD has partnered with the Fort Worth Police Department to offer both academic and physical training for students who are interested in Public Service.

- 49 junior and senior students (21 Eastern Hills and 28 South Hills High Schools) are currently participating in the program in the 24/25 school year.
- Graduates are immediately employable by the City of Fort Worth.

## **CCMR Teacher Incentive Allotment (TIA)**

Eligible or Anticipated Eligible Teachers	Eligible Courses in Data Capture Years										
	2021-2022 1319	2022-2023 2601	2023-2024 3200**	2024-2025 3400**							
Cohort D 1319	<ul><li>K-8 Math</li><li>K-8 Reading</li></ul>										
Cohort E 2601	Cohort D + inclusion teachers* and	<ul> <li>Algebra I &amp; II, Geometry</li> <li>English I &amp; II</li> <li>8th Grade Social Studies, U.S.</li> <li>CTE Business</li> </ul>									
Cohort F 3200**	Co	ohort D + Cohort E +	<ul> <li>6-8 Science, Biology</li> <li>AP, OnRamps, DC U.S.</li> <li>CTE Trades, IT, and HST</li> <li>Elementary Music (4th)'</li> <li>Instrumental &amp; Vocal Music (MS &amp; HS)</li> </ul>								
Cohort G **3400	<ul> <li>Sth Grade Science</li> <li>RISE 4-8 Reading, Math, Eng I &amp; II, an Algebra I who do not take MAP</li> <li>CTE AV, Ag, Fashion, Graphics, Robotics, etc.</li> <li>Elementary Art (2nd)</li> <li>MS Art, HS Art 1</li> </ul>										

## CCMR - Career and Technical Student Organizations Eleven Fort Worth ISD students are reigning national champions!



National Champions Southwest High School- 2024 Video News Production & Career Pathways - Arts and Communication



National Champions Western Hills High School- 2024 Public Service Announcement - Teacher Recruitment



National Champion Arlington Heights High School- 2024 Children's Literature Pre K, Spanish



## GOLD SEAL CHOICES

2025-2026 CATALOG

### **Gold Seal Programs of Choice**

FWISD GSPOC students experience a world-class choice in their educational experience from Elementary School to High School.

Gold Seal Choices Expo will take place on Saturday, November 9th at the Wilkerson-Greines Activity Center from 9 am to 1 pm.

This event is a fantastic opportunity for families to explore the diverse pathways in Authentic Learning, CTE, and Visual and Performing Arts that Fort Worth ISD offers. Please visit <u>fwisd.org/choices</u>.

# QUESTIONS

**College, Career, and Military Readiness Department** 

# Fort Worth INDEPENDENT SCHOOL DISTRICT