Hick Charter District

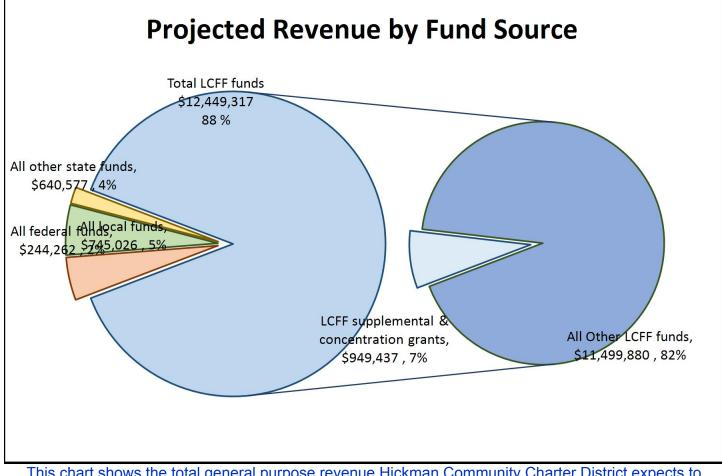
LCFF Budget Overview for Parents

Local Educational Agency (LEA) Name: Hickman Community Charter District CDS Code: 5071100000000 School Year: 2024-25 LEA contact information: Trish Anderson Superintendent

tanderson@hickmanschools.org

(209) 874-1816

School districts receive funding from different sources: state funds under the Local Control Funding Formula (LCFF), other state funds, local funds, and federal funds. LCFF funds include a base level of funding for all LEAs and extra funding - called "supplemental and concentration" grants - to LEAs based on the enrollment of high needs students (foster youth, English learners, and low-income students). Budget Overview for the 2024-25 School Year

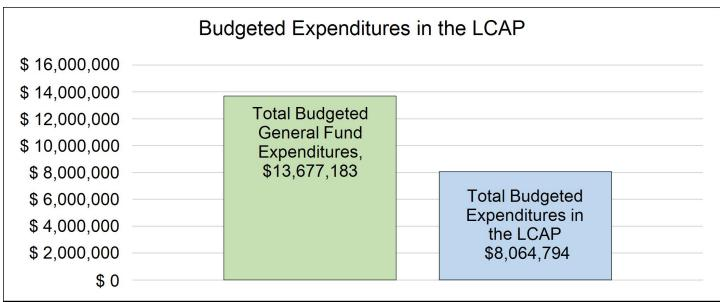


This chart shows the total general purpose revenue Hickman Community Charter District expects to receive in the coming year from all sources.

The text description for the above chart is as follows: The total revenue projected for Hickman Community Charter District is \$14,079,182, of which \$12,449,317 is Local Control Funding Formula (LCFF), \$640,577 is other state funds, \$745,026 is local funds, and \$244,262 is federal funds. Of the \$12,449,317 in LCFF Funds, \$949,437 is generated based on the enrollment of high needs students (foster youth, English learner, and low-income students).

LCFF Budget Overview for Parents

The LCFF gives school districts more flexibility in deciding how to use state funds. In exchange, school districts must work with parents, educators, students, and the community to develop a Local Control and Accountability Plan (LCAP) that shows how they will use these funds to serve students.



This chart provides a quick summary of how much Hickman Community Charter District plans to spend for 2024-25. It shows how much of the total is tied to planned actions and services in the LCAP.

The text description of the above chart is as follows: Hickman Community Charter District plans to spend \$13,677,183 for the 2024-25 school year. Of that amount, \$8,064,794 is tied to actions/services in the LCAP and \$5,612,389 is not included in the LCAP. The budgeted expenditures that are not included in the LCAP will be used for the following:

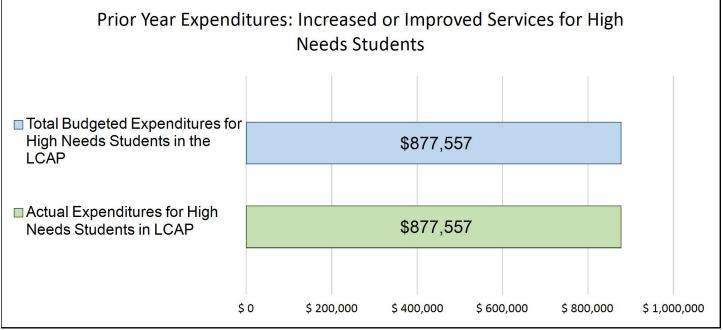
The items not included in the LCAP for the year are: transportation, custodial supplies and salaries, some management and classified salaries, and operational costs (utilities, phones).

Increased or Improved Services for High Needs Students in the LCAP for the 2024-25 School Year

In 2024-25, Hickman Community Charter District is projecting it will receive \$949,437 based on the enrollment of foster youth, English learner, and low-income students. Hickman Community Charter District must describe how it intends to increase or improve services for high needs students in the LCAP. Hickman Community Charter District plans to spend \$1,170,108 towards meeting this requirement, as described in the LCAP.

LCFF Budget Overview for Parents

Update on Increased or Improved Services for High Needs Students in 2023-24



This chart compares what Hickman Community Charter District budgeted last year in the LCAP for actions and services that contribute to increasing or improving services for high needs students with what Hickman Community Charter District estimates it has spent on actions and services that contribute to increasing or improving services for high needs students in the current year.

The text description of the above chart is as follows: In 2023-24, Hickman Community Charter District's LCAP budgeted \$877,557 for planned actions to increase or improve services for high needs students. Hickman Community Charter District actually spent \$877,557 for actions to increase or improve services for high needs students in 2023-24.



2023–24 Local Control and Accountability Plan Annual Update

The instructions for completing the 2023–24 Local Control and Accountability Plan (LCAP) Annual Update follow the template.

Local Educational Agency (LEA) Name	Contact Name and Title	Email and Phone
Hickman Community Charter District	Trish Anderson	Tanderson@hickmanschools.org
	Superintendent	(209) 874-1816

Goal

Goal #	Description
1	In order to assure that all students meet or exceed state standards, Hickman Community Charter District will continue to provide highly qualified teachers, curricula aligned to the standards, and top quality facilities.

Metric	Baseline	Year 1 Outcome	Year 2 Outcome	Year 3 Outcome	Desired Outcome for 2023–24
Teacher's Sense of Efficacy Long Form Survey Tschannen-Moran, M., & Woolfolk Hoy, A. (2001)	Baseline to be set in 2021-22 School Year	HES/HMS Baseline 21-22 Efficacy in Student Engagement: 8.1 Efficacy in Instructional Strategies: 8.7 Efficacy in Classroom Management: 8.7 All outcomes were above the study mean and therefore indicate higher than average teacher efficacy. Year 2 and 3 outcomes should be >or= to this baseline.	HES/HMS - 22-23 Efficacy in Student Engagement: 7.9 Efficacy in Instructional Strategies: 7.8 Efficacy in Classroom Management: 7.6 All outcomes were above the study mean and therefore indicate higher than average teacher efficacy. Year 3 outcomes should be >or= to this baseline.	HES/HMS 23-24 Efficacy in Student Engagement: 8.0 Efficacy in Instructional Strategies: 7.9 Efficacy in Classroom Management: 7.5 All outcomes were above the study mean and therefore indicate higher than average teacher efficacy. Year 3 outcomes should be >or= to this baseline.	Teacher efficacy will score above the mean and/or improve over the baseline measurement. Mean of the Tschannen- Moran, M., & Woolfolk Hoy, A. (2001) Study was as follows: Efficacy in Student Engagement: 7.3 Efficacy in Instructional Strategies: 7.3 Efficacy in Classroom Management: 7.1
Number of identified instances where facilities do not meet the "good repair" standard (including	All facilities are currently in good repair as of the 2020- 21 school year.	0	0 All facilities are currently in good repair	0 All facilities are currently in good repair	All facilities are in good repair

Metric	Baseline	Year 1 Outcome	Year 2 Outcome	Year 3 Outcome	Desired Outcome for 2023–24
deficiencies and extreme deficiencies) (SARC)					
Number/percentage of misassignments of teachers of ELs, total teacher misassignments, and vacant teacher positions. (SARC)	0	Misassignments of Teachers of EL's: 0 Total Teacher Misassignments: 1 (2%) Vacant Teacher Positions: 0	We had one miss assignment in Math, but it has now been corrected	We have no misassignments	We have no misassignments
Number/percentage of students without access to their own copies of standards- aligned instructional materials for use at school and at home. (SARC)	0	0	0	All students have full access to their own copies of all materials	0All students have full access to their own copies of all materials

Goal Analysis

An analysis of how this goal was carried out in the previous year.

A description of any substantive differences in planned actions and actual implementation of these actions.

We were successful in achieving this goal with no substantive differences in our planned actions. We were able to measure the teachers sense of efficacy by using the Tschannen-Maren & Woolfolk Hoy Survey to measure teacher self efficacy. The survey showing that we met our desired outcome in the 23-24 school year. Although our numbers were greater in the first year, we still met our goal. We feel this was because in the end we understood the process better and actually found that our 21-22 baseline may have been inflated due to an incomplete understanding of the work that was to be done. We feel after much professional development in Teacher Efficacy, we better understand the concepts and feel that our 23-24 data is much more acurate.

An explanation of material differences between Budgeted Expenditures and Estimated Actual Expenditures and/or Planned Percentages of Improved Services and Estimated Actual Percentages of Improved Services.

There were no material differences between the budgeted and actual expenditures.

An explanation of how effective or ineffective the specific actions were in making progress toward the goal during the three-year LCAP cycle.

The district was very effective in making progress towards the goal during the 3 year cycle. After reviewing our data in the metrics we chose, We met all of our desired outcomes. Action items 1.2, 1.3, 1.5 and 1.6 were large contributors to the success of this goal. Teacher professional development and induction prepared our teachers to understand teacher efficacy to a deeper level, therefore supporting our UPP in achieving success. By investing in our teachers through induction helped us retain highly qualified teachers on our rural campus. The impact that 1.6 had is immeasurable. We have made so many amazing improvements to our campus, including new classrooms, a sports field, and track, as well as updated bathrooms. giving our Unduplicated pupils a sense of pride and desire to come to school and do their best.

A description of any changes made to the planned goal, metrics, desired outcomes, or actions for the coming year that resulted from reflections on prior practice.

We rewrote this goal and made many changes to the actions that were in this goal. We re-wrote the goal to include college and career readiness as well as Universal Design. We narrowed the action items into fewer action items that cover more concentrated areas. We found that having too many actions made it difficult to concentrate on the specific actions that really made the difference. Broader actions with detailed descriptions are much easier for all education partners to understand.

A report of the Total Estimated Actual Expenditures for last year's actions may be found in the Annual Update Table. A report of the Estimated Actual Percentages of Improved Services for last year's actions may be found in the Contributing Actions Annual Update Table. Table.

Goal

Goal #	Description
2	Hickman Community Charter District will promote student, family, and community engagement while ensuring a safe, positive and healthy school environment.

Metric	Baseline	Year 1 Outcome	Year 2 Outcome	Year 3 Outcome	Desired Outcome for 2023–24
Parent Survey addressing school communication and school connectedness.	85% of parents surveyed indicated students feel connected to school and are satisfied home-school communication.	88% of parents surveyed indicated students feel connected to school and are satisfied with home-school communication.	89 % of parents surveyed indicated students feel connected to school and are satisfied with home to school communication.	92 % of parents surveyed indicated students feel connected to school and are satisfied with home to school communication.	90% of parents surveyed will indicate students feel connected to school, are satisfied home school communication.
Student Surveys addressing social emotional wellness, school communication, school connectedness. (California Healthy Kids Survey or Local Survey)	82% of our students assuredly feel safe at school while 8% of the students had no opinion on this point. We will give the CHKS Survey in 21-22 to establish a better baseline for this metric.	87% of our students assuredly feel safe at school while 11% of the students had no opinion on this point. We will give the CHKS Survey later this year to establish a better baseline for this metric.	87% of our students assuredly feel safe at school while 13% of the students had no opinion on this point. We did not give the CHKS Survey this year.	88% of our students assuredly feel safe at school while 13% of the students had no opinion on this point.	95% of students will feel connected to school and emotionally well.
Chronic absenteeism (California School Dashboard	Baseline to be set in 2021-22	Dashboard Indicator Not Available until 2022-23	Chronic absenteeism increased to 10.7% this year district wide. This is not the	Chronic absenteeism has drastically improved. We are at 5.6 % chronically	Chronic absenteeism (California School Dashboard to green or above)

Metric	Baseline	Year 1 Outcome	Year 2 Outcome	Year 3 Outcome	Desired Outcome for 2023–24
		Chronic Absenteeism: 9.2% district-wide	direction we wanted to go and we have partnered with the county on a county- wide campaign to improve attendance.	absent, which is a 5.1 improvement! Working with our educational partners we continue to bring supports to families to assure school attendance by removing barriers. Our California School Dashboard is at Level Green as desired.	
Suspension/Expulsion Indicators (California School Dashboard)	Suspension rate in 2019 was orange. No expulsions.	Dashboard Indicator Not Available until 2022-23 Suspension: 1.2% District-wide	1.2% suspension rate district wide. We have not seen a change in this percentage, it is a low percentage so it will be difficult see change.	Again we saw a 1.2% suspension rate district wide. We have not seen a change in this percentage, it is a low percentage so it will be difficult see change. Our California School Dashboard is at Level Green as desired.	Suspension/Expulsion Indicators (California School Dashboard to green or above)
Parent and Family Engagement Self Reflection Tool (California School Dashboard)	All ratings are Full Implementation and Full Implementation and Sustainability	All ratings are Full Implementation and Full Implementation and Sustainability	All ratings are Full Implementation and Full Implementation and Sustainability	All ratings are Full Implementation and Full Implementation and Sustainability	Ratings to should be Full Implementation or Full Implementation and Sustainability

Goal Analysis

An analysis of how this goal was carried out in the previous year. A description of any substantive differences in planned actions and actual implementation of these actions.

We have made a concerted effort to Connect our Unduplicated Pupils to school and any services that help reduce obstacles that prevent them from succeeding in school. We have continued to support our parents by offering educational opportunities for them, as well as Social Emotional Learning and support for our students. We offered a Jumpstart Program to our incoming junior high students to introduce them to the nuances of Junior high school. This is to encourage and support them so they are ready to learn the first day of school. We have added an attendance clerk to support families that are having difficulties attending school daily. We have also provided a full time nurse to support families with health care needs. We have also used a full time Psychologist who assists with student counseling and peer mediation.

An explanation of material differences between Budgeted Expenditures and Estimated Actual Expenditures and/or Planned Percentages of Improved Services and Estimated Actual Percentages of Improved Services.

There were no material differences between the budgeted and actuals in this goal or action items.

An explanation of how effective or ineffective the specific actions were in making progress toward the goal during the three-year LCAP cycle.

According to the California Dashboard we have met this goal using these actions. Our Suspension Rate is a level green as desired. Our Chronic Absenteeism Rate is at Level green as desired. And we have met med the standard in Parent and Family Engagement as well as Local Climate Survey according to our Local Indicator Self-Reflection Tool.

A description of any changes made to the planned goal, metrics, desired outcomes, or actions for the coming year that resulted from reflections on prior practice.

We did make a change to this goal. We moved it to Goal Number three on the 2024 LCAP and made it specifically about student, family and community engagement. We feel it will allow us to target the specific engagement piece while placing the safe and healthy school environment in a separate goal. This will give us the opportunity to be more specific in our approach for addressing each item.

A report of the Total Estimated Actual Expenditures for last year's actions may be found in the Annual Update Table. A report of the Estimated Actual Percentages of Improved Services for last year's actions may be found in the Contributing Actions Annual Update Table. Table.

Goal

Goal #	Description
	HCCD will increase the percentage of students who reach academic proficiency in core curricular areas, integrating age appropriate technology skills, and be on-track to graduate college and career ready.

Metric	Baseline	Year 1 Outcome	Year 2 Outcome	Year 3 Outcome	Desired Outcome for 2023–24
MAP or iReady Assessments Growth Reports	MAP Assessments not taken in Spring of 2020 due to pandemic, therefore current growth reports are not available. Baseline will be set in 2021-22	Students targeted for intervention made growth targets approximately the same as all students. (MAP or iReady Assessments)	MAPS and iReady were both used to determine groups in our intervention period. These assessments were helpful in building initial groups and for regrouping as students made growth or lack thereof.	MAPS and iReady were both used to determine groups in our intervention period. As we saw many students make growth according to MAPS and iXL data, we were able to re- arrange groups in order to support a greater number of students.	Students targeted for intervention will make growth targets approximately the same as all students. (MAP or iReady Assessments)
Technology: Resource Availability, Technical Support, Student and Teacher Use, Impacts on instruction (Student, Parent and Staff Surveys)	Baseline to be set 2021-22 School year	89% of students, staff, and parents indicate there is sufficient availability and support, appropriate level of student and staff use, and positive impacts instruction.	We continue to upgrade our technology that is used by staff and students. We have a high percentage of students, staff, and parents who indicate there is sufficient availability and support, appropriate	We completed a major update to student 1:1 devices as well as converted all teacher machines to MacBooks. This change created a need for extensive training on the Mac platform. With our initial goal of 80%, we	80% of students, staff, and parents will indicate there is sufficient availability and support, appropriate level of student and staff use, and positive impacts instruction.

Metric	Baseline	Year 1 Outcome	Year 2 Outcome	Year 3 Outcome	Desired Outcome for 2023–24
			level of student and staff use, and positively impacts instruction. Our initial goal was 80% and we have surpassed that in the first year with a 95%, and continue to do so.	have far surpassed that and continue to do so year after year.	
California Dashboard indicators for Math	2019 Dashboard indicated: Math = Yellow	CAASPP Results at a Glance 2020-21 SBAC Math Assess. Results 44.67% Met or Exceed Standard Exceeded: 22.06% Standard Met: 22.61 % Standard Nearly Met: 30.33 % Standard Not Met: 25.00 %	CAASPP Results at a Glance 2021-2022 SBAC Math Assess. Results 41.23% Met or Exceed Standard Exceeded: 18.21% Standard Met: 23.02 % Standard Nearly Met: 31.10 % Standard Not Met: 27.66 %	CAASPP Results at a Glance 2022-202 SBAC Math Results 38.16% Standard Exceeded: 17.33% Standard Met: 20.83% Standard Met: 20.83% Standard Nearly Met: 27.17% Standard Not Met: 34.67% Indicator: Orange (All students) - Maintained We only had one student group in the Green - White students. No student groups were in blue or Red. Most fell n the yellow and orange color band.	Math Learner Progress will be at level green or above.

Metric	Baseline	Year 1 Outcome	Year 2 Outcome	Year 3 Outcome	Desired Outcome for 2023–24
California Dashboard indicators for ELA	2019 Dashboard indicated: ELA = Green	CAASPP Results at a Glance 2020-21 SBAC ELA Assessment Results 58.58% Met or Exceed Standard Exceeded: 24.27% Standard Met: 34.31% Standard Nearly Met: 26.09% Standard Not Met: 15.33%	CAASPP Results at a Glance 2021-2022 SBAC ELA Assessment Results 55.01% Met or Exceed Standard Exceeded: 21.45% Standard Met: 33.56% Standard Nearly Met: 24.74% Standard Not Met: 20.24%	CAASPP Results at a Glance 2022 - 2023 SBAC ELA Assessment Results 52.16% Met or Exceed Standard Exceeded: 20.60% Standard Met: 31.56% Standard Nearly Met: 22.92% Standard Not Met: 24.92% Indicator: Green (All students) - Increased 3.5 points We had 2 student group in the Green - 'White' and 'Two or more Races' . No student groups were in blue or Red. Most fell n the yellow and orange color band.	ELA Learner Progress will be at level green or above.
California Dashboard indicators for English Language Learners	2019 Dashboard indicated: 71.4% making progress towards English language proficiency (Very High)	ELPAC 2020-21 - 27.40% Proficient Level 4: 27.40% Level 3: 46.58% Level 2: 20.55% Level 1: 5.48%	ELPAC 2021-22 - 29.23% Proficient Level 4: 29.23% Level 3: 43.08% Level 2: 21.54% Level 1: 6.15%	ELPAC 2022-23 - 26.47% Proficient Level 4: 26.47% Level 3: 44.12% Level 2: 17.65% Level 1: 11.76% Our summative ELPAC results showed a decline of	English Language Learner Progress will be at level green or above.

Metric	Baseline	Year 1 Outcome	Year 2 Outcome	Year 3 Outcome	Desired Outcome for 2023–24
				9.1% with only 50.9% of our students making progress towards English proficiency putting us in the Orange. Although we did see an increase in the number of students who progressed at least 1 ELPI level.	
Access to a Broad Course of Study (California School Dashboard)	Standard Met (2019)	Standard Met	Standard Met	Standard Met	Students will have access to a broad course of study greater than or equal to the baseline summary.
English Language Learner Reclassification Rate	2019-20 County = 9.5% HCCD = 13.5%	2020-21 County = 6.9% HCCD = 16.5%	2021-22 HCCD = We only reclassified 6 students in the 21-22 school year. With the learning loss from the pandemic and the struggles that were faced by our language learners, not as many students met the qualifications, therefore we were further away from our target.	2022-23 HCCD = Are reclassification rate was 15%. Reclassifying 8 of 54 students in the 2022- 23 school year. This is lower than 20-21 school year, but an improvement over the 21-22 school year, as we continue recovery efforts after the school shutdowns.	RFEP Rate will meet or exceed 15%

2024 LCAP Annual Update for the 2023-24 LCAP for Hickman Community Charter District

Goal Analysis

An analysis of how this goal was carried out in the previous year. A description of any substantive differences in planned actions and actual implementation of these actions.

We were successful in supporting our Unduplicated Pupil Population by giving each classroom a half time para educator. This allowed teachers to work with small groups and target our UPP. We implemented a full ELOP for students who needed extra support beyond the bell. Our Reading Specialist was able to support our youngest learners through targeted Reading Intervention. We maintained a robust 1:1 Chromebook model for all students 5th grade and above, while suppling every classroom TK-4 with adequate devices to implement technology instruction in the classroom. Our teachers were given ample time for collaboration to study data and plan for our most at promise students. Our junior high students explored careers opportunities through Outdoor Education and the Career Exploration Center.

An explanation of material differences between Budgeted Expenditures and Estimated Actual Expenditures and/or Planned Percentages of Improved Services and Estimated Actual Percentages of Improved Services.

We did not have an material differences between budgeted Expenditures and actuals.

An explanation of how effective or ineffective the specific actions were in making progress toward the goal during the three-year LCAP cycle.

We were able to use every planned action to its fullest extent. We found success with action items, but fell short of meeting this goal in its entirety. We met parts of this goal and struggled with other parts of the goal. We made our desired outcome in ELA by reaching level Green on the CA Dashboard. However we did not meet that goal in Math. Falling short of Green at level Orange. We did make growth in our Students with Disabilities bringing them to level Yellow. We also fell short in our ELL population. Our desired outcome was level green, but we fell short at level orange. Although we did grow by several percentage points in students who gained an ELPI level according to the dashboard.

A description of any changes made to the planned goal, metrics, desired outcomes, or actions for the coming year that resulted from reflections on prior practice.

This goal was changed is some ways. First and Foremost, we moved it to Goal #1 making it our major focus. We also included a focuses on curriculum that aligns with state standards as well as not just supporting students but also challenging them to reach their best potential.

A report of the Total Estimated Actual Expenditures for last year's actions may be found in the Annual Update Table. A report of the Estimated Actual Percentages of Improved Services for last year's actions may be found in the Contributing Actions Annual Update Table.

Instructions

For additional questions or technical assistance related to the completion of the Local Control and Accountability Plan (LCAP) template, please contact the local county office of education (COE), or the California Department of Education's (CDE's) Local Agency Systems Support Office, by phone at 916-319-0809 or by email at <u>lcff@cde.ca.gov</u>.

Complete the prompts as instructed for each goal included in the 2023–24 LCAP. Duplicate the tables as needed. The 2023–24 LCAP Annual Update must be included with the 2024–25 LCAP.

Goals and Actions

Goal(s)

Description:

Copy and paste verbatim from the 2023-24 LCAP.

Measuring and Reporting Results

• Copy and paste verbatim from the 2023–24 LCAP.

Metric:

• Copy and paste verbatim from the 2023–24 LCAP.

Baseline:

• Copy and paste verbatim from the 2023–24 LCAP.

Year 1 Outcome:

• Copy and paste verbatim from the 2023–24 LCAP.

Year 2 Outcome:

• Copy and paste verbatim from the 2023–24 LCAP.

Year 3 Outcome:

• When completing the 2023–24 LCAP Annual Update, enter the most recent data available. Indicate the school year to which the data applies.

Desired Outcome for 2023–24:

• Copy and paste verbatim from the 2023–24 LCAP.

Timeline for completing the "Measuring and Reporting Results" part of the Goal.

·					Desired Outcome
Metric	Baseline	Year 1 Outcome	Year 2 Outcome	Year 3 Outcome	for Year 3
					(2023–24)
Copy and paste verbatim from the 2023–24 LCAP.	Copy and paste verbatim from the 2023–24 LCAP.	Copy and paste verbatim from the 2023–24 LCAP.	Copy and paste verbatim from the 2023–24 LCAP.	Enter information in this box when completing the 2023–24 LCAP Annual Update.	Copy and paste verbatim from the 2023–24 LCAP.

Goal Analysis

Using actual annual measurable outcome data, including data from the Dashboard, analyze whether the planned actions were effective in achieving the goal. Respond to the prompts as instructed.

A description of any substantive differences in planned actions and actual implementation of these actions.

• Describe the overall implementation of the actions to achieve the articulated goal. Include a discussion of relevant challenges and successes experienced with the implementation process. This must include any instance where the LEA did not implement a planned action or implemented a planned action in a manner that differs substantively from how it was described in the adopted LCAP.

An explanation of material differences between Budgeted Expenditures and Estimated Actual Expenditures and/or Planned Percentages of Improved Services and Estimated Actual Percentages of Improved Services.

• Explain material differences between Budgeted Expenditures and Estimated Actual Expenditures and between the Planned Percentages of Improved Services and Estimated Actual Percentages of Improved Services, as applicable. Minor variances in expenditures or percentages do not need to be addressed, and a dollar-for-dollar accounting is not required.

An explanation of how effective or ineffective the specific actions were in making progress toward the goal during the three-year LCAP cycle.

- Describe the effectiveness or ineffectiveness of the specific actions in making progress toward the goal during the three-year LCAP cycle. "Effectiveness" means the degree to which the actions were successful in producing the desired result and "ineffectiveness" means that the actions did not produce any significant or desired result.
 - In some cases, not all actions in a goal will be intended to improve performance on all of the metrics associated with the goal.
 - When responding to this prompt, LEAs may assess the effectiveness of a single action or group of actions within the goal in the context of performance on a single metric or group of specific metrics within the goal that are applicable to the action(s). Grouping actions with metrics will allow for more robust analysis of whether the strategy the LEA is using to impact a specified set of metrics is working and increase transparency for educational partners. LEAs are encouraged to use such an approach when goals include multiple actions and metrics that are not closely associated.
 - Beginning with the development of the 2024–25 LCAP, the LEA must change actions that have not proven effective over a three-year period.

A description of any changes made to the planned goal, metrics, desired outcomes, or actions for the coming year that resulted from reflections on prior practice.

- Describe any changes made to this goal, expected outcomes, metrics, or actions to achieve this goal as a result of this analysis and analysis of the data provided in the Dashboard or other local data, as applicable.
 - As noted above, beginning with the development of the 2024–25 LCAP, the LEA must change actions that have not proven effective over a three-year period. For actions that have been identified as ineffective, the LEA must identify the ineffective action and must include a description of the following:
 - The reasons for the ineffectiveness, and
 - How changes to the action will result in a new or strengthened approach.

California Department of Education November 2023

Local Control and Accountability Plan

The instructions for completing the Local Control and Accountability Plan (LCAP) follow the template.

Local Educational Agency (LEA) Name	Contact Name and Title	Email and Phone
Hickman Community Charter District	Trish Anderson Superintendent	Tanderson@hickmanschools.org (209) 874-1816

Plan Summary [2024-25]

General Information

A description of the LEA, its schools, and its students in grades transitional kindergarten-12, as applicable to the LEA.

Hickman Community Charter District is a three-school district located in an unincorporated portion of eastern Stanislaus county. The community is surrounded by agriculture: primarily almonds and dairy farms. We serve students from within our traditional district boundaries as well as the many families who choose us as an educational alternative to traditional public schools. Hickman School District joined the Charter world in 1994 when it sponsored a start-up school, Hickman Charter School. Hickman Charter Schools is a "university model" which blends the best of study at home with on-site classes and online programs. It was created in response to parents who were looking for highquality individualized options for their children and teachers who recognized that the traditional system sometimes does not meet the needs of all children. After witnessing the success of the Hickman Charter School students, along with the positive power of the parent/staff collaboration, both the districts' Elementary (K-5) and Middle School (6-8) chose to embrace the possibilities charter status could afford. Charter status empowered us to better meet the challenge of supporting the diverse needs of all students. Thus, in 2000 both schools converted to charter status. The validation of this decision to convert to charter status was evidenced when the middle school was awarded Distinguished School status in 2003 and the elementary school gualified as a Distinguished School nominee in 2004. In 2014 Hickman Charter School was also awarded Distinguished Schools status and in 2019 Hickman Elementary was awarded Distinguished School status. Since there are just 3 schools in the district, once all became charter, we became Hickman Community Charter District. The district-wide charter was renewed by the State Board of Education in 2005, 2010, 2015, and 2020. Hickman Community Charter District has a small overall percentage of low income students and English Learner students. Due to this low percentage, we are not eligible for additional concentration funding that many of our neighboring districts receive from the state of California under the Local Control Funding Formula. Our overall percentage of unduplicated (English Language Learners, Low Income and Foster Youth) is 40% or approximately 412 of our 1.012 students.

Hickman's Mission: Inspiring students to learn and grow to their potential.

Vision: Every student a responsible, productive citizen in a diverse and competitive world.

Values and Beliefs:

Success of All Students

All students can learn and they learn in different ways.

They deserve the opportunity to have instruction delivered in a way that is meaningful, relevant, and accessible to them. The process of learning is as important as the product and requires a growth mindset.

High Expectations:

Expectations for students, parents, and staff are clearly defined, understood, and shared. Students, parents, and staff are empowered, supported, and trained to meet those expectations.

Respect and Integrity:

Every person is valuable and deserves respect.

Communication and interaction is defined by mutual respect, trust, and support.

Teamwork:

Our organization will work collaboratively and creatively to ensure student success in a supportive environment. Successes are recognized and celebrated.

Parent involvement in the team is an essential element of a quality educational experience.

Safety:

Schools and work sites are safe and secure for students, parents, and staff. A safety plan is revised annually by our safety committee, and reviewed by local EMS and law enforcement for support.

Effectiveness and Efficiency:

Financial and human resources are managed effectively, and prioritized to meet the goals and expectations of the organization.

Continuous Improvement:

Staff, parents, and students collaboratively evaluate progress using multiple reliable measures, and make changes when needed.

Reflections: Annual Performance

A reflection on annual performance based on a review of the California School Dashboard (Dashboard) and local data.

Hickman Community Charter District is hard at work building strong and contributing citizens. Our programs have all returned post pandemic and well participated in by students and well attended by our educational partners. We have worked with the COE on a campaign titled "Every Day Counts" to encourage improvement in attendance. It has helped significantly and our attendance is 98.5%. We are proud of our work in the classroom and have even added an enrichment teacher at the campus school to support 3 - 8th grade. We most recently added an additional day to our reading specialists contract to bring her to a FTE to support our youngest struggling readers K-2. Our SBAC testing data shows that our youngest students who were greatly affected by the school closures during the pandemic are now testing age, and a clearly behind of where they should be, which is evident in a slight decline in both ELA and Math Although we do anticipated a decline for a few years as we support our youngest learners to get them back on target.

Campus Programs (HES and HMS)

Both campus schools have seen a slight increase in attendance percentages, so we are able to address learning loss in a much more strategic way when students are present. We continue to work on special enrichment programs such as STEAM, Music, Drama, and Choir. We have also added Art classes as a means to entice students to come to school daily. We are making progress in ELA and Mathematics in some grade levels as indicated on the CA dashboard, but it is a slow recovery process. Even with our decline in scores we continue to out perform most of the schools in our county taking the highest scoring school in 6, 7, 8th grade in ELA and in 6th and 8th in Math.

Non-Classroom Based Program (HCS). Students perform extremely well on the SBAC, however we do not meet the 95% participation rate, so students who do not test are given the lowest score, which gives an unfair picture of the performance of the students who do take the test. When looking at individual scores we can see that they are testing strong. We put great effort into recruiting families to come and test, but many still many opt out.

Successes:

Academics: Our students significantly outperformed both county and state on the 2023 Smarter Balanced Summative Assessments in both ELA and Math. In ELA, more students met or exceeded the standard than their counterparts in Stanislaus County. Even more telling is that we are one of few schools in the county who are not in differentiated assistance. Students also scored higher than the national averages on our local assessment (MAP) in Math, Language, and Reading. Our strength is our ability to communicate with families.

Climate:

Our student survey was given to our 5th-grade and 8th-grade students. Overwhelmingly, 93.5% of our students have a strong belief that if they work hard, they will become better students. 66% of the students have definitive plans to pursue higher education or trade school after high school while 32% of the students are considering post-secondary education. 97% of the students believe their teachers have high expectations for them to succeed and 79% of our students are proud of their school (21% had no opinion on this matter). 81% of our students assuredly feel safe at school while 9% of the students had no opinion on this point. Finally, suspensions were considerably lower this year than previous years. The systems we put in place seem to be working well. We continue to focus on social emotional well being with students by increasing our counselor time. We have also partnered with UOP on a grant that supports aspiring school psychologist and mental health technicians which enables us to have interns on our campus working with kids throughout the year, adding more support to our socially emotionally challenged students. We are optimistic.

Communication:

Our communication reach with ParentSquare is always between 99% and 100% throughout the year. It is well used by all staff including district leaders, site leaders, teachers, counselors and coaches. At HES/HMS have continued their drive to bring back our many community volunteers, and are nearly at full capacity in this area. We continue work on equity and understanding different cultures so we can be culturally aware and create a welcoming environment to welcome all families in the community.

HCS has created a focus on parent educator's training. Our non classroom based programs are taught in the homes of families and parents become the educators. By using credentialed Education Coordinators we are able to work with each individual family and provide the parents the training and resources to be master educators in their own space. Working specifically on topics and concepts they find difficult to teach.

Reflections: Technical Assistance

As applicable, a summary of the work underway as part of technical assistance.

Hickman is not under Technical Assistance.

Comprehensive Support and Improvement

An LEA with a school or schools eligible for comprehensive support and improvement must respond to the following prompts.

Schools Identified

A list of the schools in the LEA that are eligible for comprehensive support and improvement.

We do not have any schools in the district which have been assigned CSI

Support for Identified Schools

A description of how the LEA has or will support its eligible schools in developing comprehensive support and improvement plans.

N/A

Monitoring and Evaluating Effectiveness

A description of how the LEA will monitor and evaluate the plan to support student and school improvement.

N/A

Engaging Educational Partners

A summary of the process used to engage educational partners in the development of the LCAP.

School districts and county offices of education must, at a minimum, consult with teachers, principals, administrators, other school personnel, local bargaining units, parents, and students in the development of the LCAP.

Charter schools must, at a minimum, consult with teachers, principals, administrators, other school personnel, parents, and students in the development of the LCAP.

An LEA receiving Equity Multiplier funds must also consult with educational partners at schools generating Equity Multiplier funds in the development of the LCAP, specifically, in the development of the required focus goal for each applicable school.

Educational Partner(s)	Process for Engagement
Faculty	LCAP developers had regular attendance at faculty meetings throughout the year working with faculty, gaining valuable input in areas of need. Evaluating what the programs supported through the LCAP and determining their effectiveness for continued improvement.
District level and site level management	All district and site administration met monthly with the superintendent to discuss any programs that were no longer deemed effective or barriers that still existed and how we could remove the barriers. We also celebrated the programs that were working well and processes to continue such programs.
Other School Personnel and Parents	Superintendent held regular "town-hall" type meetings that were open to all school personnel and parents. These meetings were held four times in the year rotating from morning to evening and in-person and virtual in an attempt to meet everyones scheduling needs.
Students	Principals, directors and the superintendent met with student groups throughout the year as well as collected data through student surveys to gain input from students. The Superintendent holds an "Open-door Policy" for all students. They are encouraged to come and share concerns or needs at anytime of the school day.
Hickman Association of Teachers -	The Superintendent and the CBO met with the HAT board each month to review input that they had gathered at their unit meetings.
SELPA	Hickman Administration met with Matt Devins, SELPA Director bi- annually to discuss needs of the district in supporting students with special disabilities.

Educational Partner(s)	Process for Engagement
	Hickman's ELPAC coordinator held quarterly DELAC meetings to gain input from our DELAC members and shared the results of this input at the district level input meetings.

A description of how the adopted LCAP was influenced by the feedback provided by educational partners.

Large charts were made with each goal on the chart. Educational partners were each given a one-page recap of the LCAP in an effort to make it more understandable and engage non-educational individuals. All partners were encouraged to travel around the room and write a need on each chart that fell under that specific goal. Each partner group used a different color marker, this allowed us to see the areas of need that were the most important to each group. We had administrators in the room guiding individuals and answering clarifying questions as our partners worked through the process. After these charts had made it through all educational partners the data was transferred to charts, and analyzed. We worked to determine which programs were within our budget and how we might provide that support going forward. After analyzing the collected feedback it was determined that our educational partners felt that our EL students needed more support in intervention to help build foundational skills in language development that were lost during school closures, which we address in Goal 1, action 3. Parents and staff felt our webpage was in need of a facelift so that parents would have easier access to school activities and could engage and support their students better, which we will address in Goal 3, Action 2. It was also discovered that staff requested training to support students with disabilities, so in Goal 1 Action 1 we are focusing on UDL professional development.

Goal

Goal #	Description	Type of Goal			
1	Ensure Hickman students are college-and-career-ready by creating learning environments that support and challenge all students at their level, using curriculum that aligns with state standards.	Broad Goal			
State Prio	rities addressed by this goal.				
Priority 1: Basic (Conditions of Learning)					
,	2: State Standards (Conditions of Learning) 4: Pupil Achievement (Pupil Outcomes)				

An explanation of why the LEA has developed this goal.

This goal was developed through feedback from all partners. Results of data collected shows that all educational partners make student success a number one priority in our educational process. By ensuring that all students are college and career ready, we know they will find continued success. It was also determined that we should work to meet ALL students at their level to provide supports as needed. Many students have varying needs and not all students learn the same.

Metric #	Metric	Baseline	Year 1 Outcome	Year 2 Outcome	Target for Year 3 Outcome	Current Difference from Baseline
1.1	SBAC Scores Math ELA CAST Source: California Dashboard	Our baseline scores on the 22-23 SBAC are as follows: ELA 52.16% Met or exceeded the standard Math 38.16% Met or exceeded the standard CAST: 40.69% Met or exceeded the standard			ELA 60.00% Met or exceeded the standard Math 45.00% Met or exceeded the standard CAST: 45.00% Met or exceeded the standard	
1.2	Implementation of Academic Content and Performance standards, including ELD	Academic Standards 23-24: (Averages)			Academic Standards: (Averages)	

Metric #	Metric	Baseline	Year 1 Outcome	Year 2 Outcome	Target for Year 3 Outcome	Current Difference from Baseline
	Source: Local Indicator Tool (Priority 2)	Professional Learning - 4 Aligned Instructional Materials - 5 Implementing Policies - 5 Progress Implementing - 4 Support for Teachers and Admin - 5			Professional Learning - 5 Aligned Instructional Materials - 5 Implementing Policies - 5 Progress Implementing - 5 Support for Teachers and Admin - 5	
1.3	English Learner Progress Indicator Source: California School Dashboard	English Learner Progress Indicator 23- 24: Progressed 1 ELPI Level: 53.1% Maintained ELPI Level: 6.1% Maintained Lower ELPI Levels: 26.5% Decreased ELPI Level: 14.3%			English Learner Progress Indicator: Progressed 1 ELPI Level: 65% Maintained ELPI Level: 5% Maintained Lower ELPI Levels: 20% Decreased ELPI Level: 10%	
1.4	Access to Curriculum- aligned Instructional Material Source Local Indicator Tool (Priority 1)	LCFF Priority 1 - 23-24 Students without Access to Instructional Material - 0			Students without Access to Instructional Material - 0	
1.5	EL Reclassification Rate	Percentage of RFEP Students - 23-24 - 19%			Percent of RFEP Students - 25%	

Metric #	Metric	Baseline	Year 1 Outcome	Year 2 Outcome	Target for Year 3 Outcome	Current Difference from Baseline
	Source: Locally approved Reclassification Process and the California Dashboard					
1.6	Implementation of Academic Content and Performance standards, including ELD Source: Local Indicator Tool (Priority 2)	Percentage of appropriately assigned teachers: 79.1%			Percentage of appropriately assigned teachers: 100%	

Goal Analysis [2023-24]

An analysis of how this goal was carried out in the previous year.

A description of overall implementation, including any substantive differences in planned actions and actual implementation of these actions, and any relevant challenges and successes experienced with implementation.

Not Applicable.

An explanation of material differences between Budgeted Expenditures and Estimated Actual Expenditures and/or Planned Percentages of Improved Services and Estimated Actual Percentages of Improved Services.

Not Applicable.

A description of the effectiveness or ineffectiveness of the specific actions to date in making progress toward the goal.

Not Applicable.

A description of any changes made to the planned goal, metrics, target outcomes, or actions for the coming year that resulted from reflections on prior practice.

Not Applicable.

Actions

Action #	Title	Description	Total Funds	Contributing
1.1	Develop Exceptional Learning Environments	Deliver relevant and engaging instruction in all contents that develop and practice 21st Century Skills Eliminate learning barriers by providing PD and support in UDL(Universal Design Learning), Intervention strategies, as well as any new curriculum or support materials/programs we develop, assuring that we are able to make connections and understand the barriers that affect our SED, EL, Foster Youth, and Students with Disabilities so that they have access to the common core academic standards. Assure that we have adequate instructional material so that our Unduplicated students all have full access to their own materials.	\$776,351.00	Yes
1.2	Provide High Quality Staff	Recruit, develop, and retain strong educators and support staff in all classifications; Certificated, Classified, and Administration. Provide relevant Professional Development that empowers our educators to break barriers and allow students to meet their highest levels of achievement. Build and retain support staff that guarantees the implementation of of actions, programs, and services in our LCAP guarantee appropriately credentialed teachers placed in the correct assignments.	\$6,694,552.00	No
1.3	Provide support to our language learners.	Support our English Learners in their quest of becoming fluent multilingual students. Mastering the English language while maintaining strength in their native language.	\$33,453.00	Yes

Goal

Goal #	Description	Type of Goal
2	Enhance Student Achievement through a Safe and Stimulating Learning Environment, centered on cultivating a secure, well-maintained learning facility that encourages creativity and innovation among students. We are committed to providing a holistic approach that prioritizes not only students but also staff and parents.	Focus Goal

State Priorities addressed by this goal.

Priority 1: Basic (Conditions of Learning) Priority 3: Parental Involvement (Engagement)

Priority 6: School Climate (Engagement)

Priority 7: Course Access (Conditions of Learning)

Priority 8: Other Pupil Outcomes (Pupil Outcomes)

An explanation of why the LEA has developed this goal.

This goal was developed by data evidenced in our Healthy Kids Survey, our school based student survey as well as town hall meetings, parent surveys, faculty meetings and staff surveys. Students, parents, and staff have a strong belief that if students do not feel emotionally and physicall safe on a school campus that it creates a difficult barrier to educate even the most enthusiastic student, but more so, our at promise student really suffer in unsafe environments.

Metric #	Metric	Baseline	Year 1 Outcome	Year 2 Outcome	Target for Year 3 Outcome	Current Difference from Baseline
2.1	Suspension Rate Source: Ca School Dashboard	Suspension Rates 23- 24 Suspension Rate All: 1.2% suspended at least 1 day - Level Green Suspension Rate EL: 3.6% suspended at			Suspension Rate: 1% suspended at least 1 day - Level Green or higher Suspension Rate EL: 1% suspended at least 1 day - Level Green or higher	

Metric #	Metric	Baseline	Year 1 Outcome	Year 2 Outcome	Target for Year 3 Outcome	Current Difference from Baseline
		least 1 day - Level Orange Suspension Rate SWD: 2.8% suspended at least 1 day - Level Orange Suspension Rate SED: 1.8% suspended at least 1 day - Level Green			Suspension Rate SWD: 1% suspended at least 1 day - Level Green or higher Suspension Rate SED: 1% suspended at least 1 day - Level Green or higher	
2.2	Student emotional safety and connectedness Source: Healthy Kids Survey	We will give the Healthy Kids Survey in the 24- 25 school year and will also enter that here as a baseline once the data is received.			98% of students will feel connected to school and emotionally well.	
2.3	Biannual Student Survey	During the 23-24 school year a student survey was used in lieu of the Healthy kid survey 95% of our students feel connected to school and emotionally well.			98% of students will feel connected to school and emotionally well.	
2.4	Parents who feel their families have a positive school connectedness with adequate support, with emphasis on parents of SED, SWD, and El students. Source: Annual Parent Survey	23-24 Annual Parent Survey: 90% of parents surveyed indicate they feel connected to school, are satisfied home school communication and support.			95% of parents surveyed will indicate students feel connected to school, are satisfied home school communication.	

Metric #	Metric	Baseline	Year 1 Outcome	Year 2 Outcome	Target for Year 3 Outcome	Current Difference from Baseline
2.5	Facilities Condition (LCFF Priority 1) Source: Local Indicator Tool	2023-24 Local Indicators Reflection tool: All Facilities in good repair. Broad Course of Study - Standard Met			All Facilities in good repair. Broad Course of Study - Standard Met	
2.6	Staff Safety and Connectedness Source: Annual Staff Survey	Will establish a baseline with our 24-25 survey.			95% of staff surveyed will indicate they feel connected to school and safe.	
2.7	Broad Course of study including programs that include Students with Disabilities, Socially economically disadvantaged students, and English learners. Source: Local Indicator Tool	2023-24 Local Indicator Reflection Tool Broad Courses of Study - Standard Met			Broad Courses of Study - Standard Met	
2.8	Physical Fitness Testing - Participation Rate Source: Local Data	Participation Rate: 24- 25 Baseline to be determined			Participation Rate: 100%	

Goal Analysis [2023-24]

An analysis of how this goal was carried out in the previous year.

A description of overall implementation, including any substantive differences in planned actions and actual implementation of these actions, and any relevant challenges and successes experienced with implementation.

Not Applicable.

An explanation of material differences between Budgeted Expenditures and Estimated Actual Expenditures and/or Planned Percentages of Improved Services and Estimated Actual Percentages of Improved Services.

Not Applicable.

A description of the effectiveness or ineffectiveness of the specific actions to date in making progress toward the goal.

Not Applicable.

A description of any changes made to the planned goal, metrics, target outcomes, or actions for the coming year that resulted from reflections on prior practice.

Not Applicable.

Actions

Action #	Title	Description	Total Funds	Contributing
2.1	Build and Support Strong Relationships and Positive School Climate	Create caring, safe and welcoming school environments that support student needs, high expectations, responsibility, independence, and social- emotional skills. Maintain counselors, school psychologists, and administrators who provide guidance lessons to at-risk-students.	\$233,949.00	Yes
2.2	Engage Students With Equity and Purpose	Develop programs and master schedules to increase student opportunities for interaction, communication in a positive school environment resulting in increased attendance. Provide a multitude of enrichment opportunities through: The Arts, Technology, Physical education, STEAM Learning models, and electives.	\$121,489.00	Yes

Action #	Title	Description	Total Funds	Contributing
		Continue to provide for student health and wellness through our nurses.		
2.3	Create and Maintain Safe Environments at All Facilities	Review and maintain existing structures for safety, efficiency, and aesthetics Continue with our facilities plan regarding maintenance, repair, and cleanliness. Continue reviewing our transportation system to keep vehicles in good repair and efficiently operating	\$60,000.00	No
2.4	Maintain support in counseling services for students with social emotional needs	Evaluating our SEL programs, develop a district wide screening tool, provide continuing support to those pupils identified through our counseling services.	\$60,000.00	Yes

Goal

Goal #	Description	Type of Goal			
3	Hickman Community Charter District will foster student, family, and community engagement to create collaborative educational partnerships that benefit every student.	Broad Goal			
State Priorities addressed by this goal.					
Priority 3: Parental Involvement (Engagement) Priority 5: Pupil Engagement (Engagement)					
Priority 6: School Climate (Engagement)					

An explanation of why the LEA has developed this goal.

Through town hall meetings and parent surveys, parents still feel a disconnect with school after the school closures. All educational partners believe that family and community engagement is key to student sucess.

Metric #	Metric	Baseline	Year 1 Outcome	Year 2 Outcome	Target for Year 3 Outcome	Current Difference from Baseline
3.1	Parents feel supported with academics and their input is valued Source:Annual Parent Surveys	We will establish this baseline with our 24-25 parent survey			95 % of parents surveyed indicated families feel connected to school and are satisfied with home to school communication. 95% feel their input is valued by their school and the district as a whole.	
3.2	Attendance Rate	2023-24 Powerschool attendance Rate			98% ADA	

Metric #	Metric	Baseline	Year 1 Outcome	Year 2 Outcome	Target for Year 3 Outcome	Current Difference from Baseline
	Source: Attendance Reports in Powerschool	96.7% ADA				
3.3	Chronic Absenteeism Source: Ca School Dashboard	2022-23 California Dashboard Chronically Absent - All: 5.6% Level Green Chronically Absent - SWD: 10.6% Level Yellow Chronically Absent - SED: 7.6% Level Green Chronically Absent - EL: 8.5% Level Green			Chronically Absent - All: 4% Level Green Chronically Absent - SWD: 6% Level Yellow Chronically Absent - SED: 6% Level Green Chronically Absent - EL: 6% Level Green	
3.4	Middle School Drop-out Rate Source: Powerschool Enrollment data	Middle School Students who drop out - 0%			Middle School Students who drop out - 0%	
3.5	Expulsion Rate Source: PowerSchool Discipline Data	Expulsion Rate - 23-24: 0%			Expulsion Rate: 0%	

Goal Analysis [2023-24]

An analysis of how this goal was carried out in the previous year.

A description of overall implementation, including any substantive differences in planned actions and actual implementation of these actions, and any relevant challenges and successes experienced with implementation.

Not Applicable.

An explanation of material differences between Budgeted Expenditures and Estimated Actual Expenditures and/or Planned Percentages of Improved Services and Estimated Actual Percentages of Improved Services.

Not Applicable.

A description of the effectiveness or ineffectiveness of the specific actions to date in making progress toward the goal.

Not Applicable.

A description of any changes made to the planned goal, metrics, target outcomes, or actions for the coming year that resulted from reflections on prior practice.

Not Applicable.

Actions

Action #	Title	Description	Total Funds	Contributing
3.1	Establish and Maintain Partners in Education	Provide parent training to increase their skills as partners in education. Maintain opportunities for parents to volunteer and participate in leadership roles at schools.	\$40,000.00	Yes
3.2	Provide Regular and Interactive Communication to Our Partners	Maintain online communication platforms, district/school websites and social media access to inform and communicate with parents. Provide translation and interpretation services and support for our students who have language barriers	\$45,000.00	Yes

Increased or Improved Services for Foster Youth, English Learners, and Low-Income Students [2024-25]

Total Projected LCFF Supplemental and/or Concentration Grants	Projected Additional 15 percent LCFF Concentration Grant
\$949,437.00	\$

Required Percentage to Increase or Improve Services for the LCAP Year

Projected Percentage to Increase or Improve Services for the Coming School Year		LCFF Carryover — Dollar	Total Percentage to Increase or Improve Services for the Coming School Year
8.205%	0.018%	\$1,945.00	8.223%

The Budgeted Expenditures for Actions identified as Contributing may be found in the Contributing Actions Table.

Required Descriptions

LEA-wide and Schoolwide Actions

For each action being provided to an entire LEA or school, provide an explanation of (1) the unique identified need(s) of the unduplicated student group(s) for whom the action is principally directed, (2) how the action is designed to address the identified need(s) and why it is being provided on an LEA or schoolwide basis, and (3) the metric(s) used to measure the effectiveness of the action in improving outcomes for the unduplicated student group(s).

Goal and Action #	Identified Need(s)	How the Action(s) Address Need(s) and Why it is Provided on an LEA-wide or Schoolwide Basis	Metric(s) to Monitor Effectiveness
1.1	Action: Develop Exceptional Learning Environments Need: Based on the Dashboard our UPP continue to perform below our other student groups. Assure that all students have environments that are rigorous, relevant, and responsive. Scope:	By developing learning environments that that give all students access to the curriculum and core instruction through UDL, we can meet every student at their level. This action address the needs of our unduplicated student groups while also providing exceptional learning environments for all students, this is why it is being provided LEA-wide.	1.1 SBAC Scores 1.2 Implementation of Academic Content and Performance Standards including ELD 1.3 English Learner Progress Indicator 1.4 access to Curriculum- aligned Instructional Material

Goal and Action #	Identified Need(s)	How the Action(s) Address Need(s) and Why it is Provided on an LEA-wide or Schoolwide Basis	Metric(s) to Monitor Effectiveness
	LEA-wide		
1.2	Action: Provide High Quality Staff Need: In the past 2 years we have had to contract out for special services because open positions went unfilled. We were required to have a long-term sub in our middle school Science Classroom due to not being able to fill the position. Being a rural school it is difficult to attract staff, we find it difficult to compete with higher wages paid in neighboring districts. Recruiting and retaining quality educators proves to be difficult. Scope:	Developing a quality recruiting plan and working to stay competitive with our neighboring districts gives us a better chance of attracting high quality educators. Having a professional Development program that includes induction, will help us retain these quality educators. Retention of high quality educators will directly support our unduplicated student population. This is an LEA-wide action because we believe that all schools in the district will benefit from this plan.	1.2 Implementation of Academic Content and Performance Standards including ELD - Local Indicator Priority 2
2.1	Action: Build and Support Strong Relationships and Positive School Climate Need: Based on the Dashboard Data, our UPP continue to struggle social emotionally, behaviorally and academically since the school closures. Scope: LEA-wide	Students need support with Positive behavior systems, as well as social emotional support, coupled with academic intervention to build a complete MTSS to support the needs of our English Learners, low income, and Foster Youth. By increasing our counseling time, intervention time, and working to develop an SEL screening tool, will allow us to continue to identify and support our students who struggle. This is an LEA-wide action because all schools need a robust MTSS in place.	2.1 Suspension Rate 2.2 Student Emotional Safety and Connectedness 2.3 Biannual Student Survey 2.4 Parents who feel their families have a positive school connectedness, with adequate support with emphasis on parent of SED, SWD, and EL students
2.2	Action: Engage Students With Equity and Purpose	This action will identify each student's individual need and allow us to develop systems to support these needs and remove barriers so that	2.1 Suspension Rate 2.2 Student Emotional Safety and Connectedness 2.3

2024-25 Local Control and Accountability Plan for Hickman Community Charter District

Goal and Action #	Identified Need(s)	How the Action(s) Address Need(s) and Why it is Provided on an LEA-wide or Schoolwide Basis	Metric(s) to Monitor Effectiveness		
	Need: Based on Dashboard data our UPP perform lower than their peers, therefore we must assure our Unduplicated Students are provided with what they need to have equal access to the core curriculum as the peers do. We also have to provide access to greater opportunities for these students through a broad course of study, including CTE, Technology, and The Arts. Scope: LEA-wide	Unduplicated students have equal access. We will also build on our class offerings through a restructuring of our Master Schedule to offer a broad course of study to our UPP. This is an LEA- wide action because all schools have students that have barriers to learning.	Biannual Student Survey 2.4 Parents who feel their families have a positive school connectedness, with adequate support with emphasis on parent of SED, SWD, and EL students		
2.3	Action: Create and Maintain Safe Environments at All Facilities Need: Based on staff and Students surveys, everyone needs to be (and feel) safe at school. Scope:	Maintaining safe environments, and well maintained, state of the art facilities allow our UPP and staff to feel safe in their environment so they can focus on learning. This is an LEA-wide action because all schools need to be well maintained and safe for all students.	2.5 Facilities Condition (LCFF Priority 1) 2.6 Staff Safety and Connectedness		
2.4	Action: Maintain support in counseling services for students with social emotional needs Need: Through data collected at SART meetings, SEL screeners, and student surveys many students do not have access to counseling services at home.	By providing social emotional support to our UPP at school, not only supports them at school, but also allows us to help whole families find outside services that may be available to them. All students will benefit from emotional support services, which is why we are offering this LEA- wide.	2.1 Suspension Rate 2.2 Student Emotional Safety and Connectedness 2.3 Biannual Student Survey 2.4 Parents who feel their families have a positive school connectedness, with adequate support with emphasis on parent of		

Goal and Action #	Identified Need(s)	How the Action(s) Address Need(s) and Why it is Provided on an LEA-wide or Schoolwide Basis	Metric(s) to Monitor Effectiveness			
	Scope: LEA-wide		SED, SWD, and EL students			
3.1	Action: Establish and Maintain Partners in Education Need: We are a small rural LEA data gathered from parent and staff surveys, community and parental support are vital to our success and that of our students. The CA School Dashboard show that our Unduplicated Pupils are more chronically absent than that of their peers. Scope: LEA-wide	In order to offer special programs such as athletics, science fairs, spelling bees, drama productions, etc. We rely on the support of our educational partners plan and staff these events. When an Unduplicated student's family is connected to the school in a positive way, the students tend to thrive. All students will benefit from special programs, and as a small school where campuses are combined we are offering this LEA-wide.	3.1 Parents feel supported with academics and their input is valued 3.2 attendance Rate 3.3 Chronic Absenteeism			
3.2	Action: Provide Regular and Interactive Communication to Our Partners Need: Parent Surveys show that parents need easily accessible school information in order to support their students. Our Students with Disabilities need school connectedness when they are absent from school to assist with re- engagement according to the CA School Dashboard data. Scope:	By restructuring our website and continuing to utilize Parent Square and Google Classroom, we will increase our interactions with families of Unduplicated Students to increase their involvement on all of our campuses. All student will benefit from having better access to school information and this is why this is an LEA-Wide action because the Website is a district site with branches off for each school. Parent square is also used district wide and strongly utilized by all students.	3.1 Parents feel supported with academics and their input is valued			

Goal and Action #	Identified Need(s)	How the Action(s) Address Need(s) and Why it is Provided on an LEA-wide or Schoolwide Basis	Metric(s) to Monitor Effectiveness
	LEA-wide		

Limited Actions

For each action being solely provided to one or more unduplicated student group(s), provide an explanation of (1) the unique identified need(s) of the unduplicated student group(s) being served, (2) how the action is designed to address the identified need(s), and (3) how the effectiveness of the action in improving outcomes for the unduplicated student group(s) will be measured.

Goal and Action #	Identified Need(s)	How the Action(s) are Designed to Address Need(s)	Metric(s) to Monitor Effectiveness
1.3	Action: Provide support to our language learners. Need: Based on SBAC data, our EL students need support with mastering the English language so that they can access the core curriculum as their English fluent peers do. Our Dashboard data shows our ELPI progress could improve in several areas. We had 14.3% who decreased an ELPI level and we need to support those students. Scope: Limited to Unduplicated Student Group(s)	By increasing our support staff that work with our English learners, each student will receive additional supports, as well as bilingual liaisons that can meet with our EL families and help them find services that will also help them become more fluent in English and more connected to school. We continue to improve our reclassification rate, however we will continue to support those students to continue this improvement.	1.1SBAC Scores, 1.2Implementation of Academic COntent and Performance Standards including ELD, 1.3 English Learner Progress Indicator

For any limited action contributing to meeting the increased or improved services requirement that is associated with a Planned Percentage of Improved Services in the Contributing Summary Table rather than an expenditure of LCFF funds, describe the methodology that was used to determine the contribution of the action towards the proportional percentage, as applicable.

NA

Additional Concentration Grant Funding

A description of the plan for how the additional concentration grant add-on funding identified above will be used to increase the number of staff providing direct services to students at schools that have a high concentration (above 55 percent) of foster youth, English learners, and low-income students, as applicable.

NA

Staff-to-student ratios by type of school and concentration of unduplicated students	Schools with a student concentration of 55 percent or less	Schools with a student concentration of greater than 55 percent
Staff-to-student ratio of classified staff providing direct services to students	1:35	0
Staff-to-student ratio of certificated staff providing direct services to students	1:17.5	0

2024-25 Total Expenditures Table

LCAP Year	1. Projected LCFF Base Grant (Input Dollar Amount)	2. Projected LCFF Supplemental and/or Concentration Grants (Input Dollar Amount)	3. Projected Percentage to Increase or Improve Services for the Coming School Year (2 divided by 1)	LCFF Carryover — Percentage (Input Percentage from Prior Year)	Total Percentage to Increase or Improve Services for the Coming School Year (3 + Carryover %)		
Totals	\$11,571,507	949,437.00	8.205%	0.018%	8.223%		
Totals	LCFF Funds	Other State Funds	Local Funds	Federal Funds	Total Funds	Total Personnel	Total Non-personnel
Totals	\$6,937,290.00 \$333,389.00		\$549,853.00	\$244,262.00	\$8,064,794.00	\$7,836,029.00	\$228,765.00

Goal #	Action #	Action Title	Student Group(s)	Contributing to Increased or Improved Services?		Unduplicated Student Group(s)	Location	Time Span	Total Personnel	Total Non- personnel	LCFF Funds	Other State Funds	Local Funds	Federal Funds	Total Funds	Planned Percentage of Improved Services
1	1.1	Develop Exceptional Learning Environments	English Learners Foster Youth Low Income	Yes	LEA- wide	English Learners Foster Youth Low Income	All Schools	2024 - 2027	\$746,351.0 0	\$30,000.00	\$752,623.00			\$23,728.00	\$776,351 .00	
1	1.2	Provide High Quality Staff	Students with Disabilities English Learners Foster Youth Low Income	No		English Learners Foster Youth Low Income	All Schools	2024-2027	\$6,694,552 .00	\$0.00	\$5,707,182.00	\$333,389.00	\$433,447.00	\$220,534.0 0	\$6,694,5 52.00	
1	1.3	Provide support to our language learners.	English Learners Foster Youth Low Income	Yes	to Undupli	English Learners Foster Youth Low Income	All Schools	2024-2027	\$33,453.00	\$0.00	\$33,453.00				\$33,453. 00	
2	2.1	Build and Support Strong Relationships and Positive School Climate	English Learners Foster Youth Low Income	Yes	LEA- wide	English Learners Foster Youth Low Income	All Schools	2024-2027	\$190,184.0 0	\$43,765.00	\$117,543.00		\$116,406.00		\$233,949 .00	
2	2.2	Engage Students With Equity and Purpose	English Learners Foster Youth Low Income	Yes	LEA- wide	English Learners Foster Youth Low Income	All Schools	2024-2027	\$121,489.0 0	\$0.00	\$121,489.00				\$121,489 .00	
2	2.3	Create and Maintain Safe Environments at All Facilities	All Students with Disabilities English Learners Foster Youth Low Income	No		English Learners Foster Youth Low Income	All Schools	2024-2027	\$0.00	\$60,000.00	\$60,000.00				\$60,000. 00	
2	2.4	students with social emotional needs	English Learners Foster Youth Low Income	Yes	LEA- wide	English Learners Foster Youth Low Income	All Schools	2024-2027	\$30,000.00	\$30,000.00	\$60,000.00				\$60,000. 00	Dogo 25 of 62

2024-25 Local Control and Accountability Plan for Hickman Community Charter District

Goal	# Action #	Action Title	Student Group(s)	Contributing to Increased or Improved Services?	-	Unduplicated Student Group(s)	Location	Time Span	Total Personnel	Total Non- personnel	LCFF Funds	Other State Funds	Local Funds	Federal Funds	Total Funds	Planned Percentage of Improved Services
3	3.1	Establish and Maintain Partners in Education	English Learners Foster Youth Low Income	Yes	LEA- wide		All Schools	2024-2027	\$20,000.00	\$20,000.00	\$40,000.00				\$40,000. 00	
3	3.2	Provide Regular and Interactive Communication to Our Partners	English Learners Foster Youth Low Income	Yes	LEA- wide	English Learners Foster Youth Low Income	All Schools	2024-2027	\$0.00	\$45,000.00	\$45,000.00				\$45,000. 00	

2024-25 Contributing Actions Table

1. Projected LCFF Base Grant		2. Projected LCFF Supplemental and/or Concentration Grants	3. Projected Percentage to Increase or Improve Services for the Coming School Year (2 divided by 1)	LCFF Carryover — Percentage (Percentage from Prior Year)	Total Percentage to Increase or Improve Services for the Coming School Year (3 + Carryover %)	4. Total Planned Contributing Expenditures (LCFF Funds)	Planned Pontributing xpenditures CFF Funds) Percentage of Improved Services (%) t		Planne Percentag Increase Improv Services the Com School Y (4 divideo 1, plus	ge to or re for ing rear d by	Totals by Type	Total LCFF Funds
\$11,5	571,507	949,437.00	8.205%	0.018%	8.223%	\$1,170,108.00	0.0	00%	10.112	%	Total:	\$1,170,108.00
											LEA-wide Total:	\$1,136,655.00
											Limited Total:	\$33,453.00
											Schoolwide Total:	\$0.00
Goal	Action #	Action	Title	Contributing to Increased or Improved Services?	Scope		Unduplicated Student Group(s) Location		ation	Expe Co	Planned enditures for ontributing tions (LCFF Funds)	Planned Percentage of Improved Services (%)
1	1.1	Develop Excep Learning Enviro		Yes	LEA-wide	English Le Foster You Low Incom	ıth	All Sch	ools	\$7	752,623.00	
1	1.2	Provide High Q	uality Staff				English Learners Foster Youth		ools	\$5,	707,182.00	
1	1.3	Provide suppor language learn		Yes	Limited to Unduplicated Student Group(s	English Le Foster You) Low Incom	_earners All Schools outh		\$	33,453.00		
2	2.1	Build and Supp Relationships a School Climate	and Positive	Yes	LEA-wide	English Le	English Learners All Schools Foster Youth		ools	\$1	117,543.00	
2	2.2	Engage Studer Equity and Pur		Yes	LEA-wide	English Le Foster You Low Incom	ıth	All Sch	ools	\$1	121,489.00	
2	2.3	Create and Ma Environments a Facilities				English Le Foster You Low Incom	ıth			\$	60,000.00	
2	2.4	Maintain suppo counseling serv		Yes	LEA-wide	English Le Foster You		All Sch	ools	\$	60,000.00	

Goal	Action #	Action Title	Contributing to Increased or Improved Services?	Scope	Unduplicated Student Group(s)	Location	Planned Expenditures for Contributing Actions (LCFF Funds)	Planned Percentage of Improved Services (%)
		students with social emotional needs			Low Income			
3	3.1	Establish and Maintain Partners in Education	Yes	LEA-wide	English Learners Foster Youth Low Income	All Schools	\$40,000.00	
3	3.2	Provide Regular and Interactive Communication to Our Partners	Yes	LEA-wide	English Learners Foster Youth Low Income	All Schools	\$45,000.00	

2023-24 Annual Update Table

Totals	Last Year's Total Planned Expenditures (Total Funds)	Total Estimated Expenditures (Total Funds)
Totals	\$7,536,027.00	\$7,518,951.00

Last Year's Goal #	Last Year's Action #	Prior Action/Service Title	Contributed to Increased or Improved Services?	Last Year's Planned Expenditures (Total Funds)	Estimated Actual Expenditures (Input Total Funds)
1	1.1	HCS: Provide additional intervention curriculum in the areas of Science, ELA and Writing Curriculum	Yes	\$20,000.00	\$20,000.00
1	1.2	Teacher Professional Development	Yes	\$26,100.00	\$26,100.00
1	1.3	Teacher Induction Program	No	\$18,000.00	\$18,000.00
1	1.4	HES and HMS: Math and ELA collaboration and articulation weekly meetings	Yes	\$25,270.00	\$25,270.00
1	1.5	Hire and retain highly qualified fully credentialed teachers and instructional staff	No	\$6,209,977.00	\$6,209,977.00
1	1.6	Facilities	No	\$60,000.00	\$60,000.00
1	1.7	Instructional aides to assist EL students in understanding and working on their classroom assignments	Yes	\$32,479.00	\$32,479.00
1	1.8	HCS: One FTE Intervention Teacher	Yes	\$81,376.00	\$81,394.00
1	1.9	HCS: Intervention/Special Education Instructional Aide	Yes	\$39,394.00	\$39,394.00
1	1.10	0.20 HES PE Specialist	Yes	\$17,631.00	\$17,631.00
1	1.11	0.20 HES Art	Yes	\$30,000.00	\$30,000.00

2024-25 Local Control and Accountability Plan for Hickman Community Charter District

Page 29 of 62

Last Year's Goal #	Last Year's Action #	Prior Action/Service Title	Contributed to Increased or Improved Services?	Last Year's Planned Expenditures (Total Funds)	Estimated Actual Expenditures (Input Total Funds)
2	2.1	Provide Parent Educator Training	Yes	\$73,348.00	\$73,348.00
2	2.2	Jumpstart	Yes	\$1,700.00	\$1,700.00
2	2.3	Student Assistance Program	Yes	\$37,962.00	\$37,962.00
2	2.4	Social Emotional Wellness	Yes	\$10,000.00	\$10,000.00
2	2.5	Parent Communication	No Yes	\$42,175.00	\$25,081.00
2	2.6	Attendance clerk	No	\$14,936.00	\$14,936.00
2	2.7	SARB Services	Yes	\$3,500.00	\$3,500.00
2	2.8	Provide Health Clerks for Schools	Yes	\$65,389.00	\$65,389.00
2	2.9	Continue to Provide Psychologist/Counselor	Yes	\$141,921.00	\$141,921.00
2	2.10	Parent Engagement Events	Yes	\$5,000.00	\$5,000.00
3	3.1	Tutoring	Yes	\$20,000.00	\$20,000.00
3	3.2	Beyond the Bell Intervention	Yes	\$31,800.00	\$31,800.00
3	3.3	Homework Club	Yes	\$6,259.00	\$6,259.00

2024-25 Local Control and Accountability Plan for Hickman Community Charter District

Last Year's Goal #	Last Year's Action #	Prior Action/Service Title	Contributed to Increased or Improved Services?	Last Year's Planned Expenditures (Total Funds)	Estimated Actual Expenditures (Input Total Funds)
3	3.4	Reading Specialist	Yes	\$96,708.00	\$96,708.00
3	3.5	Summer School	Yes	\$80,000.00	\$80,000.00
3	3.6	Interim Assessments	Yes	\$5,256.00	\$5,256.00
3	3.7	Continue to provide and service 1:1 technology in grades 1-8 and 1:2 in Kindergarten.	Yes	\$80,000.00	\$80,000.00
3	3.8	HMS Collaborative Advisory Time (CAT)	Yes	\$103,157.00	\$103,157.00
3	3.9	6th Grade Camp	Yes	\$4,000.00	\$4,000.00
3	3.10	Career Exploration (HCS and HMS)	Yes	\$16,000.00	\$16,000.00
3	3.11	Intervention Teacher for HMS, HES, HCS	Yes	\$136,689.00	\$136,689.00

2023-24 Contributing Actions Annual Update Table

LC Supple and Conce Gra (Input Amo	imated CFF emental d/or ntration ants Dollar Dollar Dunt) 2,502	4. Total Planned Contributing Expenditures (LCFF Funds)	7. Total Es Expenditu Contribu Action (LCFF Fu	res for uting ns unds)	Difference Between Pla and Estima Expenditure Contributi Actions (Subtract 7 f 4) \$0.00	nned ited s for ng	5. Total Planne Percentage o Improved Services (%) 0.000%	f	8. Total Estimated Percentage of Improved Services (%) 0.000%	Betwee and E Perce Imj Se (Subtr	ference en Planned Estimated entage of proved rvices act 5 from 8) 000%	
φο/:	9,502	\$877,557.00	\$877,55	7.00	φ0.00					0.	000%	
Last Year's Goal #	Last Year's Action #			Incr	Contributing to E Increased or		Last Year's Planned Expenditures for Contributing Actions (LCFF Funds)		stimated Actual xpenditures for Contributing Actions out LCFF Funds)	of Im	Percentage proved vices	Estimated Actual Percentage of Improved Services (Input Percentage)
1	1.1	HCS: Provide additional intervention curriculum in the areas of Science, ELA and Writing Curriculum		Yes		9	\$20,000.00		\$7,107.00			
1	1.2	Teacher Professional Development		Yes		\$0.00			\$0.00			
1	1.4	HES and HMS: Math and ELA collaboration and articulation weekly meetings		Yes		\$	\$25,270.00		\$38,669.00			
1	1.7	Instructional aides t students in underst working on their cla assignments	anding and		Yes	q	\$32,479.00		27,818.00			
1	1.8	HCS: One FTE Inte Teacher	ervention		Yes	\$101,756.00		\$101,756.00				
1	1.9	HCS: Intervention/S Education Instruction			Yes	\$	\$23,805.00	\$13,368.00				
1	1.10	0.20 HES PE Spec	ialist		Yes	9	\$17,631.00		\$0.00			
1	1.11	0.20 HES Art			Yes	9	\$30,000.00		\$7,497.00			
2	2.1	Provide Parent Educator Training			Yes	4	\$73,348.00		\$89,874.00			
2	2.2	Jumpstart			Yes		\$1,700.00		\$4,434.00			
2	2.3	Student Assistance	Program		Yes	\$	\$37,962.00		\$0.00			

Last Year's Goal #	Last Year's Action #	Prior Action/Service Title	Contributing to Increased or Improved Services?	Last Year's Planned Expenditures for Contributing Actions (LCFF Funds)	Estimated Actual Expenditures for Contributing Actions (Input LCFF Funds)	Planned Percentage of Improved Services	Estimated Actual Percentage of Improved Services (Input Percentage)
2	2.4	Social Emotional Wellness	Yes	\$10,000.00	\$6,140.00		
2	2.5	Parent Communication	Yes	\$42,175.00	25,081.00		
2	2.7	SARB Services	Yes	\$3,500.00	\$3,884.00		
2	2.8	Provide Health Clerks for Schools	Yes	\$49,041.00	\$52,128.00		
2	2.9	Continue to Provide Psychologist/Counselor	Yes	\$101,373.00	\$92,258.00		
2	2.10	Parent Engagement Events	Yes	\$5,000.00	\$5,000.00		
3	3.1	Tutoring	Yes	\$0.00	\$0.00		
3	3.2 Beyond the Bell Intervention		Yes	\$0.00	\$0.00 \$0.00		
3	3.3	Homework Club	Yes	\$0.00	\$0.00		
3	3.4	Reading Specialist	Yes	\$37,415.00	\$53,149.00		
3	3.5	Summer School	Yes	\$0.00	\$0.00		
3	3.6	Interim Assessments	Yes	\$5,256.00	\$0.00		
3	3.7	Continue to provide and service 1:1 technology in grades 1-8 and 1:2 in Kindergarten.	Yes	\$0.00			
3	3.8	HMS Collaborative Advisory Time (CAT)	Yes	\$103,157.00	89,506.00		
3	3.9	6th Grade Camp	Yes	4,000.00	4,000.00		
3	3.10	Career Exploration (HCS and HMS)	Yes	\$16,000.00	4,500.00		
3	3.11	Intervention Teacher for HMS, HES, HCS	Yes	\$136,689.00	251,388.00		

2023-24 LCFF Carryover Table

9. Estimated Actual LCFF Base Grant (Input Dollar Amount)	6. Estimated Actual LCFF Supplemental and/or Concentration Grants	LCFF Carryover — Percentage (Percentage from Prior Year)	Services for the	for Contributing Actions	8. Total Estimated Actual Percentage of Improved Services (%)	11. Estimated Actual Percentage of Increased or Improved Services (7 divided by 9, plus 8)	12. LCFF Carryover — Dollar Amount (Subtract 11 from 10 and multiply by 9)	13. LCFF Carryover — Percentage (12 divided by 9)
\$10,913,372	\$879,502	0%	8.059%	\$877,557.00	0.000%	8.041%	\$1,945.00	0.018%

Local Control and Accountability Plan Instructions

Plan Summary

Engaging Educational Partners

Goals and Actions

Increased or Improved Services for Foster Youth, English Learners, and Low-Income Students

For additional questions or technical assistance related to the completion of the Local Control and Accountability Plan (LCAP) template, please contact the local county office of education (COE), or the California Department of Education's (CDE's) Local Agency Systems Support Office, by phone at 916-319-0809 or by email at <u>LCFF@cde.ca.gov</u>.

Introduction and Instructions

The Local Control Funding Formula (LCFF) requires local educational agencies (LEAs) to engage their local educational partners in an annual planning process to evaluate their progress within eight state priority areas encompassing all statutory metrics (COEs have 10 state priorities). LEAs document the results of this planning process in the LCAP using the template adopted by the State Board of Education.

The LCAP development process serves three distinct, but related functions:

- Comprehensive Strategic Planning: The process of developing and annually updating the LCAP supports comprehensive strategic planning, particularly to address and reduce disparities in opportunities and outcomes between student groups indicated by the California School Dashboard (California Education Code [EC] Section 52064[e][1]). Strategic planning that is comprehensive connects budgetary decisions to teaching and learning performance data. LEAs should continually evaluate the hard choices they make about the use of limited resources to meet student and community needs to ensure opportunities and outcomes are improved for all students.
- Meaningful Engagement of Educational Partners: The LCAP development process should result in an LCAP that reflects decisions made through meaningful engagement (*EC* Section 52064[e][1]). Local educational partners possess valuable perspectives and insights about an LEA's programs and services. Effective strategic planning will incorporate these perspectives and insights in order to identify potential goals and actions to be included in the LCAP.
- Accountability and Compliance: The LCAP serves an important accountability function because the nature of some LCAP template sections
 require LEAs to show that they have complied with various requirements specified in the LCFF statutes and regulations, most notably:
 - Demonstrating that LEAs are increasing or improving services for foster youth, English learners, including long-term English learners, and low-income students in proportion to the amount of additional funding those students generate under LCFF (*EC* Section 52064[b][4-6]).
 - Establishing goals, supported by actions and related expenditures, that address the statutory priority areas and statutory metrics (*EC* sections 52064[b][1] and [2]).
 - **NOTE:** As specified in *EC* Section 62064(b)(1), the LCAP must provide a description of the annual goals, for all pupils and each subgroup of pupils identified pursuant to *EC* Section 52052, to be achieved for each of the state priorities. Beginning in 2023–24, *EC*

Section 52052 identifies long-term English learners as a separate and distinct pupil subgroup with a numerical significance at 15 students.

- Annually reviewing and updating the LCAP to reflect progress toward the goals (*EC* Section 52064[b][7]).
- Ensuring that all increases attributable to supplemental and concentration grant calculations, including concentration grant add-on funding and/or LCFF carryover, are reflected in the LCAP (*EC* sections 52064[b][6], [8], and [11]).

The LCAP template, like each LEA's final adopted LCAP, is a document, not a process. LEAs must use the template to memorialize the outcome of their LCAP development process, which must: (a) reflect comprehensive strategic planning, particularly to address and reduce disparities in opportunities and outcomes between student groups indicated by the California School Dashboard (Dashboard), (b) through meaningful engagement with educational partners that (c) meets legal requirements, as reflected in the final adopted LCAP. The sections included within the LCAP template do not and cannot reflect the full development process, just as the LCAP template itself is not intended as a tool for engaging educational partners.

If a county superintendent of schools has jurisdiction over a single school district, the county board of education and the governing board of the school district may adopt and file for review and approval a single LCAP consistent with the requirements in *EC* sections 52060, 52062, 52066, 52068, and 52070. The LCAP must clearly articulate to which entity's budget (school district or county superintendent of schools) all budgeted and actual expenditures are aligned.

The revised LCAP template for the 2024–25, 2025–26, and 2026–27 school years reflects statutory changes made through Senate Bill 114 (Committee on Budget and Fiscal Review), Chapter 48, Statutes of 2023.

At its most basic, the adopted LCAP should attempt to distill not just what the LEA is doing for students in transitional kindergarten through grade twelve (TK–12), but also allow educational partners to understand why, and whether those strategies are leading to improved opportunities and outcomes for students. LEAs are strongly encouraged to use language and a level of detail in their adopted LCAPs intended to be meaningful and accessible for the LEA's diverse educational partners and the broader public.

In developing and finalizing the LCAP for adoption, LEAs are encouraged to keep the following overarching frame at the forefront of the strategic planning and educational partner engagement functions:

Given present performance across the state priorities and on indicators in the Dashboard, how is the LEA using its budgetary resources to respond to TK–12 student and community needs, and address any performance gaps, including by meeting its obligation to increase or improve services for foster youth, English learners, and low-income students?

LEAs are encouraged to focus on a set of metrics and actions which, based on research, experience, and input gathered from educational partners, the LEA believes will have the biggest impact on behalf of its TK–12 students.

These instructions address the requirements for each section of the LCAP, but may include information about effective practices when developing the LCAP and completing the LCAP document. Additionally, the beginning of each template section includes information emphasizing the purpose that section serves.

Plan Summary

Purpose

A well-developed Plan Summary section provides a meaningful context for the LCAP. This section provides information about an LEA's community as well as relevant information about student needs and performance. In order to present a meaningful context for the rest of the LCAP, the content of this section should be clearly and meaningfully related to the content included throughout each subsequent section of the LCAP.

Requirements and Instructions

General Information

A description of the LEA, its schools, and its students in grades transitional kindergarten-12, as applicable to the LEA.

Briefly describe the LEA, its schools, and its students in grades TK-12, as applicable to the LEA.

- For example, information about an LEA in terms of geography, enrollment, employment, the number and size of specific schools, recent community challenges, and other such information the LEA may wish to include can enable a reader to more fully understand the LEA's LCAP.
- As part of this response, identify all schools within the LEA receiving Equity Multiplier funding.

Reflections: Annual Performance

A reflection on annual performance based on a review of the California School Dashboard (Dashboard) and local data.

Reflect on the LEA's annual performance on the Dashboard and local data. This may include both successes and challenges identified by the LEA during the development process.

LEAs are encouraged to highlight how they are addressing the identified needs of student groups, and/or schools within the LCAP as part of this response.

As part of this response, the LEA must identify the following, which will remain unchanged during the three-year LCAP cycle:

- Any school within the LEA that received the lowest performance level on one or more state indicators on the 2023 Dashboard;
- Any student group within the LEA that received the lowest performance level on one or more state indicators on the 2023 Dashboard; and/or
- Any student group within a school within the LEA that received the lowest performance level on one or more state indicators on the 2023 Dashboard.

Reflections: Technical Assistance

As applicable, a summary of the work underway as part of technical assistance.

Annually identify the reason(s) the LEA is eligible for or has requested technical assistance consistent with *EC* sections 47607.3, 52071, 52071.5, 52072, or 52072.5, and provide a summary of the work underway as part of receiving technical assistance. The most common form of this technical assistance is frequently referred to as Differentiated Assistance, however this also includes LEAs that have requested technical assistance from their COE.

• If the LEA is not eligible for or receiving technical assistance, the LEA may respond to this prompt as "Not Applicable."

Comprehensive Support and Improvement

An LEA with a school or schools identified for comprehensive support and improvement (CSI) under the Every Student Succeeds Act must respond to the following prompts:

Schools Identified

A list of the schools in the LEA that are eligible for comprehensive support and improvement.

• Identify the schools within the LEA that have been identified for CSI.

Support for Identified Schools

A description of how the LEA has or will support its eligible schools in developing comprehensive support and improvement plans.

• Describe how the LEA has or will support the identified schools in developing CSI plans that included a school-level needs assessment, evidencebased interventions, and the identification of any resource inequities to be addressed through the implementation of the CSI plan.

Monitoring and Evaluating Effectiveness

A description of how the LEA will monitor and evaluate the plan to support student and school improvement.

• Describe how the LEA will monitor and evaluate the implementation and effectiveness of the CSI plan to support student and school improvement.

Engaging Educational Partners

Purpose

Significant and purposeful engagement of parents, students, educators, and other educational partners, including those representing the student groups identified by LCFF, is critical to the development of the LCAP and the budget process. Consistent with statute, such engagement should support comprehensive strategic planning, particularly to address and reduce disparities in opportunities and outcomes between student groups indicated by the Dashboard, accountability, and improvement across the state priorities and locally identified priorities (*EC* Section 52064[e][1]). Engagement of educational partners is an ongoing, annual process.

This section is designed to reflect how the engagement of educational partners influenced the decisions reflected in the adopted LCAP. The goal is to allow educational partners that participated in the LCAP development process and the broader public to understand how the LEA engaged educational partners and the impact of that engagement. LEAs are encouraged to keep this goal in the forefront when completing this section.

Requirements

2024-25 Local Control and Accountability Plan for Hickman Community Charter District

School districts and COEs: *EC* sections <u>52060(g)</u> (California Legislative Information) and <u>52066(g)</u> (California Legislative Information) specify the educational partners that must be consulted when developing the LCAP:

- Teachers,
- Principals,
- Administrators,
- Other school personnel,
- Local bargaining units of the LEA,
- Parents, and
- Students

A school district or COE receiving Equity Multiplier funds must also consult with educational partners at schools generating Equity Multiplier funds in the development of the LCAP, specifically, in the development of the required focus goal for each applicable school.

Before adopting the LCAP, school districts and COEs must share it with the applicable committees, as identified below under Requirements and Instructions. The superintendent is required by statute to respond in writing to the comments received from these committees. School districts and COEs must also consult with the special education local plan area administrator(s) when developing the LCAP.

Charter schools: *EC* Section <u>47606.5(d)</u> (California Legislative Information) requires that the following educational partners be consulted with when developing the LCAP:

- Teachers,
- Principals,
- Administrators,
- Other school personnel,
- Parents, and
- Students

A charter school receiving Equity Multiplier funds must also consult with educational partners at the school generating Equity Multiplier funds in the development of the LCAP, specifically, in the development of the required focus goal for the school.

The LCAP should also be shared with, and LEAs should request input from, schoolsite-level advisory groups, as applicable (e.g., schoolsite councils, English Learner Advisory Councils, student advisory groups, etc.), to facilitate alignment between schoolsite and district-level goals. Information and resources that support effective engagement, define student consultation, and provide the requirements for advisory group composition, can be found under Resources on the <u>CDE's LCAP webpage</u>.

Before the governing board/body of an LEA considers the adoption of the LCAP, the LEA must meet the following legal requirements:

- For school districts, see Education Code Section 52062 (California Legislative Information);
 - **Note:** Charter schools using the LCAP as the School Plan for Student Achievement must meet the requirements of *EC* Section 52062(a).

- For COEs, see Education Code Section 52068 (California Legislative Information); and
- For charter schools, see Education Code Section 47606.5 (California Legislative Information).
- **NOTE:** As a reminder, the superintendent of a school district or COE must respond, in writing, to comments received by the applicable committees identified in the *Education Code* sections listed above. This includes the parent advisory committee and may include the English learner parent advisory committee and, as of July 1, 2024, the student advisory committee, as applicable.

Instructions

Respond to the prompts as follows:

A summary of the process used to engage educational partners in the development of the LCAP.

School districts and county offices of education must, at a minimum, consult with teachers, principals, administrators, other school personnel, local bargaining units, parents, and students in the development of the LCAP.

Charter schools must, at a minimum, consult with teachers, principals, administrators, other school personnel, parents, and students in the development of the LCAP.

An LEA receiving Equity Multiplier funds must also consult with educational partners at schools generating Equity Multiplier funds in the development of the LCAP, specifically, in the development of the required focus goal for each applicable school.

Complete the table as follows:

Educational Partners

Identify the applicable educational partner(s) or group(s) that were engaged in the development of the LCAP.

Process for Engagement

Describe the engagement process used by the LEA to involve the identified educational partner(s) in the development of the LCAP. At a minimum, the LEA must describe how it met its obligation to consult with all statutorily required educational partners, as applicable to the type of LEA.

- A sufficient response to this prompt must include general information about the timeline of the process and meetings or other engagement strategies with educational partners. A response may also include information about an LEA's philosophical approach to engaging its educational partners.
- An LEA receiving Equity Multiplier funds must also include a summary of how it consulted with educational partners at schools generating Equity Multiplier funds in the development of the LCAP, specifically, in the development of the required focus goal for each applicable school.

A description of how the adopted LCAP was influenced by the feedback provided by educational partners.

Describe any goals, metrics, actions, or budgeted expenditures in the LCAP that were influenced by or developed in response to the educational partner feedback.

- A sufficient response to this prompt will provide educational partners and the public with clear, specific information about how the engagement
 process influenced the development of the LCAP. This may include a description of how the LEA prioritized requests of educational partners within
 the context of the budgetary resources available or otherwise prioritized areas of focus within the LCAP.
- An LEA receiving Equity Multiplier funds must include a description of how the consultation with educational partners at schools generating Equity Multiplier funds influenced the development of the adopted LCAP.
- For the purposes of this prompt, this may also include, but is not necessarily limited to:
 - Inclusion of a goal or decision to pursue a Focus Goal (as described below)
 - Inclusion of metrics other than the statutorily required metrics
 - Determination of the target outcome on one or more metrics
 - Inclusion of performance by one or more student groups in the Measuring and Reporting Results subsection
 - Inclusion of action(s) or a group of actions
 - Elimination of action(s) or group of actions
 - Changes to the level of proposed expenditures for one or more actions
 - Inclusion of action(s) as contributing to increased or improved services for unduplicated students
 - Analysis of effectiveness of the specific actions to achieve the goal
 - Analysis of material differences in expenditures
 - Analysis of changes made to a goal for the ensuing LCAP year based on the annual update process
 - Analysis of challenges or successes in the implementation of actions

Goals and Actions

Purpose

Well-developed goals will clearly communicate to educational partners what the LEA plans to accomplish, what the LEA plans to do in order to accomplish the goal, and how the LEA will know when it has accomplished the goal. A goal statement, associated metrics and expected outcomes, and the actions included in the goal must be in alignment. The explanation for why the LEA included a goal is an opportunity for LEAs to clearly communicate to educational partners and the public why, among the various strengths and areas for improvement highlighted by performance data and strategies and actions that could be pursued, the LEA decided to pursue this goal, and the related metrics, expected outcomes, actions, and expenditures.

A well-developed goal can be focused on the performance relative to a metric or metrics for all students, a specific student group(s), narrowing performance gaps, or implementing programs or strategies expected to impact outcomes. LEAs should assess the performance of their student groups when developing goals and the related actions to achieve such goals.

Requirements and Instructions

LEAs should prioritize the goals, specific actions, and related expenditures included within the LCAP within one or more state priorities. LEAs must consider performance on the state and local indicators, including their locally collected and reported data for the local indicators that are included in the Dashboard, in determining whether and how to prioritize its goals within the LCAP. As previously stated, strategic planning that

is comprehensive connects budgetary decisions to teaching and learning performance data. LEAs should continually evaluate the hard choices they make about the use of limited resources to meet student and community needs to ensure opportunities and outcomes are improved for all students, and to address and reduce disparities in opportunities and outcomes between student groups indicated by the Dashboard.

In order to support prioritization of goals, the LCAP template provides LEAs with the option of developing three different kinds of goals:

- Focus Goal: A Focus Goal is relatively more concentrated in scope and may focus on a fewer number of metrics to measure improvement. A Focus Goal statement will be time bound and make clear how the goal is to be measured.
 - All Equity Multiplier goals must be developed as focus goals. For additional information, see Required Focus Goal(s) for LEAs Receiving Equity Multiplier Funding below.
- Broad Goal: A Broad Goal is relatively less concentrated in its scope and may focus on improving performance across a wide range of metrics.
- Maintenance of Progress Goal: A Maintenance of Progress Goal includes actions that may be ongoing without significant changes and allows an LEA to track performance on any metrics not addressed in the other goals of the LCAP.

Requirement to Address the LCFF State Priorities

At a minimum, the LCAP must address all LCFF priorities and associated metrics articulated in *EC* sections 52060(d) and 52066(d), as applicable to the LEA. The <u>LCFF State Priorities Summary</u> provides a summary of *EC* sections 52060(d) and 52066(d) to aid in the development of the LCAP.

Respond to the following prompts, as applicable:

Focus Goal(s)

Description

The description provided for a Focus Goal must be specific, measurable, and time bound.

- An LEA develops a Focus Goal to address areas of need that may require or benefit from a more specific and data intensive approach.
- The Focus Goal can explicitly reference the metric(s) by which achievement of the goal will be measured and the time frame according to which the LEA expects to achieve the goal.

Type of Goal

Identify the type of goal being implemented as a Focus Goal.

State Priorities addressed by this goal.

Identify each of the state priorities that this goal is intended to address.

An explanation of why the LEA has developed this goal.

2024-25 Local Control and Accountability Plan for Hickman Community Charter District

Explain why the LEA has chosen to prioritize this goal.

- An explanation must be based on Dashboard data or other locally collected data.
- LEAs must describe how the LEA identified this goal for focused attention, including relevant consultation with educational partners.
- LEAs are encouraged to promote transparency and understanding around the decision to pursue a focus goal.

Required Focus Goal(s) for LEAs Receiving Equity Multiplier Funding

Description

LEAs receiving Equity Multiplier funding must include one or more focus goals for each school generating Equity Multiplier funding. In addition to addressing the focus goal requirements described above, LEAs must adhere to the following requirements.

Focus goals for Equity Multiplier schoolsites must address the following:

(A) All student groups that have the lowest performance level on one or more state indicators on the Dashboard, and

(B) Any underlying issues in the credentialing, subject matter preparation, and retention of the school's educators, if applicable.

- Focus Goals for each and every Equity Multiplier schoolsite must identify specific metrics for each identified student group, as applicable.
- An LEA may create a single goal for multiple Equity Multiplier schoolsites if those schoolsites have the same student group(s) performing at the lowest performance level on one or more state indicators on the Dashboard or, experience similar issues in the credentialing, subject matter preparation, and retention of the school's educators.
 - When creating a single goal for multiple Equity Multiplier schoolsites, the goal must identify the student groups and the performance levels on the Dashboard that the Focus Goal is addressing; or,
 - The common issues the schoolsites are experiencing in credentialing, subject matter preparation, and retention of the school's educators, if applicable.

Type of Goal

Identify the type of goal being implemented as an Equity Multiplier Focus Goal.

State Priorities addressed by this goal.

Identify each of the state priorities that this goal is intended to address.

An explanation of why the LEA has developed this goal.

Explain why the LEA has chosen to prioritize this goal.

- An explanation must be based on Dashboard data or other locally collected data.
- LEAs must describe how the LEA identified this goal for focused attention, including relevant consultation with educational partners.
- LEAs are encouraged to promote transparency and understanding around the decision to pursue a focus goal.
- In addition to this information, the LEA must also identify:
 - The school or schools to which the goal applies

LEAs are encouraged to approach an Equity Multiplier goal from a wholistic standpoint, considering how the goal might maximize student outcomes through the use of LCFF and other funding in addition to Equity Multiplier funds.

- Equity Multiplier funds must be used to supplement, not supplant, funding provided to Equity Multiplier schoolsites for purposes of the LCFF, the Expanded Learning Opportunities Program (ELO-P), the Literacy Coaches and Reading Specialists (LCRS) Grant Program, and/or the California Community Schools Partnership Program (CCSPP).
- This means that Equity Multiplier funds must not be used to replace funding that an Equity Multiplier schoolsite would otherwise receive to
 implement LEA-wide actions identified in the LCAP or that an Equity Multiplier schoolsite would otherwise receive to implement provisions of the
 ELO-P, the LCRS, and/or the CCSPP.

Note: *EC* Section <u>42238.024(b)(1)</u> (California Legislative Information) requires that Equity Multiplier funds be used for the provision of evidencebased services and supports for students. Evidence-based services and supports are based on objective evidence that has informed the design of the service or support and/or guides the modification of those services and supports. Evidence-based supports and strategies are most commonly based on educational research and/or metrics of LEA, school, and/or student performance.

Broad Goal

Description

Describe what the LEA plans to achieve through the actions included in the goal.

- The description of a broad goal will be clearly aligned with the expected measurable outcomes included for the goal.
- The goal description organizes the actions and expected outcomes in a cohesive and consistent manner.
- A goal description is specific enough to be measurable in either quantitative or qualitative terms. A broad goal is not as specific as a focus goal. While it is specific enough to be measurable, there are many different metrics for measuring progress toward the goal.

Type of Goal

Identify the type of goal being implemented as a Broad Goal.

State Priorities addressed by this goal.

Identify each of the state priorities that this goal is intended to address.

An explanation of why the LEA has developed this goal.

Explain why the LEA developed this goal and how the actions and metrics grouped together will help achieve the goal.

Maintenance of Progress Goal Description

Describe how the LEA intends to maintain the progress made in the LCFF State Priorities not addressed by the other goals in the LCAP.

- Use this type of goal to address the state priorities and applicable metrics not addressed within the other goals in the LCAP.
- The state priorities and metrics to be addressed in this section are those for which the LEA, in consultation with educational partners, has determined to maintain actions and monitor progress while focusing implementation efforts on the actions covered by other goals in the LCAP.

Type of Goal

Identify the type of goal being implemented as a Maintenance of Progress Goal.

State Priorities addressed by this goal.

Identify each of the state priorities that this goal is intended to address.

An explanation of why the LEA has developed this goal.

Explain how the actions will sustain the progress exemplified by the related metrics.

Measuring and Reporting Results:

For each LCAP year, identify the metric(s) that the LEA will use to track progress toward the expected outcomes.

- LEAs must identify metrics for specific student groups, as appropriate, including expected outcomes that address and reduce disparities in outcomes between student groups.
- The metrics may be quantitative or qualitative; but at minimum, an LEA's LCAP must include goals that are measured using all of the applicable metrics for the related state priorities, in each LCAP year, as applicable to the type of LEA.
- To the extent a state priority does not specify one or more metrics (e.g., implementation of state academic content and performance standards), the LEA must identify a metric to use within the LCAP. For these state priorities, LEAs are encouraged to use metrics based on or reported through the relevant local indicator self-reflection tools within the Dashboard.

- Required metrics for LEA-wide actions: For each action identified as 1) contributing towards the requirement to increase or improve services for foster youth, English learners, including long-term English learners, and low-income students and 2) being provided on an LEA-wide basis, the LEA must identify one or more metrics to monitor the effectiveness of the action and its budgeted expenditures.
 - These required metrics may be identified within the action description or the first prompt in the increased or improved services section, however the description must clearly identify the metric(s) being used to monitor the effectiveness of the action and the action(s) that the metric(s) apply to.
- **Required metrics for Equity Multiplier goals**: For each Equity Multiplier goal, the LEA must identify:
 - The specific metrics for each identified student group at each specific schoolsite, as applicable, to measure the progress toward the goal, and/or
 - The specific metrics used to measure progress in meeting the goal related to credentialing, subject matter preparation, or educator retention at each specific schoolsite.

Complete the table as follows:

Metric

• Enter the metric number.

Metric

Identify the standard of measure being used to determine progress towards the goal and/or to measure the effectiveness of one or more actions
associated with the goal.

Baseline

- Enter the baseline when completing the LCAP for 2024–25.
 - Use the most recent data associated with the metric available at the time of adoption of the LCAP for the first year of the three-year plan.
 LEAs may use data as reported on the 2023 Dashboard for the baseline of a metric only if that data represents the most recent available data (e.g., high school graduation rate).
 - Using the most recent data available may involve reviewing data the LEA is preparing for submission to the California Longitudinal Pupil Achievement Data System (CALPADS) or data that the LEA has recently submitted to CALPADS.
 - Indicate the school year to which the baseline data applies.
 - The baseline data must remain unchanged throughout the three-year LCAP.
 - This requirement is not intended to prevent LEAs from revising the baseline data if it is necessary to do so. For example, if an LEA identifies that its data collection practices for a particular metric are leading to inaccurate data and revises its practice to obtain

accurate data, it would also be appropriate for the LEA to revise the baseline data to align with the more accurate data process and report its results using the accurate data.

- If an LEA chooses to revise its baseline data, then, at a minimum, it must clearly identify the change as part of its response to the
 description of changes prompt in the Goal Analysis for the goal. LEAs are also strongly encouraged to involve their educational
 partners in the decision of whether or not to revise a baseline and to communicate the proposed change to their educational partners.
- Note for Charter Schools: Charter schools developing a one- or two-year LCAP may identify a new baseline each year, as applicable.

Year 1 Outcome

- When completing the LCAP for 2025–26, enter the most recent data available. Indicate the school year to which the data applies.
 - Note for Charter Schools: Charter schools developing a one-year LCAP may provide the Year 1 Outcome when completing the LCAP for both 2025–26 and 2026–27 or may provide the Year 1 Outcome for 2025–26 and provide the Year 2 Outcome for 2026–27.

Year 2 Outcome

- When completing the LCAP for 2026–27, enter the most recent data available. Indicate the school year to which the data applies.
 - Note for Charter Schools: Charter schools developing a one-year LCAP may identify the Year 2 Outcome as not applicable when completing the LCAP for 2026–27 or may provide the Year 2 Outcome for 2026–27.

Target for Year 3 Outcome

- When completing the first year of the LCAP, enter the target outcome for the relevant metric the LEA expects to achieve by the end of the three-year LCAP cycle.
 - Note for Charter Schools: Charter schools developing a one- or two-year LCAP may identify a Target for Year 1 or Target for Year 2, as applicable.

Current Difference from Baseline

- When completing the LCAP for 2025–26 and 2026–27, enter the current difference between the baseline and the yearly outcome, as applicable.
 - Note for Charter Schools: Charter schools developing a one- or two-year LCAP will identify the current difference between the baseline and the yearly outcome for Year 1 and/or the current difference between the baseline and the yearly outcome for Year 2, as applicable.

Timeline for school districts and COEs for completing the "Measuring and Reporting Results" part of the Goal.

Metric	Baseline	Year 1 Outcome	Year 2 Outcome	Target for Year 3 Outcome	Current Difference from Baseline
Enter information in this box when completing the LCAP for 2024–25 or when adding a new metric.	Enter information in this box when completing the LCAP for 2024–25 or when adding a new metric.	Enter information in this box when completing the LCAP for 2025–26 . Leave blank until then.	Enter information in this box when completing the LCAP for 2026–27 . Leave blank until then.	Enter information in this box when completing the LCAP for 2024–25 or when adding a new metric.	Enter information in this box when completing the LCAP for 2025–26 and 2026–27 . Leave blank until then.

Goal Analysis:

Enter the LCAP Year.

Using actual annual measurable outcome data, including data from the Dashboard, analyze whether the planned actions were effective towards achieving the goal. "Effective" means the degree to which the planned actions were successful in producing the target result. Respond to the prompts as instructed.

Note: When completing the 2024–25 LCAP, use the 2023–24 Local Control and Accountability Plan Annual Update template to complete the Goal Analysis and identify the Goal Analysis prompts in the 2024–25 LCAP as "Not Applicable."

A description of overall implementation, including any substantive differences in planned actions and actual implementation of these actions, and any relevant challenges and successes experienced with implementation.

- Describe the overall implementation of the actions to achieve the articulated goal, including relevant challenges and successes experienced with implementation.
 - Include a discussion of relevant challenges and successes experienced with the implementation process.
 - This discussion must include any instance where the LEA did not implement a planned action or implemented a planned action in a manner that differs substantively from how it was described in the adopted LCAP.

An explanation of material differences between Budgeted Expenditures and Estimated Actual Expenditures and/or Planned Percentages of Improved Services and Estimated Actual Percentages of Improved Services.

• Explain material differences between Budgeted Expenditures and Estimated Actual Expenditures and between the Planned Percentages of Improved Services and Estimated Actual Percentages of Improved Services, as applicable. Minor variances in expenditures or percentages do not need to be addressed, and a dollar-for-dollar accounting is not required.

A description of the effectiveness or ineffectiveness of the specific actions to date in making progress toward the goal.

- Describe the effectiveness or ineffectiveness of the specific actions to date in making progress toward the goal. "Effectiveness" means the degree to which the actions were successful in producing the target result and "ineffectiveness" means that the actions did not produce any significant or targeted result.
 - In some cases, not all actions in a goal will be intended to improve performance on all of the metrics associated with the goal.
 - When responding to this prompt, LEAs may assess the effectiveness of a single action or group of actions within the goal in the context of performance on a single metric or group of specific metrics within the goal that are applicable to the action(s). Grouping actions with metrics will allow for more robust analysis of whether the strategy the LEA is using to impact a specified set of metrics is working and increase transparency for educational partners. LEAs are encouraged to use such an approach when goals include multiple actions and metrics that are not closely associated.
 - Beginning with the development of the 2024–25 LCAP, the LEA must change actions that have not proven effective over a three-year period.

A description of any changes made to the planned goal, metrics, target outcomes, or actions for the coming year that resulted from reflections on prior practice.

- Describe any changes made to this goal, expected outcomes, metrics, or actions to achieve this goal as a result of this analysis and analysis of the data provided in the Dashboard or other local data, as applicable.
 - As noted above, beginning with the development of the 2024–25 LCAP, the LEA must change actions that have not proven effective over a three-year period. For actions that have been identified as ineffective, the LEA must identify the ineffective action and must include a description of the following:
 - The reasons for the ineffectiveness, and
 - How changes to the action will result in a new or strengthened approach.

Actions:

Complete the table as follows. Add additional rows as necessary.

Action

• Enter the action number.

Title

• Provide a short title for the action. This title will also appear in the action tables.

Description

• Provide a brief description of the action.

- For actions that contribute to meeting the increased or improved services requirement, the LEA may include an explanation of how each action is principally directed towards and effective in meeting the LEA's goals for unduplicated students, as described in the instructions for the Increased or Improved Services for Foster Youth, English Learners, and Low-Income Students section.
- As previously noted, for each action identified as 1) contributing towards the requirement to increase or improve services for foster youth, English learners, including long-term English learners, and low-income students and 2) being provided on an LEA-wide basis, the LEA must identify one or more metrics to monitor the effectiveness of the action and its budgeted expenditures.
- These required metrics may be identified within the action description or the first prompt in the increased or improved services section; however, the description must clearly identify the metric(s) being used to monitor the effectiveness of the action and the action(s) that the metric(s) apply to.

Total Funds

 Enter the total amount of expenditures associated with this action. Budgeted expenditures from specific fund sources will be provided in the action tables.

Contributing

- Indicate whether the action contributes to meeting the increased or improved services requirement as described in the Increased or Improved Services section using a "Y" for Yes or an "N" for No.
 - Note: for each such contributing action, the LEA will need to provide additional information in the Increased or Improved Services section to address the requirements in *California Code of Regulations*, Title 5 [5 *CCR*] Section 15496 in the Increased or Improved Services section of the LCAP.

Actions for Foster Youth: School districts, COEs, and charter schools that have a numerically significant foster youth student subgroup are encouraged to include specific actions in the LCAP designed to meet needs specific to foster youth students.

Required Actions

- LEAs with 30 or more English learners and/or 15 or more long-term English learners must include specific actions in the LCAP related to, at a minimum:
 - o Language acquisition programs, as defined in EC Section 306, provided to students, and
 - Professional development for teachers.
 - If an LEA has both 30 or more English learners and 15 or more long-term English learners, the LEA must include actions for both English learners and long-term English learners.
- LEAs eligible for technical assistance pursuant to *EC* sections 47607.3, 52071, 52071.5, 52072, or 52072.5, must include specific actions within the LCAP related to its implementation of the work underway as part of technical assistance. The most common form of this technical assistance is frequently referred to as Differentiated Assistance.

- LEAs that have Red Dashboard indicators for (1) a school within the LEA, (2) a student group within the LEA, and/or (3) a student group within any school within the LEA must include one or more specific actions within the LCAP:
 - The specific action(s) must be directed towards the identified student group(s) and/or school(s) and must address the identified state indicator(s) for which the student group or school received the lowest performance level on the 2023 Dashboard. Each student group and/or school that receives the lowest performance level on the 2023 Dashboard must be addressed by one or more actions.
 - These required actions will be effective for the three-year LCAP cycle.

Increased or Improved Services for Foster Youth, English Learners, and Low-Income Students

Purpose

A well-written Increased or Improved Services section provides educational partners with a comprehensive description, within a single dedicated section, of how an LEA plans to increase or improve services for its unduplicated students as defined in *EC* Section 42238.02 in grades TK–12 as compared to all students in grades TK–12, as applicable, and how LEA-wide or schoolwide actions identified for this purpose meet regulatory requirements. Descriptions provided should include sufficient detail yet be sufficiently succinct to promote a broader understanding of educational partners to facilitate their ability to provide input. An LEA's description in this section must align with the actions included in the Goals and Actions section as contributing.

Please Note: For the purpose of meeting the Increased or Improved Services requirement and consistent with *EC* Section 42238.02, long-term English learners are included in the English learner student group.

Statutory Requirements

An LEA is required to demonstrate in its LCAP how it is increasing or improving services for its students who are foster youth, English learners, and/or low-income, collectively referred to as unduplicated students, as compared to the services provided to all students in proportion to the increase in funding it receives based on the number and concentration of unduplicated students in the LEA (*EC* Section 42238.07[a][1], *EC* Section 52064[b][8][B]; 5 *CCR* Section 15496[a]). This proportionality percentage is also known as the "minimum proportionality percentage" or "MPP." The manner in which an LEA demonstrates it is meeting its MPP is two-fold: (1) through the expenditure of LCFF funds or through the identification of a Planned Percentage of Improved Services as documented in the Contributing Actions Table, and (2) through the explanations provided in the Increased or Improved Services for Foster Youth, English Learners, and Low-Income Students section.

To improve services means to grow services in quality and to increase services means to grow services in quantity. Services are increased or improved by those actions in the LCAP that are identified in the Goals and Actions section as contributing to the increased or improved services requirement, whether they are provided across the entire LEA (LEA-wide action), provided to an entire school (Schoolwide action), or solely provided to one or more unduplicated student group(s) (Limited action).

Therefore, for *any* action contributing to meet the increased or improved services requirement, the LEA must include an explanation of:

- How the action is increasing or improving services for the unduplicated student group(s) (Identified Needs and Action Design), and
- How the action meets the LEA's goals for its unduplicated pupils in the state and any local priority areas (Measurement of Effectiveness).

2024-25 Local Control and Accountability Plan for Hickman Community Charter District

LEA-wide and Schoolwide Actions

In addition to the above required explanations, LEAs must provide a justification for why an LEA-wide or Schoolwide action is being provided to all students and how the action is intended to improve outcomes for unduplicated student group(s) as compared to all students.

- Conclusory statements that a service will help achieve an expected outcome for the goal, without an explicit connection or further explanation as to how, are not sufficient.
- Further, simply stating that an LEA has a high enrollment percentage of a specific student group or groups does not meet the increased or improved services standard because enrolling students is not the same as serving students.

For School Districts Only

Actions provided on an **LEA-wide** basis at **school districts with an unduplicated pupil percentage of less than 55 percent** must also include a description of how the actions are the most effective use of the funds to meet the district's goals for its unduplicated pupils in the state and any local priority areas. The description must provide the basis for this determination, including any alternatives considered, supporting research, experience, or educational theory.

Actions provided on a **Schoolwide** basis for **schools with less than 40 percent enrollment of unduplicated pupils** must also include a description of how these actions are the most effective use of the funds to meet the district's goals for its unduplicated pupils in the state and any local priority areas. The description must provide the basis for this determination, including any alternatives considered, supporting research, experience, or educational theory.

Requirements and Instructions

Complete the tables as follows:

Total Projected LCFF Supplemental and/or Concentration Grants

• Specify the amount of LCFF supplemental and concentration grant funds the LEA estimates it will receive in the coming year based on the number and concentration of foster youth, English learner, and low-income students. This amount includes the Additional 15 percent LCFF Concentration Grant.

Projected Additional 15 percent LCFF Concentration Grant

Specify the amount of additional LCFF concentration grant add-on funding, as described in EC Section 42238.02, that the LEA estimates it will
receive in the coming year.

Projected Percentage to Increase or Improve Services for the Coming School Year

 Specify the estimated percentage by which services for unduplicated pupils must be increased or improved as compared to the services provided to all students in the LCAP year as calculated pursuant to 5 CCR Section 15496(a)(7).

LCFF Carryover — Percentage

Specify the LCFF Carryover — Percentage identified in the LCFF Carryover Table. If a carryover percentage is not identified in the LCFF Carryover Table, specify a percentage of zero (0.00%).

LCFF Carryover — Dollar

• Specify the LCFF Carryover — Dollar amount identified in the LCFF Carryover Table. If a carryover amount is not identified in the LCFF Carryover Table, specify an amount of zero (\$0).

Total Percentage to Increase or Improve Services for the Coming School Year

• Add the Projected Percentage to Increase or Improve Services for the Coming School Year and the Proportional LCFF Required Carryover Percentage and specify the percentage. This is the LEA's percentage by which services for unduplicated pupils must be increased or improved as compared to the services provided to all students in the LCAP year, as calculated pursuant to 5 *CCR* Section 15496(a)(7).

Required Descriptions:

LEA-wide and Schoolwide Actions

For each action being provided to an entire LEA or school, provide an explanation of (1) the unique identified need(s) of the unduplicated student group(s) for whom the action is principally directed, (2) how the action is designed to address the identified need(s) and why it is being provided on an LEA or schoolwide basis, and (3) the metric(s) used to measure the effectiveness of the action in improving outcomes for the unduplicated student group(s).

If the LEA has provided this required description in the Action Descriptions, state as such within the table.

Complete the table as follows:

Identified Need(s)

Provide an explanation of the unique identified need(s) of the LEA's unduplicated student group(s) for whom the action is principally directed.

An LEA demonstrates how an action is principally directed towards an unduplicated student group(s) when the LEA explains the need(s), condition(s), or circumstance(s) of the unduplicated student group(s) identified through a needs assessment and how the action addresses them. A meaningful needs assessment includes, at a minimum, analysis of applicable student achievement data and educational partner feedback.

How the Action(s) are Designed to Address Need(s) and Why it is Provided on an LEA-wide or Schoolwide Basis

Provide an explanation of how the action as designed will address the unique identified need(s) of the LEA's unduplicated student group(s) for whom the action is principally directed and the rationale for why the action is being provided on an LEA-wide or schoolwide basis.

• As stated above, conclusory statements that a service will help achieve an expected outcome for the goal, without an explicit connection or further explanation as to how, are not sufficient.

 Further, simply stating that an LEA has a high enrollment percentage of a specific student group or groups does not meet the increased or improved services standard because enrolling students is not the same as serving students.

Metric(s) to Monitor Effectiveness

Identify the metric(s) being used to measure the progress and effectiveness of the action(s).

Note for COEs and Charter Schools: In the case of COEs and charter schools, schoolwide and LEA-wide are considered to be synonymous.

Limited Actions

For each action being solely provided to one or more unduplicated student group(s), provide an explanation of (1) the unique identified need(s) of the unduplicated student group(s) being served, (2) how the action is designed to address the identified need(s), and (3) how the effectiveness of the action in improving outcomes for the unduplicated student group(s) will be measured.

If the LEA has provided the required descriptions in the Action Descriptions, state as such.

Complete the table as follows:

Identified Need(s)

Provide an explanation of the unique need(s) of the unduplicated student group(s) being served identified through the LEA's needs assessment. A meaningful needs assessment includes, at a minimum, analysis of applicable student achievement data and educational partner feedback.

How the Action(s) are Designed to Address Need(s)

Provide an explanation of how the action is designed to address the unique identified need(s) of the unduplicated student group(s) being served.

Metric(s) to Monitor Effectiveness

Identify the metric(s) being used to measure the progress and effectiveness of the action(s).

For any limited action contributing to meeting the increased or improved services requirement that is associated with a Planned Percentage of Improved Services in the Contributing Summary Table rather than an expenditure of LCFF funds, describe the methodology that was used to determine the contribution of the action towards the proportional percentage, as applicable.

- For each action with an identified Planned Percentage of Improved Services, identify the goal and action number and describe the methodology that was used.
- When identifying a Planned Percentage of Improved Services, the LEA must describe the methodology that it used to determine the contribution of the action towards the proportional percentage. The percentage of improved services for an action corresponds to the amount of LCFF funding that the LEA estimates it would expend to implement the action if it were funded.

For example, an LEA determines that there is a need to analyze data to ensure that instructional aides and expanded learning providers know what targeted supports to provide to students who are foster youth. The LEA could implement this action by hiring additional staff to collect and analyze data and to coordinate supports for students, which, based on the LEA's current pay scale, the LEA estimates would cost \$165,000. Instead, the LEA chooses to utilize a portion of existing staff time to analyze data relating to students who are foster youth. This analysis will then be shared with site principals who will use the data to coordinate services provided by instructional assistants and expanded learning providers to target support to students. In this example, the LEA would divide the estimated cost of \$165,000 by the amount of LCFF Funding identified in the Total Planned Expenditures Table and then convert the quotient to a percentage. This percentage is the Planned Percentage of Improved Services for the action.

Additional Concentration Grant Funding

A description of the plan for how the additional concentration grant add-on funding identified above will be used to increase the number of staff providing direct services to students at schools that have a high concentration (above 55 percent) of foster youth, English learners, and low-income students, as applicable.

An LEA that receives the additional concentration grant add-on described in *EC* Section 42238.02 is required to demonstrate how it is using these funds to increase the number of staff who provide direct services to students at schools with an enrollment of unduplicated students that is greater than 55 percent as compared to the number of staff who provide direct services to students at schools with an enrollment of unduplicated students that is equal to or less than 55 percent. The staff who provide direct services to students must be certificated staff and/or classified staff employed by the LEA; classified staff includes custodial staff.

Provide the following descriptions, as applicable to the LEA:

- An LEA that does not receive a concentration grant or the concentration grant add-on must indicate that a response to this prompt is not applicable.
- Identify the goal and action numbers of the actions in the LCAP that the LEA is implementing to meet the requirement to increase the number of staff who provide direct services to students at schools with an enrollment of unduplicated students that is greater than 55 percent.
- An LEA that does not have comparison schools from which to describe how it is using the concentration grant add-on funds, such as a single-school
 LEA or an LEA that only has schools with an enrollment of unduplicated students that is greater than 55 percent, must describe how it is using the
 funds to increase the number of credentialed staff, classified staff, or both, including custodial staff, who provide direct services to students at
 selected schools and the criteria used to determine which schools require additional staffing support.
- In the event that an additional concentration grant add-on is not sufficient to increase staff providing direct services to students at a school with an enrollment of unduplicated students that is greater than 55 percent, the LEA must describe how it is using the funds to retain staff providing direct services to students at a school with an enrollment of unduplicated students that is greater than 55 percent.

Complete the table as follows:

- Provide the staff-to-student ratio of classified staff providing direct services to students with a concentration of unduplicated students that is 55 percent or less and the staff-to-student ratio of classified staff providing direct services to students at schools with a concentration of unduplicated students that is greater than 55 percent, as applicable to the LEA.
 - The LEA may group its schools by grade span (Elementary, Middle/Junior High, and High Schools), as applicable to the LEA.

- The staff-to-student ratio must be based on the number of full-time equivalent (FTE) staff and the number of enrolled students as counted on the first Wednesday in October of each year.
- Provide the staff-to-student ratio of certificated staff providing direct services to students at schools with a concentration of unduplicated students that
 is 55 percent or less and the staff-to-student ratio of certificated staff providing direct services to students at schools with a concentration of
 unduplicated students that is greater than 55 percent, as applicable to the LEA.
 - The LEA may group its schools by grade span (Elementary, Middle/Junior High, and High Schools), as applicable to the LEA.
 - The staff-to-student ratio must be based on the number of FTE staff and the number of enrolled students as counted on the first Wednesday in October of each year.

Action Tables

Complete the Total Planned Expenditures Table for each action in the LCAP. The information entered into this table will automatically populate the other Action Tables. Information is only entered into the Total Planned Expenditures Table, the Annual Update Table, the Contributing Actions Annual Update Table, and the LCFF Carryover Table. The word "input" has been added to column headers to aid in identifying the column(s) where information will be entered. Information is not entered on the remaining Action tables.

The following tables are required to be included as part of the LCAP adopted by the local governing board or governing body:

- Table 1: Total Planned Expenditures Table (for the coming LCAP Year)
- Table 2: Contributing Actions Table (for the coming LCAP Year)
- Table 3: Annual Update Table (for the current LCAP Year)
- Table 4: Contributing Actions Annual Update Table (for the current LCAP Year)
- Table 5: LCFF Carryover Table (for the current LCAP Year)

Note: The coming LCAP Year is the year that is being planned for, while the current LCAP year is the current year of implementation. For example, when developing the 2024–25 LCAP, 2024–25 will be the coming LCAP Year and 2023–24 will be the current LCAP Year.

Total Planned Expenditures Table

In the Total Planned Expenditures Table, input the following information for each action in the LCAP for that applicable LCAP year:

- LCAP Year: Identify the applicable LCAP Year.
- 1. Projected LCFF Base Grant: Provide the total amount estimated LCFF entitlement for the coming school year, excluding the supplemental and concentration grants and the add-ons for the Targeted Instructional Improvement Block Grant program, the former Home-to-School Transportation program, and the Small School District Transportation program, pursuant to 5 CCR Section 15496(a)(8).

Note that the LCFF Base Grant for purposes of the LCAP also includes the Necessary Small Schools and Economic Recovery Target allowances for school districts, and County Operations Grant for COEs.

See *EC* sections 2574 (for COEs) and 42238.02 (for school districts and charter schools), as applicable, for LCFF entitlement calculations.

- 2. Projected LCFF Supplemental and/or Concentration Grants: Provide the total amount of LCFF supplemental and concentration grants estimated on the basis of the number and concentration of unduplicated students for the coming school year.
- 3. Projected Percentage to Increase or Improve Services for the Coming School Year: This percentage will not be entered; it is
 calculated based on the Projected LCFF Base Grant and the Projected LCFF Supplemental and/or Concentration Grants, pursuant to 5 *CCR* Section 15496(a)(8). This is the percentage by which services for unduplicated pupils must be increased or improved as compared
 to the services provided to all students in the coming LCAP year.
- LCFF Carryover Percentage: Specify the LCFF Carryover Percentage identified in the LCFF Carryover Table from the prior LCAP year. If a carryover percentage is not identified in the LCFF Carryover Table, specify a percentage of zero (0.00%).
- Total Percentage to Increase or Improve Services for the Coming School Year: This percentage will not be entered; it is calculated based on the Projected Percentage to Increase or Improve Services for the Coming School Year and the LCFF Carryover Percentage. This is the percentage by which the LEA must increase or improve services for unduplicated pupils as compared to the services provided to all students in the coming LCAP year.
- **Goal #**: Enter the LCAP Goal number for the action.
- Action #: Enter the action's number as indicated in the LCAP Goal.
- Action Title: Provide a title of the action.
- Student Group(s): Indicate the student group or groups who will be the primary beneficiary of the action by entering "All," or by entering a specific student group or groups.
- Contributing to Increased or Improved Services?: Type "Yes" if the action is included as contributing to meeting the increased or improved services requirement; OR, type "No" if the action is not included as contributing to meeting the increased or improved services requirement.
- If "Yes" is entered into the Contributing column, then complete the following columns:
 - Scope: The scope of an action may be LEA-wide (i.e., districtwide, countywide, or charterwide), schoolwide, or limited. An action that is LEA-wide in scope upgrades the entire educational program of the LEA. An action that is schoolwide in scope upgrades the entire educational program of a single school. An action that is limited in its scope is an action that serves only one or more unduplicated student groups.

- Unduplicated Student Group(s): Regardless of scope, contributing actions serve one or more unduplicated student groups.
 Indicate one or more unduplicated student groups for whom services are being increased or improved as compared to what all students receive.
- Location: Identify the location where the action will be provided. If the action is provided to all schools within the LEA, the LEA must indicate "All Schools." If the action is provided to specific schools within the LEA or specific grade spans only, the LEA must enter "Specific Schools" or "Specific Grade Spans." Identify the individual school or a subset of schools or grade spans (e.g., all high schools or grades transitional kindergarten through grade five), as appropriate.
- **Time Span**: Enter "ongoing" if the action will be implemented for an indeterminate period of time. Otherwise, indicate the span of time for which the action will be implemented. For example, an LEA might enter "1 Year," or "2 Years," or "6 Months."
- **Total Personnel**: Enter the total amount of personnel expenditures utilized to implement this action.
- **Total Non-Personnel**: This amount will be automatically calculated based on information provided in the Total Personnel column and the Total Funds column.
- LCFF Funds: Enter the total amount of LCFF funds utilized to implement this action, if any. LCFF funds include all funds that make up an LEA's total LCFF target (i.e., base grant, grade span adjustment, supplemental grant, concentration grant, Targeted Instructional Improvement Block Grant, and Home-To-School Transportation).
 - Note: For an action to contribute towards meeting the increased or improved services requirement, it must include some measure of LCFF funding. The action may also include funding from other sources, however the extent to which an action contributes to meeting the increased or improved services requirement is based on the LCFF funding being used to implement the action.
- **Other State Funds**: Enter the total amount of Other State Funds utilized to implement this action, if any.
 - Note: Equity Multiplier funds must be included in the "Other State Funds" category, not in the "LCFF Funds" category. As a reminder, Equity Multiplier funds must be used to supplement, not supplant, funding provided to Equity Multiplier schoolsites for purposes of the LCFF, the ELO-P, the LCRS, and/or the CCSPP. This means that Equity Multiplier funds must not be used to replace funding that an Equity Multiplier schoolsite would otherwise receive to implement LEA-wide actions identified in the LEA's LCAP or that an Equity Multiplier schoolsite would otherwise receive to implement provisions of the ELO-P, the LCRS, and/or the CCSPP.
- Local Funds: Enter the total amount of Local Funds utilized to implement this action, if any.
- Federal Funds: Enter the total amount of Federal Funds utilized to implement this action, if any.
- Total Funds: This amount is automatically calculated based on amounts entered in the previous four columns.
- Planned Percentage of Improved Services: For any action identified as contributing, being provided on a Limited basis to unduplicated students, and that does not have funding associated with the action, enter the planned quality improvement anticipated for the action as 2024-25 Local Control and Accountability Plan for Hickman Community Charter District Page 58 of 62

a percentage rounded to the nearest hundredth (0.00%). A limited action is an action that only serves foster youth, English learners, and/or low-income students.

 As noted in the instructions for the Increased or Improved Services section, when identifying a Planned Percentage of Improved Services, the LEA must describe the methodology that it used to determine the contribution of the action towards the proportional percentage. The percentage of improved services for an action corresponds to the amount of LCFF funding that the LEA estimates it would expend to implement the action if it were funded.

For example, an LEA determines that there is a need to analyze data to ensure that instructional aides and expanded learning providers know what targeted supports to provide to students who are foster youth. The LEA could implement this action by hiring additional staff to collect and analyze data and to coordinate supports for students, which, based on the LEA's current pay scale, the LEA estimates would cost \$165,000. Instead, the LEA chooses to utilize a portion of existing staff time to analyze data relating to students who are foster youth. This analysis will then be shared with site principals who will use the data to coordinate services provided by instructional assistants and expanded learning providers to target support to students. In this example, the LEA would divide the estimated cost of \$165,000 by the amount of LCFF Funding identified in the Data Entry Table and then convert the quotient to a percentage. This percentage is the Planned Percentage of Improved Services for the action.

Contributing Actions Table

As noted above, information will not be entered in the Contributing Actions Table; however, the 'Contributing to Increased or Improved Services?' column will need to be checked to ensure that only actions with a "Yes" are displaying. If actions with a "No" are displayed or if actions that are contributing are not displaying in the column, use the drop-down menu in the column header to filter only the "Yes" responses.

Annual Update Table

In the Annual Update Table, provide the following information for each action in the LCAP for the relevant LCAP year:

• Estimated Actual Expenditures: Enter the total estimated actual expenditures to implement this action, if any.

Contributing Actions Annual Update Table

In the Contributing Actions Annual Update Table, check the 'Contributing to Increased or Improved Services?' column to ensure that only actions with a "Yes" are displaying. If actions with a "No" are displayed or if actions that are contributing are not displaying in the column, use the drop-down menu in the column header to filter only the "Yes" responses. Provide the following information for each contributing action in the LCAP for the relevant LCAP year:

- 6. Estimated Actual LCFF Supplemental and/or Concentration Grants: Provide the total amount of LCFF supplemental and concentration grants estimated based on the number and concentration of unduplicated students in the current school year.
- Estimated Actual Expenditures for Contributing Actions: Enter the total estimated actual expenditure of LCFF funds used to implement this action, if any.

- Estimated Actual Percentage of Improved Services: For any action identified as contributing, being provided on a Limited basis only to
 unduplicated students, and that does not have funding associated with the action, enter the total estimated actual quality improvement anticipated for
 the action as a percentage rounded to the nearest hundredth (0.00%).
 - Building on the example provided above for calculating the Planned Percentage of Improved Services, the LEA in the example implements the action. As part of the annual update process, the LEA reviews implementation and student outcome data and determines that the action was implemented with fidelity and that outcomes for foster youth students improved. The LEA reviews the original estimated cost for the action and determines that had it hired additional staff to collect and analyze data and to coordinate supports for students that estimated actual cost would have been \$169,500 due to a cost of living adjustment. The LEA would divide the estimated actual cost of \$169,500 by the amount of LCFF Funding identified in the Data Entry Table and then convert the quotient to a percentage. This percentage is the Estimated Actual Percentage of Improved Services for the action.

LCFF Carryover Table

- 9. Estimated Actual LCFF Base Grant: Provide the total amount of estimated LCFF Target Entitlement for the current school year, excluding the supplemental and concentration grants and the add-ons for the Targeted Instructional Improvement Block Grant program, the former Home-to-School Transportation program, and the Small School District Transportation program, pursuant to 5 *CCR* Section 15496(a)(8). Note that the LCFF Base Grant for purposes of the LCAP also includes the Necessary Small Schools and Economic Recovery Target allowances for school districts, and County Operations Grant for COEs. See *EC* sections 2574 (for COEs) and 42238.02 (for school districts and charter schools), as applicable, for LCFF entitlement calculations.
- 10. Total Percentage to Increase or Improve Services for the Current School Year: This percentage will not be entered. The
 percentage is calculated based on the amounts of the Estimated Actual LCFF Base Grant (9) and the Estimated Actual LCFF
 Supplemental and/or Concentration Grants (6), pursuant to 5 CCR Section 15496(a)(8), plus the LCFF Carryover Percentage from the
 prior year. This is the percentage by which services for unduplicated pupils must be increased or improved as compared to the services
 provided to all students in the current LCAP year.

Calculations in the Action Tables

To reduce the duplication of effort of LEAs, the Action Tables include functionality such as pre-population of fields and cells based on the information provided in the Data Entry Table, the Annual Update Summary Table, and the Contributing Actions Table. For transparency, the functionality and calculations used are provided below.

Contributing Actions Table

- 4. Total Planned Contributing Expenditures (LCFF Funds)
 - This amount is the total of the Planned Expenditures for Contributing Actions (LCFF Funds) column.
- 5. Total Planned Percentage of Improved Services
 - This percentage is the total of the Planned Percentage of Improved Services column.
- Planned Percentage to Increase or Improve Services for the coming school year (4 divided by 1, plus 5)

• This percentage is calculated by dividing the Total Planned Contributing Expenditures (4) by the Projected LCFF Base Grant (1), converting the quotient to a percentage, and adding it to the Total Planned Percentage of Improved Services (5).

Contributing Actions Annual Update Table

Pursuant to *EC* Section 42238.07(c)(2), if the Total Planned Contributing Expenditures (4) is less than the Estimated Actual LCFF Supplemental and Concentration Grants (6), the LEA is required to calculate the difference between the Total Planned Percentage of Improved Services (5) and the Total Estimated Actual Percentage of Improved Services (7). If the Total Planned Contributing Expenditures (4) is equal to or greater than the Estimated Actual LCFF Supplemental and Concentration Grants (6), the Difference Between Planned and Estimated Actual Percentage of Improved Services.

• 6. Estimated Actual LCFF Supplemental and Concentration Grants

- This is the total amount of LCFF supplemental and concentration grants the LEA estimates it will actually receive based on of the number and concentration of unduplicated students in the current school year.
- 4. Total Planned Contributing Expenditures (LCFF Funds)
 - This amount is the total of the Last Year's Planned Expenditures for Contributing Actions (LCFF Funds).

• 7. Total Estimated Actual Expenditures for Contributing Actions

- This amount is the total of the Estimated Actual Expenditures for Contributing Actions (LCFF Funds).
- Difference Between Planned and Estimated Actual Expenditures for Contributing Actions (Subtract 7 from 4)
 - This amount is the Total Estimated Actual Expenditures for Contributing Actions (7) subtracted from the Total Planned Contributing Expenditures (4).
- 5. Total Planned Percentage of Improved Services (%)
 - This amount is the total of the Planned Percentage of Improved Services column.
- 8. Total Estimated Actual Percentage of Improved Services (%)
 - This amount is the total of the Estimated Actual Percentage of Improved Services column.
- Difference Between Planned and Estimated Actual Percentage of Improved Services (Subtract 5 from 8)
 - This amount is the Total Planned Percentage of Improved Services (5) subtracted from the Total Estimated Actual Percentage of Improved Services (8).

LCFF Carryover Table

• 10. Total Percentage to Increase or Improve Services for the Current School Year (6 divided by 9 plus Carryover %)

• This percentage is the Estimated Actual LCFF Supplemental and/or Concentration Grants (6) divided by the Estimated Actual LCFF Base Grant (9) plus the LCFF Carryover – Percentage from the prior year.

• 11. Estimated Actual Percentage of Increased or Improved Services (7 divided by 9, plus 8)

• This percentage is the Total Estimated Actual Expenditures for Contributing Actions (7) divided by the LCFF Funding (9), then converting the quotient to a percentage and adding the Total Estimated Actual Percentage of Improved Services (8).

• 12. LCFF Carryover — Dollar Amount LCFF Carryover (Subtract 11 from 10 and multiply by 9)

 If the Estimated Actual Percentage of Increased or Improved Services (11) is less than the Estimated Actual Percentage to Increase or Improve Services (10), the LEA is required to carry over LCFF funds.

The amount of LCFF funds is calculated by subtracting the Estimated Actual Percentage to Increase or Improve Services (11) from the Estimated Actual Percentage of Increased or Improved Services (10) and then multiplying by the Estimated Actual LCFF Base Grant (9). This amount is the amount of LCFF funds that is required to be carried over to the coming year.

• 13. LCFF Carryover — Percentage (12 divided by 9)

• This percentage is the unmet portion of the Percentage to Increase or Improve Services that the LEA must carry over into the coming LCAP year. The percentage is calculated by dividing the LCFF Carryover (12) by the LCFF Funding (9).

California Department of Education November 2023