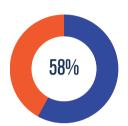


# Meadow Ridge Elementary School Scorecard

#### Reading

## 66th

Achievement
Percentile
Nat'l Avg = 50th



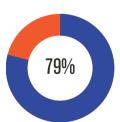
Percent of Students Meeting Growth Projection Nat'l Avg = 50

MAP Reading Measure, Spring 2024 Grades 1-5

#### **Mathematics**

## 79th

Achievement
Percentile
Nat'l Avg = 50th

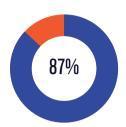


2022-23 School Year

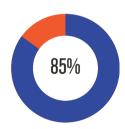
Percent of Students Meeting Growth Projection Nat'l Avg = 50

MAP Math Measure, Spring 2024 Grades 1-5

#### State Assessments



Percent of Students Showing Foundational Grade Lvl Knowledge and Above in ELA State Avg = 70% Spring, 2024

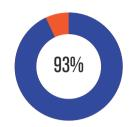


Percent of Students Showing Foundational Grade Lvl Knowledge and Above in Math State Avg = 63% Spring, 2024



Percent of Students Showing Foundational Grade Lvl Knowledge and Above in Science State Avg = 62% Spring, 2024, Grade 5

#### **Regular Attendance**



Percent of Students Averaging
Less Than Two Absences Per Month
State Avg = 67%
2022-23

#### Teacher Avg Yrs Experience

### **15.1 Years**

Avg Years of Classroom Experience State Avg = 13.0

#### Student-to-Teacher Ratio





14.2 : 1 State Avg = 15.8

#### **Meadow Ridge Elementary School**

15601 N Freya Mead, WA 99021 509-465-6600 meadowridge.mead354.org