### EDUCATION SERVICES MARIN COUNTY OFFICE OF EDUCATIO

LAURA TRAHAN - MCOE TYLER GRAFF - ROSS VALLEY SCHOOL DISTRICT



#### OUTCOMES WHAT YOU WILL LEAVE WITH:

MCOE Education Services support to districts and TK-12 educators

- District perspective of support
- Levels of Support: The work we get to do
- Understand how we support our districts, their staff, and students:
  - Who are our students
  - The role of equity
  - Broad view of accountability and the role in education
- Relationships the center of all things



### **Collaboration & Relationship**



### LEVELS OF SUPPORT

**Professional Networks Other Services** 

Resolution

#### **Professional Development**

- Accountability
- **Curriculum & Instruction**

#### Level 1

#### **Differentiated Assistance**

- Williams Oversight
- **Qualified Budget**

Comprehensive Support and Improvement

- **Alternative Dispute**
- Coaching

#### Level 2



# LEVEL 1

#### Supports of all Districts and Schools



**Professional Development** Networks Plan Development Grants Consortiums Resources Awards and Competitions Induction



# LEVEL 2

Intensive and Targeted support in response to a specific need

- Time bound
- Identified process

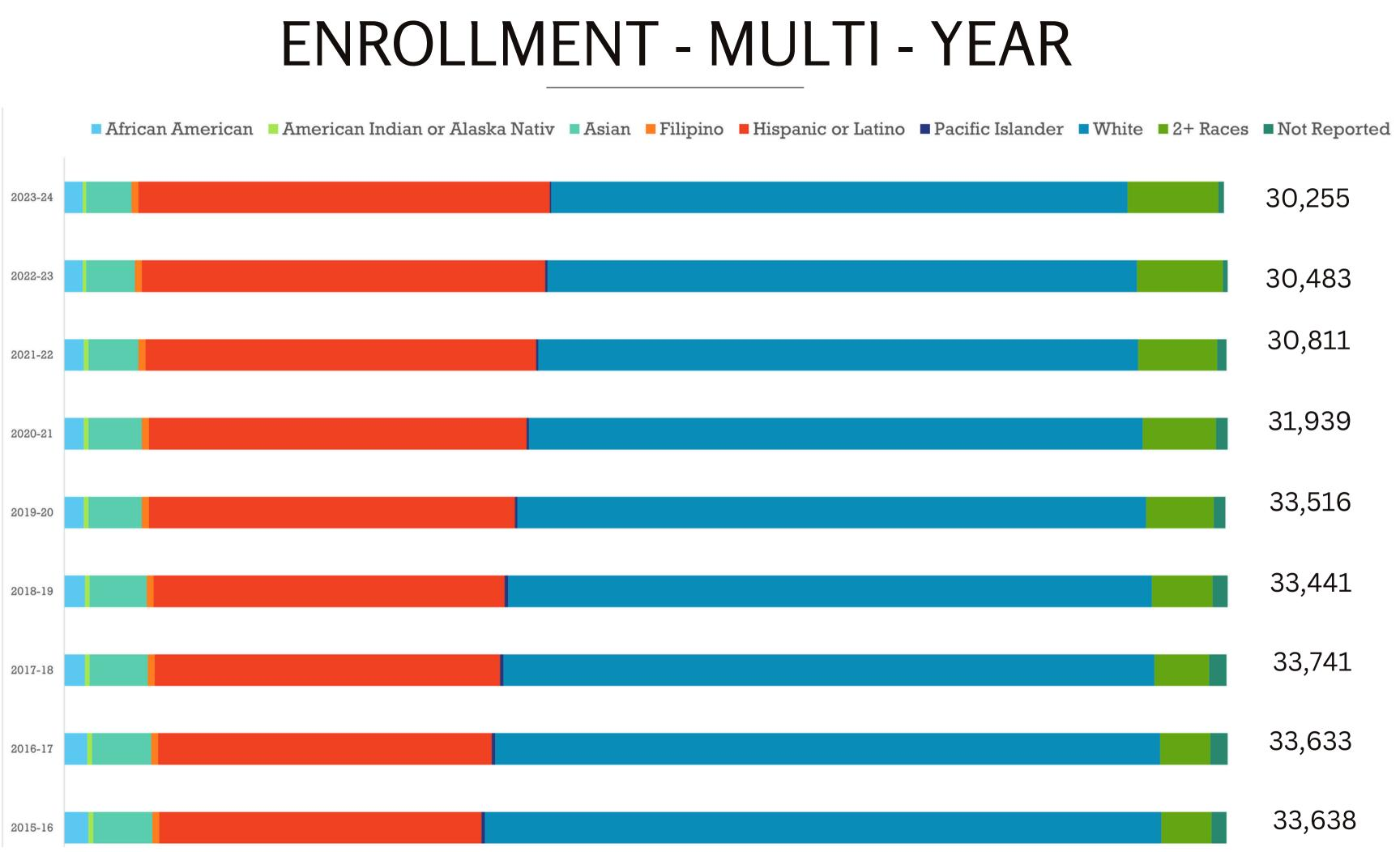
Differentiated Assistance Comprehensive Support and Improvment Qualified Budget Williams Review Alternative Dispute Resolution Coaching



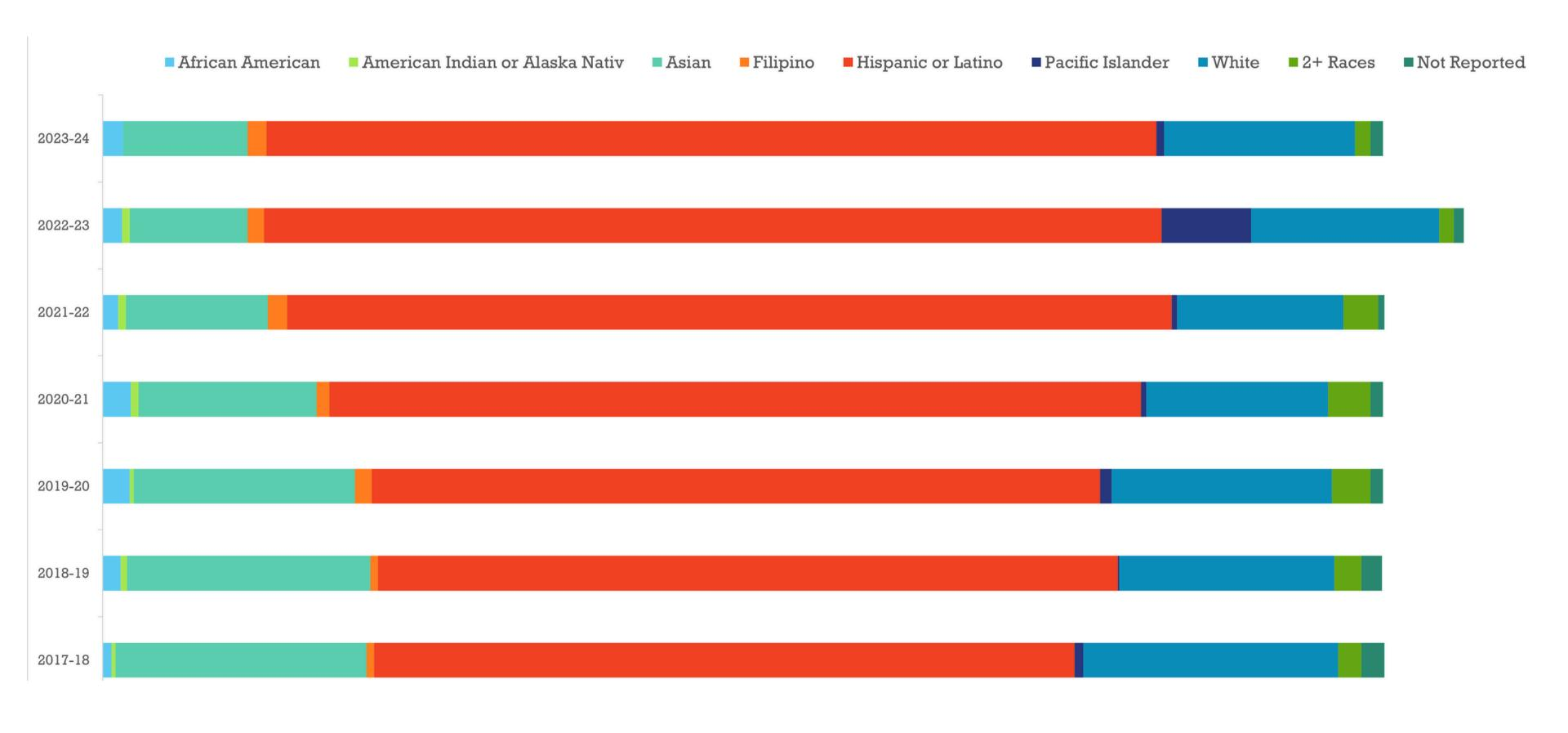


### OUR STUDENTS

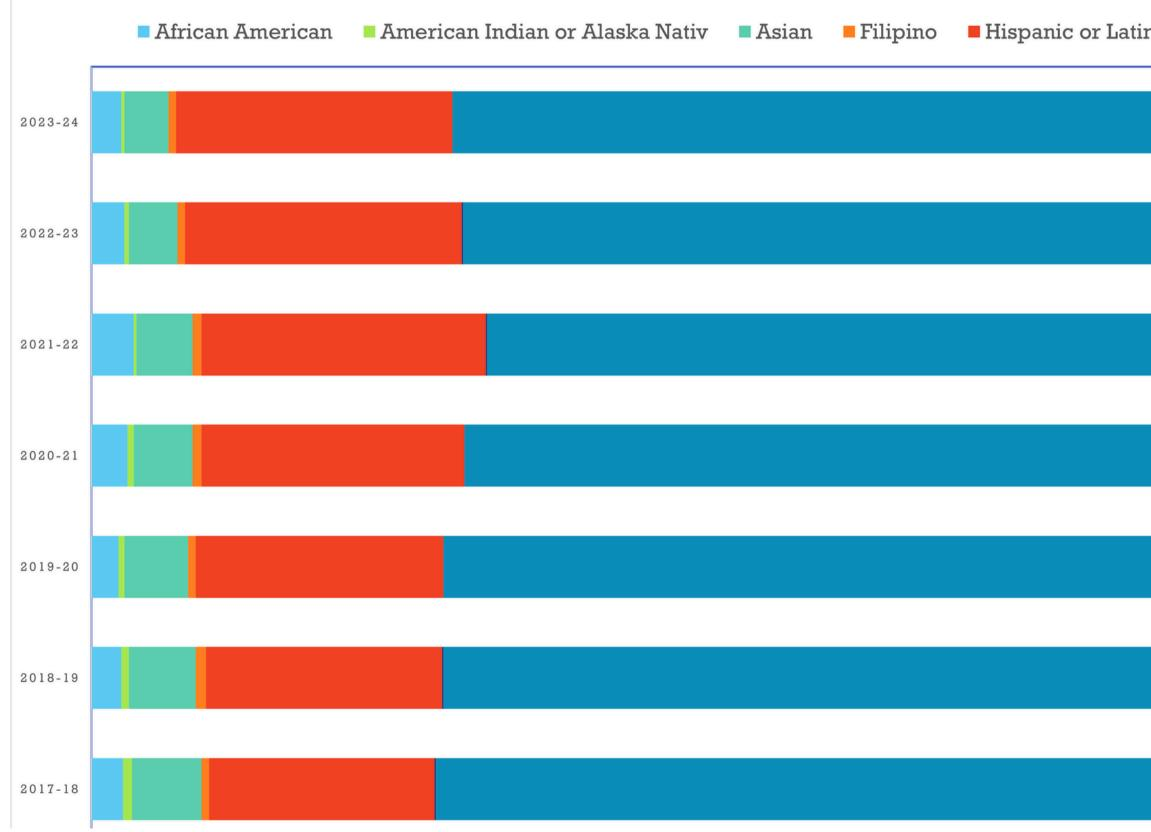
Demographic Overview



### ENROLLMENT - ENGLISH LEARNERS

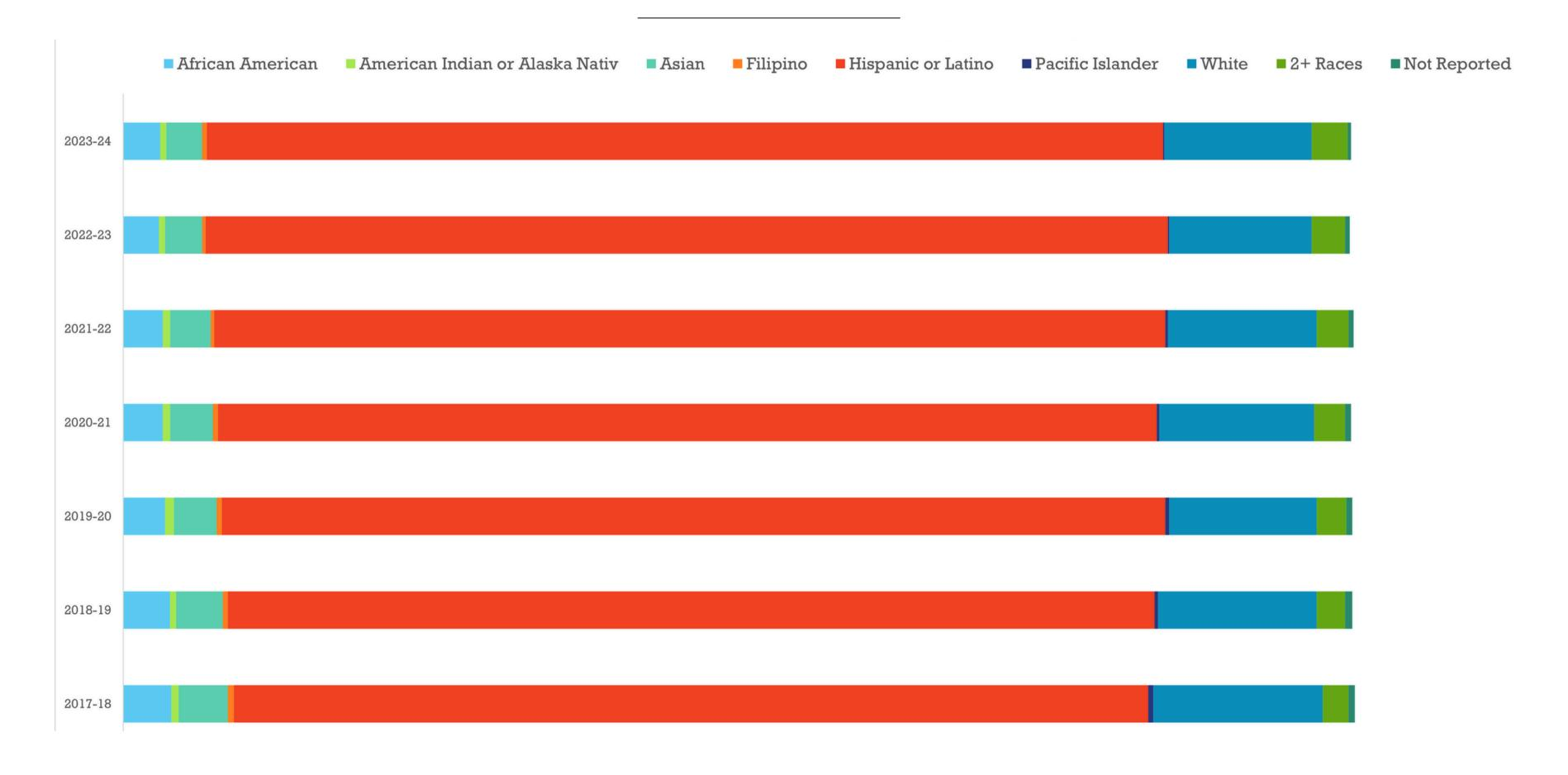


### ENROLLMENT- STUDENTS WITH DISABILITIES

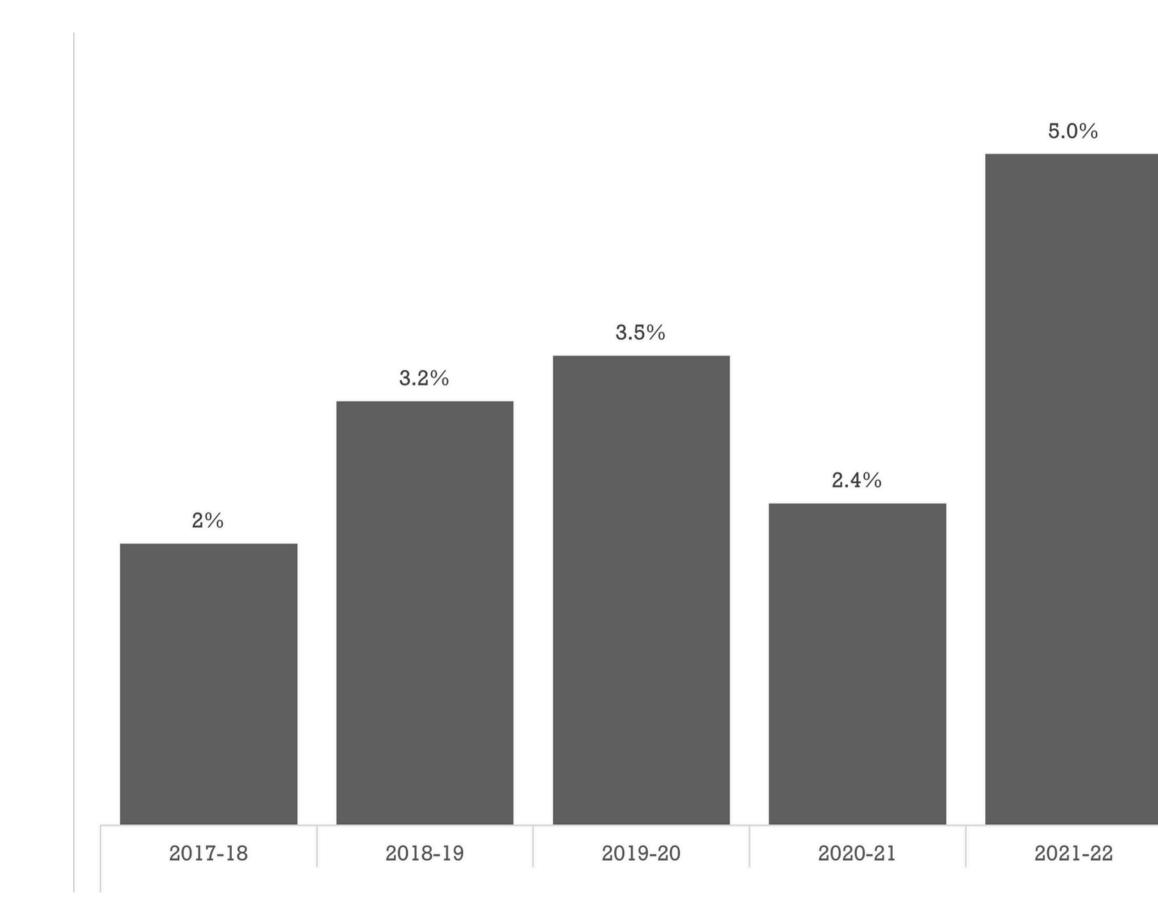


ino	Pacific Islander	■ White	■2+ Races	■ Not Reported

### ENROLLMENT- SOCIO-ECONOMICALLY DISADVANTAGED

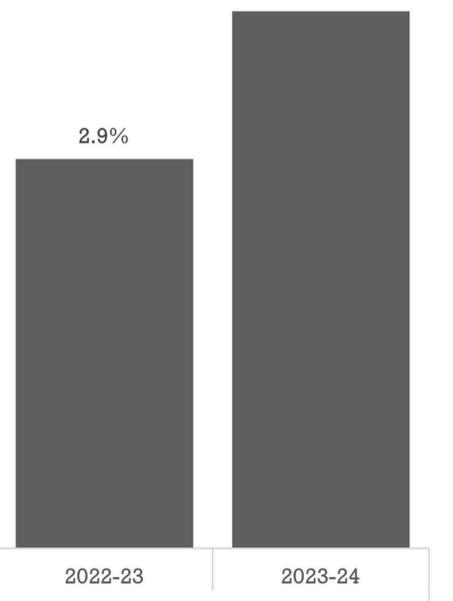


### ENROLLMENT- STUDENTS EXPERIENCING HOMELESSNESS



### 2023-2024: n= 1,429





### STUDENTS EXPERIENCING HOMELESSNESS

### **Two Definitions**

"An individual who lacks a fixed, regular, and adequate nighttime residence."





# **STUDENTS:**

### **Unduplicated:**

- English Learners,
- Eligible for Free and **Reduced Lunch** Foster Youth
- Students who are counted only once in a specific calculation, even if they meet more than one criteria
- Used for state reporting and funding under the Local Control Funding Formula (LCFF)

# **STUDENTS:**

### **Student Achievement Gap**

- African American,
- Hispanic/Latino,
- English Learners,
- Homeless, Students with Disabilities • Foster youth



### **Student Achievement Gap**

#### Lower Test Scores

### Lower Graduation Higher Rate and Exp







# Higher SuspensionHigher Chronicand Expulsion RatesAbsenteeism Rates

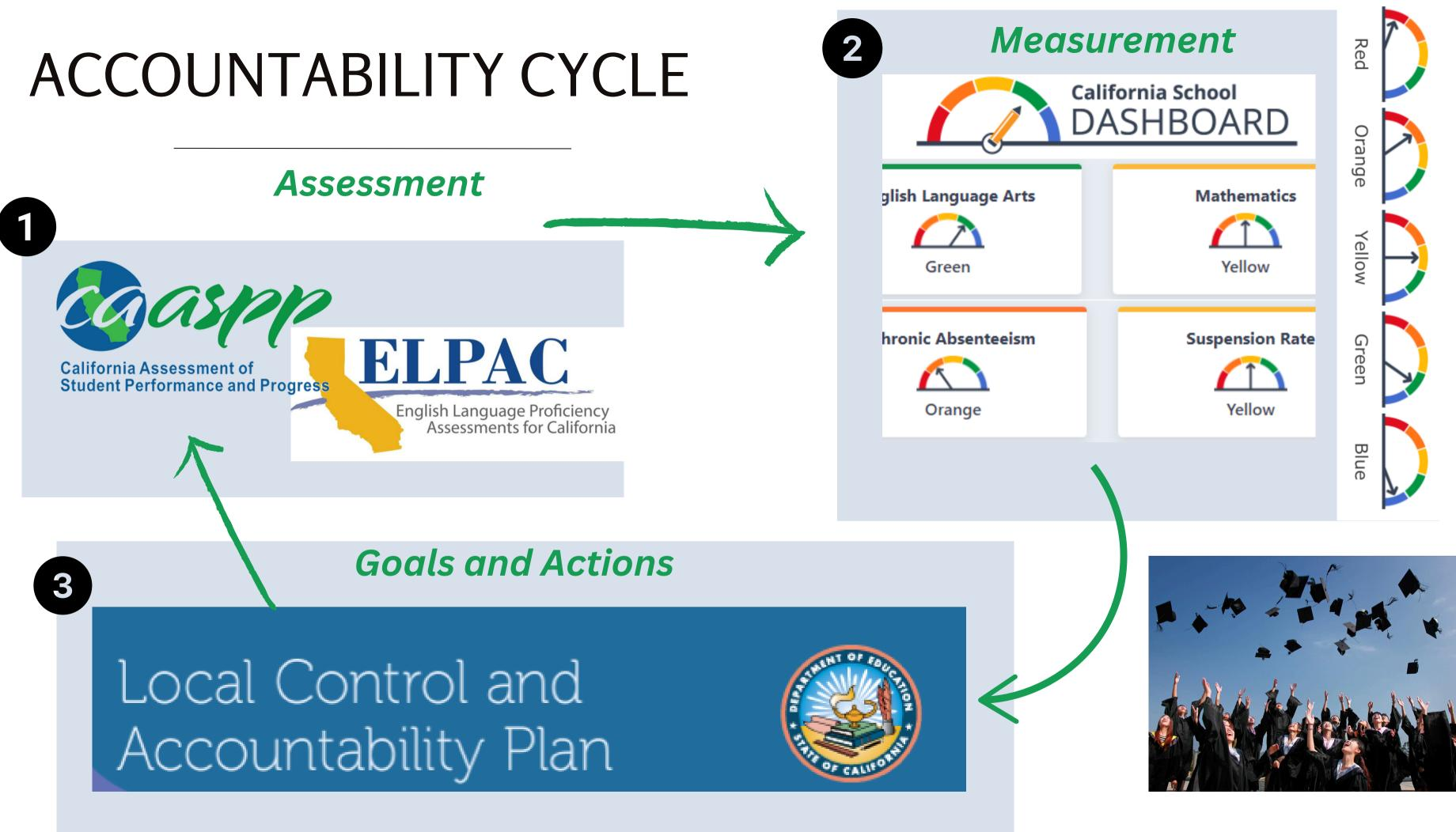


### SYSTEMS TO SUPPORT EQUITY

#### Accountability Cycle

- Assessment
- Measurement
- Plan Development





### **ACCOUNTABILITY CYCLE**



#### Assessment



**California Assessment of Student Performance and Progress** 

- English Language Arts
- Mathematics
- Science

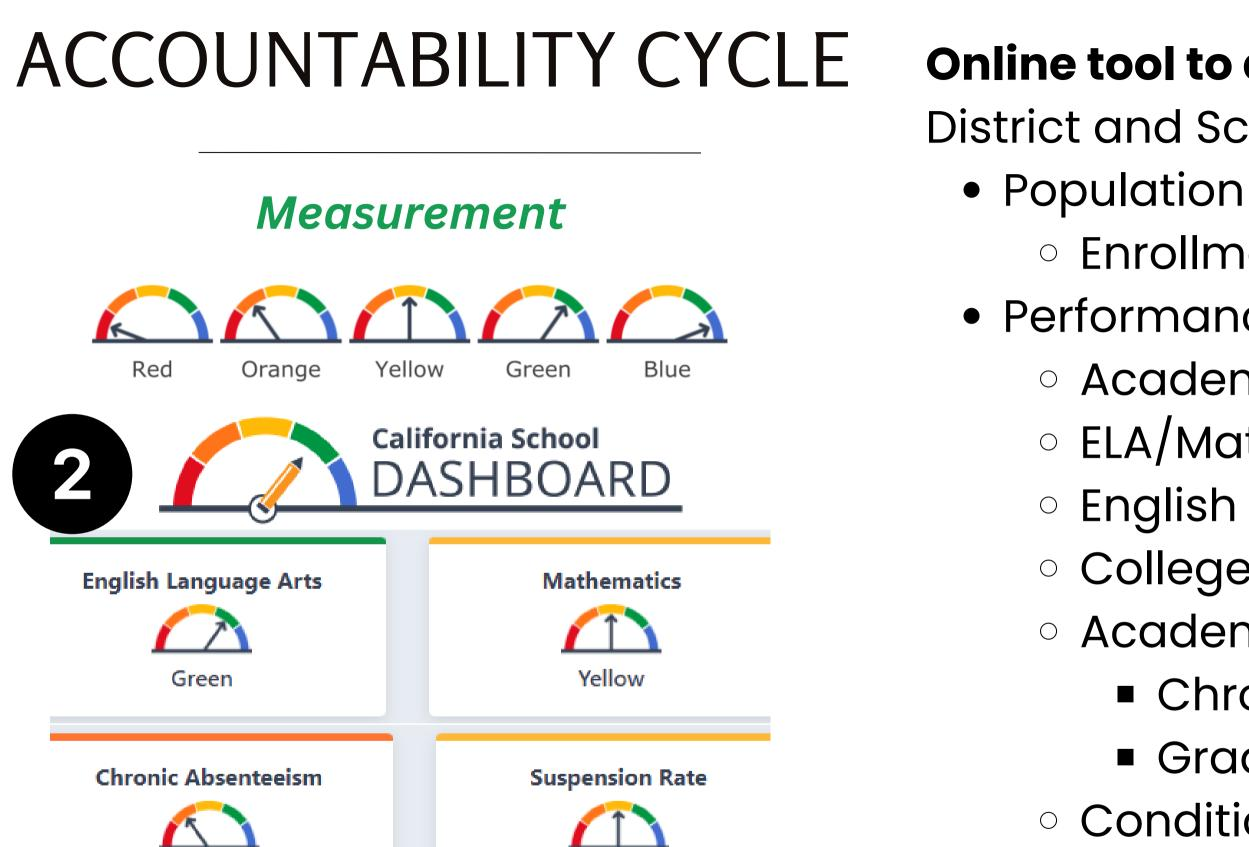
### Assessment results for 23-24 **October**, 2024

- Required for all English Language learning students k- 12
- Speaking, Listening, Reading and Writing
- Used to assess English language development

  - Expanding



- Emerging
- Bridging



Yellow

24-25 Dashboard Updated December 1, 2024

Orange

- **Online tool to display: District and School data:** 

  - Enrollment
  - Performance
    - Academic Performance • ELA/Math/Science
    - English Learner Progress
    - College and Career (9-12)
    - Academic Engagement
      - Chronic Absenteeism (k-8)
      - Graduation Rate (9-12)
    - Conditions and Climate
      - Suspension Rates



#### California School Dashboard - Let the Conversations Begin



# "Let the Conversations Begin"



# SHBOARD

# ACCOUNTABILITY CYCLE



### **Goals and Actions**


Local Control and Accountability Plan



- 1. Set goals,
- 2. Plan actions
- 3. Leverage resources and
- 4. Highlight the work for those who need more to get the same

...to improve student outcomes

- Updated annually
- Describes a district and it's schools vision for students, and what it will take to achieve the vision
- Requires engagement for educational partners (parents, students, educators and community
- Focuses on 8 areas identified as state priorities
- Demonstrates:
  - outcomes
  - How the budget will help achieve goals • How well strategies are able to improve



#### **3 year Plan**

### **ACCOUNTABILITY CYCLE**

### **Goals and Actions**

### LCFF and LCAP

Local Control and Accountability Plan



The LCAP is the Districts three-year plan to align goals and actions with budget to accomplish goals

Identifies those goals, actions and services for all students and most especially those who need more to get the same

The Local Control Funding Formula (LCFF) for K-12 public schools establishes three categories by which districts receive funding:

- Per-student • Supplemental Concentration





### THE WORK WE GET TO DO:

- Level 1 and Level 2 support
- District perspective



### Support for All

#### Networks

#### Professional Development

#### **Plan Development**













#### Elementary, Middle and High School Principals



Curriculum Leads - Innovative Learning Team - Marin



# LEVEL 1:

### **NETWORKS**



A

Homeless/Foster Youth -Executive Advisory

#### **Multilingual Learner**

**Other Networks:** 

- K-5 Literacy Leaders
  UPK/TK
- Facilitation Techniques



Strategies for Enhancing EL learning







### PROFESSIONAL LEARNING & SUPPORT







**Trauma Informed Practices** 



#### Curriculum:

- Math
- ELA Literacy
  Art

Legal: • SARB • Title IX McKinney Vento



#### Strategic Plans







# Federal Program Monitoring and Title funding support

# LEVEL 1:

### Plan Development Educator Support



#### **Educational Partner** Engagement

#### Local Control and Accountability Plans

Induction - 1st and 2nd Year Educators



Support for plan development (Single Plan, LCAP, Strategic Plan, Board Priorities



# LEVEL 1:

#### **PLAN DEVELOPMENT & SUPPORT**





Federal Program Monitoring and Title Funding support



Phone a friend

**Review of LCAPs** 

Facilitation for Engagement of Education Partners



#### CDE - changes to Ed Code; Legislation updates





# LEVEL 1:

### **UPDATES/OTHER**





Assessment

# Student Competitions: Mock Trial, Mathletes, Track and Field, Cross Country



#### Compliance and Accountability

#### **Deadlines - Grants**

### **Collaboration & Relationship**





### **Targeted/Intensive Support**


#### Differentiated Assistance





### Williams Oversite





#### **LCAP Support**

# LEVEL 2: Targeted/Intensive Support

Based upon the CA **District Level**:

Differentiated Assistance

#### Site Level:

- Additional Targeted Support and
- Improvement
- Comprehensive Support Plan and Improvement



School Dashboard

**Results - Performance** 





### **Systems Look:**

- Data
- Theory of Action



### LEVEL 2: Williams Oversite

#### **CA Dashboard:**

- Student Performance
- School Climate
- Student Engagement

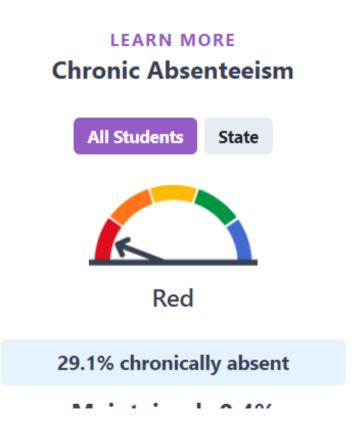
### Site Level:

- Additional Targeted Support & Improvement
- Comprehensive Support & Improvement

### **Review of Program**

- Maintained facilities
- Qualified teachers • Clean and • Sufficient
- instructional materials








### **Reporting:**

• Documentation of oversite to local school board and government



### RESOURCES



California School Dashboard (CA Dept of Education)

The California School Dashboard provides parents and educators with meaningful information on...

🛆 caschooldashboard.org

#### www.caschooldashboard.org

**Education Services - Marin County Office of Education** 

🐚 marinschools.org

www.marinschools.org/programsservices/education services





#### https://dq.cde.ca.gov/dataquest/

