

Where Education is Personal

DISTRICT FACT SHEET



2 EARLY LEARNING CENTERS



MIDDLE SCHOOL



3 ELEMENTARY SCHOOLS




HIGH SCHOOL



6 PK-8 SCHOOLS




1 ALTERNATIVE HIGH SCHOOL




4 INNOVATION SCHOOLS



1 INNOVATION CAMPUS

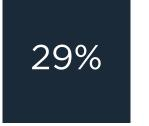




## 2023/24 PROGRAM PARTICIPATION

85%

Free & Reduced Lunch Eligible



Multilanguage Learners


14%

Special Education

4%

Gifted & Talented

## 2023/24 DEMOGRAPHIC DATA



77% Hispanic or Latino/a/x

14% White

3% Asian

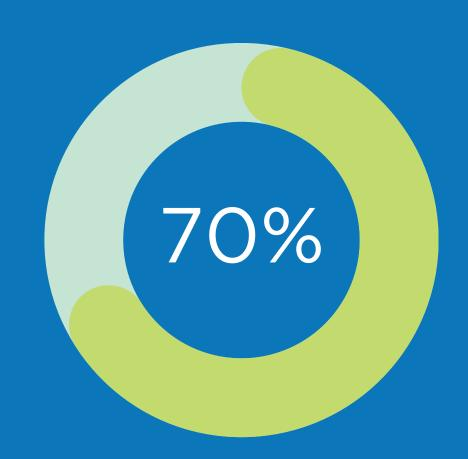
2% Black or African American

2% Two or More Races

1% American Indian or Alaska Native

Native Hawaiian or
Other Pacific Islander

## 2023/2024 CAREER TECHNICAL EDUCATION PROFILES



70% of WHS students participate in one or more CTE/STEM pathway

Total WPS student enrollment in grades 9-12: 2,011



Female students: 50%



Students with disabilities: 14%



Multilingual students: 29%



Students receiving free/reduced lunch: 84%



**Students of color: 85%** 

## WPS STAFF PROFILES



Rank of starting teaching salary in the state of Colorado:





Average years of experience for teachers:

7.4



Number of teachers with advanced degrees:

266





Average years of experience for ESP employees:

10.9