



Principal: Karen Clinton

Our ref: LSI/HLE/ Year 11 Parent Consultation Evening

10 September 2024

Dear Parent/Carer

Year 11 Parents Evening - Thursday 26th September 2024

We are holding a Parent Consultation Evening for Parent/Carer's of students in Year 11 on Thursday 26th September 2024 from 4.00 – 7.00pm, the event will take place at school. The purpose is to discuss your child's summer mock exams as well as their class work, in preparation for their exams later in this academic year.

We have introduced an easy to use online appointment booking system. This system allows you to choose your own teacher appointment times. You will receive an email invitation to activate your account, if you haven't done so on a previous event, on Monday 16th September 2024. If you have used the system previously, simply head to https://parents.events.schoolbooking.com/ and enter your email address used for school correspondence.

The appointment system will go live at **1:15pm**, **Friday 20**th **September 2024.** Please note, appointments will be made on a first come first served basis and each appointment will be limited to five minutes.

Please see the guide on how to make appointments below.

If you do not have access to the internet or there is an issue logging in, then please contact adminteam@theburgesshillacademy.org.uk and we will be happy to help or add appointments on your behalf.

Kind Regards

Lizi Sparasci Vice Principal

continued....



How to book an appointment

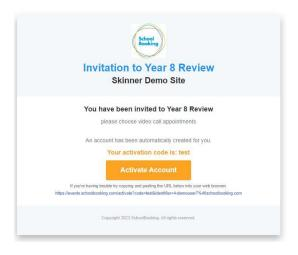


Step 1 - Activation Email & Login

Use the link provided in your activation email. This will open your browser to https://parents.events.schoolbooking.com/

From here 'Activate' your account and setup a new password.

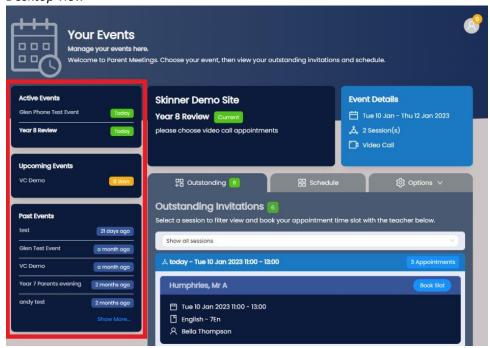
Saving your new password will take you directly to the Events Dashboard (Step2)



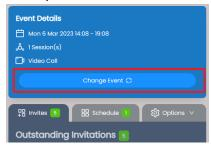
Step 2 - Select the Parent Meeting/Event

When you first login to Parent Meetings the next event will be selected automatically for you. You can change to another event if needed.

Desktop view



Mobile/Tablet view



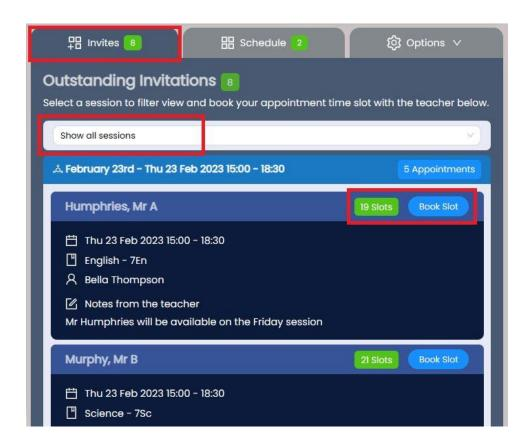
Inspiring our children and staff to flourish and achieve their best

Proud to be part of the University of Brighton Academies Trust

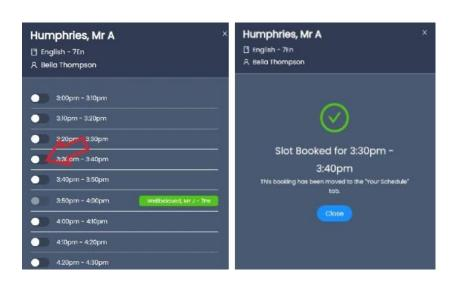


Step 3 - Choose the teachers/subjects and meeting times

Firstly, make sure you are viewing the correct Event (see Step 2). Choose the **Invites tab** to view your outstanding invitations. You will see a list of the available Teachers you can book with and the slots available. If your event has been setup by your school over a few different days, you can filter these 'sessions'. Choose from the available Teachers and select **'Book Slot'**

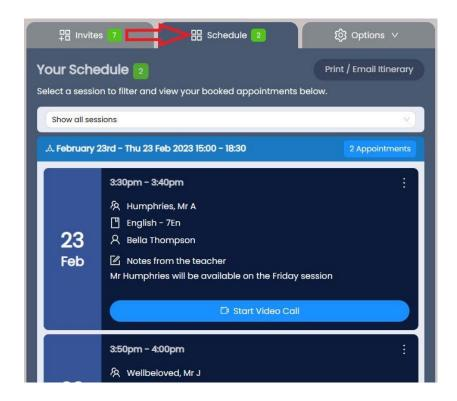


The available slots will be shown, along with any other bookings you have made so far. Select the time slot and you will see a confirmation and notification that your booking is now in **your schedule**.









Make sure you have booked a time for every teacher you want to see and then *print or email your itinerary* ready to bring with you on the day.

You will also receive a reminder email with a copy your itinerary the day before your Parent Meeting.

Step 4 – Install Web App for faster experience.

This is optional, but will make it easier for you to find and manage your appointments in the future. Available for most devices. See this <u>guide for instructions</u>

