

Questions or Comments

#### 866-483-7664

Mon - Fri: 9:00 am - 5:30 pm Central

Emergencies and Power Outages Call AEP Texas directly at 1-866-223-8508

The amount billed may include price changes allowed by law or regulatory action.

Acct #: 100323999 Statement #: S2009160001-00042

Statement Date: 09/16/20

Region One ESC 1900 W Schunior St. Edinburg, TX 78541-2233 \_

Service at ESI ID #: 10032789464821252 1900 W Schunior St

Edinburg,TX 78541-2233 Email:pespinoza@esc1.net

Page: 1 of 11

Page: 1 of 3

Group Statement Summary

| Due Amount  | Due Date | Total Billable Billed Accounts Total Bills |   | Total | Total Demand |        |
|-------------|----------|--|---|-------|--------------|--------|
|             |          | Accounts                                   |   |       | Consumption  |        |
| \$14,190.01 | 10/15/20 | 8  | 8 | 8     | 191,068      | 293.80 |

| Previous Balance  | \$14,122.60  |
|-------------------|--------------|
| Total Payments    | -\$14,122.60 |
| Total Charges     | \$13,915.63  |
| Total Taxes       | \$274.38     |
| Other Adjustments | \$0.00       |
| Total Due Amount  |              |

If you believe this bill includes unauthorized charges, please contact Hudson Energy to dispute such charges and, if you are not satisfied with our review, you may file a complaint with the Public Utility Commission of Texas, P.O. Box 13326, Austin, TX 78711-3326, (512) 936-7120 or toll-free in Texas at (888) 782-8477. Hearing and speech impaired individuals with text telephones (TTY) may contact the Commission at (512) 936-7136.

Acct #: 100323999

....Please return this portion with your payment ....



P.O. Box 142109 Irving, TX 75014
\*PLEASE DO NOT MAIL CHECK TO THIS ADDRESS

Statement #:
\$2009160001-00042

Amount Due: \$14,190.01 Due by: 10/15/20

Amount Enclosed: \$

Make check payable to: Hudson Energy Services, LLC

Please contact us if you would like to donate to the Company's Bill Payment Assistance Program.

Region One ESC 1900 W Schunior St. Edinburg, TX 78541-2233



Page: 2 of 3



Acct #: 100323999 Statement #: S2009160001-00042

Statement Date: 09/16/20

# **Group Statement Details**

| ESI ID                         | Name and Ser                      | vice Address:                 |                              |                               |                        |                          |            |            |                     |             |             |
|--------------------------------|-----------------------------------|-------------------------------|------------------------------|-------------------------------|------------------------|--------------------------|------------|------------|---------------------|-------------|-------------|
| Cust Id                        | Period                            | Usage kWh                     | Prev. Bal                    | Pay                           | Adjs                   | Energy<br>Chgs           | Passthru   | Other Chgs | Applicable<br>Taxes | Curr Chgs   | Due Amt     |
| 10032789479646460<br>100323989 | Region One E<br>08/07 - 09/08     | SC <b>4305 N Mcc</b><br>3,987 | oll Rd - Mcaller<br>\$402.18 | n<br>-\$402.18                | \$0.00                 | \$157.49                 | \$244.64   | \$0.00     | \$7.48              | \$402.13    | \$409.61    |
| 10032789423949885<br>100323991 | Region One E<br>08/11 - 09/10     | SC 1900 W SCH<br>62,400       |                              | T A - Edinburg<br>-\$4,593.21 | \$0.00                 | \$2,464.80               | \$2,044.81 | \$0.00     | \$89.97             | \$4,509.61  | \$4,599.58  |
| 10032789426522130<br>100323993 | Region One E<br>08/11 - 09/10     | SC 1900 W Sch<br>104          | unior St - Edin<br>\$12.97   | burg<br>-\$12.97              | \$0.00                 | \$4.11                   | \$9.15     | \$0.00     | \$0.24              | \$13.26     | \$13.50     |
| 10032789432505962<br>100323995 | Region One E<br>08/11 - 09/10     | SC 1900 W SCH<br>8,370        | ST OD<br>\$938.76            |                               | IIT FL - Edi<br>\$0.00 | <b>nburg</b><br>\$330.62 | \$633.08   | \$0.00     | \$16.99             | \$963.70    | \$980.69    |
| 10032789432505964<br>100323997 | Region One E<br>08/11 - 09/10     | SC 1900 W Sch<br>367          | unior St - Edin<br>\$36.15   | <b>burg</b><br>-\$36.15       | \$0.00                 | \$14.50                  | \$22.84    | \$0.00     | \$0.64              | \$37.34     | \$37.98     |
| 10032789464821252<br>100323999 | Region One E<br>08/11 - 09/10     | SC 1900 W Sch<br>103,680      |                              | <b>burg</b><br>-\$6,202.63    | \$0.00                 | \$4,095.36               | \$2,896.76 | \$0.00     | \$140.44            | \$6,992.12  | \$7,132.56  |
| 10032789480191800<br>100324001 | Region One E<br>07/27 - 08/25     | SC 4818 Thoma<br>6,240        |                              | -\$1,508.01                   | \$0.00                 | \$246.48                 | \$270.31   | \$0.00     | \$9.75              | \$516.79    | \$526.54    |
| 10032789498756810<br>100324003 | <b>Region One E</b> 08/11 - 09/10 | SC 1900 W Sch<br>5,920        | unior St - Edin<br>\$428.69  | <b>burg</b><br>-\$428.69      | \$0.00                 | \$233.84                 | \$246.84   | \$0.00     | \$8.87              | \$480.68    | \$489.55    |
| Total Bills - 8                |                                   | 191,068                       | \$14,122.60                  | -\$14,122.60                  | \$0.00                 | \$7,547.20               | \$6,368.43 | \$0.00     | \$274.38            | \$13,915.63 | \$14,190.01 |



Acct #: 100323999 Statement #: S2009160001-00042

Statement Date: 09/16/20

# List of Unbilled Accounts

Page: 3 of 3





Hudson Energy Services, LLC P.O. Box 142109 Irving, TX 75014 PUC License #: 10092

Questions or Comments

www.HudsonEnergy.net

# 866-483-7664

Mon - Fri: 9:00 am - 5:30 pm Central

**Emergencies and Power Outages** Call AEP Texas directly at 1-866-223-8508

The amount billed may include price changes allowed by law or regulatory action.

Acct #: 100323989 Invoice #: 2009021895 Invoice Date: 09/16/20

Region One ESC Mark Wallace 5251 Westheimer Rd, Ste 1000 Houston, TX 77056

Service at ESI ID #: #10032789479646460 4305 N Mccoll Rd Mcallen.TX 78504-2446

0.03950

\$157.49

☑ customercare@hudsonenergy.net

Invoice Date: 09/16/20 Invoice Period - 08/07/20 thru 09/08/20

| Previous Balance | Previous Balance New Charges |           | Due Amount | Due Date |
|------------------|------------------------------|-----------|------------|----------|
| \$402.18         | \$409.61                     | -\$402.18 | \$409.61   | 10/15/20 |
|                  |                              |           |            |          |

| Meter               | Туре | ∰ Dates       | Current    | Previous   | Mult | Usage kWh | Demand | Power Factor |
|---------------------|------|---------------|------------|------------|------|-----------|--------|--------------|
|                     |      |               | meter read | meter read |      |           |        |              |
| 114900402           | ACT  | 08/07 - 09/08 | 791899     | 787912     | 1    | 3,987.00  | 21.90  | 0            |
| Previous Balance    |      |               |            |            |      |           |        |              |
| Payment on 08/31/20 |      |               |            |            |      |           |        |              |

Rate Current Charges Qty Amount **Electric Service** Electric Energy Charges..... 3,987.00 0.03950 \$157.49 \$244.64 TDU Delivery Charges..... Applicable Taxes

Gross Receipts Reimb..... \$6.90 \$0.58 PUC Assessment..... Total Current Charges..... \$409.61

\$409.61 **Agreement Details** Usage kWh Amount Avg Supply Rate

3,987.00

The Average price you paid for electric service is10.1¢ per kWh. Contract valid through 05/09/2021.

08/08/20 - 09/08/20 Fixed Rate

Total Amount Due.....

If you believe this bill includes unauthorized charges, please contact Hudson Energy to dispute such charges and, if you are not satisfied with our review, you may file a complaint with the Public Utility Commission of Texas, P.O. Box 13326, Austin, TX 78711-3326, (512) 936-7120 or toll-free in Texas at (888) 782-8477. Hearing and speech impaired individuals with text telephones (TTY) may contact the Commission at (512) 936-7136.

Usage history (KWH) 6,120 4.080

....Please return this portion with your payment ....



P.O. Box 142109 Irving, TX 75014 \*PLEASE DO NOT MAIL CHECK TO THIS ADDRESS Acct #: 100323989 Invoice Date: 09/16/20 Invoice #: 2009021895 Amount Due: \$409.61 Due by: 10/15/20 Amount Enclosed : \$ Make check payable to: Hudson Energy Services, LLC MAIL CHECK TO THE ADDRESS BELOW

Please contact us if you would like to donate to the Company's Bill Payment Assistance Program.

Region One ESC Mark Wallace 5251 Westheimer Rd, Ste 1000 Houston, TX 77056





Hudson Energy Services, LLC P.O. Box 142109 Irving, TX 75014 PUC License #: 10092

Questions or Comments

www.HudsonEnergy.net

#### 866-483-7664

Mon - Fri: 9:00 am - 5:30 pm Central

**Emergencies and Power Outages** Call AEP Texas directly at 1-866-223-8508

The amount billed may include price changes allowed by law or regulatory action.

Acct #: 100323991 Invoice #: 2009021896 Invoice Date: 09/16/20

Region One ESC Mark Wallace 5251 Westheimer Rd, Ste 1000 Houston, TX 77056

Service at ESI ID #: #10032789423949885 1900 W SCHUNIOR ST UNIT A Edinburg, TX 78541-2233 ☑ customercare@hudsonenergy.net

Invoice Date: 09/16/20 Invoice Period - 08/11/20 thru 09/10/20

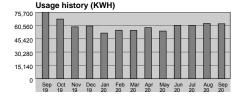
| Previous Balance | New Charges | Payments/Adj. | Due Amount | Due Date |
|------------------|-------------|---------------|------------|----------|
| \$4,593.21       | \$4,599.58  | -\$4,593.21   | \$4,599.58 | 10/15/20 |
|                  |             |               |            |          |

| 48 Motor         | Туре    | ∰ Dates       | Current | Previous   | Mult   | Usage kWh  | Demand | Power Factor   |
|------------------|---------|---------------|---------|------------|--------|------------|--------|----------------|
| Meter            | Турс    | ⊞ Dates       |         | meter read | wat    | Usage KWII | Demand | i owei i actor |
| 575045051        | ACT     | 08/11 - 09/10 |         | 7348       | 192    | 62,400.00  | 208.10 | 0              |
| Previous Balar   | nce     |               |         |            |        |            |        | \$4,593.21     |
| Payments and     |         |               |         |            |        |            |        |                |
| Payment on       | 08/31   | /20           |         |            |        |            |        | -\$4,593.21    |
| Total Payment    |         |               |         |            |        |            |        | -\$4,593.21    |
| Current Charg    |         |               |         |            | (      | Qty        | Rate   | Amount         |
| Electric Service | ce      |               |         |            |        | -          |        |                |
| Electric End     | ergy Cl | harges        |         |            | 62,400 | .00 0.0    | 3950   | \$2,464.80     |
| TDU Delive       |         |               |         |            |        |            |        | \$2,044.81     |
| Applicable Tax   | es      |               |         |            |        |            |        |                |
| Gross Rece       | eipts R | eimb          |         |            |        |            |        | \$83.04        |
| PUC Asses        | sment   |               |         |            |        |            |        | \$6.93         |
| Total Current    | Charg   | ges           |         |            |        |            |        | \$4,599.58     |
| Total Amo        |         | -             |         |            |        |            | \$     | 4,599.58       |

|                                |           |                 | . ,        |
|--------------------------------|-----------|-----------------|------------|
| Agreement Details              | Usage kWh | Avg Supply Rate | Amount     |
| 08/12/20 - 09/10/20 Fixed Rate | 62,400.00 | 0.03950         | \$2,464.80 |

The Average price you paid for electric service is7.2¢ per kWh. Contract valid through 05/13/2021.

If you believe this bill includes unauthorized charges, please contact Hudson Energy to dispute such charges and, if you are not satisfied with our review, you may file a complaint with the Public Utility Commission of Texas, P.O. Box 13326, Austin, TX 78711-3326, (512) 936-7120 or toll-free in Texas at (888) 782-8477. Hearing and speech impaired individuals with text telephones (TTY) may contact the Commission at (512) 936-7136.



....Please return this portion with your payment ....



P.O. Box 142109 Irving, TX 75014 \*PLEASE DO NOT MAIL CHECK TO THIS ADDRESS Acct #: 100323991 Invoice Date: 09/16/20 Invoice #: 2009021896 Amount Due: \$4,599.58 Due by: 10/15/20 Amount Enclosed : \$ Make check payable to: Hudson Energy Services, LLC MAIL CHECK TO THE ADDRESS BELOW

Please contact us if you would like to donate to the Company's Bill Payment Assistance Program.

Region One ESC Mark Wallace 5251 Westheimer Rd, Ste 1000 Houston, TX 77056





Hudson Energy Services, LLC P.O. Box 142109 Irving, TX 75014 PUC License #: 10092

Questions or Comments

www.HudsonEnergy.net

#### 866-483-7664

Mon - Fri: 9:00 am - 5:30 pm Central

**Emergencies and Power Outages** Call AEP Texas directly at 1-866-223-8508

The amount billed may include price changes allowed by law or regulatory action.

Acct #: 100323993 Invoice #: 2009021897 Invoice Date: 09/16/20

Region One ESC Mark Wallace 5251 Westheimer Rd, Ste 1000 Houston, TX 77056

Service at ESI ID #: #10032789426522130 1900 W Schunior St Edinburg, TX 78541-2233

☑ customercare@hudsonenergy.net

Invoice Date: 09/16/20 Invoice Period - 08/11/20 thru 09/10/20

| Previous Balance New Charges |         | Payments/Adj. | Due Amount | Due Date |
|------------------------------|---------|---------------|------------|----------|
| \$12.97                      | \$13.50 | -\$12.97      | \$13.50    | 10/15/20 |

| <b>₽</b> Meter        | Туре   | ∰ Dates       | Current    | Previous   | Mult | Usage kWh | Demand | Power Factor |
|-----------------------|--------|---------------|------------|------------|------|-----------|--------|--------------|
|                       |        |               | meter read | meter read |      |           |        |              |
| UNMETERED             |        | 08/11 - 09/10 | 0          | 0          | 0    | 104.00    |        |              |
| Previous Balanc       | e      |               |            |            |      |           |        | \$12.97      |
| Payments and          | Adjus  | stments       |            |            |      |           |        |              |
| Payment on            | 08/31  | /20           |            |            |      |           |        | -\$12.97     |
| Total Payments        |        |               |            |            |      |           |        | -\$12.97     |
| <b>Current Charge</b> | es     |               |            |            | (    | Qty       | Rate   | Amount       |
| Electric Service      | Э      |               |            |            |      |           |        |              |
| Electric Ene          | rgy Cl | narges        |            |            | 104  | .00 0.0   | 3952   | \$4.11       |
| TDU Deliver           | y Cha  | ırges         |            |            |      |           |        | \$9.15       |
| Applicable Taxe       | S      |               |            |            |      |           |        |              |
| Gross Recei           | pts R  | eimb          |            |            |      |           |        | \$0.22       |
| PUC Assess            | ment   |               |            |            |      |           |        | \$0.02       |
| Total Current         | Char   | ges           |            |            |      |           |        | \$13.50      |
| <b>Total Amo</b>      | unt    | Due           |            |            |      |           |        | \$13.50      |

| Agreement Details              | Usage kWh | Avg Supply Rate | Amount |
|--------------------------------|-----------|-----------------|--------|
| 08/12/20 - 09/10/20 Fixed Rate | 104.00    | 0.03952         | \$4.11 |

The Average price you paid for electric service is12.8¢ per kWh. Contract valid through 05/13/2021.

If you believe this bill includes unauthorized charges, please contact Hudson Energy to dispute such charges and, if you are not satisfied with our review, you may file a complaint with the Public Utility Commission of Texas, P.O. Box 13326, Austin, TX 78711-3326, (512) 936-7120 or toll-free in Texas at (888) 782-8477. Hearing and speech impaired individuals with text telephones (TTY) may contact the Commission at (512) 936-7136.

Usage history (KWH) 200 150 100

....Please return this portion with your payment ....



P.O. Box 142109 Irving, TX 75014 \*PLEASE DO NOT MAIL CHECK TO THIS ADDRESS Acct #: 100323993 Invoice Date: 09/16/20 Invoice #: 2009021897 Amount Due: \$13.50 Due by: 10/15/20 Amount Enclosed : \$ Make check payable to: Hudson Energy Services, LLC MAIL CHECK TO THE ADDRESS BELOW

Please contact us if you would like to donate to the Company's Bill Payment Assistance Program.

Region One ESC Mark Wallace 5251 Westheimer Rd, Ste 1000 Houston, TX 77056



\$980.69

\$980.69



Hudson Energy Services, LLC P.O. Box 142109 Irving, TX 75014 PUC License #: 10092

Questions or Comments

www.HudsonEnergy.net

# 866-483-7664

Mon - Fri: 9:00 am - 5:30 pm Central

**Emergencies and Power Outages** Call AEP Texas directly at 1-866-223-8508

The amount billed may include price changes allowed by law or regulatory action.

Acct #: 100323995 Invoice #: 2009021898 Invoice Date: 09/16/20

Region One ESC Mark Wallace 5251 Westheimer Rd, Ste 1000 Houston, TX 77056

Service at ESI ID #: #10032789432505962 1900 W SCHUNIOR ST ODLT 400HPS UNIT FL Edinburg, TX 78541-2233

☑ customercare@hudsonenergy.net

Invoice Date: 09/16/20 Invoice Period - 08/11/20 thru 09/10/20

| Previous Balance | New Charges | Payments/Adj. | Due Amount | Due Date |
|------------------|-------------|---------------|------------|----------|
| \$938.76         | \$980.69    | -\$938.76     | \$980.69   | 10/15/20 |
|                  |             |               |            |          |

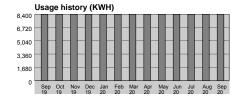
| Meter                   | Туре  |               | Current<br>meter read | Previous meter read | Mult   | Usage kWh | Demand | Power Factor |
|-------------------------|-------|---------------|-----------------------|---------------------|--------|-----------|--------|--------------|
| UNMETERED               |       | 08/11 - 09/10 | 0                     | 0                   | 0      | 8,370.00  |        |              |
| Previous Balance        |       |               |                       |                     |        |           |        | \$938.76     |
| Payments and A          | ۱djus | stments       |                       |                     |        |           |        |              |
| Payment on 0            | 8/31  | /20           |                       |                     |        |           |        | -\$938.76    |
| Total Payments/         | Adjus | stments       |                       |                     |        |           |        | -\$938.76    |
| Current Charges         | s     |               |                       |                     | (      | Qty       | Rate   | Amount       |
| <b>Electric Service</b> |       |               |                       |                     |        |           |        |              |
| Electric Energ          | gy Cl | harges        |                       |                     | 8,370. | 0.0       | 3950   | \$330.62     |
| TDU Delivery            | Cha   | arges         |                       |                     |        |           |        | \$633.08     |
| Applicable Taxes        |       |               |                       |                     |        |           |        |              |
| Gross Receip            | ts R  | eimb          |                       |                     |        |           |        | \$15.68      |
| PUC Assessr             |       |               |                       |                     |        |           |        | \$1.31       |

Total Current Charges..... Total Amount Due.....

| reement Details              | Usage kWh | Avg Supply Rate | Amount   |
|------------------------------|-----------|-----------------|----------|
| /12/20 - 09/10/20 Fixed Rate | 8,370.00  | 0.03950         | \$330.62 |

The Average price you paid for electric service is11.5¢ per kWh. Contract valid through 05/13/2021.

If you believe this bill includes unauthorized charges, please contact Hudson Energy to dispute such charges and, if you are not satisfied with our review, you may file a complaint with the Public Utility Commission of Texas, P.O. Box 13326, Austin, TX 78711-3326, (512) 936-7120 or toll-free in Texas at (888) 782-8477. Hearing and speech impaired individuals with text telephones (TTY) may contact the Commission at (512) 936-7136.



....Please return this portion with your payment ....



P.O. Box 142109 Irving, TX 75014 \*PLEASE DO NOT MAIL CHECK TO THIS ADDRESS

Agı 08/1

> Acct #: 100323995 Invoice Date: 09/16/20 Invoice #: 2009021898 Amount Due: \$980.69 Due by: 10/15/20 Amount Enclosed : \$ Make check payable to: Hudson Energy Services, LLC MAIL CHECK TO THE ADDRESS BELOW

Please contact us if you would like to donate to the Company's Bill Payment Assistance Program.

Region One ESC Mark Wallace 5251 Westheimer Rd, Ste 1000 Houston, TX 77056





Hudson Energy Services, LLC P.O. Box 142109 Irving, TX 75014 PUC License #: 10092

Questions or Comments

# 866-483-7664

Mon - Fri: 9:00 am - 5:30 pm Central

Emergencies and Power Outages Call AEP Texas directly at 1-866-223-8508

The amount billed may include price changes allowed by law or regulatory action.

Acct #: 100323997 Invoice #: 2009021899 Invoice Date: 09/16/20

Region One ESC Mark Wallace 5251 Westheimer Rd, Ste 1000 Houston, TX 77056 Service at ESI ID #: **\***10032789432505964 1900 W Schunior St Edinburg,TX 78541-2233

□ customercare@hudsonenergy.net

Invoice Date: 09/16/20 Invoice Period - 08/11/20 thru 09/10/20

| Previous Balance | New Charges | Payments/Adj. | Due Amount | Due Date |
|------------------|-------------|---------------|------------|----------|
| \$36.15          | \$37.98     | -\$36.15      | \$37.98    | 10/15/20 |

| <b>₽</b> Meter          | Туре  | ∰ Dates       | Current | Previous   | Mult     | Usage kWh   | Demand | Power Factor   |
|-------------------------|-------|---------------|---------|------------|----------|-------------|--------|----------------|
| Meter                   | Турс  | ⊞ Dales       |         | meter read | Wat      | Osage KVVII | Demand | I OWEI I actor |
| UNMETERED               |       | 08/11 - 09/10 | 0       | 0          | 0        | 367.00      |        |                |
| Previous Balanc         | e     |               |         |            |          |             |        | \$36.15        |
| Payments and            | Adjus | stments       |         |            |          |             |        |                |
| Payment on (            | 08/31 | /20           |         |            |          |             |        | -\$36.15       |
| Total Payments/         |       |               |         |            |          |             |        | -\$36.15       |
| <b>Current Charge</b>   |       |               |         |            | (        | Qty         | Rate   | Amoun          |
| <b>Electric Service</b> | •     |               |         |            |          |             |        |                |
| Electric Ener           | gy Cl | harges        |         |            | 367      | .00 0.0     | 3951   | \$14.50        |
| TDU Delivery            | y Cha | irges         |         |            |          |             |        | \$22.84        |
| Applicable Taxes        | S     |               |         |            |          |             |        |                |
| Gross Recei             | pts R | eimb          |         |            |          |             |        | \$0.59         |
| PUC Assess              | ment  |               |         |            |          |             |        | \$0.05         |
| Total Current (         | Char  | ges           |         |            |          |             |        | \$37.98        |
| <b>Total Amo</b>        |       | -             |         |            |          |             |        | \$37.98        |
| Agreement Detail        | s     |               |         | U          | sage kWh | Avg Supply  | / Rate | Amoun          |

| Agreement Details              | Usage kWh | Avg Supply Rate | Amount  |
|--------------------------------|-----------|-----------------|---------|
| 08/12/20 - 09/10/20 Fixed Rate | 367.00    | 0.03951         | \$14.50 |

The Average price you paid for electric service is10.2¢ per kWh. Contract valid through 05/13/2021.

If you believe this bill includes unauthorized charges, please contact Hudson Energy to dispute such charges and, if you are not satisfied with our review, you may file a complaint with the Public Utility Commission of Texas, P.O. Box 13326, Austin, TX 78711-3326, (512) 936-7120 or toll-free in Texas at (888) 782-8477. Hearing and speech impaired individuals with text telephones (TTY) may contact the Commission at (512) 936-7136.

Usage history (KWH)

500

400

200

100

Sep Oct Nov Dec Jan Feb Mar Apr May Jun Jul Aug Sep 19 19 19 19 20 20 20 20 20 20 20 20 20 20 20 20 20

....Please return this portion with your payment ....



P.O. Box 142109 Irving, TX 75014
\*PLEASE DO NOT MAIL CHECK TO THIS ADDRESS

Acct #: 100323997

Invoice Date: 09/16/20 Invoice #: 2009021899

Amount Due: \$37.98 Due by: 10/15/20

Amount Enclosed: \$

Make check payable to: Hudson Energy Services, LLC

MAIL CHECK TO THE ADDRESS BELOW

Please contact us if you would like to donate to the Company's Bill Payment Assistance Program.

Region One ESC Mark Wallace 5251 Westheimer Rd, Ste 1000 Houston, TX 77056



**Questions or Comments** 

# 866-483-7664

Mon - Fri: 9:00 am - 5:30 pm Central

Emergencies and Power Outages Call AEP Texas directly at 1-866-223-8508

The amount billed may include price changes allowed by law or regulatory action.

Acct #: 100323999 Invoice #: 2009021900 Invoice Date: 09/16/20

Region One ESC 1900 W Schunior St. Edinburg, TX 78541-2233 Service at ESI ID #: #10032789464821252 1900 W Schunior St Edinburg,TX 78541-2233

☑ pespinoza@esc1.net

Page: 9 of 11

Page: 1 of 1

Invoice Date: 09/16/20 Invoice Period - 08/11/20 thru 09/10/20

| Previous Balance | Previous Balance New Charges |             | Due Amount | Due Date |
|------------------|------------------------------|-------------|------------|----------|
| \$6,202.63       | \$7,132.56                   | -\$6,202.63 | \$7,132.56 | 10/15/20 |

| Meter                | Туре  |               | Current<br>meter read | Previous meter read | Mult     | Usage kWh  | Demand | Power Factor |
|----------------------|-------|---------------|-----------------------|---------------------|----------|------------|--------|--------------|
| 575213151            | ACT   | 08/11 - 09/10 | 2835                  | 2691                | 720      | 103,680.00 | 293.80 | 0            |
| Previous Balanc      | e     |               |                       |                     |          |            |        | \$6,202.63   |
| Payments and         |       |               |                       |                     |          |            |        | <b>,</b> -,  |
| Payment on (         | 08/31 | /20           |                       |                     |          |            |        | -\$6,202.63  |
| Total Payments/      |       |               |                       |                     |          |            |        | -\$6,202.63  |
| Current Charge       | s     |               |                       |                     | (        | Qty        | Rate   | Amount       |
| Electric Service     | •     |               |                       |                     |          |            |        |              |
| Electric Ener        | gy Cl | narges        |                       |                     | 103,680. | 0.0        | 03950  | \$4,095.36   |
| TDU Deliver          | y Cha | irges         |                       |                     |          |            |        | \$2,896.76   |
| Applicable Taxes     | S     |               |                       |                     |          |            |        |              |
| Gross Receipts Reimb |       |               |                       |                     |          |            |        | \$129.62     |
| PUC Assess           | ment  |               |                       |                     |          |            |        | \$10.82      |
| Total Current (      | Char  | ges           |                       |                     |          |            |        | \$7,132.56   |
| <b>Total Amo</b>     | unt   | Due           |                       |                     |          |            | 9      | 57.132.56    |

| Agreement Details              | Usage kWh  | Avg Supply Rate | Amount     |
|--------------------------------|------------|-----------------|------------|
| 08/12/20 - 09/10/20 Fixed Rate | 103,680.00 | 0.03950         | \$4,095.36 |

The Average price you paid for electric service is 6.7¢ per kWh. Contract valid through 05/13/2021.

If you believe this bill includes unauthorized charges, please contact Hudson Energy to dispute such charges and, if you are not satisfied with our review, you may file a complaint with the Public Utility Commission of Texas, P.O. Box 13326, Austin, TX 78711-3326, (512) 936-7120 or toll-free in Texas at (888) 782-8477. Hearing and speech impaired individuals with text telephones (TTY) may contact the Commission at (512) 936-7136.

Usage history (KWH)

82,960

62,220

41,480

20,740

Sep. Oct. Nov Dec Jan Feb Mar Apr May Jun Jul Aug Sep
19 19 19 19 20 20 20 20 20 20 20 20 20 20

....Please return this portion with your payment ....



P.O. Box 142109 Irving, TX 75014
\*PLEASE DO NOT MAIL CHECK TO THIS ADDRESS

Please contact us if you would like to donate to the Company's Bill Payment Assistance Program.

Region One ESC 1900 W Schunior St. Edinburg, TX 78541-2233



Questions or Comments

#### 866-483-7664

Mon - Fri: 9:00 am - 5:30 pm Central

Emergencies and Power Outages Call AEP Texas directly at 1-866-223-8508

The amount billed may include price changes allowed by law or regulatory action.

6,800
5,440
4,080
2,720
1,360
0
Aug Sep Oct Nov Jun Jul Aug
19 19 19 19 20 20 20

Usage history (KWH)

Acct #: 100324001 Invoice #: 2009021901 Invoice Date: 09/16/20

Region One ESC Mark Wallace 5251 Westheimer Rd, Ste 1000 Houston, TX 77056 Service at ESI ID #: #10032789480191800 4818 Thomas Ave Laredo,TX 78041-3836

□ customercare@hudsonenergy.net

Page: 10 of 11

Page: 1 of 1

Invoice Date: 09/16/20 Invoice Period - 07/27/20 thru 08/25/20

| Previous Balance | New Charges       | Payments/Auj. | Due Amount       | Due Date     |
|------------------|-------------------|---------------|------------------|--------------|
| \$1,508.01       | \$526.54          | -\$1,508.01   | \$526.54         | 10/15/20     |
|                  |                   |               |                  |              |
| MAN Meter TVD    | e 🛗 Dates Current | Previous Mult | Usage kWh Demand | Power Factor |

| Meter                      | Туре |               | Current    | Previous   | Mult | Usage kWh | Demand | Power Factor |
|----------------------------|------|---------------|------------|------------|------|-----------|--------|--------------|
|                            |      |               | meter read | meter read |      |           |        |              |
| 588015803                  | ACT  | 07/27 - 08/25 | 80         | 54         | 240  | 6,240.00  | 25.20  | 0            |
| Previous Balance\$1,508.01 |      |               |            |            |      |           |        |              |

**Payments and Adjustments** Payment on 08/31/20..... -\$1,508.01 Total Payments/Adjustments..... -\$1,508.01 **Current Charges** Rate Qty Amount **Electric Service** Electric Energy Charges..... 6,240.00 0.03950 \$246.48 TDU Delivery Charges..... \$270.31 Applicable Taxes Gross Receipts Reimb..... \$9.00 PUC Assessment..... \$0.75

| Agreement Details              | Usage kWh | Avg Supply Rate | Amount   |
|--------------------------------|-----------|-----------------|----------|
| 07/28/20 - 08/25/20 Fixed Rate | 6,240.00  | 0.03950         | \$246.48 |

The Average price you paid for electric service is 8.3¢ per kWh. Contract valid through 05/30/2021.

If you believe this bill includes unauthorized charges, please contact Hudson Energy to dispute such charges and, if you are not satisfied with our review, you may file a complaint with the Public Utility Commission of Texas, P.O. Box 13326, Austin, TX 78711-3326, (512) 936-7120 or toll-free in Texas at (888) 782-8477. Hearing and speech impaired individuals with text telephones (TTY) may contact the Commission at (512) 936-7136.

....Please return this portion with your payment ....



P.O. Box 142109 Irving, TX 75014
\*PLEASE DO NOT MAIL CHECK TO THIS ADDRESS

Acct #: 100324001
Invoice Date: 09/16/20 Invoice #: 2009021901
Amount Due: \$526.54 Due by: 10/15/20

Amount Enclosed: \$

Make check payable to: Hudson Energy Services, LLC

MAIL CHECK TO THE ADDRESS BELOW

Please contact us if you would like to donate to the Company's Bill Payment Assistance Program.

Region One ESC Mark Wallace 5251 Westheimer Rd, Ste 1000 Houston, TX 77056



Questions or Comments

www.HudsonEnergy.net

#### 866-483-7664

Mon - Fri: 9:00 am - 5:30 pm Central

**Emergencies and Power Outages** Call AEP Texas directly at 1-866-223-8508

The amount billed may include price changes allowed by law or regulatory action.

Acct #: 100324003 Invoice #: 2009021902 Invoice Date: 09/16/20

Region One ESC Mark Wallace 5251 Westheimer Rd, Ste 1000 Houston, TX 77056

Previous Balance

Service at ESI ID #: #10032789498756810 1900 W Schunior St Edinburg, TX 78541-2233

**Due Amount** 

☑ customercare@hudsonenergy.net

Page: 11 of 11

Page: 1 of 1

Invoice Date: 09/16/20 Invoice Period - 08/11/20 thru 09/10/20 New Charges

| \$428.69 |      | \$489.55 |         | -\$428.69 |      | \$489.55  |        | 10/15/20     |
|----------|------|----------|---------|-----------|------|-----------|--------|--------------|
|          |      |          |         |           |      |           |        |              |
| Meter    | Type | ∰ Dates  | Current | Previous  | Mult | Usage kWh | Demand | Power Factor |

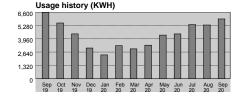
Payments/Adj.

| Meter                      | ı ype |               | Current    | Previous   | Mult   | Usage kvvn | Demand | Power Factor |
|----------------------------|-------|---------------|------------|------------|--------|------------|--------|--------------|
|                            |       |               | meter read | meter read |        |            |        |              |
| 581206255                  | ACT   | 08/11 - 09/10 | 2619       | 2471       | 40     | 5,920.00   | 20.20  | 0            |
| Previous Balance           | e     |               |            |            |        |            |        | \$428.69     |
| Payments and Adjustments   |       |               |            |            |        |            |        |              |
| Payment on 08/31/20        |       |               |            |            |        |            |        | -\$428.69    |
| Total Payments/Adjustments |       |               |            |            |        |            |        | -\$428.69    |
| Current Charges            | S     |               |            |            | (      | Qty        | Rate   | Amount       |
| Electric Service           |       |               |            |            |        |            |        |              |
| Electric Energ             |       |               |            |            | 5,920. | 0.0        | 3950   | \$233.84     |
| TDU Delivery               | Cha   | irges         |            |            |        |            |        | \$246.84     |
| Applicable Taxes           |       |               |            |            |        |            |        |              |
| Gross Receip               | ots R | eimb          |            |            |        |            |        | \$8.19       |
| PUC Assessi                | ment. |               |            |            |        |            |        | \$0.68       |
| Total Current C            | Charg | ges           |            |            |        |            |        | \$489.55     |
| Total Amount Due           |       |               |            |            |        |            |        | \$489.55     |

| Agreement Details              | Usage kWh | Avg Supply Rate | Amount   |
|--------------------------------|-----------|-----------------|----------|
| 08/12/20 - 09/10/20 Fixed Rate | 5,920.00  | 0.03950         | \$233.84 |

The Average price you paid for electric service is 8.1¢ per kWh. Contract valid through 05/13/2021.

If you believe this bill includes unauthorized charges, please contact Hudson Energy to dispute such charges and, if you are not satisfied with our review, you may file a complaint with the Public Utility Commission of Texas, P.O. Box 13326, Austin, TX 78711-3326, (512) 936-7120 or toll-free in Texas at (888) 782-8477. Hearing and speech impaired individuals with text telephones (TTY) may contact the Commission at (512) 936-7136.



....Please return this portion with your payment ....



P.O. Box 142109 Irving, TX 75014 \*PLEASE DO NOT MAIL CHECK TO THIS ADDRESS Acct #: 100324003 Invoice Date: 09/16/20 Invoice #: 2009021902 Amount Due: \$489.55 Due by: 10/15/20 Amount Enclosed : \$ Make check payable to: Hudson Energy Services, LLC MAIL CHECK TO THE ADDRESS BELOW

Please contact us if you would like to donate to the Company's Bill Payment Assistance Program.

Region One ESC Mark Wallace 5251 Westheimer Rd, Ste 1000 Houston, TX 77056