ParentConnect Guide

You can access your student's school information using the ParentPortal in MiStar referred to as **ParentConnect**. This service requires a login PIN and password. A link for the ParentConnect login page can be found on your child's school's website or by using the following web address and **clicking on ParentPortal**:

https://sisweb.resa.net/MISTAR/Brighton/



If you do not have login information for ParentConnect, please click on this link to request your login information.

Once you have your ParentConnect PIN and password, you will now have access to the following features of ParentConnect:

My Account – Parents can use this link to update their e-mail address or to change their password.

E-mail Notifications – Choose to receive e-mail notifications regarding your student's classroom assignments, student attendance, and/or cafeteria balance/activity.

(Sample ParentConnect screen after logging in.)

	IISTAR arentPortal		A96-56 2.50	94 (20) 98		My Account	Signed In: Thursday, September 17, 2015 at 1:13 PM <u>Email Notifications</u> <u>Help</u> <u>About</u> <u>Sign Out</u>
0	Student Name	Grade	School Name	School Year	Birth Date	Advisor	Counselor
	Click on a student to view their information.						
	Harry P	7	Scranton Middle School (T)	2015-2016		unassigned	Messmore, Cynthia
6	A	5	Maltby Intermediate (T)	2015-2016		Held, Laurie	unassigned
ġ	Mary P	3	Eleanor V Hornung Elementary (T)	2015-2016		Yokie, Laura	unassigned
				Close			

ParentConnect Modules

Click on your student's name to access the ParentConnect modules.

Click on the plus sign (+) next to the module to expand the information and click the minus sign(-) next module to close it.

(Sample individual student screen.)



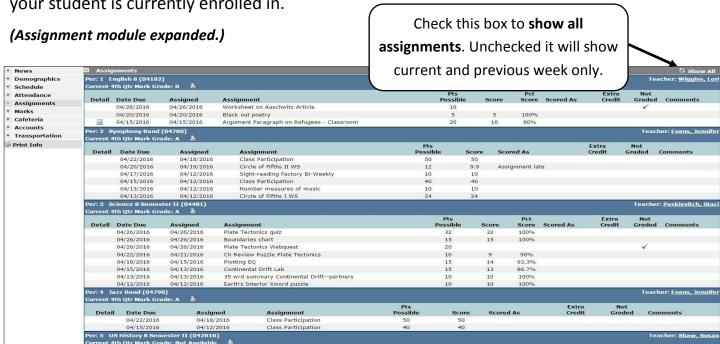
News - Provides a calendar of upcoming events at your child's school

Demographics – Student information including name, address, telephone number, birth date, etc. Please notify your student's school office if any of this information is inaccurate.

Schedule - Lists your student's schedule and teachers.

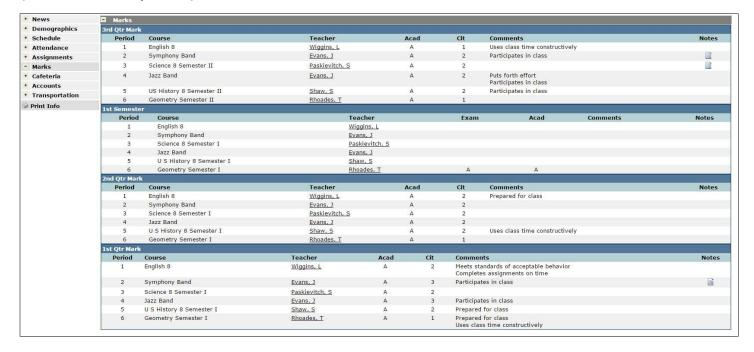
Attendance - Provides a summary of student attendance.

Assignments - Shows assignment scores and the current letter grade earned in each class your student is currently enrolled in.



Marks - Shows the report card grades your student has earned this year by quarter, trimester, and possibly semester.

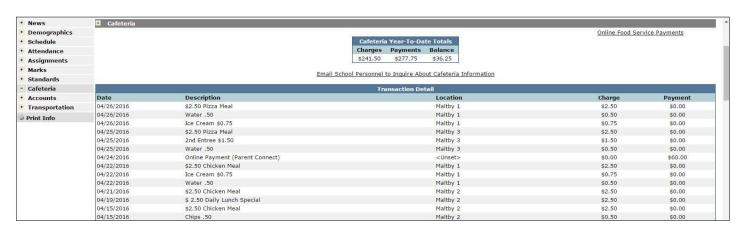
(Marks module expanded)



Standards - (Maltby only) The learning targets that are covered each quarter or trimester.

Cafeteria - Allows parents to view cafeteria charges, payments, and balances for student lunch accounts. Parents also have the ability to make online payments to their student's cafeteria account.

(Cafeteria module expanded)



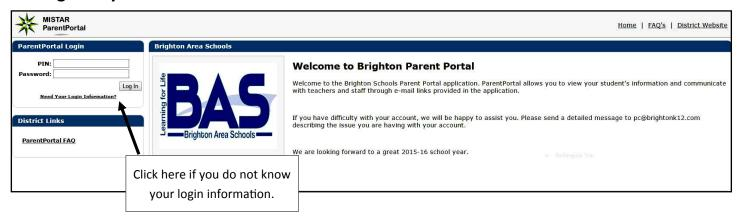
Accounts - Shows the current balance of your student's account

Transportation - Shows your child's transpiration information.

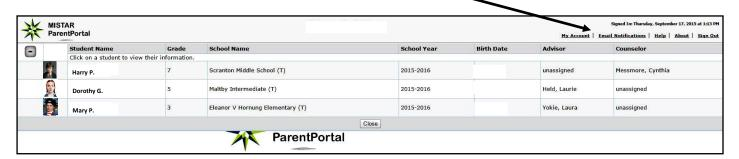
Setting ParentConnect Email Notifications

Follow the steps below to set your ParentConnect account to email you when there are changes in your students school news, attendance, assignments, report card, and/or cafeteria balance.

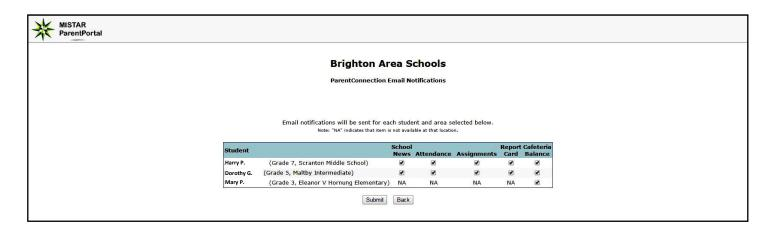
1. Log in to your ParentConnect account.



2. Once you are logged in, click on **Email Notifications**.



3. At the minimum, place a check below "Assignments" and "Report Cards" for your student(s).



4. Click Submit.