run on 05/07/2024





run on 05/07/2024

BCS Title I Parent Survey 2023-2024 (updated)

1 survey(s) 461 response(s) 14 school(s) included

Report	Filters
--------	---------

Tag: N/A School: N/A



run on 05/07/2024

BCS Title I Parent Survey 2023-2024 (updated)

1 survey(s) 461 response(s) 14 school(s) included



BCS Title I Parent Survey 2023-2024 (updated)

1 survey(s) 461 response(s)

A. Instructions

B. Items

Section score: 4.13 Network average: N/A

1. 1. I feel welcome at my child's school.

2. 2. My child's school encourages me to be involved in my child's education.

- 3. 3. I am aware of the school's academic goals and how I can be involved.
- **4.** 4. I participated in the following activities offered this year:

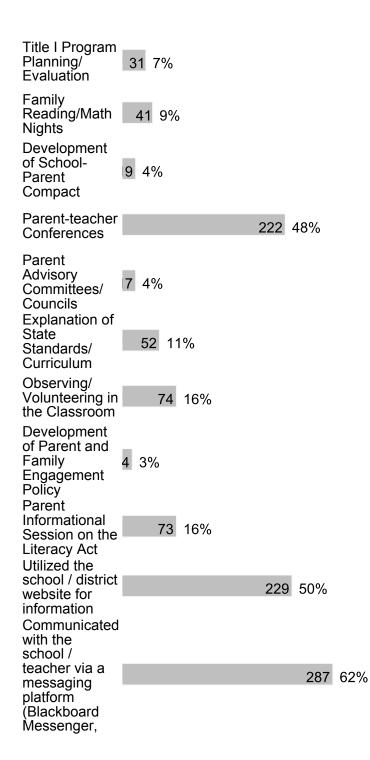
Title I Parent Meeting (held at the beginning of the school

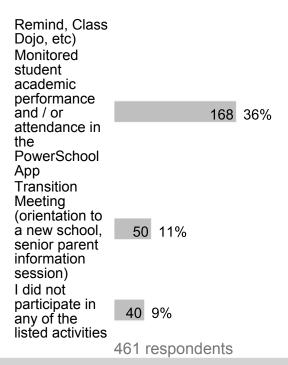
153 33%

Strongly	Agree	Neutral	Disagree	Strongly	NI/
Agree				Disagree	A
5	4	3	2	1	

Number of Responses						
Percentage of Total Responses						
316	93	34	8	10	0	
69% 461 respondents	20%	7%	2%	2%	0%	
288	104	40	16	13	0	
62% 461 respondents	23%	9%	3%	3%	0%	
253	124	45	28	11	0	
55% 461 respondents	27%	10%	6%	2%	0%	

year)

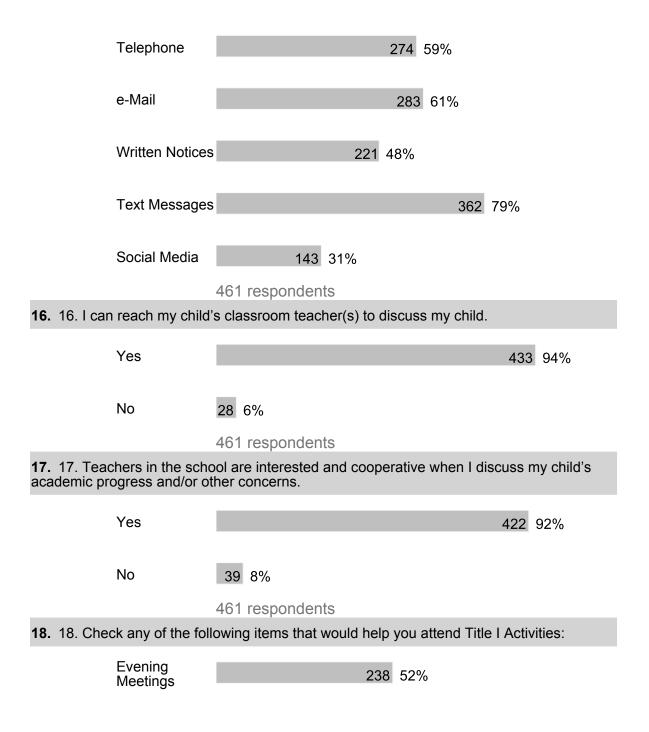


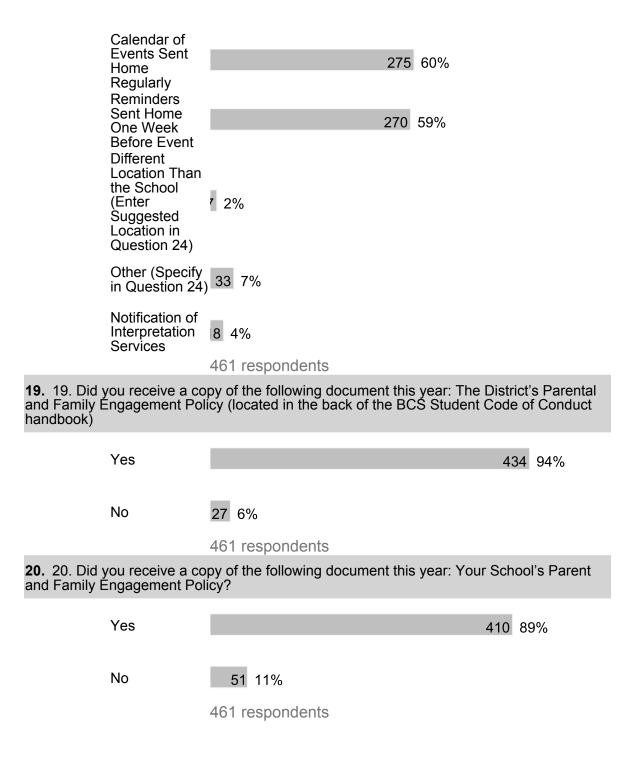


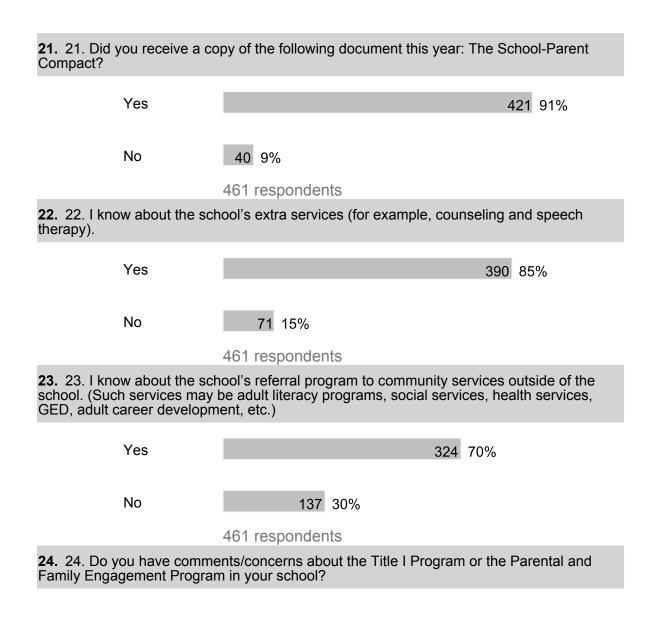
- **5.** 5.Provide suggestions and /or feedback for the activities listed on the previous question (optional):
- **6.** 5. List any additional activities that you would like to see offered (optional):

	201	122	73	40	24	1
7. 6. I am aware of the volunteer work I can do at my child's school.	44%	26%	16%	9%	5%	0%
	461 respondents					
	174	93	95	62	33	4
8. 7. I know how to be involved in school planning/review committees.	38% 461 respondents	20%	21%	13%	7%	1%
9. 8. I know what it means to be a Title I School and what my rights are.	199	133	57	42	24	6

	43% 461 respondents	29%	12%	9%	5%	1%
	203	121	55	48	28	6
	44% 461 respondents	26%	12%	10%	6%	1%
	223	157	40	21	17	3
11. 10. I know what my child should know and be able to do in reading and/or mathematics for the grade he/she is in. (Academic Content Standards)	48% 461 respondents	34%	9%	5%	4%	1%
	259	142	38	12	8	2
12. 11. I understand my child's report cards and test scores.		31%	8%	3%	2%	0%
	196	125	86	28	17	9
13. 12. The Title I School-Parent Compact helps to remind me about things I can do to help my child do better in school.		27%	19%	6%	4%	2%
14. 14. Do you have internet access in your home?						
Yes 438 95%						
No 23 5%						
461 respondents						
15. 15. What is the best way for the school to share information about your child and school activities?						









run on 05/07/2024

BCS Title I Parent Survey 2023-2024 (updated)

1 survey(s) 461 response(s) 14 school(s) included

Appendix

Schools

Blount County Board of Education Cleveland High School Cleveland Elementary School Locust Fork High School Appalachian School Locust Fork Elementary School Blountsville Elementary School Hayden Middle School Southeastern School J.B. Pennington High School Hayden Elementary School Hayden Primary School Hayden High School Susan Moore Elementary School