MINUTES OF THE BOARD OF EDUCATION COFFEYVILLE UNIFIED SCHOOL DISTRICT 445 Pegular Meeting 5:00 p.m.

April 10, 2023

Regular Meeting 5:00 p.m. Board of Education Office

"Building on a culturally diverse community, USD 445 will prepare all students for life-long learning by providing resources for a comprehensive quality education in a safe environment that promotes high academic achievement and responsible citizenship in a global society." – Mission Statement

"Valuing individuals, Celebrating Learning, Improving Life! USD 445 will provide a happy, caring, hopeful environment that will empower children to achieve their greatest potential." – Vision Statement

The Board of Education of Coffeyville USD 445 met Monday, April 10, 2023 at 5.00 p.m. at the Board of Education Office, 615 Ellis, Coffeyville, KS 67337. President, Jason Barnett called the meeting to order at 5:00 p.m.

Roll Call:

Board Members Present	Others Present
Gail Misch	Dr. Craig CorrellSuperintendent
Darrel Harbaugh	Michael SpeerAsst. Sup./Bus. Manager
Karen Rittenhouse	Cindy PriceCommunity Member
Robert Roesky	Matt JordanKGGF Radio
Jason Barnett	Andy TaylorMontgomery County Chronicle
LaKisha Johnson	Martha BoucherCoffeyville Journal
	Ashley HooperCHCSEK
Board Members Absent	
Dr. Jerry Hamm	

Adoption of Agenda:

Motion made by Darrel Harbaugh to adopt the agenda, second by Robert Roesky. Motion carried 6-0.

Adoption of Consent Agenda:

Motion made by Robert Roesky to adopt the consent agenda, second by Gail Misch. Motion carried 6-0.

A. Approval of Minutes of Regular Meeting, March 6, 2022

3. Approval of Bills and Treasurer's Report

B. Approvar	٧.	Dino ana me	aserci s report			
Payroll/Liabilit	\$	593,747.30	Vocational	\$ 1,370.78	Title I-C Mig.	\$ -
General Fund	\$	141,125.05	Indian Ed.	\$ 3,473.11	Title IV	\$ 50.00
LOB	\$	63,823.30	JOM	\$ 375.00	Title VI-B	\$ -
4 Yr old AR	\$	2,006.66	KPERS	\$ -	21st CCLC-CES	\$ 4,824.87
At-Risk	\$	1,291.73	Textbook	\$ -	21st CCLC-ELC	\$ 1,296.01
Bilingual	\$	408.96	Activity	\$ 1,928.00	ECBG Grant	\$ 6,587.39
Virtual	\$	12.24	Bond & Int.	\$ -	PAT MEICHV	\$ 1,015.03
Capital Outlay	\$	17,024.18	Rec. Comm.	\$ 48,805.72	KU Com. Health	\$ 33.06
Driver's Ed.	\$	5.09	Rec. Benefits	\$ 9,868.21	Afterschool	\$ 3.64
Food Service	\$	59,282.03	Gifts/Grant	\$ 2,497.62	ESSER II	\$ 41,104.15
In-Service	\$	2,164.81	FKHS Pool	\$ 1,975.00	ESSER III	\$ -
Parent Ed.	\$	318.70	Title I	\$ 5,162.62		
Special Ed.	\$	316,064.68	Title II-A	\$ 613.52		

- C. Child Nutrition Report
- D. Travel Report
- E. Acceptance of Resignations/Retirement
 - 1. Resignation Amy Magana, ESOL (effective 3/19/23)
 - 2. Resignation Teryl Blagg, Custodian, FKHS (effective 3/06/23)
 - 3. Resignation Johna Gatton, Teacher, CES (end of 2022-2023 school year)
 - 4. Resignation Taasha Viets, CTE Teacher, FKHS (end of 2022-2023 school year)
 - 5. Resignation Becky Caresio, Teacher, CES (end of 2022-2023 school year)
 - 6. Resignation Rachel Palmer, PK-Lead Teacher, ELC (effective 04/04/2023)
 - 7. Resignation Debbie Eastman, Teacher, CES (effective 12/31/2024)
 - 8. Resignation Cynthia Alford, Teacher, CES (effective 12/31/2024)
 - 9. Resignation Anita Walker, Head Girls Basketball Coach, FKHS

Motion made by Robert Roesky to approve the list of resignations/retirements as listed. Seconded by Gail Misch. Motion carried 6-0.

Miscellaneous Reports and Discussion:

Positive Comments:

- Dr. Correll commented on Angie Krause winning the Elementary Principal of the Year for the entire state of Kansas.
- Gail Misch commented on the article in the Coffeyville Journal on the CN program. The FFA was 3rd at district contest and attended Allen County CC with a number of students placing in the top 10. Girls swim got second in a home meet. Softball and baseball are off and starting their seasons. Students did very well in the state music contest with a number of students going on to state.
- LaKisha Johnson commented on the FKHS Freshman team doing community service hours and volunteering at various buildings and businesses in Coffeyville. Several students worked at the old Longfellow Elementary School. Mrs. Johnson also congratulated the vet science group for placing 3rd at a recent contest. All the schools are currently testing and kudos to all for getting the students ready for the test.
- Karen Rittenhouse commented on the recent article regarding the Child Nutrition staff taking
 over the greenhouse and growing vegetable and herbs to be used in the food they serve to
 students as well as working with the Agriculture classes.
- Dr. Correll commented on the upcoming open house May 3rd for the community to see the completed remodeled areas of the high school and middle school.

Central Office Reports:

- 1. Superintendent
 - . Community Health Center Update (Ashley Hooper)
 - i. Ashley Hooper presented information to the school board regarding the services that have been offered to students at all of the school health clinics.
 - ii. School health under the agreement with CHCSEK currently sees about 68% of the student body in Coffeyville.
 - iii. This year, CHCSEK will surpass over 100,000 dental services being provided to students within the district since CHCSEK started.
 - iv. Many students would never be able to have access to services, so this has been a great program.
 - v. Currently, COVID testing is still taking place, but it is treated more like the flu than anything like the extent in the past.
 - vi. CHCSEK has invested a little over \$500,000 each year on services for students in our schools.

- vii. The health outcomes prior to CHCSEK being here were extremely low. This provides a great opportunity for students to utilize the services and have the health benefits.
- B. Legislative Update
 - i. Legislature adjourned after being up all night
 - ii. The House voucher bill was inserted into a Senate Bill that originally had nothing to do with vouchers. There were several "pieces" to this bill. The Conference Committee came out with their own recommendations of school budgets. This bill is essentially dead as it was not approved by the senate.
 - iii. House Sub for 113 took the budget pieces out, one of the biggest pieces that was looked at was the high-density at-risk funding which is about \$588,000 each year. There were several other changes that were added into this bill. The bill does allow BOE members to determine an amount to pay themselves, allows for students in non-public schools to participate in public school activities. The conference committee on this kept several pieces and added in a few other areas, but took out one very big issue and that was removing the CPI adjustment in all future years for the BASE.
- 2. Business Manager/Clerk of the Board
 - A. Enrollment Information
 - i. Information presented regarding enrollment for the 2022-2023 school year.
 - ii. Overall the district had a loss of about 50 students compared to the previous school year. The addition of the 3-year-old PK students helped to absorb some of the enrollment loss.
 - iii. All buildings saw a slight loss with CES only showing a loss of about 10 students compared to the previous year.
 - iv. Free lunch applications continue at about the same level as previous years, with approximately 66% of the students qualifying for free lunch and about 9% qualifying for reduced price meals district wide.

Tri-County Special Education Report

Tri-County Special Education Report was made verbally by Robert Roesky

- Currently down 4-5 teachers that are currently being filled by substitutes.
- Recruiting of teachers continues. Tri-County currently pays less than many districts which makes it a challenge.
- Tri-County did meet maintenance of effort in two of the 4 categories
- There was an increase of roughly 30 students
- The Tri-County board approved the purchase of a reading and math curriculum series at the high school level.

All remaining reports as printed on the agenda and in the Board Booklet

Action Items Personnel:

Board action to approve the Superintendent's recommendation of employment

Motion made by Robert Roesky to approve superintendent's recommendation for employment of:

Katherine Hamilton, Teacher, CES (2023-2024 School Year)
Jan Coots, Student Intervention Team Coordinator (2023-2024 School Year)
Leslie Lewellen, Teacher, CES (2023-2024 School Year)
Lisa Westervelt, Accounts Payable, BOE (Starting 03/27/23)
Chelsea Graham, Teacher Assistant, CES (2023-2024 School Year)
Taylor King, Student Support Specialist, CES (2023-2024 School Year)

Rylea Huggins, Teacher, CES (2023-2024 School Year) Brittany Sullivan, Teacher, CES (2023-2024 School Year) Katy Windsor, Teacher, CES (2023-2024 School Year)

Seconded by Karen Rittenhouse. Motion carried 6-0.

Action Items:

Board action to approve the Superintendent's recommendation and designate Corrissa Walker as the district's Treasurer and Lisa Westervelt as Deputy Treasurer for the 2022-2023 school year.

Motion made by Gail Misch to approve the Superintendent's recommendation and designate Corrissa Walker as the district's Treasurer and Lisa Westervelt as Deputy Treasurer for the 2022-2023 school year. Seconded by Karen Rittenhouse. Motion carried 6-0.

Executive Session:

To Discuss Negotiations

Motion made by Darrel Harbaugh to move into executive session for 20 minutes to discuss proposed language changes in the Negotiated Agreement pursuant to the exception for employer-employee negotiations under the Kansas Open Meetings Act, and the open meeting will resume in this room at 6:27 pm. Seconded by Robert Roesky. Motion carried 6-0.

Reconvened to Open Session at 6:27 p.m. with no action taken.

Motion made by Gail Misch to move into executive session for 15 minutes to discuss proposed language changes in the Negotiated Agreement pursuant to the exception for employer-employee negotiations under the Kansas Open Meetings Act, and the open meeting will resume in this room at 6:42 pm. Seconded by LaKisha Johnson. Motion carried 6-0.

Reconvened to Open Session at 6:42 p.m. with no action taken.

Motion made by LaKisha Johnson to move into executive session for 20 minutes to discuss proposed language changes in the Negotiated Agreement pursuant to the exception for employer-employee negotiations under the Kansas Open Meetings Act, and the open meeting will resume in this room at 7:02 pm. Seconded by Darrel Harbaugh. Motion carried 6-0.

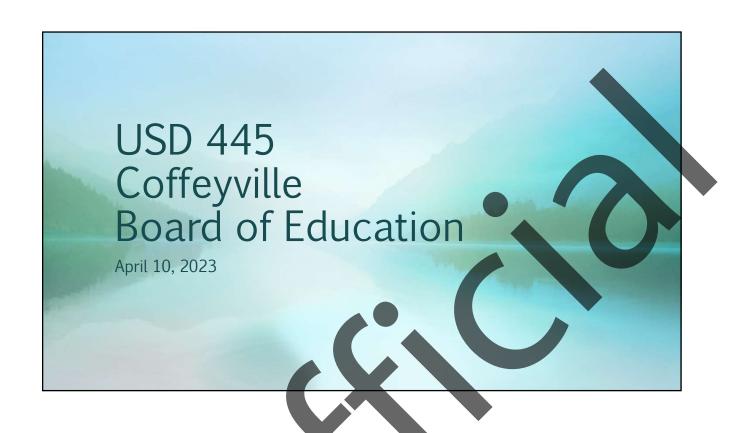
Reconvened to Open Session at 7:02 p.m. with no action taken.

Adjournment:

Motion made by LaKisha Johnson to adjourn the USD 445 Board of Education meeting. Seconded by Darrel Harbaugh. Motion carried 6-0.

At 7:02 p.m., President, Jason Barnett adjourned this April 10, 2023 regular session of the governing Board of Education for Coffevville Unified Schools District 445.

Clerk of the Board	





School Health Services Rendered

 School Based Medical Provider Visits 2.140

 School Based CHC/SEK Nursing Visits 785

 School Based District Nursing Visits 25,941

 KDHE COVID Testing 111

• School Based Dental Outreach (In-Progress)

- Screenings 1,435

- Students opt Out 298 - Prophy

- Fluorides 342

- Sealants - Silver Diamine Fluoride

- Total Value of Services Provided

Seven Staff membe

- 1 nurse practit
- 1 pediatrician
- 3 nurses 2 school health
- assistants

- Hours of Operation:
 ELC: School hours -

88,043

Telemedicine CES: School hours FKHS/RMS: Full-time, year-round

Superintendent's Report

April 10, 2023

Legislative Update

- Currently adjourned for 2023 and will return April 24th
- CCR on SB 169, is a global tax reduction package that enacts a flat income tax rate of 5.15%, increases the standard deduction, exempts an expanded amount of social security income from state income tax and increases the residential property exemption from the statewide 20 mill school levy from \$40,000 to \$60,000.
- House Sub for SB 83: Voucher Bill
 - The House version of the voucher bill was inserted into and replaced the entire Senate version and passed the House 64-61.
 - a voucher of approximately \$5000 (95% of BASE) for every student not enrolled in public
 - a task force to study and recommend a new SPED funding formula,
 - a mandatory increase in every teacher's salary based upon a statewide increase in increase BASE.
 - an exception to the compulsory attendance law or any child not attending because they took the
 - an exception for 1A and 2A schools to se the greatest of 4 year
 - se in SPED ca one year of the Governor's proposed in

Legislative Update Continued

- Governor's Budge
 - increase the BASE by the statutory increase in the CPR
 - rt of the Gannon remedy legislation approved by the Supreme Court,
 - xtended high density at-lisk and making it a permanent weighting lareased SPED funding \$77M per year for 5 years
 - - back to funding 92% of excess costs.
- ouse Sub for SB 113: Passed 75-48-2
 - nded only 1 year of high density at-risk weighting,
 - NOT fund any SPED increase (because they had moved that into the voucher bill,)
 - ed that non-public school students could participate in public school activities,
 - dded a "parent portal" requiring schools to list all education materials in detail on the web, dded the power for BOEs to pay themselves,

 - ded that non-resident employee kids did not have to compete in the non-resident available
 - added the current year as a basis for figuring budgets,
 - renewed the statewide 20 mill levy
 - increased the COLA funding for opportunities for additional unequalized funding for a small number of districts that have high housing prices.

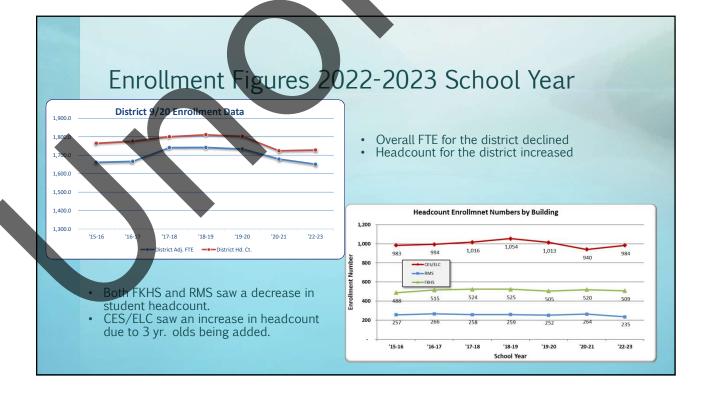
Legislative Update Continued

- Conference Committee
 - No SPED increase (because this was included in the voucher bill,)
 - retained that non-public students could participate in public school activities
 - retained the parent portal and its mandated web disclosures,
 - retained the BOE ability to pay itself,
 - added enrollment count for current year,
 - retained the language that employee non-resident kids did not have to participate in the space lottery,
 - retained the increase in access to COLA funding for high housing price districts.
 - retained the SPED new funding formula task force,
 - added a new provision that the state or any state agency could acquire any building a school district is disposing of, after about a year delay,
 - expanded eligibility for the tax credit scholarship program
 - allowed only current enrollment to count for budget if a building is closed,
 - removed the CPI adjustment in all future years for the BASE.

Excerpt from Gannon VI:

- · Gannon v. State, 308 Kan. 372, 420 P.3d 477 (2018)
 - In discussing "inflation adjustments" and preserving a constitutional school funding formula, the Supreme Court said:
 - "the status being preserved is the legislatively devised finance system—and the future funding the legislature represented would flow from it.... And preservation is complete with the addition of inflation."
- Gannon v. State, 309 Kan. 1185, 443 P.3d 294 (2019)
 - "...|W]e hold the version of KSEEA in place with the adoption of S.B.16 substantially complies with our orders expressed in *Gannon VI*...
 - "S.B. 16 schedules annual increases to base aid figures over those increases contained in 2018's S.B. 61.... "
 - At the end of those four years, that protection for the base aid is provided through indexing to a CPI standard. The legislative record establishes the sole reason for these increases was to provide for inflation as required by our order in *Gannon VI*."





Enrollment Comparisons

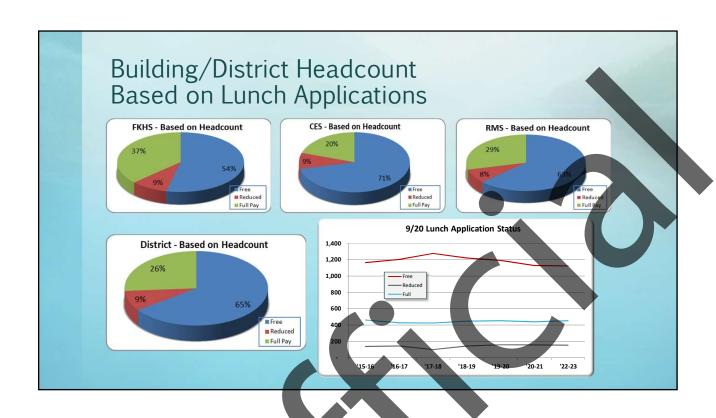
- High school saw headcount and FTE numbers match with 2018-2019 figures
- Part-time virtual students continue to increase, while fulltime virtual students decreased
- Middle school saw a decrease of about 30 students.
- Elementary school saw a decrease of about 10 students if you take out the 3 year old PK students.

	2022-	2023	202	0-2021	2019	-2020	
	Audi	ted	Au	dited	Audited		
Grade	HD. Ct.	FTE	HD. Ct.	FTE	HD. Ct.	FTE	
				101.0	- 100		
12 11	124 117	119.5 114.9	129	121.9 125.5	118	116.8 129.3	
10	146	11110	128	125.5		134.4	
9	122	142.2 121.4	134	133.4	135 138	134.4	
NG	122	121.4	129	128.0	138	0.0	
Total HS	509	498.0	520	508.8	521	518.3	
					-		
8	123	123.0	149	149.0	124	117.6	
7	112	112.0	115	115.0	144	144.0	
-	0	0.0	0	0.0	0	0.0	
Total MS	235	235.0	264	264.0	268	261.6	
6	131	131.0	125	125.0	112	111.7	
5	103	103.0	117	117.0	131	131.0	
4	133	133.0	138	137.5	127	126.1	
3	124	124.0	114	114.0	146	146.0	
2	128	128.0	129	129.0	134	134.0	
1	113	113.0	126	125.5	136	136.0	
K	120	120.0	124	124.0	136	136.0	
PK 3 yr AR	50	25.0					
PK 4 yr AR	70	35.0	55	27.5	68	34.0	
SE PreK-K	12	6.0	12	6.5	23	11.5	
-	0	0.0	0	0.0	0	0.0	
Total Elem.	984	918,0	940	906.0	1,013	966.3	
HC- CES/ELC	984.0		940.0		1.013.0		
HC- CES/ELC	235.0	District FTE	264.0	Di Li Lerre	268.0	District FTF	
HC- RMS	509.0	1,651.0	520.0	District FTE 1.678.8	521.0	1.733.4	
HC- FKHS	1.728.0	1,001.0	1.724.0	1,070.0	1.802.0	1,733.4	
						-	
0/20 FTE	1,651.0 inc	d. PK and Virtual	1,678.8	incl. PK and Virtual	1,753.1 e	xcl. PK, incl. Virtual	
Virtual	Part-Time	Full-Time	Part-Time	Full-Time	Part-Time	Full-Time	
	15.7	4.0	11.3	10.0	5.9	10.0	

Enrollment Breakdown

- Figures show the breakdown of headcount, FTE and virtual students for each building.
- Included this year are the 3 year old PK students that qualify
- Virtual students count in the headcount, but are funded separately, so they are subtracted out of the FTE for base funding.

School Year	2022	-2023			Status:		Audited			
*										
		Headcount		Virtual	Grade	Grade	Virtual	Total		
Grade	CES	RMS	FKHS	Count	Hd Ct	FTE	FTE	FTE		
12			124	10.5	124	109.0	10.5	119.5		
11			117	2.5	117	112.4	2.5	114.9		
10			146	6.3	146	135.9	6.3	142.2		
9			122	0.4	122	121.0	0.4	121.4		
NG			-	-	-		-			
Total HS			509.0	19.7	509.0	478.3	19.7	498.0		
8		123			123	123.0	-	123 0		
7		112			112	112.0		112.0		
					-	-		-		
Total MS		235.0		0.0	235.0	235.0	-	235.0		
6	131				131	131.0		131.0		
5	103			-	103	103.0	-	103.0		
4	133				133	133.0		133.0		
3	124				124	124.0		124.0		
2	124				124	124.0		124.0		
1	128				128	128.0		113.0		
K	120				120	120.0		120.0		
PK 3 yr AR	50				50	25.0		25.0		
PK 4 yr AR	70				70	35.0		35.0		
PK IEP 3, 4, 5	12				12	6.0		6.0		
	-			0.0	-	-	0.0	-		
Total Elem.	984.0			0.0	984.0	918.0	0.0	918.0		
PK Other w/o IEP	23	(Information (Only)							
District Totals	984.0	235.0	509.0	19.7	1,728.0					
Dist. FTE								4.054.0		
Total Dist. FTE			-		tal: (incl 4 yr			1,651.0		
					E: (incl. 4 yr A			1,631.3		
Gen. Fund Only		Current	9/20/22 FTE Enrollment: (excl. 4 yr AR, excl. Virtual) Total Dist. Headcount (incl 4 yr AR, incl. Virtual)							
								1,728.0		
			Audited: Headcount (excl. 4 yr. incl. Virtual) Audited: FTE (excl. 4 yr incl. Virtual)							
				Audite	a: FIE (excl. 4	yr inci. v	irtuai)	1,591.0		
Virtual Education	Tota	l Enrolled in	Virtual:	19.7			Tchr/Pup	il Ratio		
		No. Full Ti	me FTE:	4.0	\$ 5,000		FKHS	1 / 16		
		No. Part-Ti	me FTE:	15.7	\$ 1,700		RMS	1 / 14		
	V	irtual Credit	s (20+):	20.25	\$ 709		CE/ELC	1/16		
		/irtual Credi		0			CES	1/16		
			, , ,				FLC	1/16		



Budget Items

- General Fund Budget based on 2nd prior year.
- PK enrollment is up generating funding for ELC expenses
- Special Education expenses will not be fully known until May
- Republish Budgets?
 - PK
 - General

4	General Fund Legal Maximum Budget		(25) 2022-2023 SB-19	(24) 2021-2022 SB-19	(23) 2020-2021 SB-19	(22) 2019-2020 SB-19
	<u> </u>		Audit	Final	Final	Final
	Current 9/20/22 District Headcount incl PK Current 9/20/22 FTE Enroll (Excl. 4 vr., & Vir.		1,708.3 1,571.3	1,753.0 1.621.7	1,714.0 1,630.0	1,802.0 1,696.3
		tuun				
	9/20/22 Adjusted Enrollment (Pr. Yr. / 2nd Pr. Yr.)		1,630.0 2nd Prior Year	1,696.3 2nd Prior Year	1,705.9 2nd Prior Year	1,705.9 Prior Year
	Estimated 4 yr old at risk x 0.5	120.0	60.0	48.0	27.5	34.0
3	Total Adjusted 9/20/22 enrollment		1,690.0	1,744.3	1,733.4	1,739.9
4	Estimated Low Enrollment Weighting		59.2	61.1	60.7	61.0
	line 3 x 0.03504					
5	Estimated Bilingual Weighting ('22-23)		42.9	42.0	42.2	45.7
	a. No. ELL contact hrs / 6 x 0.395 wtg = 16.2	245.4				
	b. No. ELL Headcount x 0.185 wtg = 42.9	232.0				
3	Estimated CTE weighting ('22-23)	267.8	22.3	25.3	26.8	32.1
	CTE contact hrs / 6 x 0.5 wtg.					
7	Estimated weighting for at risk students No. AR students x 0.484	1,124.0	544.0	558.1	546.4	577.9
3	High Density AR (10.5%) Based on: School	1,124.0	118.0	121.1	118.5	125.4
	Free Lunch Percentage		65.80%	65.77%	65.87%	0.7
)	New Facilities Weighting	-			-	
10	Estimated weighted FTE for transportation	297.0	57.8	67.8	70.2	72.3
	a. Students x Index x Per Capita Allowance	\$ 279,903				
1	Ancillary School Facilities		-	-	-	
	2022-2023 Special Education State Aid					
	a. Flow-Through Funds + Medicaid	1,575,906	325.2	288.7	284.0	285.2
	b. Local Teacher Aid c. Transportation Aid	242.235	50.0	48.2	44.5	32.9
13		242,235				
	FHSU Math & Science Academy FTE				-	-
14	Total Weighting (excl. Spec. Ed.) Total Weighting (excl. Virtual)		2,534.2 2,909.4	2,619.7 2,956.6	2,598.2	2,654.3 2,972.4
	BSAPP		\$ 4,846	\$ 4,706	\$ 4,569	
16	Virtual State Aid (a+b+c+d)		\$ 80,717	\$ 69,934	\$ 91,189	\$ 86,618
	a. 9/20 Full-Time FTE x \$5,600 b. 9/20 Part-Time FTE x \$2,800		15.7	9.0	10.0	10.0
	c. 20+ year old credits x \$709		20.25	21.5	31.0	37.5
	d. 19- Dropout credits x \$709		-	21.0	01.0	07.0
17	Geenral Fund before reductions	Bdg. Violation	\$14,179,669	\$ 13,983,694	\$ 13,463,281	13272184
18	PrYr Total Reduction		s -	-	-	(709.0)
19	Computed General Fund (excl Spec. Ed.)		\$12,427,139	\$ 12,456,616	\$ 12,027,758	\$ 11,860,375
20	Adopted General Fund		\$14,156,139	\$ 13,983,694	\$ 13,644,419	\$ 13,594,228
21		Bdg. Violation		\$ 13.983.694		,,

