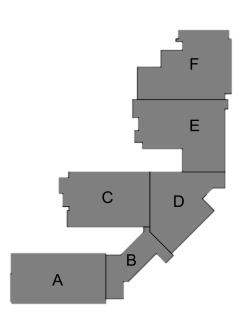


Completed/Work in Progress:

- Final Grading Finished Areas
- Masonry and Veneer Finishing and Demobilizing
- Installing Dense Glass Area A/C Courtyard
- Continue Soffit Framing Area B
- Continue Block Fill and caulking Area E and F
- Continue Tile Work at Bathrooms Area A 2
- Continue Terrazzo Install at Area A Second Floor
- Continue Prep of Window Openings
- Continue Sprinkler System Area B
- Continue Testing Plumbing, Hydronic Piping, Roof Drains and Equipment Install

Upcoming Look Ahead:

- Finish Masonry CME and Veneers
- Continue Stairs, Handrails and Misc Steel
- Continue Exterior Framing and Gyp Install Area A. Area C Finished
- Finish Window Prep at Stala Frames
- Hanging and Finishing Area C Continuing and Finish Soffit Framing in Area B
- > Tile Area A 2 and Terrazzo Install Area A2
- Continue Block Fill, Painting and Caulking Area E and F
- Finish Dry in all Flat Roofs
- > Area E High Roof Standing Seam Panels to Begin
- Start Vertical Wall Panels area E and Courtyard






Site – Curbs and Sidewalks Continue





Area A – Stair A at End Wall in Place





Area A – Accent Wall Paint Continues





Area B – Block filler continues in Main Entry





Area B – Entry Roofing Continues






Area C – ACM Panels at Window Boxouts Continue





Area D – Main Stair in Place





Area D – MEP Above Ceiling Continues

