

January 23, 2023

Group Work Snapshot

<u>5 of 5 had:</u>

- May 2023 Election
- Assuming Optimistic TAV
- Traditional Bond in first bond election/prop
- Growth Bond in second election/prop
- Tax Rate Increase
- ES #7 in first bond election/prop
- ES #8 in second bond election/prop
- Safety in first bond election/prop (amounts vary)
- Buses in first bond election/prop (amounts vary)

<u>3 of 5 had:</u> Two bond elections 7.5 cent total tax rate increase

<u>2 of 5 had:</u>

- One bond election with two props
- 5 cent total tax rate increase



Group 1: \$119.0 Million May 2023 Bond Election for



2.5 Cents & \$357.0 Million May 2025 Bond Election for 5.0 Cents

May 2023 Bond Election

C "Traditional"

2.5 Cent I&S Tax Rate Increase

Project	Estimated cost (date of bid)	Total
ES7	\$66M (2023)	\$71M
HS/DNG Furniture	\$5M	
Safety	\$5M	\$48M
B/T/M/L	\$43M	
	2	Total: \$119M

May 2025 Bond Election

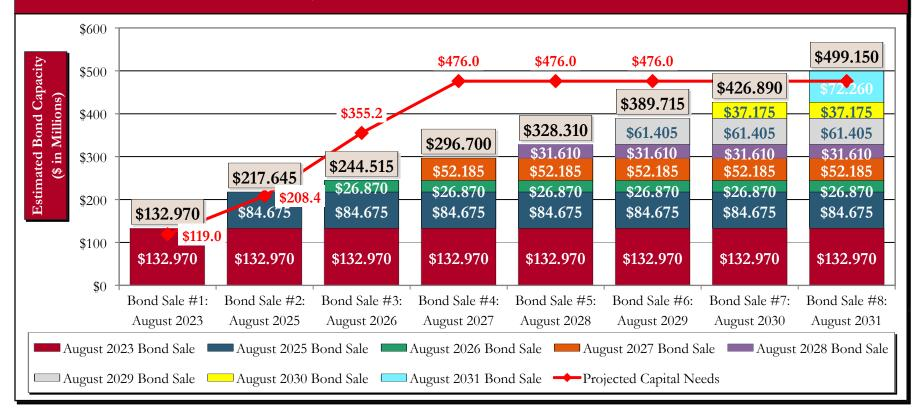
Growth"

□ 5.0 Cent I&S Tax Rate Increase

Project	Estimated cost (date of bid)	Total
ES8	\$89.4M (2025)	\$357M
MS3	\$146.8M (2026)	
CCA (no AHS)	\$120.8M (2027)	
		Total: \$357M



Aledo ISD's Projected Bond Capacity Versus Projected Capital Needs - Maximum I&S Tax Rate of 50.0 Cents





Group 2 – Option A: \$99.0 Million May 2023 Bond Election for

5.0 Cents & \$335.8 Million May 2024 Bond Election for 2.5 Cents

May 2023 Bond Election

□ "Traditional"

□ 5.0 Cent I&S Tax Rate Increase

Project	Estimated cost (date of bid)	Total
ES#7	\$66 mill (2023)	\$99M
Safety	\$5 mill	
Buses/Tech/Main/Land	\$28 mill	
		Total: \$99M

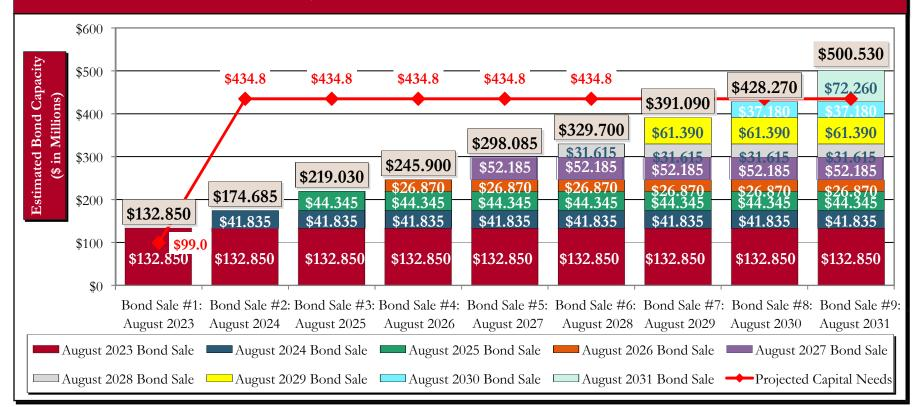
May 2024 Bond Election

- Growth"
- 2.5 Cent I&S Tax Rate
 Increase

Project	Estimated cost (date of bid)	Total
ES #8	\$82.8 mill (2024)	\$335.8M
phase 1 of HS #2	\$244 (2024)	
buses/tech/main/land	\$9 mill	
		Total: \$335.8M

Group 2 – Option A: \$99.0 Million May 2023 Bond Election for 5.0 Cents & \$335.8 Million May 2024 Bond Election for 2.5 Cents

Aledo ISD's Projected Bond Capacity Versus Projected Capital Needs – Maximum I&S Tax Rate of 50.0 Cents





Group 2 – Option B: \$99.0 Million May 2023 Bond Election for

5.0 Cents & \$380.4 Million May 2024 Bond Election for 2.5 Cents

May 2023 Bond Election

□ "Traditional"

□ 5.0 Cent I&S Tax Rate Increase

Project	Estimated cost (date of bid)	Total
ES#7	\$66 mill (2023)	\$99M
Safety	\$5 mill	
Buses/Tech/Main/Land	\$28 mill	
		Total: \$99M

May 2024 Bond Election

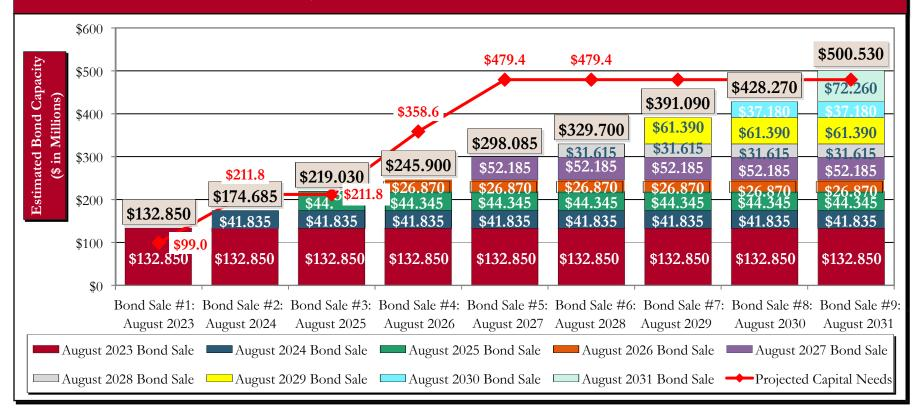
Growth"

2.5 Cent I&S Tax Rate Increase

Project	Estimated cost (date of bid)	Total
ES #8	\$82.8 mill (2024)	\$380.4M
MS#3	\$146.8 mill (2026)	
CCA	\$120.8 (2027)	
buses/tech/main/land	\$9 mill	
HS renovation	\$21 mill (2024)	
		Total: \$380.4M

Group 2 – Option B: \$99.0 Million May 2023 Bond Election for 5.0 Cents & \$380.4 Million May 2024 Bond Election for 2.5 Cents

Aledo ISD's Projected Bond Capacity Versus Projected Capital Needs – Maximum I&S Tax Rate of 50.0 Cents





May 2023 Bond Election

5 Cents

- D Prop A "Traditional"
- 2.5 Cent I&S Tax Rate
 Increase (if both
 props pass, 5 cent total
 increase)

Project	Estimated cost (date of bid)	Total
ES7	\$66M (2023)	\$103.5M
AHS/DNG furniture	\$5M	
B/T/M/L	\$30M	
Safety	\$2.5M	
		Total: 103.5M

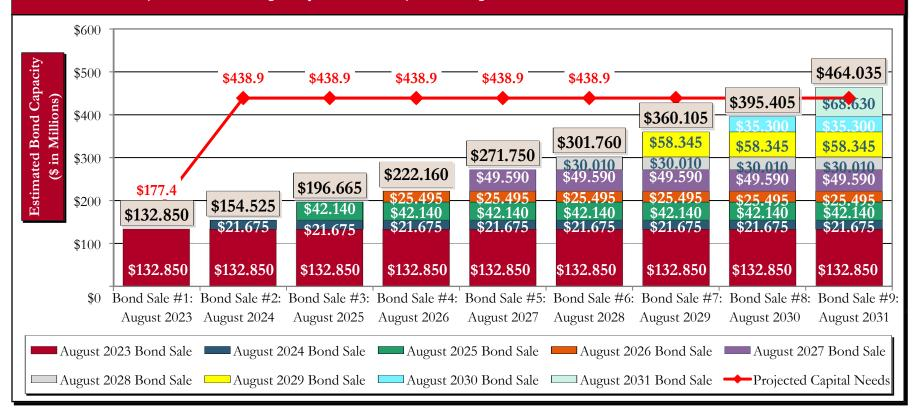
May 2023 Bond Election

 Prop B – "Growth"
 2.5 Cent I&S Tax Rate Increase (if both props pass, 5 cent total increase)

Project	Estimated cost (date of bid)	Total
ES8	\$73.9M (2023)	\$335.4
CCA (no AHS)	\$101.2(2024)	
MS3	\$139.8 (2024)	
Safety	\$2.5	
B/T/M/L	\$18	
		Total: \$335.4



Aledo ISD's Projected Bond Capacity Versus Projected Capital Needs – Maximum I&S Tax Rate of 47.5 Cents





Group 4: \$104.0 Million May 2023 Bond Election for

2.5 Cents & \$372.0 Million May 2025 Bond Election for 5.0 Cents

May 2023 Bond Election	Project	Estimated cost (date of bid)	Total
□ "Traditional"	ES#7	\$66 mill (2023)	\$71M
2.5 Cent I&S Tax Rate	HS/DNG furniture	\$5 mill	
Increase	safety	\$5 mill	\$5M
mercase	buses technology maintenance land	\$28mill	\$28M
			\$104M

May 2025 I	Bond Election
------------	---------------

Growth"

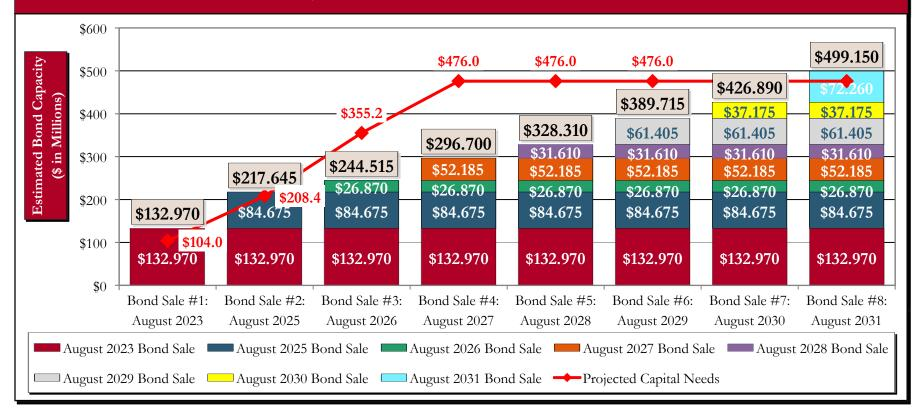
5.0 Cent I&S Tax Rate Increase

Project	Estimated cost (date of bid)	Total
ES#8	\$89.4mill (2025)	\$357M
MS#3	\$146.8 mill (2026)	
CCA (no AHS)	\$120.8 mill (2027)	
buses technology maintenance land	\$15 mill	\$15M
		\$372M

BOK FINANCIAL SECURITIES



Aledo ISD's Projected Bond Capacity Versus Projected Capital Needs – Maximum I&S Tax Rate of 50.0 Cents





May 2023 Bond Election

5 Cents

□ Prop A – "Traditional"

2.5 Cent I&S Tax Rate
 Increase (if both
 props pass, 5 cent total
 increase)

Project	Estimated cost (date of bid)	Total
ES #7	66 million (2023)	\$66 million
AHS/DNG Furniture	5 million	\$52 million
Buses, Tech, Maintenance,Land	42 million	
Safety	5 million	
	2	Total: \$118M

May 2023 Bond Election

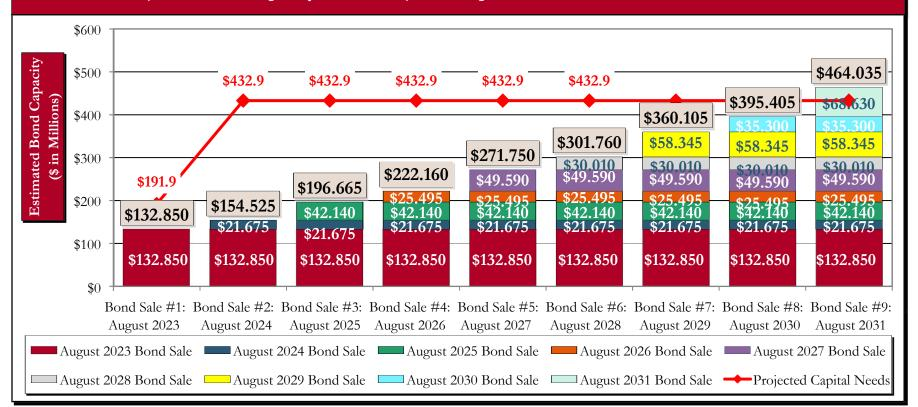
 Prop B – "Growth"
 2.5 Cent I&S Tax Rate Increase (if both props pass, 5 cent total increase)

Project	Estimated cost (date of bid)	Total
ES #8	73.9 mill (2023)	\$314.9 million
CCA	101.2 mill (2024)	
MS #3	139.8 mill (2024)	
		Total: \$314.9 million



Group 5: \$432.9 Million May 2023 Bond Election for 5 Cents

Aledo ISD's Projected Bond Capacity Versus Projected Capital Needs – Maximum I&S Tax Rate of 47.5 Cents







CURRENT STATE

Inflation Schedule

Year	% Inflation Per Year
2023	12%
2024	12%
2025	8%
2026	6%
2027	6%
2028	6%
2029	6%
2030	6%
2031	6%

Opinion of Construction Cost

Elementary School

• \$325 - \$450 per sqft

Middle School

• \$350 - \$500 per sqft

High School

• \$425 - \$600 per sqft

Soft Cost

25%



CURRENT STATE

5/31/2022	Prosper ISD	New ECC	CMAR	92,655	\$38,819,200	\$418.96
6/23/2022	Belton ISD	New Elementary School	CMAR	105,738	\$35,619,429	\$336.86
7/23/2022	Alvin	JHS 9	CMAR	177,326	\$57,946,000	\$326.78
8/11/2022	Cleveland ISD	New Admin Building	CMAR	50,596	\$21,592,000	\$426.75
8/23/2022	Georgetown ISD	New MS	CMAR	173,866	\$78,772,548	\$453.06
8/23/2022	Prosper ISD	New MS #5	CMAR	233,601	\$104,060,335	\$445.46
9/1/2022	Killeen ISD	New MS #15	CMAR	183,016	\$74,516,384	\$407.16
9/6/2022	HEB ISD	Bellaire ES Replacement	CSP	91,663	\$39,770,000	\$433.87



ES #7 Update

Aledo Independent School District



New Elementary School No. 7

Project Cost Worksheet

Total Construction Cost		\$49,335,000		
	5.0%	\$2,466,750		
	4.0%	\$1,973,400		
	5.0%	\$2,466,750		
	5.0%	\$2,466,750		
	6.0%	\$2,960,100		
		\$61,668,750		
Estimated Inflation	12%	\$69,069,000		
Estimated Inflation	12%	\$77,357,280		
Estimated Inflation	8%	\$83,545,862		
Estimated Inflation	6%	\$88,558,614		
Estimated Inflation	6%	\$93,872,131		
	Inflation Estimated Inflation Estimated Inflation Estimated Estimated	4.0% 5.0% 5.0% 6.0% 6.0% Estimated 12% Inflation 12% Inflation 8% Estimated 6% Inflation 6%		

The following items are included in the estimated Project Cost:

New Elementary School No. 7:			\$41,250,000
	110,000 est. sq ft	\$375	
New Storm Shelter Premium:			\$1,600,000
	8,000 est. sq ft	\$200	
 Miscellaneous Site Improvement 	nts		\$2,000,000
	1 Allowance	\$2,000,000	
Cost of Land			NA
Detention for Added Impervious Area (assume above ground)			\$2,242,500
Design and Estimating Contingency			\$2,242,500

1. Costs shown are estimated cost for year 2023 and have assumed estimated projected inflation rates using various construction industry data.

2. All non-contract, FF&E, technology and other soft cost percentages are estimated from actual most recently completed projects of similar scope and size.

Cost shown on this sheet excludes required property purchases and unknown site infrastructure considered not typical to a typical green field site.



10 minute break







<u>May 2023</u> <u>Bond</u>

Projects/Needs, Cost, and Opening Date

- •
- •
- •

Total:

Tax Rate:

AGC Reconvenes

- Actual student growth & updated projections
- Actual tax value & updated growth & bonding capacity projections
- Actual construction costs & updated inflation projections
- Impact of the work of the Texas Legislature
- Community and Board feedback

	<u>May 2025</u> <u>Bond</u>	- へ マ
Pr	ojects/Needs	
•		
•		
•		
•		
Com	plete January 23rd	d

Future Citizens Bond Committee

- Actual student growth & updated projections
- Actual tax value & updated growth & bonding capacity projections
- Actual construction costs & updated inflation projections
- Impact of the work of the Texas Legislature
- Community and Board feedback

Complete February 6th

Future Bond Election

Likely Priorities

Group Breakout #1

Roles:

- Time keeper
- Recorders (2)



Work:

- Discuss what you have heard tonight from the group and in the group
- How does it impact your thinking and the first part of your plan?
- How would you modify the first part of your plan?
- Try to get to consensus on the first part of your plan.



Group Share Out!



5 minute break





Group Breakout #2

Roles:

- Time keeper
- Fact checkers (2)
- Speakers (2)



Work:

• Try to get to consensus if possible (on the priorities in the 2nd part of the plan)



Group Share Out!



Group Breakout #3

Work:

- Planning for the Board presentation & soliciting feedback from the community
- Make a list of things that the AGC should make sure the board and community hear at the meeting on the 26th
- What would you like to ask the community right now?







Demographic Update 1/23: Confirms at least one additional future student...



Coming up:

January 26th: School Board meeting & AGC presentation of initial recommendation 7:00 p.m. Central Administration Building

<u>February 6th</u>: AGC meeting 6:00-9:00 p.m.

<u>February 13th:</u> Special School Board Meeting 6:00-7:00 p.m.

