



Welcome to Socrative! We are happy to have you in the community. Like you, we think it's important to visualize student understanding. That's why we've developed an easy-to-use tool for building assessments and seeing results in real-time. It's everything you need to improve instruction and help student learning.

Although it's a very intuitive tool, everything in life should come with a manual, so let's get started with ours:

Register & Login pages 2 to 8

Create & Edit Quiz pages 9 to 16

Run Quizzes & Reports pages 17 to 33

<sup>\*</sup>Note – Socrative supports up to 50 students logged in at one time.



# Register & Login



Go to www.socrative.com and click "Get a FREE Account."

**GET A FREE ACCOUNT** 

<u>OR</u>

Open your Socrative Teacher App and select: (iOS, Android, Chrome, Windows Apps)

Get a **FREE** account

Complete the Registration Form and you'll instantly have an account!

NEW ACCOUNT						
First Name		Last Name				
Email		Confirm Email				
Password		Country \$				
Organization Type	<b>*</b>					
		IT/Technology Other  BMIT  ANCEL				

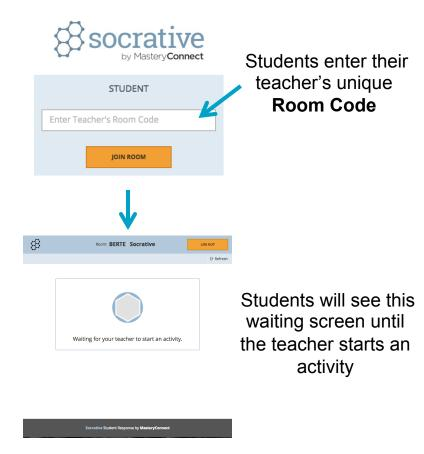
### Log In



Visit <u>socrative.com</u> or open your Socrative app:



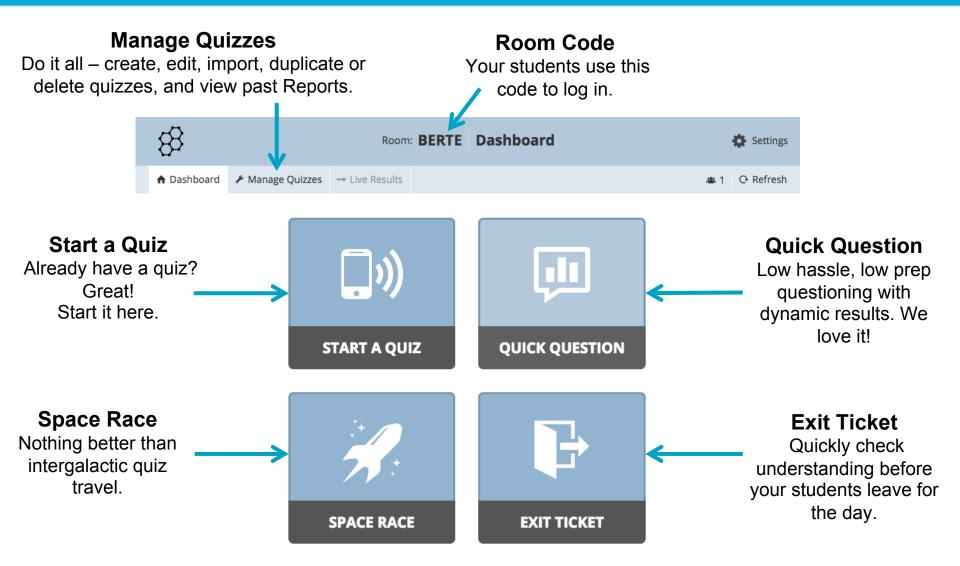
#### **Students**



Or go to <u>t.socrative.com</u> (Teachers) and <u>m.socrative.com</u> (Students) to log in.

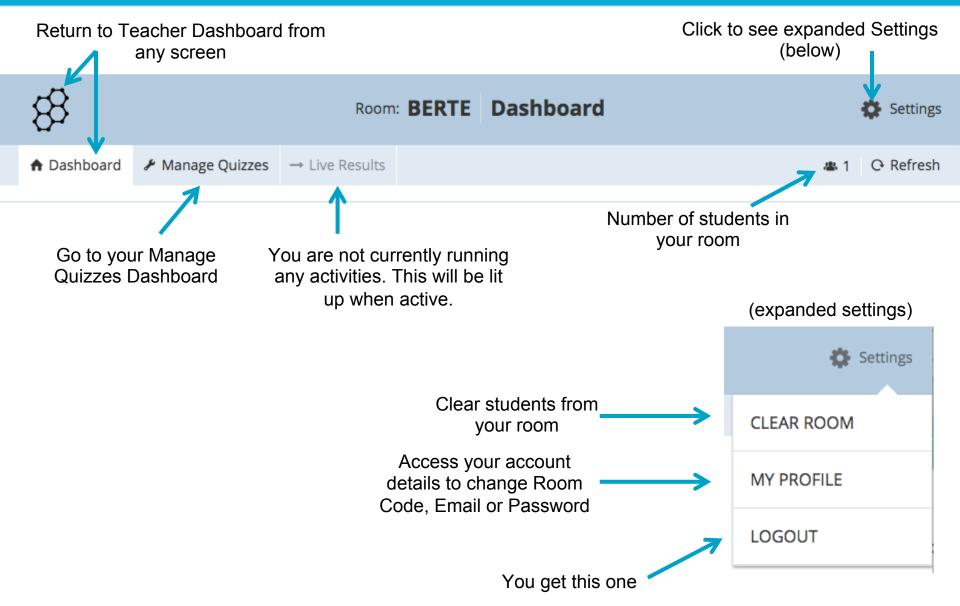
### Your Dashboard





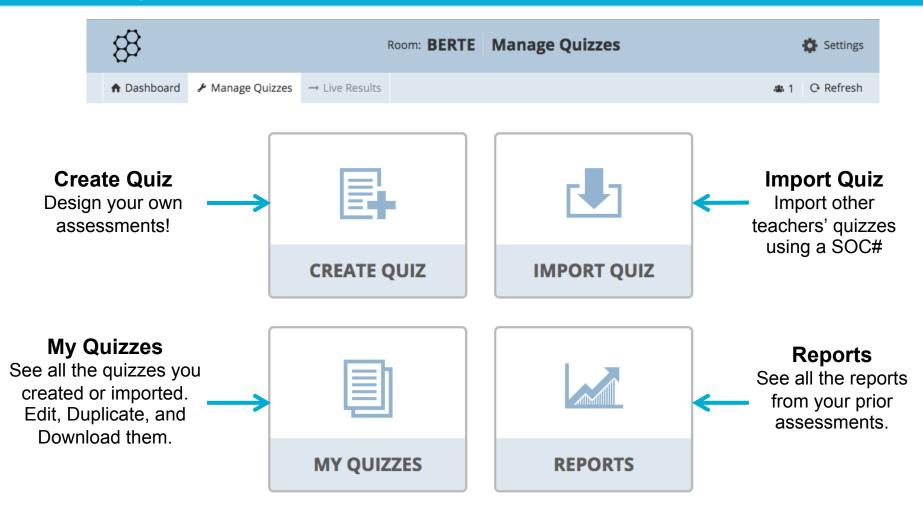
### More Dashboard





# Manage Quizzes Dashboard

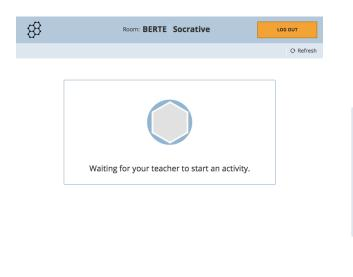




### What Students See



**1.** Students will see this screen before you start an activity or between activities.



2. Students will be prompted for their name if it is a quiz based activity or a quick short answer (or you can choose to disable names).

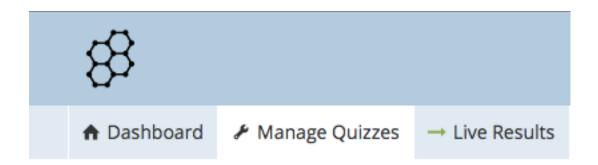


**3.** Students will then enter the activity. (example pictured is a student-paced student navigation question)

-89	}	Room: BERTE 5 of 8	FINISH QUIZ					
Ques	tions ►		○ Refresh					
1 2 3 4		The Erle Canal is found in which state?						
5								
6	A	Panama						
7	В	Connecticut						
8	С	Michigan						
	D	New York						
	E	Pennsylvania						
		PREVIOUS NEXT						
	Socrative Student Response by MasteryConnect							



# Create & Edit Quiz

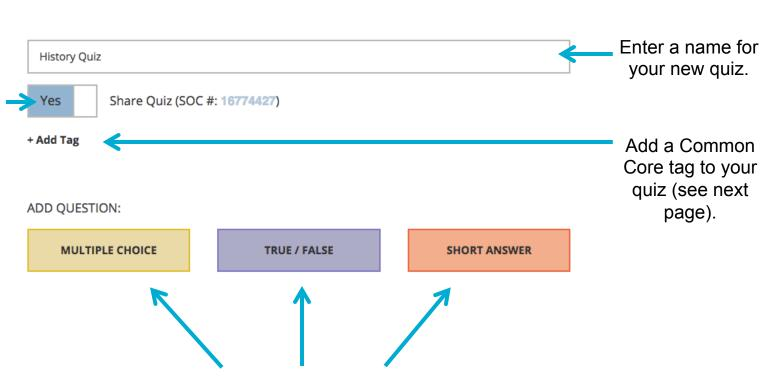


# Creating a Quiz





When selected, your quiz is assigned a unique **SOC number**. You can give this to other teachers so that they have the quiz too. Gotta love collaboration!



Add a question to your quiz. You will be able to delete and reorder.

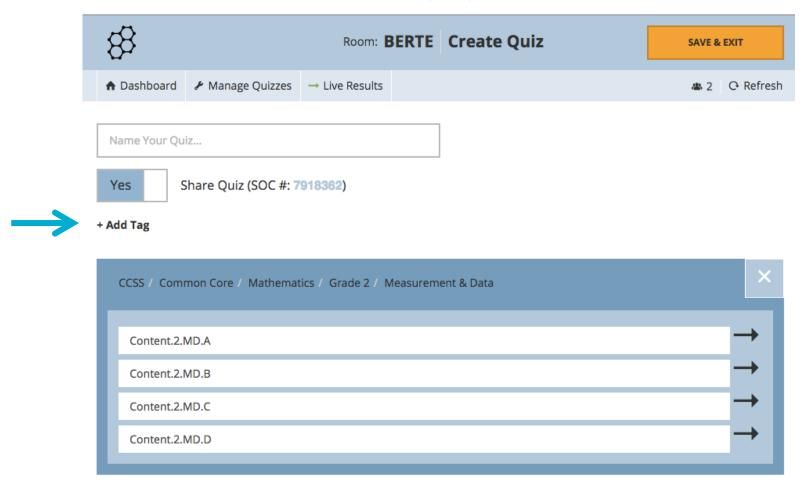
# **Quiz Tagging**



#### Adding a tag is easy!

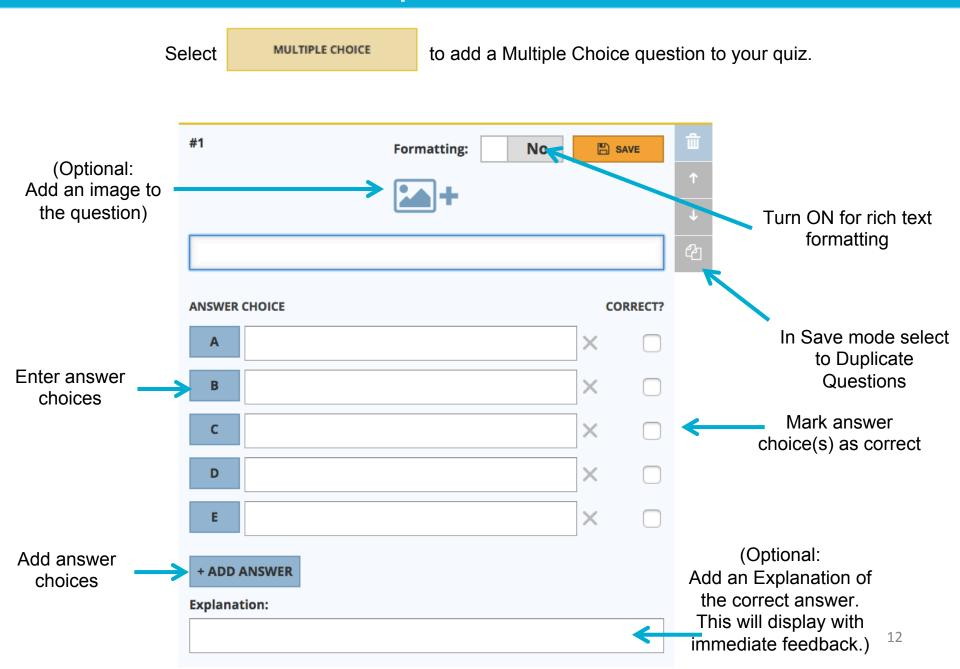
Simply select "Add Tag" and navigate to the desired tag using the arrows. Select individual tags to see descriptions or to navigate to the source of the tag.

Add as many as you'd like.



# Create Quiz – Multiple Choice

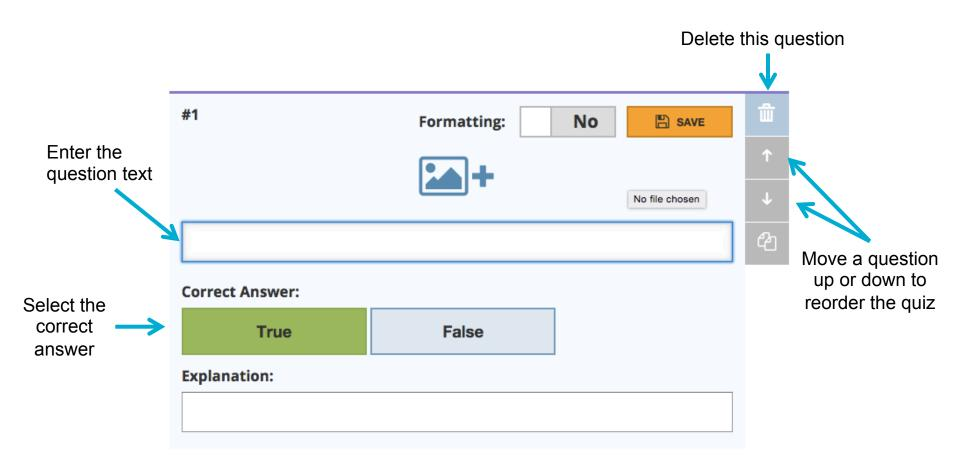




### Create Quiz — True/False



Select to add a True/False question to your quiz.

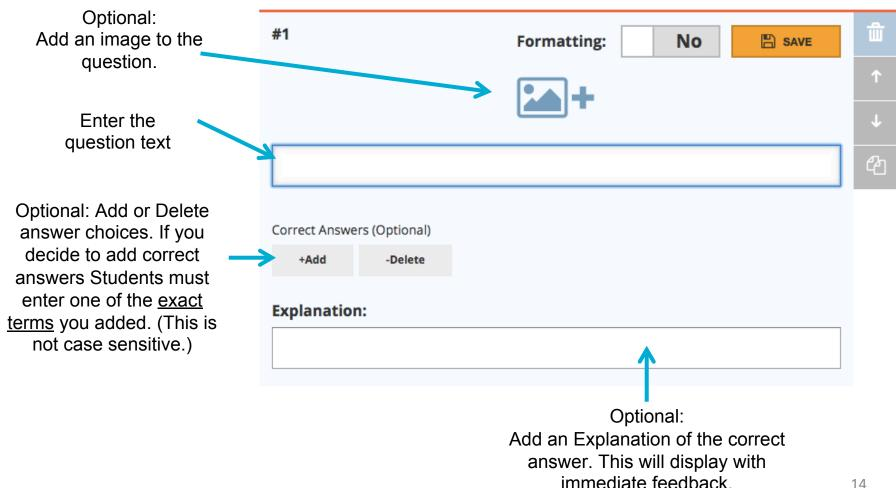


### Create Quiz – Short Answer



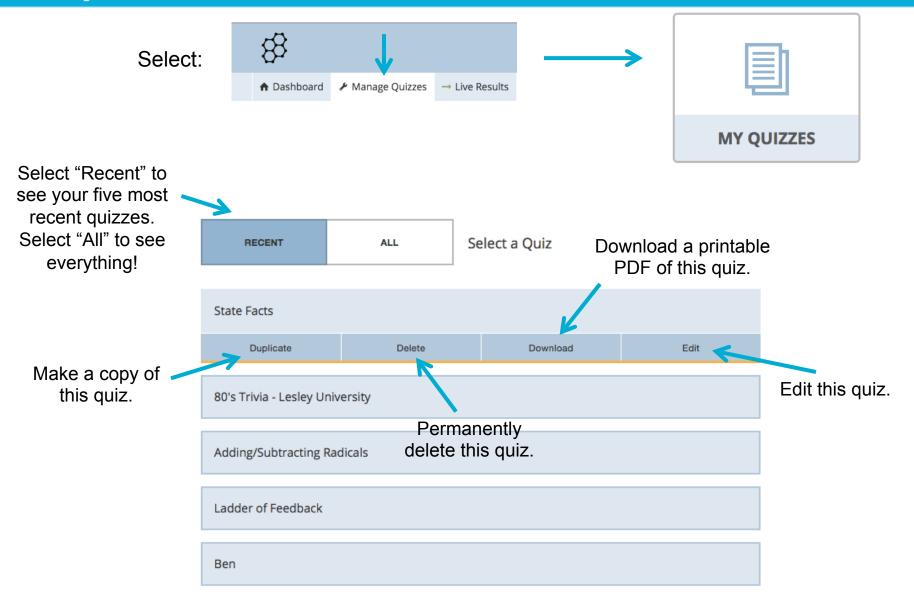
SHORT ANSWER Select

to add a Short Answer question to your quiz.



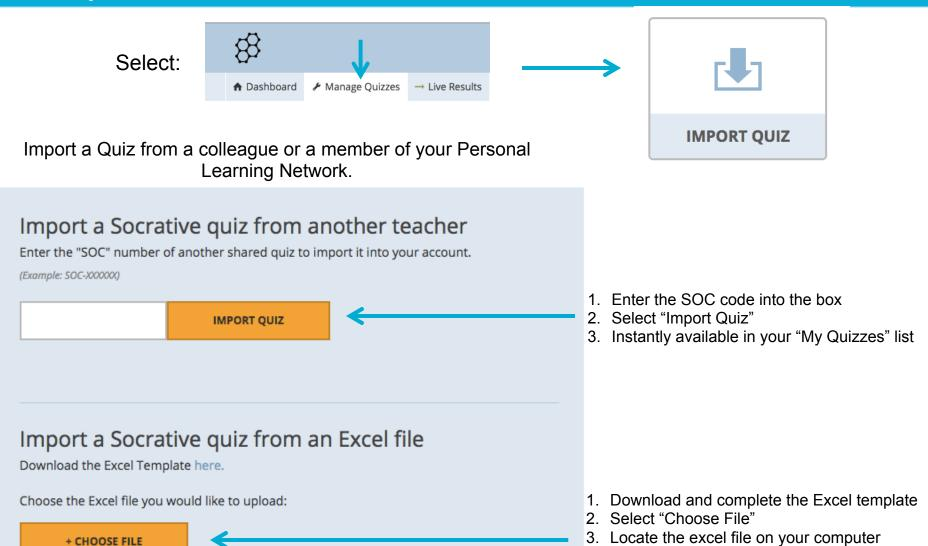
# My Quizzes





# Import a Quiz





All Imported quizzes can be edited once you've imported them to your room.

These edits will not effect the original quiz.

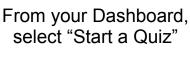
4. Instantly available in your "My Quizzes" list



# Run Quizzes & Reports

### Start a Quiz



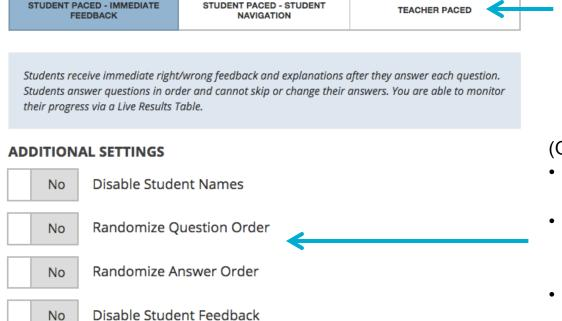


STUDENT PACED - IMMEDIATE

START



#### WHAT TYPE OF QUIZ ARE YOU STARTING?



#### Choose Quiz Type:

- Student Paced Immediate Feedback
- Student Paced Student Navigation
- **Teacher Paced** (Learn more by reading the description beneath each setting.)

#### (Optional) Choose Additional Settings:

- Disable Student Names (Responses are anonymous)
- Randomize Question/Answer Order (Questions/Answers appear in a random order for each student)
- Disable Student Feedback (Students will not know if they got the question right or wrong during the quiz.) 18

# Student Paced Quiz - What Students See Ssocrative

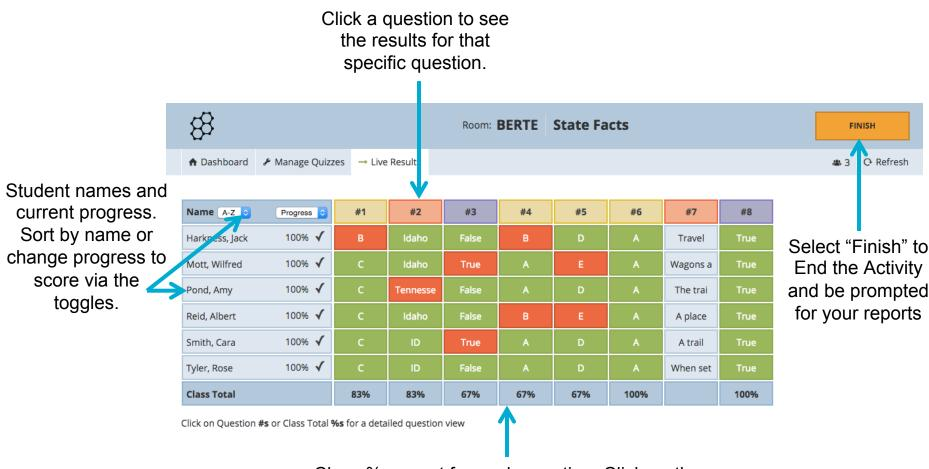




Students can navigate through the quiz one question at a time, forwards or backwards.

### Student Paced Quiz - What You See





Class % correct for each question. Click on the field to go to a detailed view of the question

<sup>\*</sup> Results will constantly refresh as students navigate through the quiz!

# Teacher Paced Quiz - What Students See Ssocrative

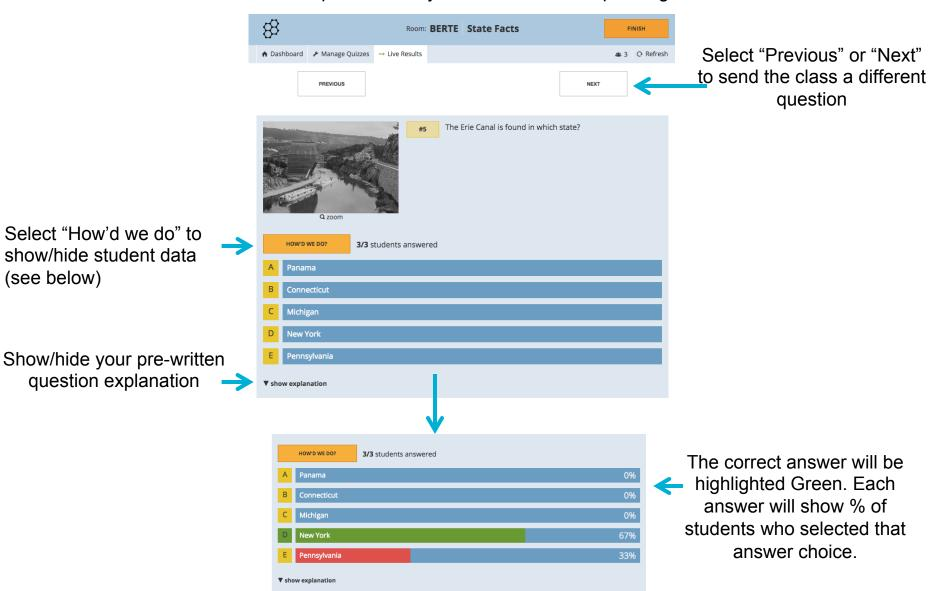
Students will see the question with answer choices below:

	83		Room: BERTE 5 of 8	
				○ Refresh
The image you uploaded when you created the quiz	u <del></del>		The Erie Canal is found in which state?	The Question Stem
Students ca to zoom in o picture			Q zoom	
·		A	Panama	
		В	Connecticut	
When a student		С	Michigan	
selects an answer		D	New York	
Choice it will turn bit	u <del>c</del>	E	Pennsylvania	
			Students select "S  submit answer  to send their c  teacher. Student  the "Waiting for Te	choice to the is will then see

### Teacher Paced Quiz – What You See



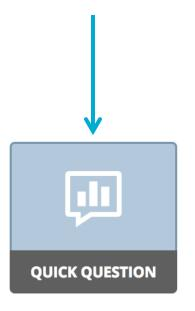
Your screen will show the current question that your students are responding to:



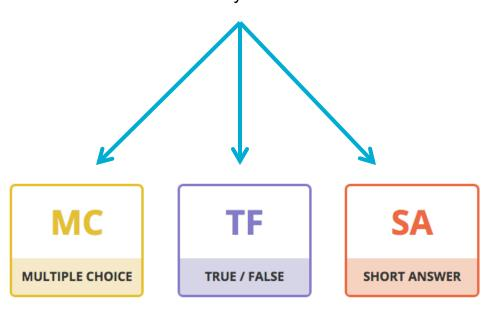


#### Send a Quick Question in just 2 clicks!

**1.** Select "Quick Question" from your Teacher Dashboard.



**2.** Select the question type that you want to send to your students



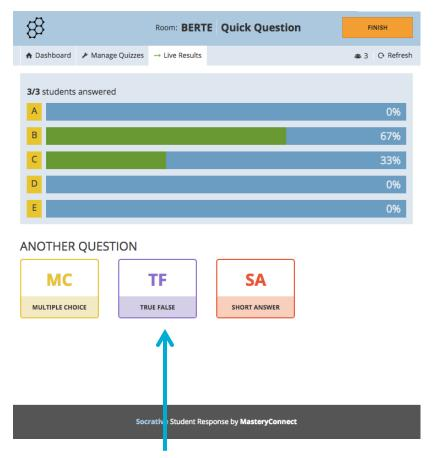
# Quick Question – Multiple Choice







Student View Select your Answer Choice then select "Submit Answer"



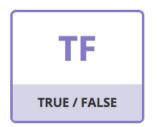


Select to send another Quick Question

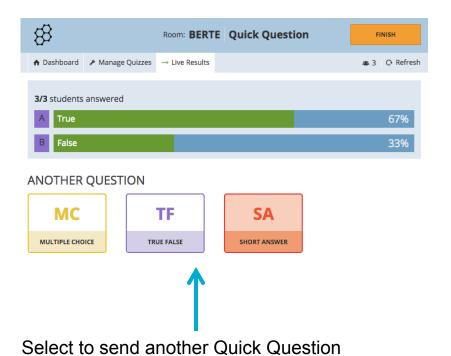
### Quick Question – True/False

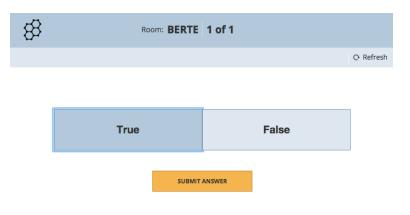


Teacher View Instant Results



Student View
Select your Answer Choice
then select "Submit Answer"

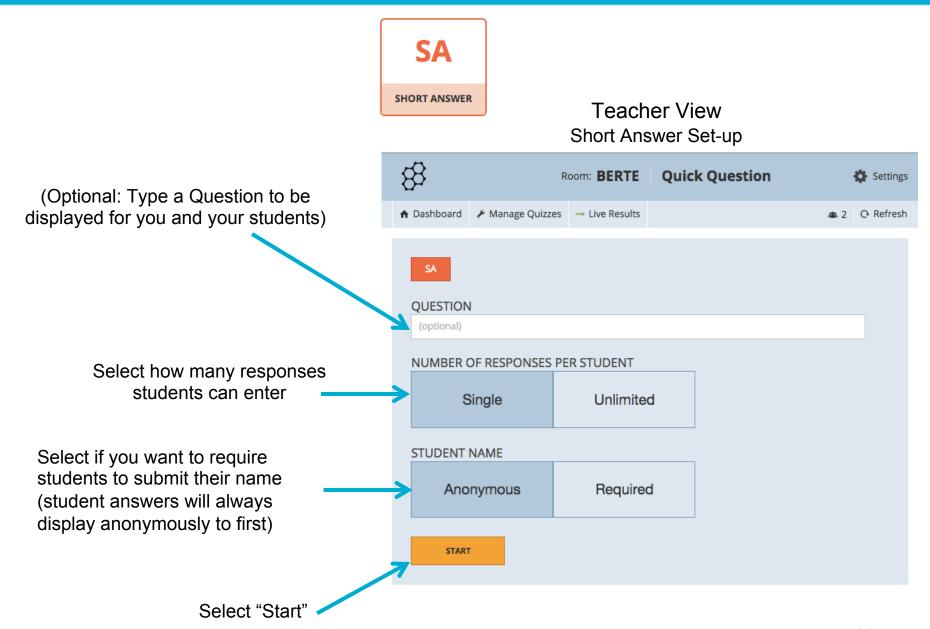




Socrative Student Response by MasteryConnect

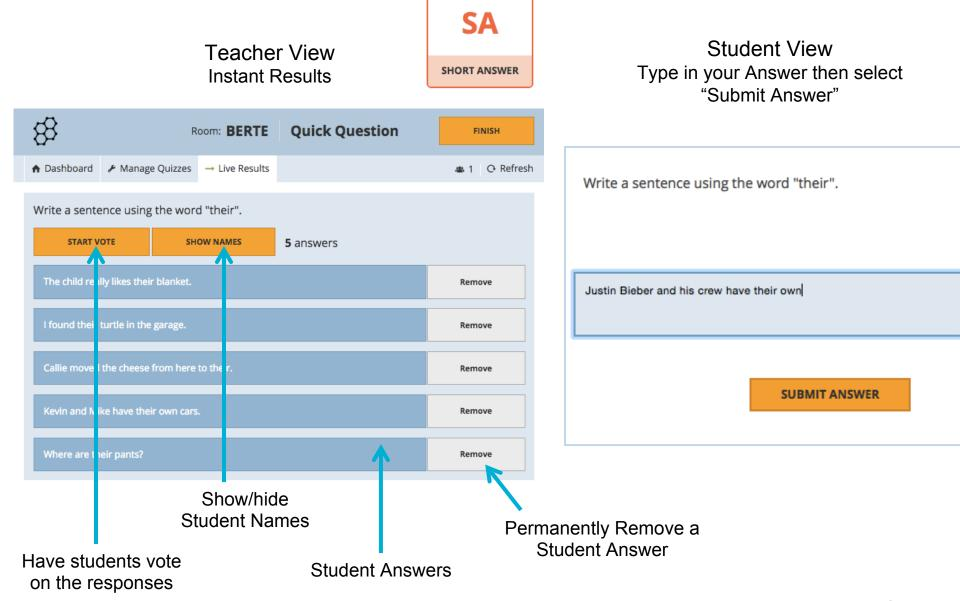
### Quick Question – Short Answer





# Quick Question - Short Answer





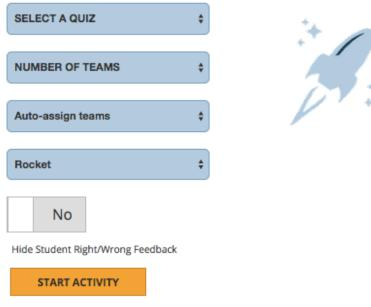
# Space Race




From your dashboard, select "Space Race"



Choose a Quiz, Number of Teams, Assign Team Colors and Disable or Enable Immediate Feedback, then "Start Activity".



Watch the Rockets race as students work individually or in teams to answer questions!



### **Exit Ticket**



Select "Exit Ticket" from your Teacher Dashboard:



Students will be sent the pre-set 3 question formative assessment:

Enter Last Name, First Name (pop-up box)

- 1. How well did you understand today's material?
  - A. Totally got it.
  - B. Pretty well.
  - C. Not very well.
  - D. Not at all.
- 2. What did you learn in today's class? (Opportunity for students to put in their own words the main takeaways from class. Your opportunity to make sure they recognized all your learning objectives.)
- 3. Please answer the teacher's question.

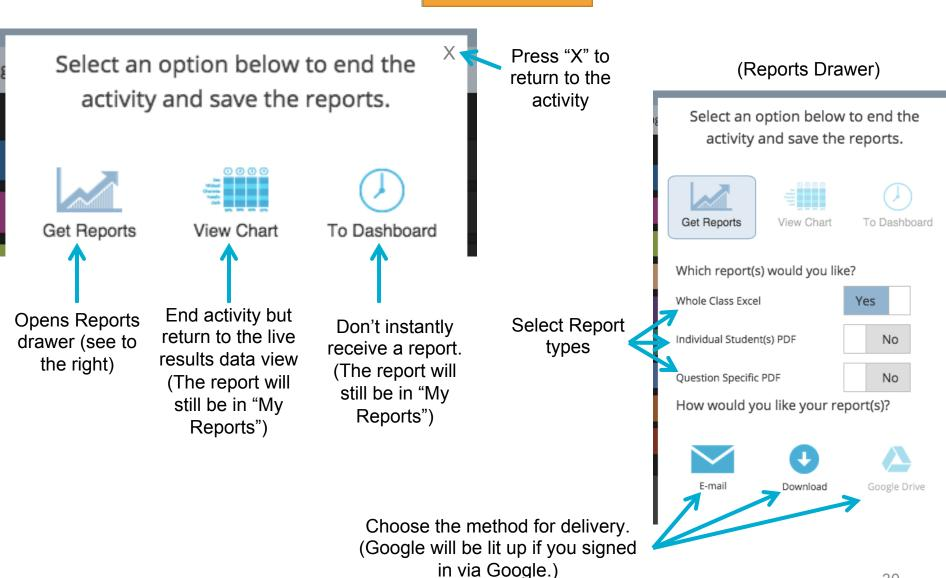
  (Opportunity for you to ask any question that's relevant in the moment)

### Reports



Once you've completed an activity select

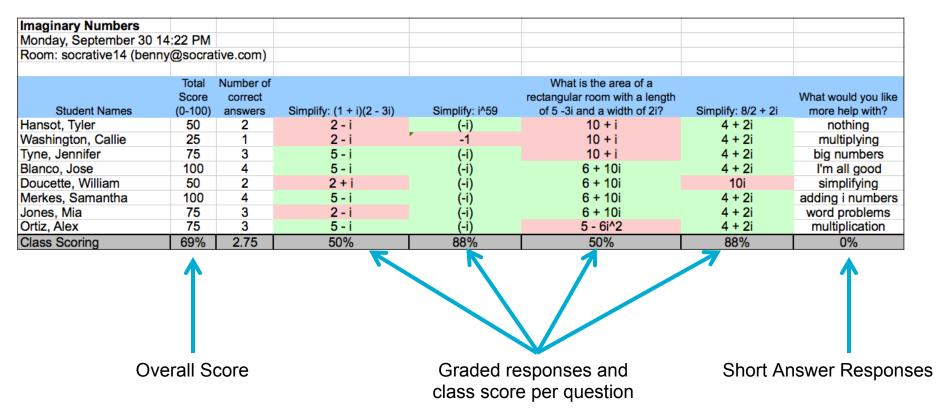
**FINISH** 



### Report Types

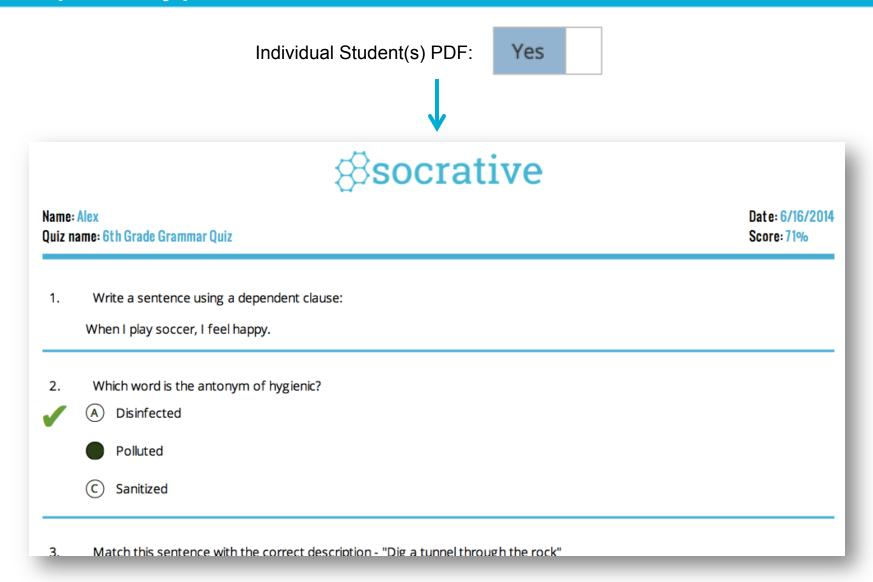






### Report Types

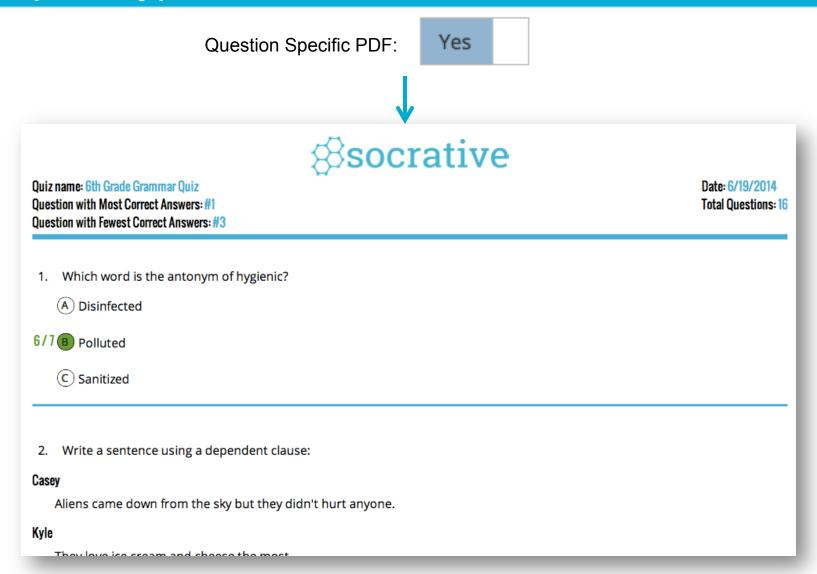




You will receive a graded quiz for every student! Perfect for emailing, or printing and handing back.

### Report Types





This report will include the data for every question in the quiz, including short answer!

