STATE OF NORTH CAROLINA/ASHEVILLE CITY SCHOOLS

REQUEST FOR BIDS #148-MAINT-016

PROJECT: Asheville Middle School Concrete Slab PROJECT

USING AGENCY: Asheville City Schools ISSUE DATE: 4/20/2022

Bids subject to the conditions made a part hereof will be received until 2:00 pm, Wednesday, May 4, 2022, for furnishing all labor, materials, equipment, and services incidental and implied, for completion of the project described herein.

All Bids must be sent to the Purchasing Clerk at the address or email address provided below:

Asheville City Schools

Attn: Chris Pohlman, Purchasing Phone: 828-350-6101 85 Mountain Street Fax: 828-251-4915

Asheville, NC 28801 Email: chris.pohlman@acsgmail.net

Direct inquiries concerning this Request for Bids to:

Bidding and document questions: Chris Pohlman, Purchasing Clerk Office: 828-350-6101

Specifications and technical questions:

Tim Shelton, Maintenance Director Mobile: 828-713-6430

THE PROCUREMENT PROCESS

The following is a general description of the process by which a firm will be selected to provide services.

- 1. Request for Bids is issued to prospective contractors.
- 2. The deadline for written questions is three days prior to the due date.
- 3. Bids shall be signed and dated by an official authorized to bind the firm. Unsigned bids will not be considered.
- 4. All bids must be received by the issuing agency not later than the date and time specified on the cover sheet of this Request for Bids.
- 5. Bids will be evaluated according to completeness, content, experience with similar projects, ability of the offeror and its staff, and cost. Award of a contract to one offeror does not mean that the other bids lacked merit, but that, all factors considered, the selected bid was deemed most advantageous to the State.
- 6. Bidders are cautioned that this is a request for bids, not a request to contract, and Asheville City Schools reserves the right to reject any and all unqualified offers when such rejection is deemed to be in the best interest of Asheville City Schools.

BID FORM

#148-MAINT-016

Asheville Middle School Concrete Slab PROJECT DUE DATE: 5/4/2022 by 2:00PM

The undersigned having carefully read and considered the terms and conditions of the Contract Documents for Asheville Middle School Concrete Slab Project for Asheville City Schools, North Carolina, does hereby offer to perform such services on behalf of the District, of the type and quality and in the manner described, and subject to and in accordance with the terms and conditions set forth in the Contract Documents at the rates on the Bid Forms hereinafter set forth

Offeror:			
Address:			
		Phone:	
Fed ID No:	MBE Status:	Fax:	
Email:			
By: (Signature)		Date:	
Printed Name		Title:	
agrees, if this bid is accepted	d, to furnish the subject services fo		
Additional Information, if	\$applicable (attach extra sheets as	Total needed):	
			

END OF BID FORM

1. SCOPE OF WORK

The purpose of this solicitation is to request Bids for laying a concrete slab for athletic bleachers that will be installed in the future. The athletic bleachers are not a part of this solicitation. The concrete slab to be laid is 141' long and 25' 2" wide. Additional specifications can be found on the prosed drawings, which can be found as Attachment A to this solicitation.

The Contractor shall furnish all labor, material, tools, equipment, transportation, insurance, and incidentals necessary to perform the work described herein.

2. **CONDITIONS**

Each Bidder shall fully acquaint itself with conditions relating to the scope and restrictions attending the execution of the work under Contract. Bidders shall thoroughly examine and be familiar with the Specifications.

It is also expected that the Bidders will obtain information concerning the conditions at locations that may affect its work. The failure or omission of any Bidder to receive or examine any form, instrument, addendum or other document, or to acquaint itself with existing conditions, shall in no way relieve it of any obligations with respect to its Bid or to the Contract.

The Bidder shall make its own determination as to conditions and shall assume all risk and responsibility and shall complete the work in and under conditions it may encounter or create, without extra cost to Asheville City Schools.

3. QUALITY OF WORK

All work shall be performed in a good and professional manner by skilled, experienced workers. Asheville City Schools shall be responsible for determining the quality of work, and may notify the Contractor of the same.

4. SAFETY REGULATIONS:

The Contractor shall adhere to the rules, regulations, and interpretations of all state, federal, and local laws that pertain to workers and site safety. This to include OSHA 1910, General Construction, or those regulations mandated by these specifications.

5. **NONDISCRIMINATION**

The Contractor shall not discriminate against any person because of race, sex, age, creed, color, religion or national origin.

6. HISTORICALLY UNDERUTILLIZED BUSINESSES

Pursuant to General Statute 143-48 and Executive Order #150, Asheville City Schools invited and encourages participation in this procurement process by businesses owned by minorities, women, disabled, disabled business enterprises and non-profit work centers for the blind and severely disabled.

7. COMPLIANCE

The Contractor shall comply with all laws, ordinances, codes, rules, regulations, and licensing requirements (permits) that are applicable to the conduct of its business, including those of federal, state, and local agencies having jurisdiction and/or authority.

The Contractor shall obtain all licenses and permits required to execute contract by authorities that have jurisdiction.

8. **INDEMNITY**

The Contractor will indemnify and save harmless Asheville City Schools, its officers, agents, servants, and employees from and against any and all suits, actions, legal proceedings, claims, demands, damages, costs, expenses, and attorneys' fees to the extent resulting from a willful or negligent act or omission of the Contractor, its officers, agents, servants, and employees in the performance of this Contract; provided, however, that the Contractor shall not be liable for any suits, actions, legal proceedings, claims, demands, damages, costs, expenses and attorneys' fees arising out of the award of this Contract or a willful or negligent act or omission of the Asheville City Schools, its officers, agents, servants and employees.

9. **INSURANCE**

If awarded a contract, the Bidder will provide a Certificate of Liability Insurance naming the District as additional insured. The issuing insurer must provide 30 days written notice to the District of the expiration of the insurance. As a minimum, the Contractor shall provide and maintain the following coverage and limits:

- Workers' Compensation Insurance, including Employer's Liability with limits of \$250,000 each accident.
 The Aggregate Limit will not be less than \$2,000,000.
- Property Damage Insurance, including Liability Coverage, with a per occurrence limit of \$1,000,000. The Aggregate Limit will not be less than \$2,000,000

Providing and maintaining adequate insurance coverage is a material obligation of the contractor and is of the essence of this contract. All such insurance shall meet all laws of the State of North Carolina. Such insurance coverage shall be obtained from companies that are authorized to provide such coverage and that are authorized by the Commissioner of Insurance to do business in North Carolina. The Contractor shall at all times comply with the terms of such insurance policies, and all requirements of the insurer under any such insurance policies, except as they may conflict with existing North Carolina laws or this contract. The limits of coverage under each insurance policy maintained by the contractor shall not be interpreted as limiting the contractor's liability and obligations under the contract.

To the extent permitted by law, all or any part of any required insurance coverages may be provided under a plan or plans of self-insurance. The coverages may be provided by the Contractor's parent corporation.

10. PERFORMANCE AND DEFAULT

If, through any cause, the Contractor shall fail to fulfill in timely and proper manner the obligations under this agreement, Asheville City Schools shall thereupon have the right to terminate this contract by giving written notice to the Contractor and specifying the effective date thereof. In that event, all finished or unfinished deliverable items under this contract prepared by the Contractor shall, at the option of Asheville City Schools, become its property, and the Contractor shall be entitled to receive just and equitable compensation for any satisfactory work completed on such materials.

In case of default by the Contractor, Asheville City Schools may procure the services from other sources and hold the Contractor responsible for any excess cost occasioned thereby.

Upon the entering of a judgment of bankruptcy of insolvency by or against the Contractor, the Agency may terminate this contract for cause.

Neither party shall be deemed to be in default of its obligations hereunder if and so long as it is prevented from performing such obligations by any act of war, hostile foreign action, nuclear explosion, riot, strikes, civil insurrection, earthquake, hurricane, tornado, or other catastrophic natural event or act of God.

11. **TERMINATION**:

Asheville City Schools may terminate this agreement at any time by 15 days' notice in writing to the Contractor. If the contract is terminated by Asheville City Schools as provided herein, the Contractor shall be paid for services satisfactorily completed, less payment or compensation previously made.

12. SALES AND USE TAX

The North Carolina General Assembly has amended the Statute to provide refunds of sales and use tax to local school units in accordance with the provisions of G.S. 105-164. 14(c) effective with tax paid on or after July 1, 1998.

These refunds are to include the "sales and use taxes paid by contractors on building materials, supplies, fixtures and equipment that become a part of or annexed to a building or structure that is owned or leased by the governmental entity and is being erected, altered or repaired for use by the governmental entity (G.S. 105-164.14)."

Sales and Use Tax Technical Bulletin Section 18-2F specifies: "To substantiate a refund claim for sales or use taxes paid on purchases of building materials, supplies, fixtures and equipment by its contractor, the claimant must secure from such contractor certified statements setting forth all of the following information:

- a. the date the property was purchased;
- b. the type of property purchased;
- c. the project for which the property was used;
- d. if the property was purchased in this State, the county in which it was purchased;
- e. if the property was not purchased in this State, the county in which the property was used; and
- f. the amount of sales and use taxes paid.

In the event the contractor makes several purchases from the same vendor, such certified statement must indicate the invoice numbers, the inclusive dates of the invoices, the total amount of the invoices and the State and local sales and use taxes paid thereon. Such statement must also include the cost of any tangible personal property withdrawn from the contractor's warehouse stock and the amount of sales and use tax paid thereon by the contractor. Similar certified statements by his subcontractors must be obtained by the general contractor and furnished to the claimant. Any local sales or use taxes must be shown separately from the State sales or use taxes. The contractor's statements must not contain sales or use taxes paid on purchases of tangible personal property purchased by such contractors for use in performing the contract which does not annex to, affix to or in some manner become a part of the building or structure that is owned or leased by a governmental agency and is being erected, altered or repaired for use by a governmental entity as defined by G.S. 105-164.14(c). Examples of property on which sales or use tax has been paid by the contractor and which shall not be included in the contractor's statement are scaffolding, forms for concrete, fuel for the operation of machinery and equipment, tools, repair parts and equipment rentals.

13. TRANSFERABILITY OF CONTRACT

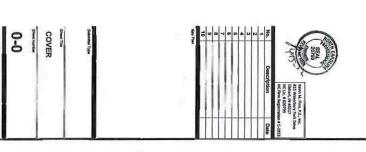
Other than by operation of law, no assignment of the Contract or any right accruing under this Contract shall be made in whole or in part by the Contractor without the express written consent of Asheville City Schools, which consent shall not be unreasonably withheld; however, in the event of an assignment, the assignee shall assume the liability of the Contractor.

DECKING	CHANLINK FENCE	CHAIR	BACKREST	FRONT SKIRT (RISER)	RISERBOARD	SEATBOARD		0
0	Г	Г		Ť	T		BLACK	GRANDSTAND FINISHES
MIL	SA				Г		BLUE	ğ
П	VAN				Г		GOLD	Z
SRD	IZEL						GREEN	B
	-	Г	П				MAROON	卫
SS			Г				NAVY	호
8	0						ORANGE	点
	BU						PURPLE	00
AN	Š						RED	
00/S	SN						GRANITE	
98	2						PC TBD	
					0	0	ANODIZED	
		0	0	0			N/A	

ALINE TENGE OLL WANGE PLACK BLUE GOLD GREEN MAROON INAY ORANGE PURPLE RED GRANITE PC TBD MADDIZED MADDIZED			8	2/00	W		8	SS		SRD		Ę	0	CINC
SOLO DE DE LACK BLUE GOLD GREEN MAROON NAWY ORANGE PURPLE GRAD FED GRAMITE FC TBD ANODIZED			٦	S	Š	BLA	0		ľ	132	SA	3		NLINK FENCE
BLACK BLUE GOLD GREEN MAROON NAWY ORANGE PURPLE RED GRANITE PC TBD	0													
BLACK BLUE GOLD GREEN MAROON INAY ORANIGE PURPLE RED GRANITE GRANITE FC TBD ANODIZED	0													REST
BLACK BLUE GOLD GREEN MAROON NAWY ORANGE PURPLE RED GRANITE PC TBD	0													IT SKIRT (RISER)
BLACK BLUE GOLD GREEN MAROON NAVY ORANGE PURPLE RED GRANITE PC TBD		0	8											Š
BLUE GOLD GREEN MAROON NAVY ORANGE PURPLE RED GRANITE PC TBD ANODIZED		0												BOARD
	N/A	ANODIZED	PC TBD	GRANITE	RED	PURPLE	ORANGE	NAVY	MAROON	GREEN	GOLD	BLUE	BLACK	

PROJECT #P24296.1A

DRAWING REVIEW CONTROL APPROPRIAL ROSE APPROPRIATE APPROPRIATE APPROPRIATE APPROPRIATE	2										THE REAL PROPERTY AND ADDRESS OF THE PARTY AND	-		
PRAMING REVIEW Color Ordinames Color Ordin	DOLONG AND	A-10 SIDE RAIL DETAILS	172	2.007	7.990	2.0%2	200.1	0.000	0.070	200.0	1.2.1	0.000	Cult.	
PARAWING REVIEW PROPERTY PR	Protect Physical	A-9 RAIL DETAILS	161	2 887	2000	CV3 2	1 262	2030	0 075	0 080	1 270	0 20 0	(in)	
PRAMING REVIEW CORPORAL ASSET: CORPORAL AS		A-8 SIDE RAIL DETAILS	126	0.929	0.655	0.687	0.637	0.693	0.975	0.982	0.905	0.255	rx(in)	the street, because of
CRMANCE COLOR CO	ASHEVILLE,NC	A-7 DECK DETAILS	125			2000000	2000000	200000000000000000000000000000000000000	The state of the s					
Control Cont		A-6 SPLICES	122	2,906			1,479	0.632	0.578	0.460	0.933	0.299	Sy(in)	
Comparison Com		A-4 HANDICAPPED SECTION	114262	1.30*	1.1.14	1.501	0.000	0.002	0.070	0.700	0.000	5.10	C. Links	
Control Cont	ASHEVILLE MIDDLE SCH	A-3 SECTION	156593	1004	1 110	1 501	0 605	0 623	2520	0.460	מתמ	0 121	5 (2.2)	REVISE AND RESUBINT
Control Cont	radius.	A-2 END ELEVATION	156593	0.557	0.404	0.535	0.389	0.632	0.578	0.460	0.370	0.049	Sm(in3)	
Control Cont		A-1.3 SEATBOARD & RAIL LAYOUT	278615						-	11000				APPROVED AS NOTED
Companies Comp		A-1.2 PLANK LAYOUT	278615	13.802	13.423	23.762	3.606	0.600	0.826	0.657	1.453	0.341	L (in*)	The control of the co
Control Cont	THE PURCHOR	A-1.1 FRAMING PLAN	278615	1.428	0.542	0.040	0.422	0.000	0.020	0.007	0.721		(111) 30	1 ASSOCIATION OF THE PROPERTY
DRAWNO NDEX	NACES LEIGH	A-1 SEATING PLAN	278615		2	200	0.00	0 000	0000	2000	707	1	1 (5.4)	
Control Cont		F-1 FOUNDATION LAYOUT	278615	1.656	1.497	1.792	1.040	0.800	0.869	0.680	0.887	0.472	A (in²)	APPLICABLE APPROVAL BOX.
DRAWING REVIEW — 0.01 O.2 O.4 0.1 0.1 0.1 O.5 A. C. 1 J. C. 1 J. C. 1 J. DRAWING INDEX / APPROVAL ACENTS, AND DETALLS, FOR CONFORMANCE 90.00 0.42 0.01 0.02 0.01 0.02 0.01 0.02 0.01 0.00 DESCRIPTION 0.00 DWG. NO. SHEET DESCRIPTION REVIEW THESE FLANTS, AND DETALLS, FOR CONFORMANCE Summark Summark <td>Phone: 502-634-3626</td> <td>0-1 DESIGN SPECIFICATIONS</td> <td>278614</td> <td></td> <td></td> <td></td> <td>-</td> <td>TANDAM.</td> <td>Ches dans secto/hors</td> <td>THOSE SOURCE</td> <td>The second second second</td> <td>TOTAL STREET</td> <td></td> <td>TO YOUR ORDER WITH DANI CLATION CORPORATION. MAKE</td>	Phone: 502-634-3626	0-1 DESIGN SPECIFICATIONS	278614				-	TANDAM.	Ches dans secto/hors	THOSE SOURCE	The second second second	TOTAL STREET		TO YOUR ORDER WITH DANI CLATION CORPORATION. MAKE
DRAWING REVIEW DRAWING REVIEW ONLY DRAWING NO. SHEET DESCRIPTION DRAWING NO. SHEET DESCRIPTION DANT CL	ASSO BURNEY OF THE PARTY OF THE	0-0 COVER SHEET	278614	OBSORING	COMPONIO	POOREGOAD	CHARGETTIS	101. 40	ACHICAL TRACKS - POLICY	ADMICH THERDS	MONTH PUNCTION	CHOCK BRACE		PLEASE REVIEW THESE PLANS AND DETAILS FOR CONFORMANCE
DRAWMS NDEX		O. SHEET DESCRIPTION	DWG. N	020	021	012	10222	137	043	032	010	042	CONCINC	/ APPROVAL
	WIN HOLD HAVE	DRAWING INDEX	Ī]	_	<u>ئ</u>	0	0	0			STUTON	DRAWING REVIEW




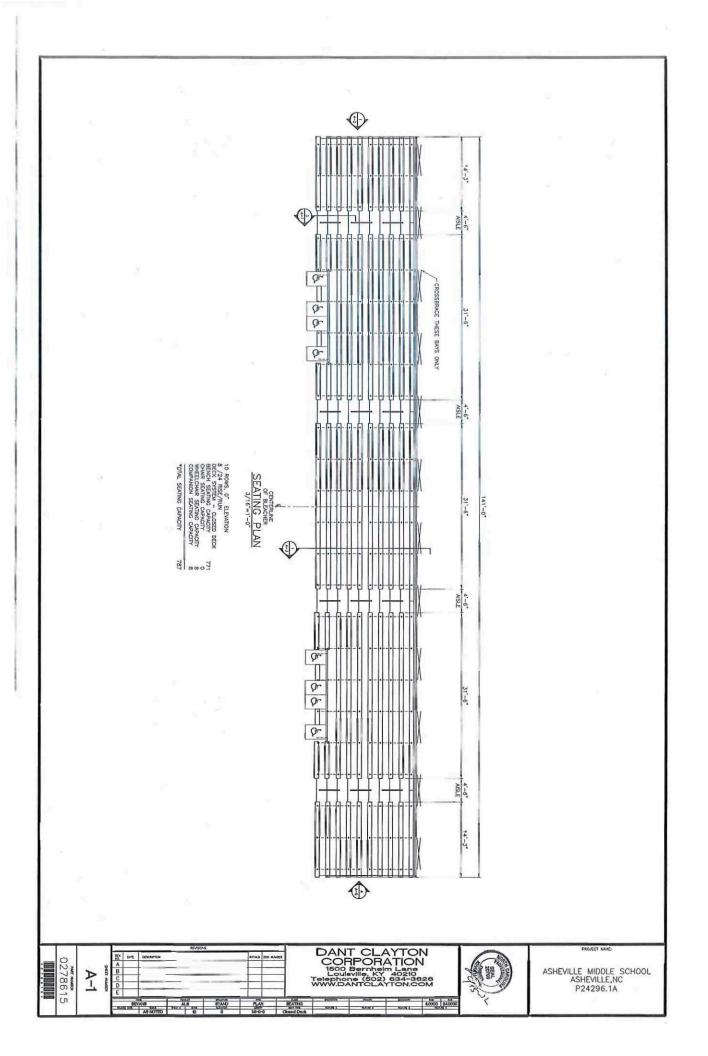
PROJECT GENERAL NOTES AND SPECIFICATIONS

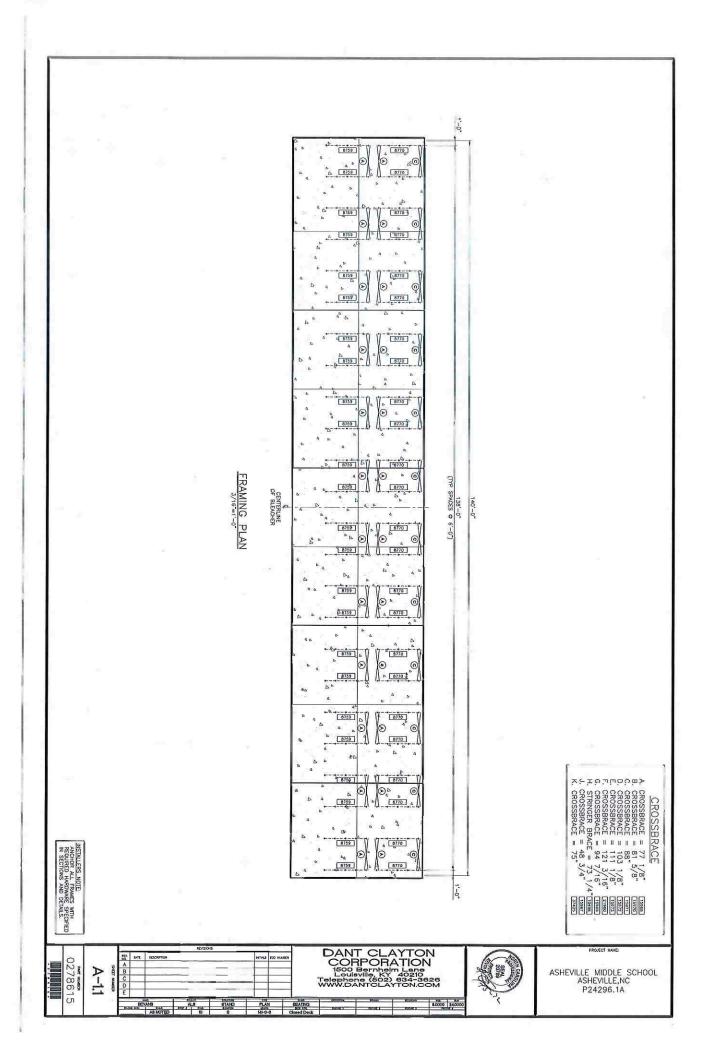
20 PSF TRIMULADOR 1.2 MPORTIANCE FACTOR 20 LE CONCENTRATED LATERAL LOAD 20 LEFT UNIFORM LATERAL LOAD 20 LEFT UNIFORM LATERAL LOAD	SEISMIC LOAD SITE CLASS USE GROUP DESIGN CATEGORY S.e. 0.078 Ste. 0.078 SD.e. 0.119 SD.e.	EL TO SEATS	DESIGN AND CONSTRUCTION 4. ALL DESIGN, MATERIALS AND WORKMANSHIP SMALL BE IN ACCORDANCE WITH THE FOLLOWING CODES AND REFERENCED DOCUMENTS: A 2011 NO STATE BUILDING CODE B. 2015 NITERNATIONAL BUILDING CODE C. ACGET AND MAINIMUM DESIGNAL WORK FOR BUILDINGS AND OTHER STRUCTURES C. ACGET AND MAINIMUM DESIGNAL WORK FOR BUILDINGS AND OTHER STRUCTURES C. ACGET AND MAINIMUM DESIGNAL PRINCIPLES D. CO 2010 - STANDARD FOR BLEACHERS, FOLDING AND TELESCOPIC SEATING AND GRANGSTANDS E. ACG MAINIMUM CODES FOR STRUCTURAL CONCRETE A. APPLY TO ADA STANDARDS FOR ACCESSIBLE DESIGN I. OAD IN A STANDARDS FOR ACCESSIBLE DESIGN I. OAD AND STANDARDS FOR ACCESSIBLE DESIGN		GENERAL INFORMATION 1. ALL DIMENSIONS AND ASSUMED ENSTING CONDITIONS ARE TO BE PELD VERTIED. 1. THE STRUCTURE SHALL BE ADEQUATELY BRACED FOR WIND AND CONSTRUCTION MODES UNTIL ALL STRUCTURAL BEADERTS, SEAT, AND POOTDOMOSE WAVE BEEN LOCALINETY ATTA-ABLD. 1. RIGHT OR LEFT ORE LEFT ORBITATION OF ANY AND POOTDOMOSE WAVE BEEN LOCALINED BY FACING THE BLEACHERS FROM THE AREINA AREA. 1. THILDE PACKING LIST WITH INSTALLATION DRAWNING FOR EASE OF INSTALLATION. 1. SOME DIMENSIONS SHOWN FOR ALUMINUM EXTRUSIONS ARE NOMINAL ACTUAL DIMENSIONS MAY VARY. 1. ALL UNDERGROUND UTLITIES ARE TO BE LOCATION ADMINANCE DIMENS REVIEW ALL WORDERS TO PLAYBOATTOM SECONDATION SHALL NOT BE PROCESS. PRIOR TO POLYMONIA DESCRIPTIONS ADMINANCE MEMBERS PRIOR TO POLYMONIA DESCRIPTIONS ADMINANCE MEMBERS PRIOR TO POLYMONIA DESCRIPTIONS ADMINISTRATION SHALL NOT BE PROCESSED AND MARKED TO THE PROCESSES PRIOR TO POLYMONIA DESCRIPTIONS ADMINISTRATION SHALL NOT BE PROCESSED FROM TO POLYMONIA DESCRIPTIONS ADMINISTRATION SHALL NOT BE PROCESSED FROM TO POLYMONIA DESCRIPTIONS ADMINISTRATION SHALL NOT BE PROCESSED FROM TO POLYMONIA DESCRIPTIONS ADMINISTRATION SHALL NOT BE PROCESSED.
PUST-INSTALED ANCHORS SHALL INCLUDE ALL DHESIVE ANCHORS / DOWELS, DOWNSICH ANCHORS AND SCREW MACHORS. 2. INSTALL POST-INSTALED ANCHORS IN ACCORDANCE MITH E MANUFACTURERS 2. INSTALL POST-INSTALLED ANCHORS IN ACCORDANCE MITH E MANUFACTURERS 3. ADHESIX E ANCHORS SHALL ES OFF THE FOLLOWING, UNC. 4. DEWALT ACCOMPLICES ESR-ACZY) 6. ANCHORS SHALL ES CALLES OURSON STEEL THERADED RODS PER THE MANUFACTURERS IS CHES INDEED SEED ANCHORS. 4. EDANGON, MACHORS SHALL ES ONE OF THE FOLLOWING, UNC. 4. EDANGON, MACHORS SHALL ES ONE OF THE FOLLOWING, UNC. 6. ANCHORS SHALL ES ONE OF THE FOLLOWING, UNC. 6. ANCHORS SHALL ES ONE OF THE FOLLOWING, UNC. 6. ANCHORS SHALL ES ONE OF THE FOLLOWING, UNC. 6. ANCHORS SHALL ES ONE OF THE FOLLOWING, UNC. 6. ANCHORS SHALL ES ONE OF THE FOLLOWING, UNC. 6. ANCHORS SHALL ES ONE OF THE FOLLOWING, UNC. 6. ANCHORS SHALL ES ONE OF THE FOLLOWING, UNC. 6. ANCHORS SHALL ES ONE OF THE FOLLOWING, UNC. 6. ANCHORS SHALL ES ONE OF THE FOLLOWING, UNC. 6. ANCHORS SHALL ES ONE OF THE FOLLOWING, UNC. 6. ANCHORS SHALL ES ONE OF THE FOLLOWING, UNC. 6. ANCHORS SHALL ES ONE OF THE FOLLOWING, UNC. 6. ANCHORS SHALL ES ONE OF THE FOLLOWING, UNC. 6. ANCHORS SHALL ES ONE OF THE FOLLOWING, UNC. 6. ANCHORS SHALL ES ONE OF THE FOLLOWING, UNC. 6. ANCHORS SHALL ES ONE OF THE FOLLOWING, UNC. 6. ANCHORS SHALL ES ONE OF THE FOLLOWING, UNC. 6. ANCHORS SHALL ES ONE OF THE FOLLOWING, UNC. 6. ANCHORS SHALL ES ONE OF THE FOLLOWING, UNC. 6. ANCHORS SHALL ES ONE OF THE FOLLOWING, UNC. 6. ANCHORS SHALL ES ONE OF THE FOLLOWING, UNC. 6. ANCHORS SHALL ES ONE OF THE FOLLOWING, UNC. 6. ANCHORS SHALL ES ONE OF THE FOLLOWING, UNC. 7. ANCHORS SHALL ES ONE OF THE FOLLOWING, UNC. 8. ANCHORS SHALL ES ONE OF THE FOLLOWING, UNC. 9. ANCHORS SHALL ES ONE OF THE FOLLOWING, UNC. 9. ANCHORS SHALL ES ONE OF THE FOLLOWING, UNC. 10. ANCHORS SHALL ES ONE OF THE FOLLOWING, UNC. 10. ANCHORS SHALL ES ONE OF THE FOLLOWING, UNC. 10. ANCHORS SHALL ES ONE OF THE	NON-SHRINK GROUT 4. GROUT SHALL BE A NON-METALLIC, SHRINKAGE RESISTANT (MEB) TESTED IN COORDENAGE WITH THE LITEST DOTTON OF ANTIN CEST ON COORDENAGE WITH THE LITEST DOTTON OF ANTIN CEST ON COORDENAGE COORDENA	10. IN HOT WEATHER CONDITIONS, MIXING, PLACING, PNISHING, CURING AND PROTECTION OF CONCRETE SHALL BE PERFORMED IN ACCORDANCE WITH THE LATEST EDITION OF CONCRETE SHALL BE REFORMED IN ACCORDANCE WITH THE LAST EDITIONS OF THE THAN THOSE INDICATED ON THE DRAWINGS SHALL BE SUBMITTED TO THE STRUCTURAL EXCHEER POR BEACHING. 12. SUMP FOR PUMPED CONCRETE SHALL BE MEASURED AT POINT OF DISCHARGE. 13. NORMAL WEIGHT CONCRETE SHALL HAVE THE PROPERTIES AS SHOWN BELOW. COMPRESSING STRENGTH ZEE DAYS): 4000PSI MAXIMUM WATERCEMENTIOUS MATERIALS RATIO: 0.45 MAXIMUM WATERCEMENTIOUS MATERIALS RATIO: 0.45 MAXIMUM COASES ACGREGATE SIZE: 1 NICH ARI CONTENT: 6% 4-1%	IN CASE OF A DISCREPANCY, THE PLANS AND SPECIFICATIONS SHALL GOVERN. CHARTY SHALL CONFORM TO ASTR CISQ, TYPE I, EVALUATE BY MICH CONFORM TO ASTR CISQ, TYPE I, FLY ASH SHALL CONFORM TO ASTR CISC, CLUSS CORF. THE RATIO OF THE ANALYTIC SPECIAL SHALL CONFORM TO ASTR CISC, SALLYOF EVERED AS PECAPY. 5. NORMAL WEIGHT AGREGATISE SHALL CONFORM TO ASTR CISC, WATER-REDUCING ADMITTURES SHALL CONFORM TO ASTR CISC, WATER-REDUCING ADMITTURES SHALL CONFORM TO ASTR CISC, ASE-ETTENBUR OF THE MANUFACTURES TO BE COMPATIBLE WITH OTHER ADMITTURES. CALCIMA CHORDE CANSTAULES OF ADMITTURES CONFAINING MORE THAN 0.1 PERCENT CHARGINE FOND THOSE, MARKET PLANS OF A STREET CHARGE ON THE CONFORM THE ARETER CONTROLLED AS A STREET COMMENTANCE OF THE CONFORM THE ARETER CONTROLLED AS A STREET COMMENTANCE OF THE CONFORM THE ARETER CONTROLLED AS A STREET COMMENTANCE OF THE CONFORM THE ARETER CONTROLLED AS A STREET COMMENTANCE OF THE CONFORM THE CONFORM THE CONFORM THE CONFORMATION OF THE CONFOR	ALCOWALE BECARDO: 1000 PSF ALCOWALE BECARDO: 1000 PSF CONCRETE CONCRETE CONCRETE CONCRETE L. REINFORCED CONCRETE HAS BEEN DESIGNED IN ACCORDANCE WITH THE BUILDING CODE REQUIREMENTS POR STRUCTURAL CONCRETE (ACI 318) AND COMMENTARY (ACI 318). AND PLACEMO OF CONCRETE SALL CONFORM TO THE ATTENTION OF THE SPECIFICATIONS OF STRUCTURAL CONFORM TO THE ATTENTION OF THE SPECIFICATIONS OF STRUCTURAL CONFORM TO THE ATTENTION OF THE SPECIFICATIONS OF STRUCTURAL CONFORM TO THE ATTENTION OF THE SPECIFICATIONS OF STRUCTURAL CONFORM TO THE ATTENTION OF THE SPECIFICATIONS OF STRUCTURAL CONFORM TO THE ATTENTION OF THE SPECIFICATIONS OF STRUCTURAL CONFORM TO THE ATTENTION OF THE SPECIFICATIONS OF STRUCTURAL CONFORM TO THE ATTENTION OF THE SPECIFICATIONS OF STRUCTURAL CONFORM TO THE ATTENTION OF THE SPECIFICATIONS OF STRUCTURAL CONFORM TO THE ATTENTION OF THE SPECIFICATIONS OF STRUCTURAL CONFORM TO THE ATTENTION OF THE SPECIFICATIONS OF STRUCTURAL CONFORMATION OF THE SPECIFICATION OF THE SPECIFIC	
GRABALIS & INNORALIS 506:174 OR 6081-76	COLORATION, THESE STAINS BECOME LESS NOTICEABLE OVER TIME BY NORMAN SECONDELETS AND STREEM STAINS HAVE NO EFFECT ON PERFORMANCE OR STRENGTH OF THE MATERIAL. 12. ALUMINUM MATERIALS. SHAPE PROTEDARDS & SEATEDARDS RISERBOARDS RISERBOARDS GUARDRALLS & GUARDRALL POST GUARDRALL POST GUARDRALLS & GUARDRALL POST GUARDRALLS & GUARDRALL POST GUARDRALL POST GUAR	7. BND CHOS FOR SENTIONARDS & FOOTDONEDS SHALL BE FIELD APPLIED OUT RUBBER MALLET. ALLIM THE ATTRICAMENT SHALL BE MODE BY DRIVING BND CHAPS IN PLACE WITH A RUBBER MALLET. B. GALVANIZED CHAM LINK FROME TO HAVE BAC CODE WIRE. BLACK VINYL CHAM. B. GALVANIZED CHAM LINK FROME TO HAVE BAC CODE WIRE WAS COPING FOR A SOA FINISH DIAMETER. B. SPLIZES SHALL BE ALLONGO ONLY I COLTIONS SPECIFICALLY NOTED ON THE BAMMEST UNLESS APPROVED OFFERMISE BY THE BIOMEMER OF RECORD IN WRITING. 10. FIELD MODIFICATION OF THE ALLAMIANIA IS TRECORD IN WRITING. 11. RICEL ALLAMIANIA STANIAN IS TRYPOLA IN THE BLACHER OF ROME THAN THE THAN THE STANIAN OF THE THAN THE MARKEN PROVIDED BY THE PROPROSED STREAM SURFACE AND THE STANIAN OF STREAM OF THE STREAM OF THE STANIAN OF STREAM OF THE STR	1. ALL DETAING, FABRICATION, AND ERECTION SHALL BE IN ACCORDANCE WITH THE ALIMINUM DESIGN MANUAL. 2. DETAILED DESCRIPTIONS FOR THE ALIMINUM SHAPES URSED FOR THE DESIGN, PARTICULAR MANUAL. 2. DETAILED DESCRIPTIONS FOR THE ALIMINUM SHAPES URSED FOR THE DESIGN, PARTICULAR MAN CONSTRUCTION OF THE BLOCKERS STRUCTURE AND RELATED COMPONENTS, BOTH STANDARD AND CUSTOM RES SHAPES, ARE INCLUDED IN THAS DEMANDED FOR THE SHAPES, AND STRUCTURAL SECTION PROPERTIES. 3. ALL BOLTS SHALL BE ASTIN AND APP DIAMA 3 172 LONG HOT-DIPPED GALVANIZED BOLTS. 3. ALL CONNECTIONS ARE SHUG TIGHT AND ARE DESIGNED FOR BEASING CONDITIONS ONLY. 4. ALL CONNECTIONS ARE SHUG TIGHT AND ARE DESIGNED FOR BEASING CONDITIONS ONLY. 5. WELDING OF THE ALIMINUM STRUCTURE IS STRUCTLY PROHIBITED. 6. RALL BOY COPES SHALL BE FELD ATTACHED CAST ALIM, THE ATTACHMENT SHALL BE FIELD APPLICATED COPYS IN ALIES OF THE ALIMINUM STRUCTURE IS STRUCTLY PROHIBITED.	A MS. PARRO SHALL BE SUPPLIED IN FLAT SHEETS AND LAPPED A MINIMAM OF ONE SHACE BLUES AND EAST AND LAPPED A MINIMAM OF ONE SHALL SHAPE SHAP	REINFORCING STEEL SMALL BE DEFORMED BARS COMFORMING TO ASTM ABIS AND SMALL HAVE A MINIMUM YELD STRENGTH OF BOADD PSI. REINFORCING STEEL SMALL BE DEFORMED BARS COMFORMING TO ASTM ABIS AND SMALL HAVE A MINIMUM YELD STRENGTH OF BOADD PSI. REINFORCING BARS DEFAILING, FABRICATING, AND PLACING SMALL CONFORM TO THE AUTEST EDITION OF THE FEALURING STANDARD AND STRENGTH OF BE TACK WELDED, WELDED, HEATED OR CUT, A WHERE LAP SPUCE LENGTHS ARE NOT SHOWN OR NOTED, PROVIDE A CLASS TO LAP. 3. REINFORCING STEEL SMALL NOT BE TACK WELDED, WELDED, HEATED OR CUT, LAP. 4. WHERE LAP SPUCE LENGTHS ARE NOT SHOWN OR NOTED, PROVIDE A CLASS TO LAP. 5. ALL DO DEGREE AND 180 DEGREE BADGS SHOWN ON THE DRAWNINGS SHALL BE STANDARD HOOSE, UNLESS NOTED, DIFFERENCE ONLY ON THE DRAWNINGS SHALL BE SHALL BE SMOOTH WIREE FABRIC CONFORMING TO ASTM.

No. Description Date 1 2 2 3 3 4 4 4 5 6 6 6 6 6 6 6 6 6 6 6 6 6 6 6 6	Productors Sad	Constant	Project Number P24/296.1 A	ASHEVILLE MIDDLE SCHOO	DANT CLAYTON 1500 Bernhelm Lane Louleville, KY 40210 Phone: 502-594-5928

GENERAL NOTES







(18) 2x10 FTBRD ROWS 2-10 (9) 2x5 FLRBRD ROWS 1-9 (9) 1x8 RSYBRD ROWS 2-10 (2) 1x6 RSYBRD ROW 1 & 10 4"-6" NOSING (18) 2×10 FIBRD ROWS 2-10 (9) 2×5 FLABRD ROWS 1-9 (9) 1×8 RSRBRD ROWS 2-10 (2) 1×6 RSRBRD ROW 1 & 10 18'-0"
(18) 2x10 FTBRD ROWS 2-10
(9) 2x5 FLRBRD ROWS 1-9
(9) 1x8 RSRBRD ROWS 2-10
(2) 1x6 RSRBRD ROW 1 & 10 (18) 2x10 FTBRD ROWS 2-10 (9) 2x5 FLRBRD ROWS 1-9 (9) 1x8 RSRBRD ROWS 2-10 (2) 1x6 RSRBRD ROW 1 & 10 (18) 2x10 FIBRD ROWS 2-10 (9) 2x5 FLABRD ROWS 1-9 (9) 1x6 RSABRD ROWS 2-10 (2) 1x6 RSABRD ROW 1 & 10 (18) 2x10 FTBRD ROWS 2-10 (9) 2x5 FLRBRD ROWS 1-9 (9) 1x8 RSRBRD ROWS 2-10 (2) 1x6 RSRBRD ROW 1 & 10 (18) 2x10 FTBR0 ROWS 2-10 (9) 2x5 FLRBRD ROWS 1-9 (9) 1x8 RSRBRD ROWS 2-10 (2) 1x6 RSRBRD ROW 1 & 10

CLOSED DECK SYSTEM - PLANK LAYOUT

INSTALLERS NOTE:
INSTALLERS NOTE:
INSTALL BLACK ALUMINUM ANTI-SKIE
INSTALL BLACK ALUMINUM ANTI-SKIE
INSTALL BLACK ALUMINUM (A)
INSTALL BLACK
INSTALL BLACK
INSTALLERS

A-1.2 0278615

DANT CLAYTON CORPORATION 1500 Bernhelm Lane 1500 Bernhelm Lane Leuleville, ky 40210 Telephone (502) 634-9626 www.bantolayfon.com



ASHEVILLE MIDDLE SCHOOL ASHEVILLE,NC P24296.1A

NOTE:

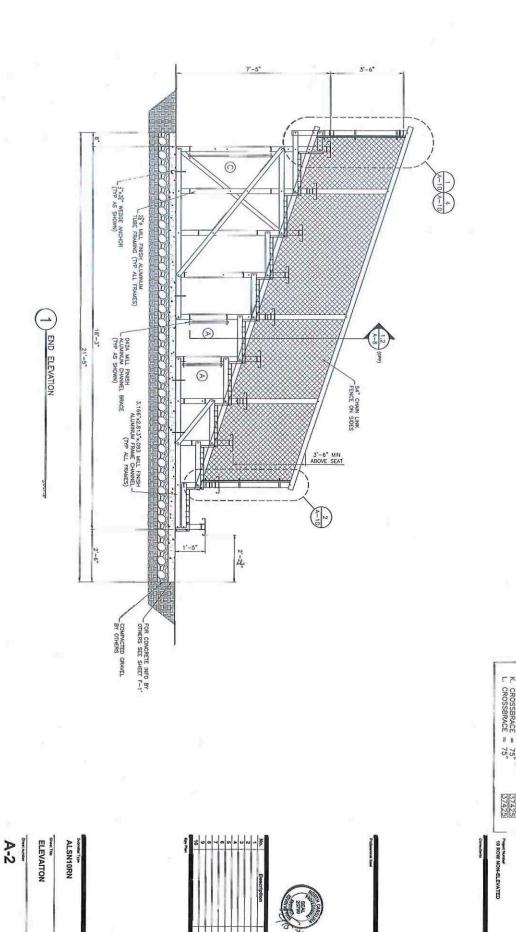
THE SIDES OF THE SIDES O

DANT CLAYTON
CORPORATION
1500 Bernhelm Lane
Louisville, KY 40210
Telephone (502) 634-3626
WWW.DANTOLAYTON.COM

ASHEVILLE MIDDLE SCHOOL ASHEVILLE,NC P24296.1A

SEATBOARD & RAIL LAYOUT

(2) SIDE RAILS @ 18'-2|} 14'-3" (9) 2x10 STBRD 25'-6" (1) 2×10 STBRD 26'-0" (2) REAR RAILS 18"-9" (9) 2×10 STBRD 18'-0"
(2) REAR PAILS
18'-0"
(1) 2×10 STBRD 12'-9" (9) 2×10 STBRD 18'-0"
(2) REAR RAILS
18'-0"
(1) 2×10 STBRD (3) o 4'-0" 18'-9" (9) 2×10 STBRD 17'-0"
(2) REAR RAILS
18'-0"
(1) 2x10 STBRD CENTERLINE OF BLEACHER 141'-0" 12'-9" (9) 2×10 STBRD 18'-0"
(2) REAR RALS
18'-0"
(1) 2x10 STBRD 18'-9" (9) 2×10 STBRD 18'-0" (2) REAR RAILS 18'-0" (1) 2×10 STBRD 12'-9" (9) 2x10 STBRD 26'-0" (2) REAR RAILS 25'-6" (1) 2×10 STBRD (9) 2×10 STBRD (2) SIDE RAILS @ 18'-218"



CROSSBRACE = 77 1/8" 13968
B. CROSSBRACE = 81 5/8" 13970
C. CROSSBRACE = 81 5/8" 13970
D. CROSSBRACE = 103 1/8" 13972
E. CROSSBRACE = 111 1/8" 13973
F. CROSSBRACE = 121 3/16" 21360
G. CROSSBRACE = 94 7/16" 13569
H. STRINGER BRACE = 73 1/4" 13969
K. CROSSBRACE = 48 3/4" 13923
L. CROSSBRACE = 75" 37423

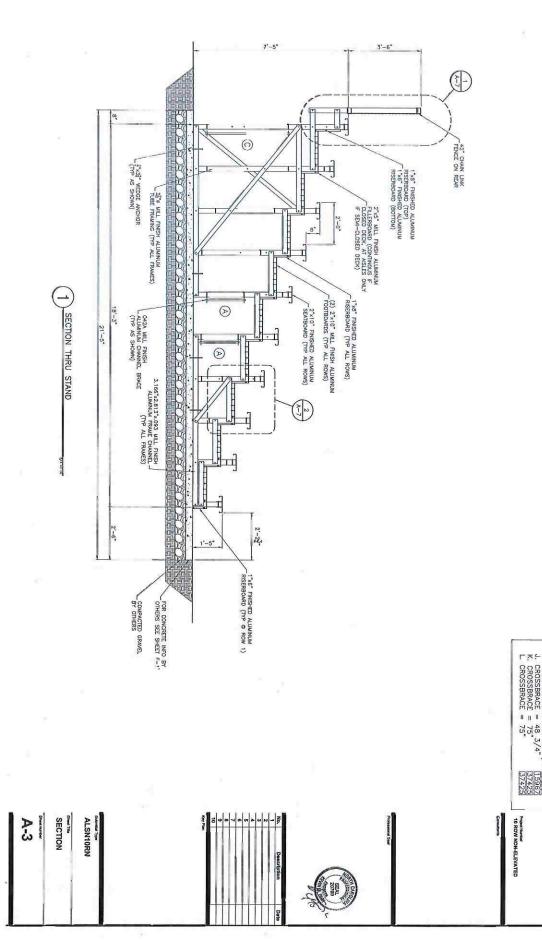
STANDARD SPP

SHUBBS A

ANT CLAYTON

Bernholm Lane Louisville, KY 40210

no: 502-534-3626



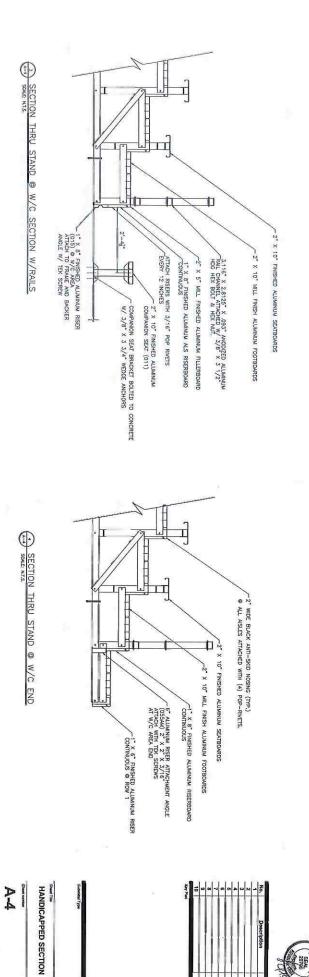
CROSSBRACE = 77 1/8" 15968

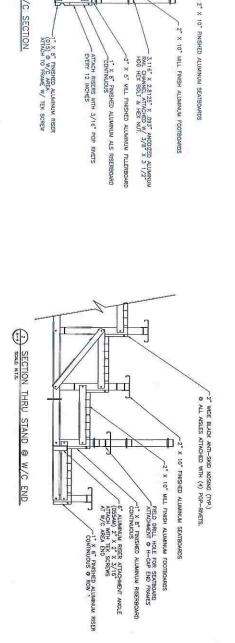
B. CROSSBRACE = 81 5/8" 15970
C. CROSSBRACE = 88 5/8" 15970
D. CROSSBRACE = 103 1/8" 15973
E. CROSSBRACE = 111 1/8" 15973
F. CROSSBRACE = 121 3/16" 21150
G. CROSSBRACE = 14 7/4" 15969
H. STRINGER BRACE = 75 1/4" 15969
J. CROSSBRACE = 75 1/4" 15967
K. CROSSBRACE = 75 1/4" 15967
L. CROSSBRACE = 75 1/4" 15967
J. CROSSBRACE = 75 1/4" 15967
L. CROSSBRACE = 75 1/4" 15967
J. CROSSBRACE = 75 1/4" 15967
L. CROSSBRACE = 75 1/4" 15967

STANDARD SPP

N KARTINE

DANT CLAYTON
1500 Bernholm Lame Louisville, KY 40210
Phone: 502-634-3626





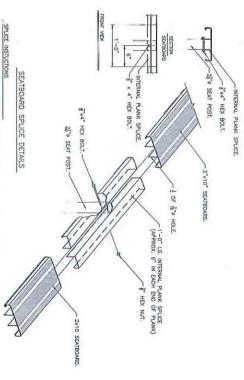
SECTION THRU STAND @ W/C SECTION

S III



Non-Elevated ALS

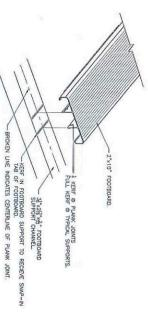
の記録がある。



- 1. INSERT SPLICE INTO ONE PLANK TILL &" HOLE ALIGNS W/ HALF HOLE IN PLANK
- 2. BOLT SPLICE TO VERTICAL SEATBOARD SUPPORT (DO NOT TIGHTEN BOLT).
- 3. INSERT OTHER SEATBOARD INTO SPLICE, BUTT ENDS OF SEATBOARDS TIGHT THEN TIGHTEN \$" HEX BOLT & NUT.

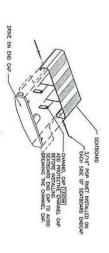
SEATBOARD SPLICE






FOOTBOARD ATTACHMENT

AISLE FILLERBOARD ATTACHMENT



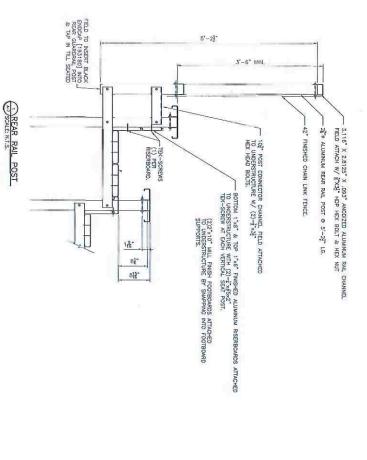
SEATBOARD END-CAP ASSEMBLY



DANT CLAYTON
1500 Bernheim Lane Louisville, KY 40210
Phone: 502-634-3826

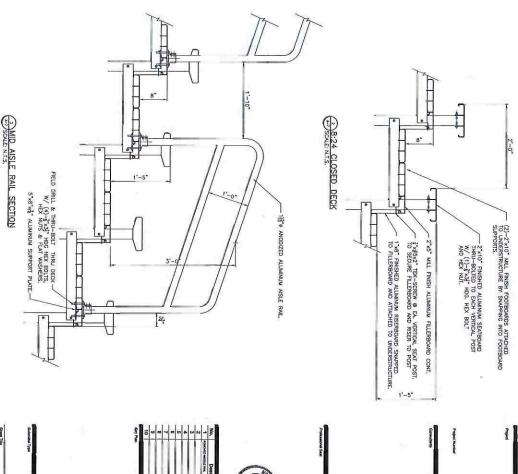


A-6	SPLICES	Gathestial Type



INSTALLER NOTE:

END CAPS FOR SEATBOARDS ARE TO BE FIELD
APPLED BY USING A RUBBER MALLET & DRIVING
THEM IN PLACE. END CAPS FOR RISERS ARE TO BE FIELD APPLIED WITH ALLININUM POP-RIVETS. (2-POP RIVETS PER 8" RISER END CAP) AND 1-PER 6" RISER END CAP) *FILLERBOARDS GET END CAPS ON CLOSED-DECK UNITS ONLY



A-7

DECK DETAILS

DANT CLAYTON
1500 Bernheim Lane Louisville, KY 40210
Prione: 502-434-5826

BHIRMA

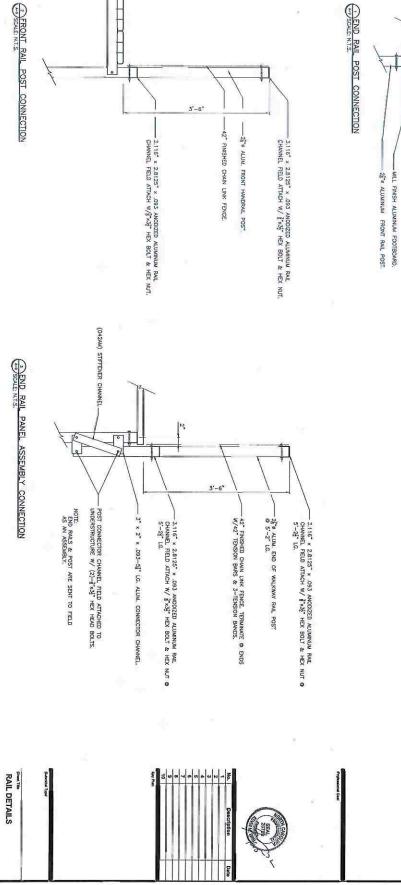
SIDE RAIL POST CONNECTION POST CONNECTOR CHANNEL © 1'-54" LG. FIELD ATTACHED TO UNDERSTRUCTURE W/ (2)-1"x-3;" HEX HEAD BOLTS. -3.116" x 2.8125" x .093" ANODIZED ALUMINUM RAIL CHANNEL ATTACHED W/3"x34" HEX BOLT & HEX NUT -2"x10" SEATBOARD, - 2% a ALUMINUM SIDE RAIL POST FX HEX BOLT & HEX NUT SIDE RAIL POST CONNECTION 1'-2" 6, - EDGE OF 2×10 SEATBOARD. = 1"x8" FINISHED ALUMINUM RISERBOARD FIELD ATTACH END CAP W/ (3)- $\frac{1}{3}$ " POP RIVETS. - 2"x10" MILL FINISH ALUMINUM FOOTBOARD. -1-#5x2" TEK SCREW (1)-PER TYP. CONNECTION (2)-PER SPLICE CONNECTION. -2"x5" FINISHED ALUMINUM FILLERBOARD © CLOSED DECK ONLY. - 2"x10" FINISHED ALUM. SEATBOARD. - 54" FINISHED CHAIN LINK FENCE, - 3.116" × 2.8125" × .033" ANDDIZED ALUMINUM RAIL CHANNEL ATTACHED W/ }"x-3" HDC HEX BOLT & HEX NUT. 3.116" x 2.8125" x .093" ANDDIZED ALUMINUM RAIL CHANNEL ATTACHED W/ 3"x33" HDG HEX BOLT & HEX NU" - POST CONNECTOR CHANNEL Φ 1'- \S^* LG. FIELD ATTACHED TO UNDERSTRUCTURE W/ (2)- \S^* x \S^* +DG HEX BOLTS & HEX NUTS. - 28" ALUMINUM SIDE RAIL POST

₽-8

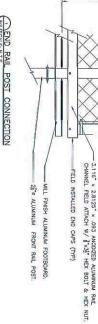
SIDE RAIL DETAILS

Phone: 902-99-9028
Phone: 902-99-9028
Phone: 902-99-9028

DANT CLAYTON
1500 Bernheim Land Louleville, KY 40210
Phone: 502-634-3525

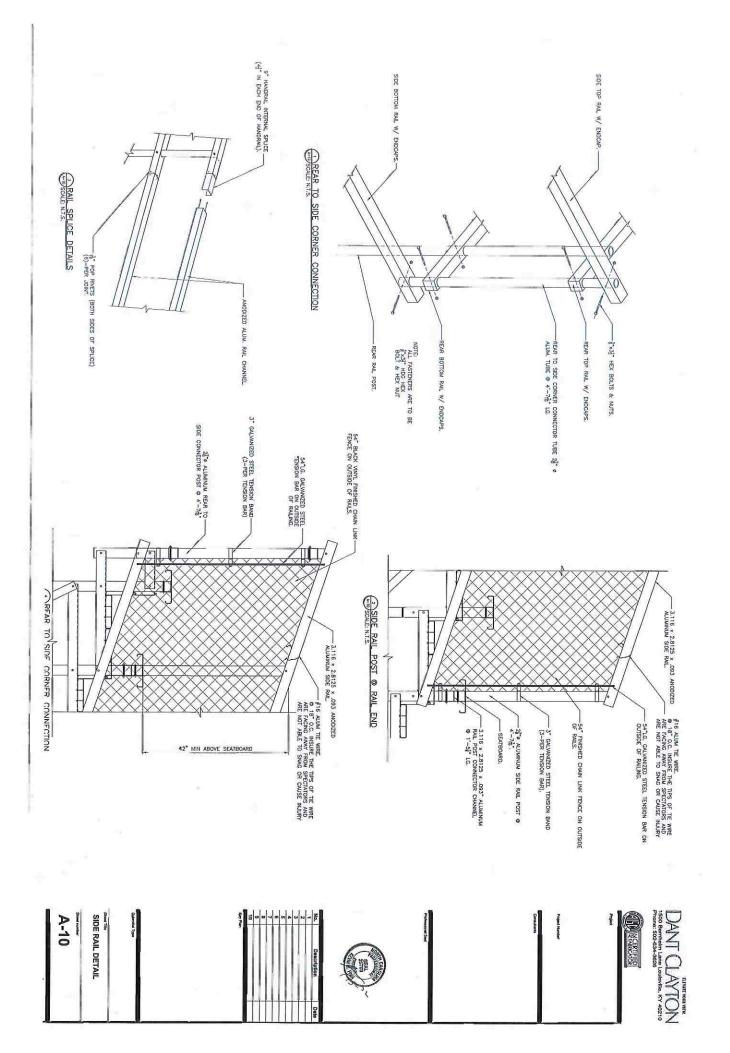


A-9



-3.116"x2.8125"x.093 ANODIZED ALUMINUM RAIL CHANNEL FIELD ATTACH W/ 3"x3" HEX BOLT & HEX NUT. -42" FINISHED CHAIN LINK FENCE. -42" LG. GALVANIZED STEEL TENSION BAR.
-3" GALVANIZED STEEL TENSION BAND. POST O 3'-54" LG.





141. x 25' Total Control SONING CI TESTINGS TESTINGS TESTI OCCUPIENT LINEARDS OF THE COLORS OF THE COLO 3 200 12000 side walk ricipiu Lind Lindia ricis SGB C Billez-Check add by and (LL) DOTING FORE (TO ROWN) The Soc Meets MINDOWN WEDAY TO Dread Lord 3 Chan 49, ID-COMAL LYCYLL LYNGO CARLING SYSTEMS LATTO BANT IN Washington and an arrange of the control of the con T TOTAL TOTAL MONTH TO TOWN THE PARTY OF THE PARTY OF TOWN THE PARTY OF TOWN THE PARTY OF THE PAR ACT W TOWNS VALLE AND TOWNS OF THE PARTY OF A STATE OF THE PARTY OF THE PAR man dood THE CLASS & COTTON PROPOSED BUILDING BUILDING FFE: 2118 OTHY STREET 1 3000 TO SECURE THE COME AND PARSON AND EASY AND PARSON PARSON PARSON PARSON PARSON PARSON PARSON PARSON THE PLANT CONTENTION WITH IN THE TOTAL OF THE PARTY OF TH FRENCH BROAD AVENUE OPERAT STATE STATE (TIP) OVERALL SITE PLAN GRAPHIC SCALE 200 - 112 DOC (274) 22 40 (1.8900) (1.8900) - 13 91(2) (1.990) - 13 91(2) VICINITY MAP CNND: 1619
DATE: MAY 23, 2014
DESIGN: UNG
DRAWN: UNG
REVIEW/CCD
REVISIONS
No. Des CLARK • NEXSEN ASHEVILLE MIDDLE - NEW SCHOOL FINAL DOCUMENTS ASHEVILLE CITY SCHOOLS 197 SOUTH FRENCH BROAD AVENUE, ASHEVILLE, NC 28801

CE103

OVERALL SITE PLAN

