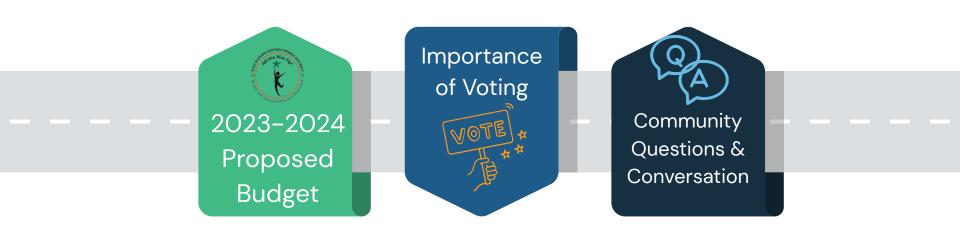


## Community Conversations With Clarence

The Purpose:

A coming together to support family-community-district relationships by offering a space for questions to be addressed

## The Process



## Community Conversations With Clarence

## **Future Dates**

### **June 2023**

Tentative Time: 6:00 p.m. (Weekday)

School District Location



2023-2024 Proposed Budget









# Proposed Strategic Budget 2023-2024

## Proposed 2023-2024 Revenue Budget

	2022–2023 Contingency Budget	2023–2024 Proposed Budget	\$ Difference	% Change
Tax Levy	\$154,490,227	\$157,564,583	\$3,074,356	1.99%
NYS Aid Revenue	\$94,651,214	\$134,335,929	\$39,684,715	41.93%
PILOTs	\$252,602	\$252,602	\$0	0.00%
Health Services	\$475,000	\$350,000	(\$125,000)	-26.32%
Non-Resident, Foster, OPWDD Tuition	\$1,678,313	\$1,403,000	(\$275,313)	-16.40%
Chapter Tuition - STAC	\$1,541,840	\$500,000	(\$1,041,840)	-67.57%
BOCES Refund for Prior Year Surplus	\$830,399	\$700,000	(\$130,399)	-15.70%
Workers Comp & Ins. Reimbursement	\$93,318	\$93,318	\$0	0.00%
Medicaid	\$989,000	\$1,120,000	\$131,000	13.25%
Use of Facilities	\$236,081	\$157,631	(\$78,450)	-33.23%
Interest & Misc Revenue	\$1,130,451	\$2,150,000	\$1,019,549	90.19%
Interfund Trans. for Debt Svs	\$53,055	\$53,055	\$0	0.00%
TOTAL	\$256,421,500	\$298,680,118	\$42,258,618	16.48%

## Proposed 2023-2024 Expenditure Budget

	2022–2023 Contingency Budget	2023–2024 Proposed Budget	\$ Difference	% Change
Salaries	\$116,410,625	\$114,202,746	(\$2,207,879)	-1.90%
Benefits	\$58,690,653	\$57,575,833	(\$1,114,820)	-1.90%
Materials & Equipment	\$4,470,840	\$4,962,817	\$491,977	11.00%
Contractual	\$39,266,219	\$40,199,589	\$933,370	2.38%
Contractual - Legal *	\$2,026,953	\$2,168,301	\$141,348	6.97%
Contractual - Transportation **	\$61,868,506	\$62,787,869	\$919,363	1.49%
Debt Payment	\$5,561,162	\$5,782,963	\$221,801	3.99%
Transfer to Other Funds (F,H)	\$0	\$10,000,000	\$10,000,000	100.00%
Transfer from Special Aid	(\$31,873,458)	\$1,000,000	\$32,873,458	-103.14%
TOTAL	\$256,421,500	\$298,680,118	\$42,258,618	16.48%

Data revised on 3/24/23 (Expenditure estimate added to Transfer to Special Aid Fund)

<sup>\*</sup> Increase is based on projected actuals for 22/23,


<sup>\*\*</sup> Increase is based on projected actuals for 22/23 + CPI

## **Proposed Capital Projects**

(Subject to voter approval)

Project	Total
* Playgrounds K-6 (11) - dependent on 5/16/23 voter results	\$ 3,300,000.00
Gymnasium Floors (Ramapo, SV, Pomona, Kakiat)	\$ 3,644,322.00
Gymnasium Bleacher Replacement (Ramapo, SV, Pomona, Kaki	\$ 1,661,487.00
Ramapo High School Auditorium ADA Renovations	\$ 1,051,788.00
Equipment B&G and Other	\$ 342,403.00
Total 23/24 Transfer to Capital	\$ 10,000,000.00

<sup>\*</sup> Related fencing is budgeted in the ARPA Federal Funds



## Balanced Budget

## Estimated 2023-2024 Tax Impact

Estimated 2023-2024 Tax Rate Impact with Levy @ \$157,564,583 (1.99% increase)									
	Effective Market Value	Assessed Value	Change in Tax Rate (Per Thoudsand)	1.99% Lev Monthly	y Increase Yearly				
Town of Clarkstown	\$450,000.00	\$121,725.00	\$0.91	\$9.18	\$110.21				
	\$500,000.00	\$135,250.00	\$0.91	\$10.20	\$122.46				
	\$550,000.00	\$148,775.00	\$0.91	\$11.23	\$134.70				
Town of Haverstraw	\$300,000.00	\$213,360.00	\$0.34	\$6.12	\$73.46				
	\$350,000.00	\$248,920.00	\$0.34	\$7.14	\$85.70				
	\$400,000.00	\$284,480.00	\$0.34	\$8.16	\$97.95				
Town of Ramapo	\$500,000.00	\$51,500.00	\$2.38	\$10.21	\$122.47				
	\$550,000.00	\$56,650.00	\$2.38	\$11.23	\$134.71				
	\$600,000.00	\$61,800.00	\$2.38	\$12.25	\$146.96				

<sup>\*</sup> The tax rates are based on if the **current assessed value** by each of the town assessors.

Above is based on 2022 assessed values and equalization rates

assessor)

#### EQUALIZATION RATE

Town of Clarkstown 0.2705
Town of Haverstraw 0.7112
Town of Ramapo 0.103
(Data from each town

That's less than a cup of coffee. About 40 cents a day max.

## Five Year Tax Comparison

		Actual <b>2018-2019</b>		Actual <b>2019-2020</b>		Actual <b>2020-2021</b>	Actual <b>2021-2022</b>			Actual <b>2022-2023</b>						
Budgeted Tax Levy	\$	151,461,007.00	\$	154,490,227.00	\$	154,490,227.00	\$	154,490,227.00	\$	154,490,227.00						
Assessed Value									100							
Ramapo	\$	1,084,179,966.00	\$	1,099,790,684.00	\$	1,113,221,261.00	\$	1,122,644,777.00	\$	1,131,777,249.00						
Clarkstown	\$	322,013,644.00	\$	325,491,329.00	\$	328,082,122.00	\$	333,510,774.00	\$	335,202,785.00						
Haverstraw	\$	441,169,788.00	\$	444,978,334.00	\$	446,052,419.00	\$	443,793,788.00	\$	443,399,400.00						
	\$	1,847,363,398.00	\$	1,870,260,347.00	\$	1,887,355,802.00	\$	1,899,949,339.00	\$	1,910,379,434.00						
Tax Rate				Tax Rate dec	re	ase year-to-ye	ar	for Ramapo &	CI	arkstown						
Ramapo		119.958121		120.010303		118.537247		117.596636		116.542792						
Clarkstown	45.317512		rkstown 45.317512			46.403984		45.582054		44.403870		44.376738				
Haverstraw		15.199123		16.041940	16.431190		16.907006		16.878385							
Equalization Rate																
Ramapo		0.1190		0.1160		0.1144		0.1146		0.1030						
Clarkstown					stown 0.3150		town 0.3150			0.3000		0.2975 0.3035		0.3035	0.2705	
Haverstraw	verstraw 0.9392			0.8678		0.8253		0.7971		0.7112						

Please note the tax rate reduction over the last four years for Ramapo and Clarkstown, while there was no increase in the tax levy.

<sup>\*</sup>Working Document - Point In Time Data - 3/1/2023

## **Tax Levy History**

Uncollected Revenue for Program

Updated

Fiscal Year	Max Allowable Levy	Tax CAP	Tax Levy	Difference
2018-2019	\$154,817,065	2.22%	\$151,461,007	\$3,356,058
2019-2020	\$159,493,891	5.30%	\$154,490,227	\$5,003,664
2020-2021	\$159,871,908	3.82%	\$154,490,227	\$5,381,681
2021-2022	\$158,613,756	2.67%	\$154,490,227	\$4,123,529
2022-2023	\$160,613,492	3.96%	\$154,490,227	\$6,123,265

Represents \$23,988,197 of uncollected revenue for program

## 5 year projection

### Based on 0% tax levy increase each year

	7	0% increase in	n tax Levy		0% increase in ta	ax Levy		0% increase in tax	ıx Levy	7	0% increase in tax L	Levy	7	0% increase in tax l	Levy	
, , , , , , , , , , , , , , , , , , ,	PROJECTION	BUDGET			PROJ BUDGET			PROJ BUDGET			PROJ BUDGET			PROJ BUDGET		
	2022-2023	2023-2024	DOLLAR CHG	```%	2025	DOLLAR CHG	***%	2026	DOLLAR CHG	***%	2027	DOLLAR CHG	***%	2028	DOLLAR CHG	***%
REVENUE																
Local Tax Levy	\$154,490,227	\$154,490,227	\$0	0.00%	\$154,490,227	\$0	0.00%	\$154,490,227	\$0	0.00%	\$154,490,227	\$0	0.00%	\$154,490,227	7 \$0	0.00%
Local Misc Rev	\$6,790,049	\$5,106,551	-\$1,683,498	-24.79%	\$5,208,171	\$101,620	1.99%	\$5,311,814	\$103,643	1.99%	\$5,417,519	\$105,705	1.99%	\$5,525,328	\$107,809	1.99%
State	102,451,214	134,835,929	32,384,715	31.61%	135,000,000	164,071	0.12%	135,000,000	0	0.00%	135,000,000	0	0.00%	135,000,000	0 0	0.00%
Federal	7,408,819	1,120,000	(6,288,819)	-84.88%	\$1,142,288	22,288	1.99%	\$1,165,020	22,732	1.99%	\$1,188,203	23,184	1.99%	\$1,211,849	23,645	1.99%
Transfers In	53,055	53,055	0	0.00%	53,055	0	0.00%	53,055	0	0.00%	53,055	0	0.00%	53,055	0	0.00%
TOTAL REVENUE	271,193,364	295,605,762	24,412,398	9.00%	295,893,741	287,979	0.10%	296,020,116	126,374	0.04%	296,149,004	128,889	0.04%	296,280,458	3 131,454	0.04%
	7															
EXPENDITURES																4
Salary and Benefits Costs	140,152,649	172,778,579	32,625,930	23.28%	182,595,443	9,816,863.67	5.68%	188,728,699	6,133,256	3.36%	195,072,168	6,343,469	3.36%	201,633,306	6,561,138	3.36%
Other	106,862,721			14.94%						3.87%		4,828,061	4.03%			4.12%
TOTAL EXPENDITURES	247,015,370	295,605,762	48,590,392	19.67%	297,828,165.63	2,222,403.63	0.75%	308,425,990	10,597,825	3.56%	319,597,521	11,171,530	3.62%	331,290,544	11,693,023	3.66%
SURPLUS/DEFECIT					(1,934,424)			-12,405,875			-23,448,516			-35,010,086		
BEGINNNING FUND BALANCE_	4,290,839	28,468,833			28,468,833			26,534,408			14,128,533			(9,319,983)		
YEAR END BALANCE*	\$28,468,833	\$28,468,833			\$26,534,408			\$14,128,533			-\$9,319,983			-\$44,330,068	<b>\</b>	
3				/			1									
BALANCE AS% OF EXPENDITURES	11.53%	9.63%			8.91%			4.58%			-2.92%			-13.38%		
FUND BALANCE AS # OF MONTHS OF EXPEND	1.38	1.16			1.07			0.55			-0.35			-1.61		
																,

Notes

To maintain a operating budget all fund balance reserves will have to be depleted.

<sup>\*</sup> This includes a 0% increase in tax levy revenue and \$0 for capital project expenditures each year, 2024/2025 through 2027/2028.

## Why Vote?

This proposed budget reinforces our commitment to Academics, Social-Emotional Learning and Operations to create the schools that our students deserve.





#### **ACADEMICS**

- Research-based teacher professional development in reading and literacy that will enhance instruction for English Language Learners
- **Print and digital resources** to support small-group reading instruction
- Student access to accelerated/college courses, art, music and technology programs



#### SOCIAL-EMOTIONAL LEARNING

- Restorative environments where ALL students feel connected and comfortable and that build community:
- school security
- counseling
- mentoring
- Playground equipment at our elementary schools



#### **OPERATIONS**

- Capital projects that prioritize the health and safety of students, staff and families:
- renovations to the **secondary gymnasium floors**, **bleachers and auditoriums**
- equipment to maintain buildings and grounds district-wide

#### DISTRITO ESCOLAR CENTRAL DEL ESTE DE RAMAPO



ÚNASE A NOSOTROS PARA EL

2023-2024 Preliminar Presupuesto del Distrito

#### Reuniones comunitarias

#### PRESENTACION POR:

DR. CLARENCE G. ELLIS, SUPERINTENDENTE DE ESCUELAS SRA. NATALIE ESPINAL. SUPERINTENDENTE ADJUNTA INTERINA DE NEGOCIOS

LAS REUNIONES SE LLEVARÁN A CABO LOS DÍAS: MIÉRCOLES, 26 DE ABRIL DE 2023 19:00 OFICINA DEL DISTRITO DE ERCSD/SALA DE JUNTAS - 105 S. MADISON AVE. SPRING VALLEY, NY LUNES 1 DE MAYO DE 2023 18-30

YESHIYA SPRING VALLEY GIRLS, 142 GRANDVIEW AVE, MONSEY, NUEVA YORK



#### EAST RAMAPO CENTRAL SCHOOL DISTRICT





PLEASE JOIN US FOR THE

2023-2024

Preliminary District Budget

COMMUNITY MEETINGS

#### PRESENTATION BY:

DR. CLARENCE G. ELLIS, SUPERINTENDENT OF SCHOOLS MS. NATALIE ESPINAL, INTERIM ASSISTANT SUPERINTENDENT OF BUSINESS

> MEETINGS WILL TAKE PLACE ON: WEDNESDAY, APRIL 26, 2023 7:00 PM

ERCSD DISTRICT OFFICE /BOARD ROOM - 105 S. MADISON AVE, SPRING VALLEY, NY MONDAY, MAY 1, 2023 6:30 PM

YESHIVA SPRING VALLEY GIRLS, 142 GRANDVIEW AVE. MONSEY, NY



Meetings will also be available virtually Please check the district website: www.ercsd.org for the meeting link.



#### EAST RAMAPO CENTRAL SCHOOL DISTRICT





2023-2024 Preliminè Presupuesto del Distrito

Renuon kominote uo

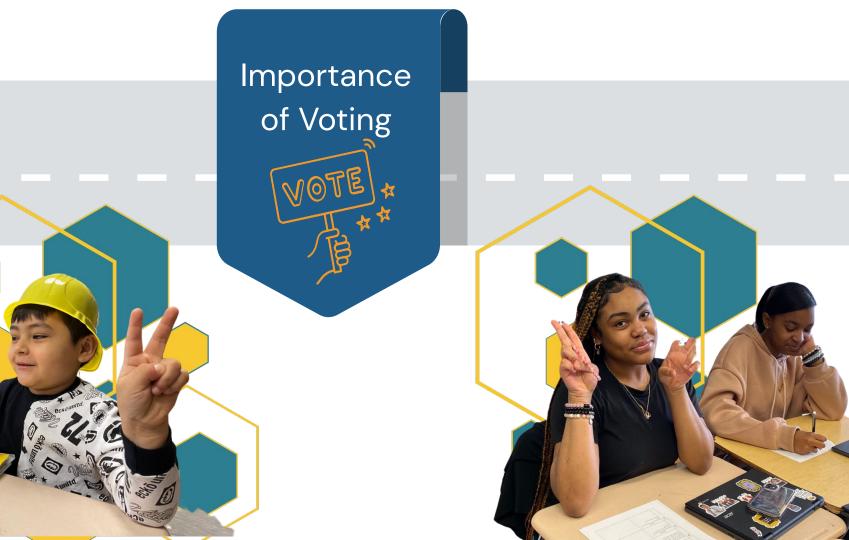
#### PREZANTASYON POU: DOKTÈ CLARENCE G. ELLIS. SIPÈENTANDAN LEKÒL YO SRA. NATALIE ESPINAL. SUPERINTENDENTE ADJUNTA INTERINA DE BUSINESS

REYINYON YO PRAL FÉT SOU: MÈKREDI. 26 AVRIL 2023 7:00 PM BIWO DISTRI ERCSD/SAL REYINYON - 105 S. MADISON AVE, SPRING VALLEY, NY LENDI 1 ME 2023 18:30 SPRING VALLEY GIRLS YESHIVA, 142 GRANDVIEW AVE, MONSEY, NEW YORK



Las reuniones también disponible virtualn Konsilte sit wèb distri a: www.ercsd.org pou lenn revinyon :







- Registration not needed if you voted in a school or November General election in the past 4 years.
- ★ Voters <u>must</u> vote at the poll location in the ward that they reside in.

#### East Ramapo Central School District

A unified community educating the whole child

**Our District** Home

**Board of Education** 

Departments

Resources

COVID-19 Resources

Calendar

East Ramapo CSD > Board of Education > District Clerk > 2023 Budget Vote and Election Information



#### DISTRICT CLERK

Home

**Requests for Information** 

"FOIL" Requests

**Forms** 

**Announcements** 

**Documents for Public Comment** 

**Superintendent Search Surveys** 

Vote Results - 2008 to present

2023 Election Information:

The Budget Vote & Trustee Election is May 16, 2023.

In 2023, only registered voter residents of the following wards will vote to elect a trustee for the Board of Education who runs in their ward:

- · Ward 3 current incumbent trustee is Sherry McGill
- Ward 5 current incumbent trustee is Simon Koth
- Ward 8- current incumbent trustee is Mark Berkowitz

Successful candidate for Ward 3 elections will serve for the term from July 1, 2023 to June 30, 2026. Successful candidate for Ward 5 elections will serve for the term from May 17, 2023 to June 30, 2026. Successful candidate for Ward 8 elections will serve for the term from July 1, 2023 to June 30, 2026.

In compliance with the Federal Court Order registered voter residents of the other wards (1, 2, 4, 6, 7 and g) will only vote on the budget. They cannot vote for trustee candidates in 2023.



### Are you registered to Vote?







Check your poll site tonight! ¡Revisa tu sitio de votación esta noche!

LAST DAY OF REGISTRATION IS MAY 3rd

East Ramapo's Budget and Trustee Vote will be held on Tuesday, May 16, 2023 from 7 A.M. to 9:30 P.M.

There is an

## IN-PERSON VOTER REGISTRATION ON WEDNESDAY, MAY 3, 2023

at the East Ramapo Board Meeting Room (P.L.C.C. Room) located at 105 South Madison Avenue in Spring Valley.



Not registered to vote? Visit <u>ercsd.org/budgetvote23</u>



El Presupuesto y Voto del Fideicomisario de East Ramapo se levará a cabo el martes 16 de mayo de 2023 de 7 a.m. a 9:30 p.m

## EL MIÉRCOLES 3 DE MAYO DE 2023 HAY UN REGISTRO DE VOTANTES EN PERSONA



en la Sala de Reuniones de la Junta de East Ramapo (Sala P.L.C.C.) ubicada en 105 South Madison Avenue en Spring Valley.



¡Ejerza su derecho al voto! Visitar <u>ercsd.org/budgetvote23</u>

Bidjè East Ramapo ak vòt administratè yo pral fèt Madi 16 Me 2023, ant 7am - 9:30pm.


#### ENSKRIPSYON ELEKTÈ AN PÈSÒN AP FÈT 3 ME, 2023

nan sal reyinyon konsèy Ramapo ki sitiye nan 105 South Madison Avenue nan Spring Valley.



Poko anrejistre pou vote? Vizite ercsd.org/budgetvote23





- Voting represents the views and values of the community
- Voting decides what level of programming and services the school district will provide
- Voting is a privilege we have to have a voice, to show our children that their education matters to us and to demonstrate the power of democracy



Early Childhood Center



Fleetwood











Middle School













Grandview

Pomona Middle School

Spring Valley High 21 School



### East Ramapo Central School District Secondary Education Night



## Wednesday, April 26, 2023 7 P.M.- 9 P.M.

This special evening will provide:

- · valuable insights into how your child can graduate with success
- · opportunities to meet our partners
- · insights into understanding the graduation process
- tips to knowing how to make the most of the secondary education experience







Community
Questions &
Conversation



