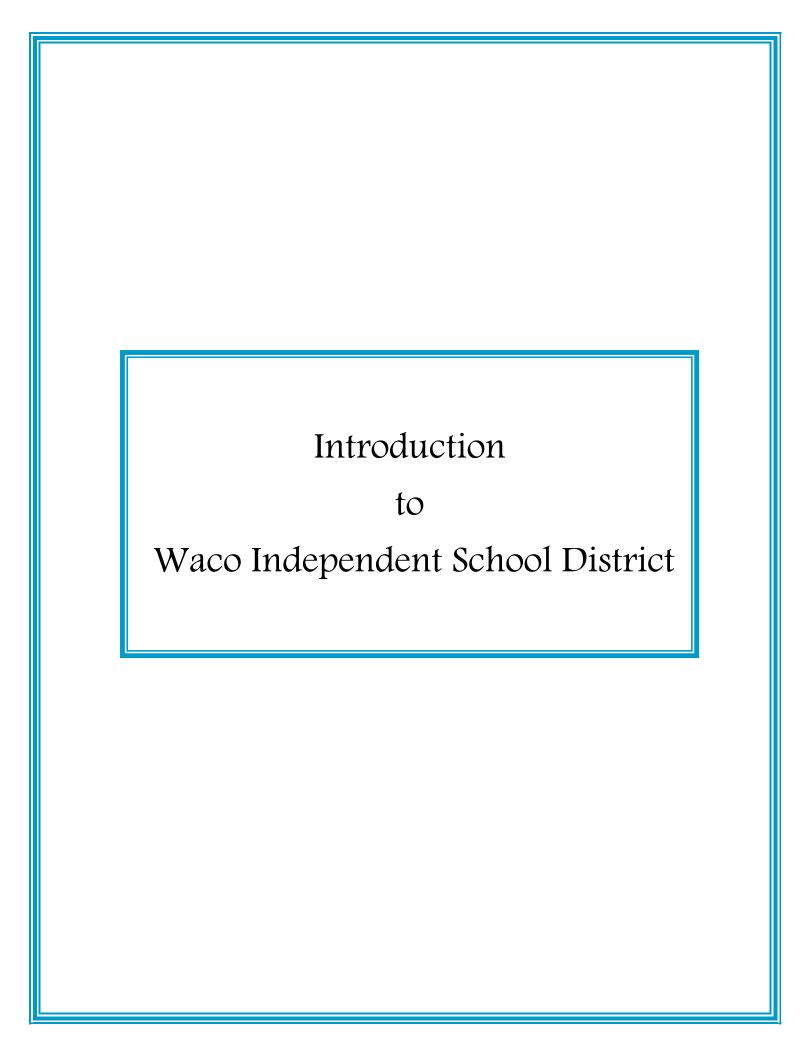


Table of Contents

Introduction to Waco Independent School District

Board of Trustees and Central Administration	1
Consultant and Advisors	2
District Profile	3
TEA District Map	5
District Campuses	6
Student Profile	7
Staff Profile	8
Organizational Chart	9
2019 – 2020 School Year Calendar	10
Budget Development Process	
Budget Process	11
Budget Administration and Management Process	12
Budget Policies	13
Legal Requirements	13
Texas Education Agency Requirements	14
Local Requirements	15
Financial Structure and Basis of Accounting	16
Budget Development Calendar	21
Executive Summary	
The Official Budget	25
General Fund	26

National School Lunch & Breakfast Fund	32
Debt Service Fund	33
Other Special Revenues	34
Adopted Budget Schedules	35
Account Code Elements	
Budget Code Structure	49
Fund	50
Function	52
Expenditure/Revenue Object	53
Sub-Object	57
Organization	59
Program Intent	60
Local Option	61
Account Code Definitions	
Fund	70
Function	100
Revenue Object	115
Expenditure Object	131
Organization	154
Program Intent	158
Campus Budgets	168
Department Budgets	192



Board of Trustees



Angela Tekell
President



Allen Sykes Vice President



Norman Manning Secretary



Stephanie Ybarra Korteweg



Jose Vidana



Robin Houston



Cary DuPuy

Superintendent of Schools



Dr. Susan Kincannon

Central Administration

Sheryl Davis, Assistant Superintendent of Finance
Elaine Botello, Assistant Superintendent of Human Resources & Leadership Development
Dr. Robin McDurham, Chief Executive Officer Transformation Waco
Yolanda Williams, Assistant Superintendent of School Improvement
Israel Carrera, Assistant Superintendent of Operations
Grace Benson, Assistant Superintendent of Elementary Education
Dr. Nathan "Scott" McClanahan, Assistant Superintendent of Secondary Education
Kyle DeBeer, Assistant Superintendent of Communications and Community Engagement
Darvis Griffin, Assistant Superintendent of Technology and Innovation

Official Issuing Report

David Cartwright, Director of Budget & Payroll

Consultants and Advisors

Auditors

Weaver, PC 1406 Wilson Road Suite 100 Conroe, Texas 77304

Bond Counsel

Bracewell 1445 Ross Avenue, Suite 3800 Dallas, Texas 75202

Financial Advisor

RBC Capital Markets Ironwood Building 153 Treeline Park, Suite 100 San Antonio, Texas 78209

General Counsel

Sheehy, Lovelace & Mayfield, PC 510 North Valley Mills Drive Waco, Texas 76710

Depository Bank

Extraco Banks 1700 N Valley Mills Dr. Waco, TX 76710

District Profile

The Waco Independent School District is a mid-sized district serving the many different needs of around 15,000 students throughout the city. Waco ISD was established in the late 1800s and has grown from a small classroom to twenty-four campuses across the city. Waco ISD schools offer a family-like atmosphere and small school feel for students ages three through high school.

The District is located in the City of Waco, the seat of McLennan County, Texas. Straddling Interstate Highway 35, Waco lies halfway between the Dallas/Fort Worth metroplex and Austin, the State capitol. The Waco Metropolitan Statistical Area covers 1,000 square miles, with the Waco corporate limits encompassing 85 square miles. According to the 2011 U.S. Census, the median household income in the Waco area was just \$32,149 with an average per capita income of \$19,891. The District is one of twelve school districts located in the surrounding communities. Three charter schools, more than a dozen private, and parochial schools can also be found within the city boundaries.

Governed by an elected Board of Trustees (the "Board") comprised of seven members serving three year staggered terms, elections are held every year on the first Saturday in May. The Board is charged with policy-making, supervisory functions and delegates administrative responsibilities to the superintendent.

Waco ISD offers educational programs at twenty-four sites, including two high schools, four middle schools, fifteen elementary schools, and three alternative education centers. A map of the District and detailed list of campuses is included on pages 5-6. Students in the District are allowed to attend their neighborhood school or may apply for random lottery selection to one of three magnet schools. Magnet campuses, encompassing all grade levels, provide a broad range of curriculum including technology, science, fine arts, Montessori, business, and engineering. District programs include, but are certainly not limited to, the following:

Early childhood
Character education
Bilingual/ESL programs
State-recognized inclusion programs
Advanced academic/Athens program
Dropout recovery
After-school programs
Career and Technology Education
Health and Human Services
Business and Entrepreneurship
Engineering and Technology
Liberal Arts
Articulated courses with area colleges and universities
JROTC
4A Athletics

In the 2018-2019 school year Waco ISD partnered with Prosper Waco to form Transformation Waco, an in-district charter. Transformation Waco operates five campuses in accordance with the plan submitted to Texas Education Agency (TEA) and designed to improve student outcomes.

Waco ISD continues to be a leader in the State with its rigorous promotion policy, requiring students in grades three through eight to pass the STARR in order to be promoted to the next grade level. The District's instructional year is 176 days. A copy of the 2019-2020 School Calendar may be found on page 10.

Waco ISD encourages life-long learners and realizes the value of professional development for teachers and administrators. The WISD Succeed program supports teachers new to the profession by pairing them with a veteran teacher who provides support, encouragement, and advice throughout the year.

The Waco ISD Sports complex is recognized around the state as a premier venue for high school sports, including football, soccer, softball, baseball and marching band competitions. The Richfield Performing Arts Center host events, which feature Waco ISD's award-winning choirs, bands, and thespians for the entire community to enjoy. Waco ISD has worked hard to build new schools and renovate existing ones

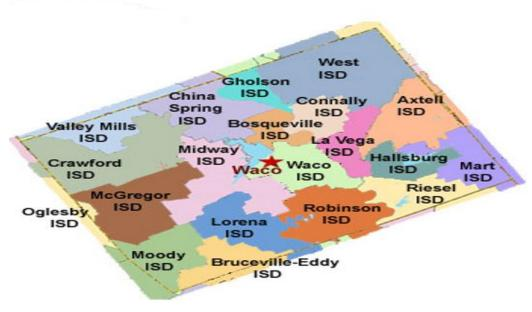
Community and business leaders strongly support the education of students in Waco. The Partners in Education program has nearly 200 businesses and organizations partnered with 24 schools. Since 1997, the WISD Education Foundation has awarded over \$1,100,000 in grants and scholarships to teachers and schools to help make special programs a reality for students.

Waco's big-town amenities coupled with a small-town cost-of-living make it an attractive place to work and live. Each school in the Waco Independent School District has a unique atmosphere with programs designed to provide a quality education meeting the needs of our diverse population.





The Waco Independent School District is located in Central Texas along the Brazos River and Interstate Highway 35



The District is located in the City of Waco, and is one of twelve school districts in McLennan County.

District Campuses

Elementary Schools

Alta Vista

3637 Alta Vista Dr 254.662.3050

Dean Highland

3300 Maple Ave 254.752.3751

Mountainview

5901 Bishop Dr 254.772.2520

2100 Ross 254.754.4171

Bells Hill

Hillcrest PDS 4225 Pine Ave

254.772.4286

Parkdale

6400 Edmond Ave 254.772.2170

Brook Avenue

720 Brook Ave 254.750.3562

J.H. Hines

301 Garrison St 254.753.1362

Provident Heights

2415 Bosque Blvd 254.750.3930

Cedar Ridge

2115 Meridian Ave 254.756.1241

Kendrick

1801 Kendrick Ln 254.752.3316

West Avenue

1101 N. 15th St 254.750.3900

Crestview

1120 New Rd 254.776.1704

Lake Air Montessori

4601 Cobbs Dr 254.772.1910

South Waco

2401 Gurley Ln 254.753.6802

Middle Schools

Cesar Chavez

700 S. 15th St 254.750.3736

Carver

1601 J.J. Flewellen Rd 254.757.0787

Indian Spring

500 N. University Parks Dr 254.757.6200

Tennyson Atlas Academy

6100 Tennyson Dr 254.772.1440

Wiley Opportunity Center

1030 E. Live Oak

High Schools

University High AJ Moore Academy

3201 S. New Rd 254.756.1843

McLennan County Challenge Academy

2015 Alexander Ave 254.754.0803

Waco High

2020 N. 42nd St 254.776.1150

G.W.A.M.A

2401 J.J. Flewellen Rd 254.420.7900

Brazos Credit Recovery

3005 Edna 254-754.9422

G.W.A.H.C.A.

7200 Viking Dr 254.399.6654

254.757.3829

District Offices

Waco ISD Main Number

254.755.WISD

Maintenance

Department

254.752.3497

Department 254.752.0858

WISD Police

WISD Athletic

254.745.2250

Complex

WISD Technology Help Desk

254.755.9599

North Waco Annex

254.752.0858

Child Nurtrition Sodexo

254.752.5522

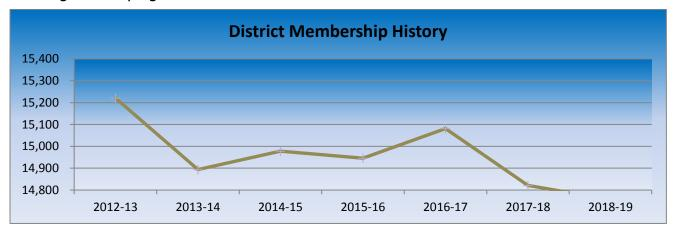
Student Transportation

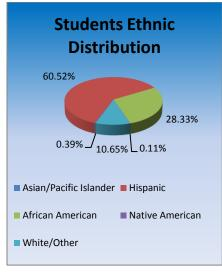
254.752.9200

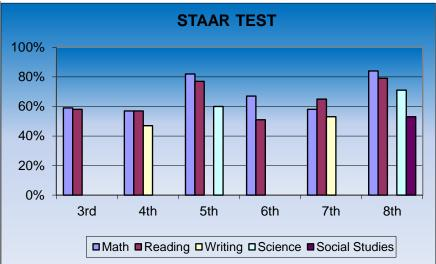
6

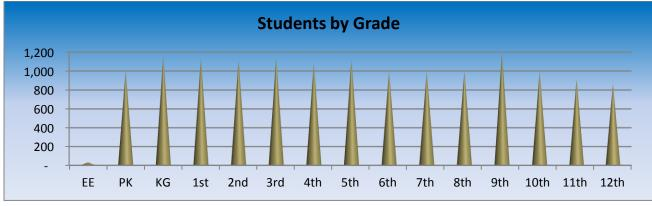
Student Profile

The Waco Independent School District has an ethnically diverse student population with over 68.26% of our students are considered economically disadvantaged. This creates many challenges in helping each student achieve success.

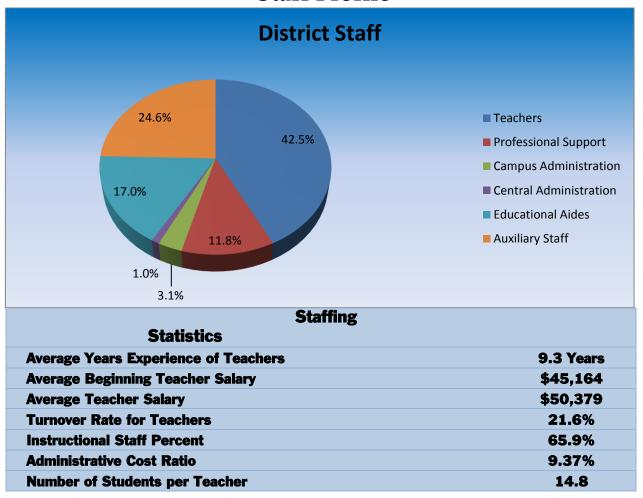






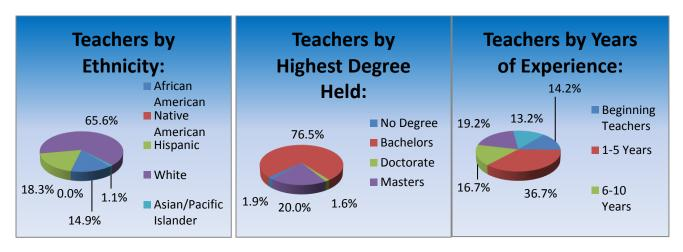


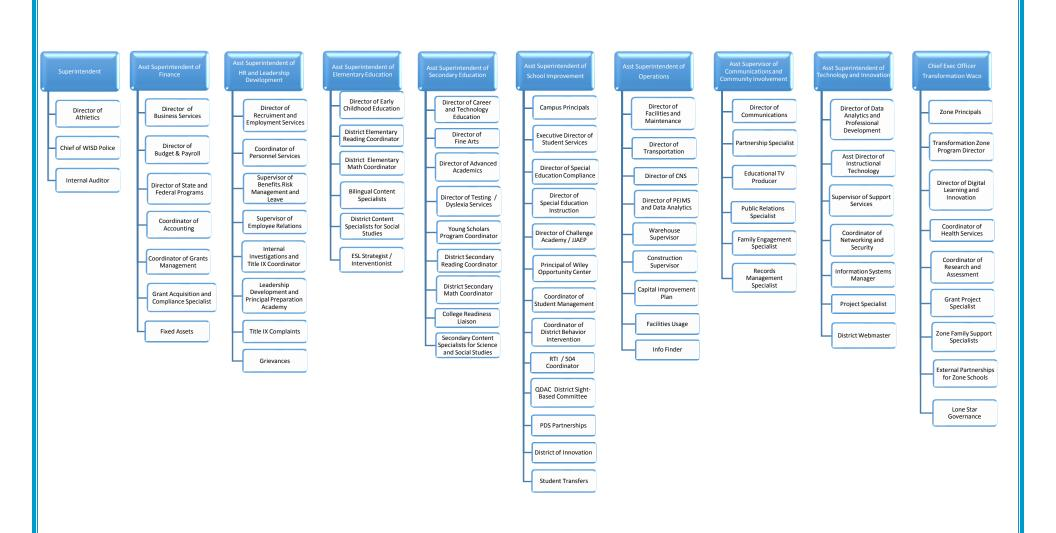
Staff Profile



The Waco Independent School District strives to maintain a highly qualified teaching force. The average year's teaching experience, both in total and with the District, exceeds State averages and the District now boasts of nine National Board Certified Teachers.

Teacher Information





Waco ISD 2019-2020 Instructional Calendar

			JULY			
S	М	T	W	Th	F	S
	1	2	3	4	5	6
7	8	9	10	11	12	13
14	15	16	17	18	19	20
21	22	23	24	25	26	27
28	29	30	31			

JANUARY							
S	М	T	W	Th	F	S	
			1	2	3	4	
5	6	7	8	9	10	11	
12	13	14	15	16	17	18	
19	20	21	22	23	24	25	
26	27	28	29	30	31		

	Key
	Student Holiday/Staff Inservice or Workday
	Student and Staff Holiday
	Beginning of 6-week
	End of 6-week
	Early Student Release/Staff Inservice
**	Bad Weather Day

AUGUST							
S	М	T	W	Th	F	S	
				1	2	3	
4	5	6	7	8	9	10	
11	12	13	14	15	16	17	
18	19	20	21	22	23	24	
25	26	27	28	29	30	31	
1							

FEBRUARY							
S	М	T	W	Th	F	S	
						1	
2	3	4	5	6	7	8	
9	10	11	12	13	14	15	
16	17**	18	19	20	21	22	
23	24	25	26	27	28	29	

nolluays
July 4, 2019 - Independence Day
September 2, 2019 - Labor Day
November 25-29, 2019 - Thanksgiving Break
December 23, 2019 - January 3, 2020 - Winter Break
January 20, 2020 - Martin Luther King Day
March 9-13, 2020 - Spring Break
April 10, 2020 - Good Friday
May 25, 2020 - Memorial Day

SEPTEMBER							
S	М	T	W	Th	F	S	
	2	3	4	5	6	7	
8	9	10	11	12	13	14	
15	16	17	18	19	20	21	
22	23	24	25	26	27	28	
29	30						

MARCH								
S	М	T	W	Th	F	S		
1	2	3	4	5	6	7		
8	9	10	11	12	13	14		
15	16	17	18	19	20	21		
22	23	24	25	26	27	28		
29	30	31						

Six Week Instructional Days						
28 days	8/20/2019	9/27/2019				
29 days	9/30/2019	11/8/2019				
25 days	11/11/2019	12/20/2019				
1st Semester	82					
32 days	1/7/2020	2/21/2020				
29 days	2/24/2020	4/9/2020				
33 days	4/13/2020	5/28/2020				
2nd Semester	94					
Total	176					

OCTOBER								
S	М	T	W	Th	F	S		
		1	2	3	4	5		
6	7	8	9	10	11	12		
13	14	15	16	17	18	19		
20	21	22	23	24	25	26		
27	28	29	30	31				

APRIL						
S	М	T	W	Th	F	S
			1	2	3	4
5	6	7	8	9	10	11
12	13	14	15	16	17	18
19	20	21	22	23	24	25
26	27	28	29	30		

Early Release Days
December 20, 2019

Larry Release I
• Friday, December 20, 20
• Thursday, May 28, 2020

NOVEMBER							
S	М	T	W	Th	F	S	
					1	2	
3	4	5	6	7	8	9	
10	11	12	13	14	15	16	
17	18	19	20	21	22	23	
24	25	26	27	28	29	30	

MAY							
S	М	T	W	Th	F	S	
					1	2	
3	4	5	6	7	8	9	
10	11	12	13	14	15	16	
17	18	19	20	21	22	23	
24	25	26	27	28	29	30	
31							

Worlday, replacify 17, 2020	
 Monday, June 1, 2020 ** 	
**SIAFF only if a second bad weather day occurs.	

Bad Weather Make-up Days

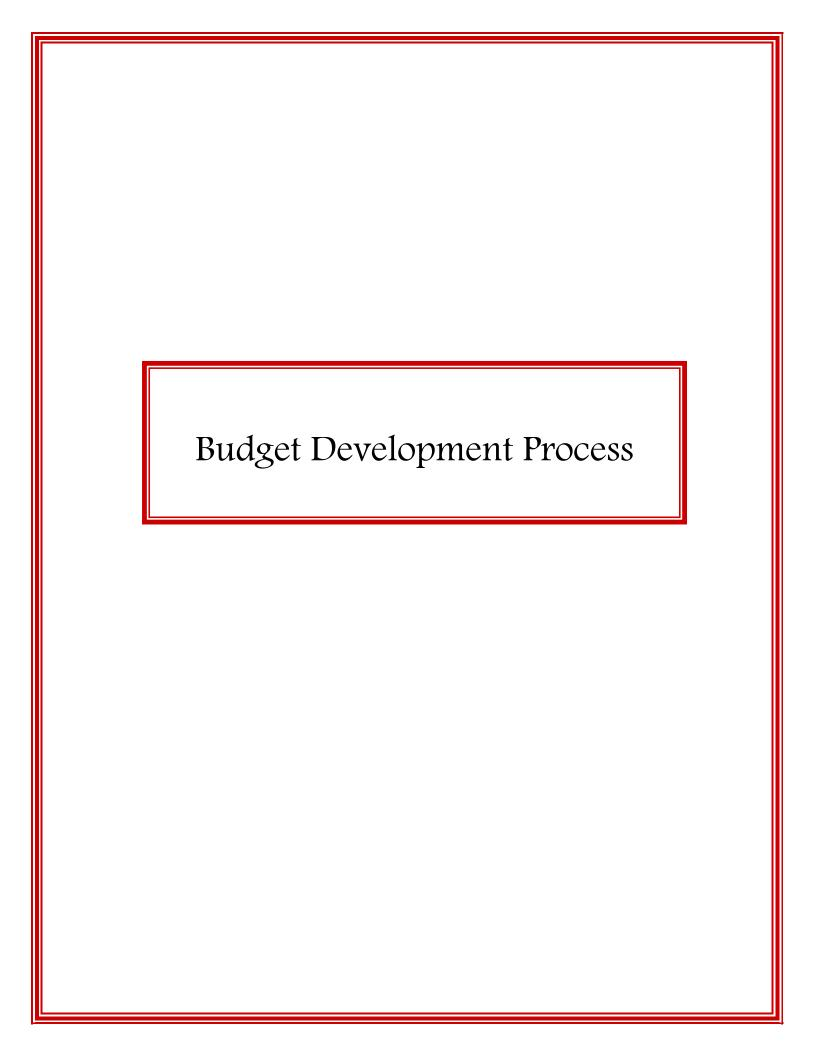
If a second bad weather day is needed, the last day for staff would be 6.1.2020.

DECEMBER							
S	М	T	W	Th	F	S	
1	2	3	4	5	6	7	
8	9	10	11	12	13	14	
15	16	17	18	19	20	21	
22	23	24	25	26	27	28	
29	30	31					

JUNE						
S	М	T	W	Th	F	S
	1 🌞	2	3	4	5	6
7	8	9	10	11	12	13
14	15	16	17	18	19	20
21	22	23	24	25	26	27
28	29	30				

	Legend
MA	Campus Planning Days
20	Teacher Classroom Work Day





THE BUDGET PROCESS

The development and implementation of the District's budget is the responsibility of the Superintendent. Legal requirements for school district budgets are formulated by the state, the Texas Education Agency, and the local district. Additionally, state and federal agencies may impose other requirements on funds; particularly grant funds, distributed through those sources.

The budget development process for the coming year begins shortly after the current year's budget has been adopted and implemented. By January, preliminary enrollment and average daily attendance projections have been made. These projections will be continuously reviewed and revised through the end of the school year.

Because of the District's reliance on state funding, the projection of average daily attendance is critical in determining the resources available to fund the proposed budget. As discussed earlier, state funding is a three-tiered formula with the state's contribution based on a District's average daily attendance (weighted for student populations identified with special needs), property values, and tax collections. Consequently, projecting future property valuations and estimating the resulting tax collections must also be done prior to computing the state revenue.

Projections are complicated by the fact that preliminary property values are not received by the District until mid to late May and the final "certified" tax roll is not received until the end of July. Further complicating these revenue projections is the re-authorization of state funding every two years. These biennial legislative sessions must be monitored closely in order to incorporate changes in the funding formulas.

Once initial revenue estimates are complete, projections of major expenditure items such as utilities, employee benefits, property and casualty insurance, tax collection, legal and audit fees, etc., are made. Current year's salaries and other expenditures are also analyzed in order to substantiate budget allocations. This preparatory work provides the administration with the financial parameters within which it must work to develop the operating budget.

Proposed budget allocations, including bases, methodologies and amounts, are subjected to a review by both administrative cabinet members and the Board of Trustees. Members of the administrative cabinet include the Superintendent, Assistant Superintendent of Finance, Chief Executive Officer Transformation Waco, Assistant Superintendent of School Improvement, Assistant Superintendent of Elementary Education, Assistant Superintendent of Operations, Assistant Superintendent of Human Resources and Leadership Development, Assistant Superintendent of Secondary Education, Assistant Superintendent of Technology and Innovation, Assistant Superintendent of Communications and Community Engagement. Support staff from the special programs areas may be included, as appropriate. In addition to establishing budget allocations, this committee re-evaluates existing programs, identifies

new District-wide program costs, examines salary proposals and reviews and makes recommendations on requests for additional funding.

The Board of Trustees, in its entirety, monitors the District's financial activities and gives the administration guidance on budget issues brought to it for consideration. Upon completion of this review, budget allocation methodologies and elements are approved and budget packets are then distributed to the various campuses, departments, and program budget administrators for development.

The budget packet typically consists of an electronic copy of their non-payroll budget allocation worksheet, the organization's allocation amounts, a staff roster, and the new budget development guidelines book. Each campus principal uses his or her allocations for supplies, materials, equipment, staff development and other non-salary costs. In this decentralized process, the campus site-based decision-making teams, working under the guidance of the campus principal, participate in decisions concerning the utilization of these discretionary funds.

Non-campus budgets are developed by each department head and reviewed by the administrative committee. During this process, the committee will also review any requests for additional funds or personnel units, notifying budget administrators of its decisions.

Following the development of the organizational budgets, consolidated budgetary information is presented to the Board of Trustees. Recommendations on compensation and benefit increases, tax rates, and funding of new programs or additional requests will be presented to the Board throughout the process. When consensus is reached on the proposed budget, a public hearing is convened to allow taxpayers input on the proposed budget and tax rate. This hearing is followed by the Board's discussion and vote.

Changes to the approved budget may be accomplished through either an amendment or a transfer. State law gives the Board of Trustees the authority to amend the approved budget to cover any unforeseen expenditures. The Texas Education Agency has ruled that the budget must be amended prior to exceeding a functional expenditure category. Changes of this nature are submitted to the Board of Trustees for approval at their monthly meetings. Any changes within a functional category are processed through a budget transfer and are approved administratively.

Budget Administration and Management Process

As budgeted funds are expended, periodic monitoring of the budget should be conducted in accordance with responsibility accounting. Each level of the district's organization is responsible for monitoring those budget items for which it is responsible. The District's accounting system generates expenditure and encumbrances information on a monthly basis. To review budget performance, this information is compared with campus spending plans by

principals and centralized services department heads. Administrators, with access to the District's computerized accounting system, may in fact monitor budgetary performance on a transaction-by-transaction basis.

Budget monitoring for the entire District is similarly done by district administrators. The Assistant Superintendent of Finance and other district administrators use similar expenditure and encumbrance reports to monitor the budget compliance of programs and funds. Annualized budget summaries which project the impact of current expenditures on year-end results are used in this effort.

The level and frequency of management review of the budget will vary by district. In most districts, the superintendent (or designee) reviews budget-to-actual comparisons monthly. Reporting periodic budget/actual results to the school board is customary in most districts. Monthly financial reports are presented to the Board of Trustees. The reports include statements for the General Fund, Food Service Fund and Debt Service Fund. Quarterly investment reports and athletic complex reports are also presented. If bond proceeds are available and capital projects are in progress, the administration and Board also receive a monthly construction report. While the management of the budget is the responsibility of administration, the Board members need periodic updates on budget results and must be informed of significant budgetary issues. This flow of information keeps the Board apprised of issues, which may affect the District's performance and prepares them for the next budget cycle.

Cash flow projections are critical in ensuring that the District will not experience a fiscal crisis from a cash shortage. Cash forecasts are developed for the fiscal year on a monthly basis. The forecasts consider the timing of federal and state aid payments, local property tax levies and collections, interest earnings and disbursements.

BUDGET POLICIES

Legal Requirements

Legal requirements for school district budgets are formulated by the state, TEA, and the local district. In addition to these requirements, individual school districts also may have their own legal requirements for budget preparation. Additional legal requirements also may be imposed by state and federal grants; however, this section deals only with *state legal mandates, TEA legal requirements and local district requirements* for basic budget development and submission.

Sections 44.002 through 44.006 of the <u>Texas Education Code</u> establish the legal basis for budget development in school districts. The following six items summarize the legal requirements from the code:

- The Superintendent is the budget officer for the district and prepares or causes the budget to be prepared. *Note: TEA recommends that an interactive approach between the Board of Trustees and the Superintendent be taken to establish the budget process and define related roles and responsibilities.*
- The district budget must be prepared by a date set by the State Board of Education, currently August 20 (June 19 if the district uses a July 1 fiscal year start date).
- The president of the Board of Trustees must call a public meeting of the Board of Trustees, giving ten days public notice in a newspaper, for the adoption of the district budget. Any taxpayer in the district may be present and participate in the meeting.
- No funds may be expended in any manner other than as provided for in the adopted budget. The Board does have the authority to amend the budget or adopt a supplementary emergency budget to cover unforeseen expenditures.
- The budget must be prepared in accordance with GAAP (Generally Accepted Accounting Principles) and state guidelines.
- The budget must be legally adopted before the adoption of the tax rate. However, if a school district has a July 1st fiscal year start date, then a school district must **not** adopt a tax rate until after the district receives the certified appraisal roll for the district required by Section 26.01, Tax Code. Additionally, a school district **must publish a revised notice and hold another public meeting before** the district **may adopt a tax rate** that exceeds the following: (1) The rate proposed in the notice prepared using the estimate; or (2) The district's rollback rate determined under Section 26.08, Tax Code, using the certified appraisal roll.

Texas Education Agency Requirements

TEA has developed additional requirements for school district budget preparation as follows:

- The budget must be adopted by the Board of Trustees, inclusive of amendments, no later than August 31 (June 30 if the district uses a July 1 fiscal year start date).
- Minutes from district board meetings will be used by TEA to record adoption of and amendments to the budget.
- Budgets for the General Fund, the Food Service Fund (whether accounted for in the General Fund, a Special Revenue Fund or Enterprise Fund) and the Debt Service Fund must be included in the official district budget (legal or fiscal year basis). These budgets must be prepared and approved at least at the fund and function levels to comply with the state's legal level of control mandates. Funds to be budgeted and reported through PEIMS, both required and optional, are shown in Exhibit 2. Note: Districts may prepare and approve budgets for other funds and/or with even greater detail at their discretion. Such local decisions may affect the need for budget amendments and financial reporting requirements.
- The officially adopted district budget, as amended, must be filed with TEA through PEIMS (Public Education Information Management System) by the date prescribed in the annual system guidelines. Revenues, other sources, other uses, and fund balances

- must be reported by fund, object (at the fourth level), fiscal year, and amount. Expenditures must be reported by fund, function, object (at the second level), organization, fiscal year, program intent and amount. These requirements are discussed in further detail in the Data Collection and Reporting module.
- A school district must amend the official budget before exceeding a functional expenditure category, i.e., instruction, administration, etc., in the total district budget. The annual financial and compliance report should reflect the amended budget amounts on the schedule comparing budgeted and actual amounts. The requirement for filing the amended budget with TEA is satisfied when the school district files its Annual Financial and Compliance Report.

Local Requirements

In addition to state legal requirements, individual school districts may establish their own requirements for annual budget preparation. Local fiscal policies may dictate budgetary requirements which go beyond those required by the <u>Texas Education Code</u> and TEA. The Waco Independent School District has adopted the following local policies:

- The District shall operate on a fiscal year beginning September 1 and ending August 31.
- Budget planning shall be an integral part of overall program planning so that the budget effectively reflects the District's programs and activities and provides the resources to implement them. In the budget planning process, general educational goals, specific program goals, and alternatives for achieving program goals shall be considered, as well as input from the district and campus level planning and decisionmaking committees. Budget planning and evaluation are continuous processes and shall be a part of each month's activities.
- After it is presented to the Board and prior to adoption, a copy of the proposed budget shall be available upon request from the business office or Superintendent. The Superintendent or designee shall be available to answer questions arising from inspection of the budget.
- The annual public meeting to discuss the proposed budget and tax rate shall be conducted as follows:
 - The Board President shall request at the beginning of the meeting that all persons who desire to speak on the proposed budget and/or tax rate sign up on the sheet provided.
 - Prior to the beginning of the meeting, the Board may establish time limits for speakers.
 - Speakers shall confine their remarks to the appropriation of funds as contained in the proposed budget and/or the tax rate.
 - No officer or employee of the District shall be required to respond to questions from speakers at the meeting.
- The adopted budget provides authority to expend funds for the purposes indicated and in accordance with state law, Board policy, and the District's approved purchasing

procedures. The expenditure of funds shall be under the direction of the Superintendent or designee who shall ensure that funds are expended in accordance with the adopted budget.

 The budget shall be amended when a change is made increasing any one of the functional spending categories or increasing revenue object accounts and other resources.

FINANCIAL STRUCTURE AND BASIS OF ACCOUNTING

The Board of Trustees (the Board), a seven member group, has governance responsibilities over all activities related to public elementary and secondary school education within the jurisdiction of the Waco Independent School District (the District). Because members of the Board of Trustees (the Board) are elected by the public, have the authority to make decisions, appoint administrators and managers, and significantly influence operations, and have the primary accountability for fiscal matters, the District is not included in any other governmental "reporting entity" as defined by Governmental Accounting Standards Board, Statement No. 14, "The Financial Reporting Entity." The Waco Independent School District Public Facilities Corporation is included as a blended component unit within the reporting entity, as further discussed in Note 2 below.

The accounting policies of the District substantially comply with the rules prescribed in the Texas Education Agency's (TEA) <u>Financial Accountability System Resource Guide</u> (Resource Guide). These accounting policies generally conform to generally accepted accounting principles applicable to governmental units.

1. Government-Wide and Fund Financial Statements

The government-wide financial statements (i.e., the statement of net assets and the statement of activities) report information on all of the non-fiduciary activities of the government. For the most part, the effect of inter-fund activity has been removed from these statements. Government activities, which normally are supported by taxes and intergovernmental revenues, are reported separately from business-type activities, which rely to a significant extent on fees and charges for support. There are no business-type activities reported for the District.

The statement of activities demonstrates the degree to which the direct expenses of a given function or segment is offset by program revenues. Direct expenses are those that are clearly identifiable with a specific function or segment. Program revenues include 1) charges to customers or applicants who purchase, use, or directly benefit from goods, services, or privileges provided by a given function or segment, and 2) grants and contributions that are restricted to meeting the operational or capital requirements of a particular function or segment. Taxes and other items not properly included among program revenues are reported instead as general revenues.

Separate financial statements are provided for governmental funds, proprietary funds, and fiduciary funds even though the latter are excluded from the government-wide financial statements. Major individual governmental funds are reported as separate columns in the fund financial statements.

2. <u>Measurement Focus, Basis of Accounting, and Financial Statement Presentation</u>

The government-wide financial statements are reported using the economic-resources measurement focus and the accrual basis of accounting, as are the proprietary fund and fiduciary fund financial statements. Revenues are recorded when earned and expenses are recorded when a liability is incurred, regardless of the timing of related cash flows. Property taxes are recognized as revenues in the year for which they are levied. Grants and similar items are recognized as revenue as soon as all eligibility requirements imposed by the provider have been met.

Governmental fund financial statements are reported using the current financial resources measurement focus and the modified accrual basis of accounting. Revenues are recognized as soon as they are both measurable and available. Revenues are considered to be available when they are collectible within the current period or soon enough thereafter to pay liabilities of the current period. For this purpose, the District considers revenues to be available if they are collected within 60 days of the end of the current fiscal period. Expenditures generally are recorded when a liability is incurred, as under accrual accounting. However, debt service expenditures as well as expenditures related to claims and judgments, are recorded only when payment is due.

Property taxes and interest associated with the current fiscal period are considered to be susceptible to accrual and have been recognized as revenues of the current fiscal period. All other revenue items are considered to be measurable and available only when cash is received by the District.

The District reports the following major governmental funds:

- The General Fund is the District's primary operating fund. It accounts for all financial resources of the general government, except those required to be accounted for in another fund.
- The National School Lunch and Breakfast Fund is a special revenue fund used to account for resources restricted to, or designated for, child nutrition programs by the U.S. Department of Agriculture.
- The Debt Service Fund accounts for the resources accumulated and payments made for principal and interest on long-term general obligation debt of governmental funds.

Additionally, the District reports the following fund types:

• The Internal Service Fund accounts for workers' compensation insurance coverage provided to other departments of the District on a cost reimbursement basis.

- The Private-Purpose Trust Fund is used to account for resources legally held in trust for scholarships to be awarded to current and former students for post-secondary education. All resources of the fund, including any earnings on invested resources, may be used to support the activities listed in the preceding sentence.
- The Agency Fund accounts for assets held by the District in a purely custodial capacity. Since agency funds are custodial in nature (i.e. assets equal liabilities), they do not involve the measurement of operations.

Private-sector standards of accounting and financial reporting issued prior to December 1, 1989 generally are followed in both the government-wise and proprietary fund financial statements to the extent that those standards do not conflict with or contradict guidance of the Governmental Accounting Standards Board. Governments also have the option of following subsequent private-sector guidance for their internal service funds, subject to this same limitation. The District has elected not to follow subsequent private-sector guidance.

As a general rule the effect of inter-fund activity has been eliminated from the government-wide financial statements.

Proprietary funds distinguish operating revenues and expenses from non-operating items. Operating revenues and expenses generally result from providing services and producing and delivering goods in connection with a proprietary fund's principal ongoing operations. The principal operating revenues of the District's internal service fund is charged to the departments for workers compensation insurance. Operating expenses for the internal service fund include workers' compensation insurance claims, administration fees, and premiums paid to a governmental insurance risk management pool for stop-loss coverage. All revenues and expenses not meeting this definition are reported as non-operating revenues and expenses.

When both restricted and unrestricted resources are available for use, it is the District's policy to use restricted resources first, then unrestricted resources as they are needed.

3. Cash and Cash Equivalents

The District's cash and cash equivalents are considered to be cash on hand, demand deposits, public funds investment pools, and short-term investments with original maturities of three months or less from the date of acquisition.

4. Investments

Investments are stated at fair value, except for money market and participating interest-earning investment contracts that mature within one year of the date of their acquisition and nonparticipating investment contracts that are stated at cost.

5. Receivables and Payables

Activity between funds that is representative of lending/borrowing arrangements outstanding at the end of the fiscal year is referred to as either "due to/from other funds" (i.e., the current portion of inter-fund loans) or "advances to/from other funds"

(i.e., the non-current portion of inter-fund loans). All other outstanding balances between funds are reported as "due to/from other funds."

Advances between funds, as reported in the fund financial statements, are offset by a fund balance reserve account in applicable governmental funds to indicate that they are not available for appropriation and are not expendable available financial resources.

6. <u>Supplies and Inventory</u>

Supplies and materials inventory is valued at average cost. The cost of inventory is recorded as an expenditure at the time individual inventory items are consumed.

7. <u>Capital Assets</u>

Capital assets, which include land, buildings and improvements, furniture and equipment, and construction in progress, are reported in the government-wide financial statements. The District defines capital assets as assets with an initial, individual cost of more than \$5,000 and an estimated useful life in excess of two years. Such assets are recorded at historical cost or estimated historical cost if purchased or constructed. Donated capital assets are recorded at estimated fair market value at the date of donation.

The costs of normal maintenance and repairs that do not add to the value of the asset or materially extend assets lives are not capitalized.

Buildings and improvements, furniture and equipment, and vehicles are depreciated using the straight-line method over the following estimated useful lives:

<u>Assets</u>	<u>Years</u>
Buildings	50
Building Improvements	50
Furniture and Equipment	5 – 25
Vehicles	8 - 10

8. Compensated Absences

District employees are entitled to vacation and sick leave days earned by them for services performed. Vacation days lapse at the end of each year and have not been accrued. Sick days do accumulate, but employees are not paid the benefits on termination or retirement if they are not used; consequently, the benefits have not been accrued.

9. <u>Long-Term Obligations</u>

In the government-wide financial statements, long-term debt and other long-term obligations are reported as liabilities in the statement of net assets. Bond premiums and discounts are deferred and amortized over the life of the bonds using the effective-interest method. Bonds payable are reported net of the applicable bond premium or

discount. Bond issuance costs are reported as deferred charges and amortized over the term of the related debt.

In the fund financial statements, governmental fund types recognize bond premiums and discounts, as well as bond issuance costs, during the current period. The face amount of the debt issued is reported as other financing sources. Premiums received on debt issuances are reported as other financing sources, while discounts on debt issuances are reported as other financing uses. Issuance costs, whether or not withheld from the actual debt proceeds received, are reported as debt service expenditures.

10. Fund Equity

In the fund financial statements, governmental funds report reservations of fund balance for amounts that are not available for appropriations or are legally restricted by outside parties for use for a specific purpose. Designations of fund balance represent tentative management plans that are subject to change.

11. Data Control Codes

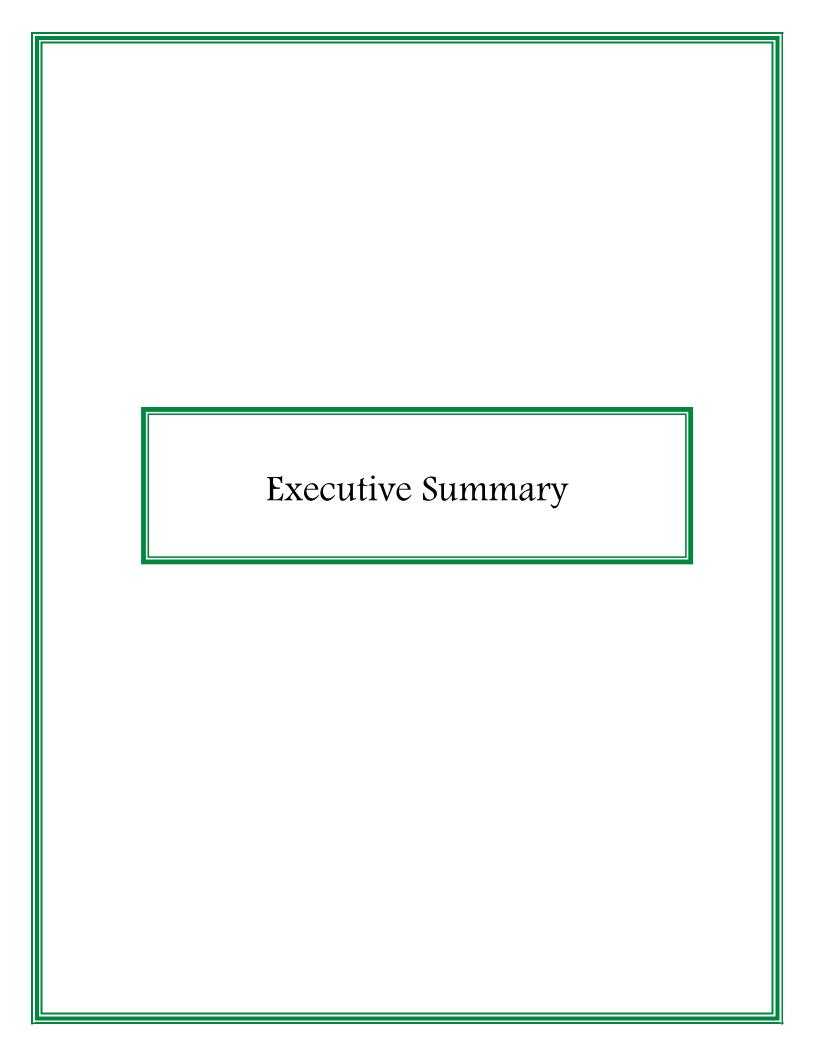
Data control codes refer to the account code structure prescribed by the TEA in the Resource Guide.

DATE	ACTIVITY	RESPONSIBLE PARTY
Monday November 30, 2018 through Tuesday January 15, 2019	Set up balance sheet and expenditure accounts in TEAMS for 2019-2020 special revenue funds	Director Budget & Payroll
Wednesday January 16, 2019	 Budget Review Preview Projected Revenues for 17-18 & 18-19 Preview Projected ADA for 17-18 & 18-19 	Asst Superintendent of Finance Director Budget & Payroll
Friday February 8, 2019	 Completion of preliminary 19-20 revenue and beginning fund balance projections for Local Maintenance, Food Service and Debt Service Funds Completion of budget parameters 	Director Budget & Payroll Asst Superintendent of Finance
Thursday February 14, 2019	Presentation of budget information at Board workshop	 Asst Superintendent of Finance Asst Superintendent of HR Director of Budget & Payroll
Friday February 22, 2019	Distribution of Special Program Allocations to campus principals	Program Manager
Friday March 22, 2019	Distribution of non-payroll allocations, staff rosters planning worksheets to campus principals	Director Budget & Payroll Asst Superintendent of Finance
Friday March 22, 2019	Additional Request form sent out to campus principals.	Director Budget & Payroll Asst Superintendent of Finance
Friday April 12, 2019	Distribution of budget allocations and worksheets to centralized services	Director Budget & Payroll Asst Superintendent of Finance
Friday April 19, 2019	Federal programs review	Asst Superintendent of Finance

DATE	ACTIVITY	RESPONSIBLE PARTY
Friday April 19, 2019	 Campus (elementary) non-payroll worksheets due in TEAMS / Budget Office Campus (elementary) Additional Requests due in Budget Office 	School Campus Principals
Monday April 29, 2019	Receipt of preliminary property values and revenue estimates	Asst Superintendent of FinanceAppraisal District
Friday May 3, 2019	 Campus (secondary) non-payroll worksheets due in TEAMS / Budget Office Campus (secondary) Additional Request due in Budget Office 	School Campus Principals
Friday May 17, 2019	 Department non-payroll worksheets due in TEAMS / Budget Office Department Additional Requests due in Budget Office 	Department Heads
Wednesday June 5, 2019	Federal grant budgets (with July 1-June 30 fiscal year) due in Budget Office and Grants Accountant Office	Federal Grant Administrators
Wednesday June 12, 2019	Discussion of additional requests with Cabinet	CabinetFinance Staff
Thursday June 20, 2019	Presentation of budget information at Board workshop	 Asst Superintendent of Finance Asst Superintendent of HR Director Budget & Payroll
Tuesday June 25, 2019	Budget Office and special program review, reconciliation and clean-up of campus submissions	 Asst Superintendent of Finance Director Budget & Payroll Special Program Directors
Tuesday July 16, 2019	Completion of proposed budget and internal calculation of rollback rate	 Asst Superintendent of Finance Director Budget & Payroll
L	<u>I</u>	22

DATE	ACTIVITY	RESPONSIBLE PARTY			
Thursday July 18, 2019	Possible presentation of budget information to Board of Trustees, discussion and possible approval of salary increases and schedules	 Asst Superintendent of Finance Asst Superintendent of HR Director of Budget & Payroll 			
Thursday July 18, 2019	Certification of anticipated tax collection rate and verification of rollback calculations	Tax Collector / Assessor			
Thursday July 18, 2019	Deadline for ARB to approve appraisal records	Appraisal Review Board			
Thursday July 18, 2019	Deadline for Chief Appraiser to certify tax rolls	Appraisal District			
Monday July 29, 2019	72-hour notice for Board meeting	Superintendent's Office			
Thursday August 1, 2019	Meeting of Board of Trustees (specially called meeting) to decide on public meeting date to discuss budget and proposed tax rate and receive presentation of proposed budget and tax rate	Superintendent Asst Superintendent of Finance Director of Budget & Payroll			
Friday August 2, 2019	Post proposed budget summary on district website	Asst Superintendent of Finance Director Budget & Payroll			
Monday August 19, 2019	Submission of meeting notice to newspaper for publication	Asst Superintendent of Finance Finance Department Secretary			
Monday August 19, 2019	Publication of "NOTICE OF PUBLIC MEETING TO DISCUSS BUDGET AND PROPOSED TAX RATE" (10-30 days prior to meeting date)	Superintendent's Office			
Monday August 26, 2019	72-hour notice for Board meeting	Superintendent's Office			
Thursday August 29, 2019	Public meeting on budget and proposed tax rate	Board of Trustees			
L	<u> </u>				

DATE	ACTIVITY	RESPONSIBLE PARTY	
Thursday August 29, 2019	Meeting of Board of Trustees to adopt budget and tax rate	Board of TrusteesSuperintendent	
Friday September 27, 2019	Publish budget book to website	Director Budget & PayrollPublic Information OfficerWeb Master Finance	



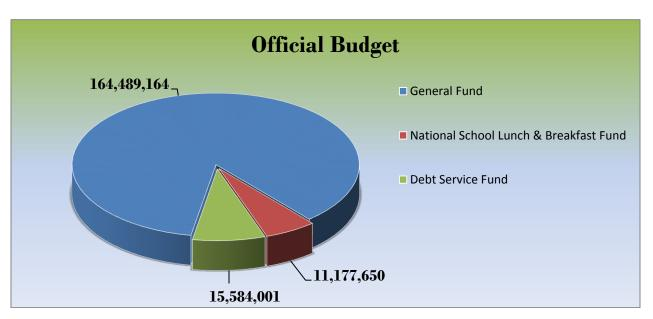
Executive Summary

This document represents the Official Budget for the Waco Independent School District for the 2019-2020 fiscal year. Combined with the annual financial report, these documents are used to present the financial plan and the results of operations of the District.

Budgets for the General Fund, Food Service Fund, and Debt Service Fund must be included in the official district budget. These budgets must be prepared and approved, minimally, at the fund and function levels to comply with the state's legal level of control mandate. District's may prepare and approve budgets for other funds and/or at greater levels of detail at their discretion. Such local decisions may affect the need for budget amendments and financial reporting. Inclusion of budgets for grant programs is not required for a school district's officially adopted annual budget. The official budget is reported to the Texas Education Agency through the Public Education Information Management System (PEIMS) annually as prescribed in the system guidelines.

The Official Budget

Under Texas Education Agency guidelines, the official budget, which funds most of the District's ongoing operations, includes budgets for the General Fund, Food Service Fund, and Debt Service Fund. Budgeted appropriations for the 2019-2020 year total \$191,250,815.



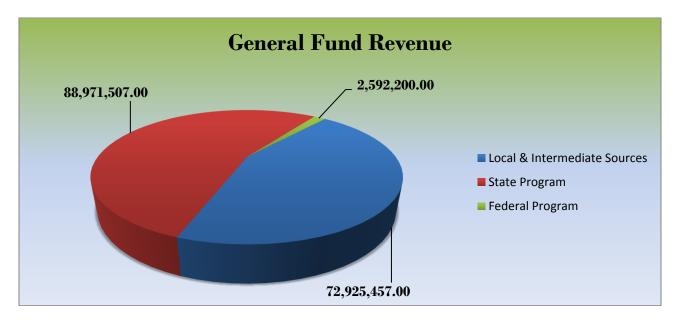
These funds are governmental fund types with budgetary control used to account for transactions resulting from on-going organizations and activities from a variety of revenue sources for which the fund balance is controlled by the District's actions. Governmental fund types utilize a modified accrual basis of accounting. Separate funds are used to maintain the integrity of specific revenue purposes, as required by law.

The General Fund

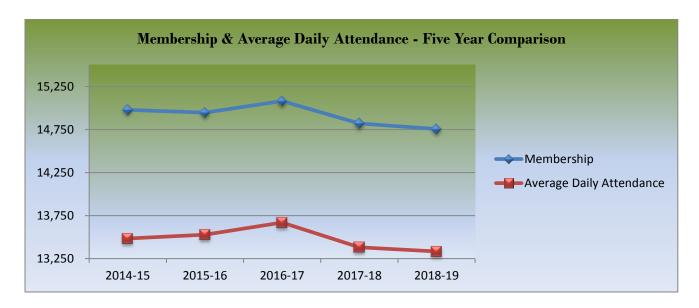
The General Fund is used to account for funds over which the District's Board of Trustees has wide discretion in their use as provided by law. The General fund includes transactions as a result of revenues from maintenance and operations taxes, investment income, state foundation entitlements and other federal programs revenue.

Revenues

As is typical of property-poor districts, our primary source of revenue is the State Foundation School Program and Available School Fund, which comprises about 54.09% of the General Fund's revenue. Another 44.33% comes from local and intermediate source revenue, primarily property taxes. The remaining 1.58% is generated from federal sources, such as Medicaid reimbursements and indirect cost recovery from federal grants.

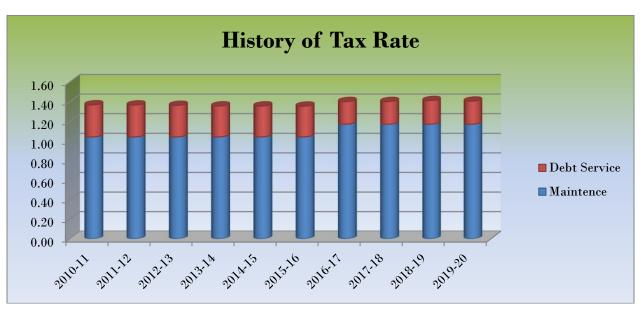


The State Foundation School Program consists of three tiers of funding. Tier I revenue, which includes funding for mandated programs such as, gifted and talented education, career and technology education, services to student with disabilities, compensatory education and bilingual education is based primarily on the District's average daily attendance weighted for special populations. The 2019-20 budget is based on a projected average daily attendance of 13,265. The District's average daily attendance for 2018-19 school year was 13,333.



Tier II funding is designed to provide equalized funding for property-poor districts and yields a guaranteed funding level for districts across the state. Both Tier II and Tier III funding, which assists districts in funding existing debt and new construction of instructional facilities, depend greatly on a district's property value and local tax effort, i.e., tax collections.

As property valuations increase and State funding declines, the District becomes increasingly reliant on local sources of revenue, primarily property taxes, for financial support of its operations. The 2019-20 budget is based on a total tax rate of \$1.302450 per \$100 of property value. The 2018-19 rate will generate estimated tax collections of \$85.9 million, \$70.5 million in maintenance and operations for the General Fund with the remaining \$15.4 million servicing the District's bonded debt. The maintenance and operations rate of \$1.068350 and the product of the state compression percentage, as determined under Education Code 42.2516, multiplied by \$1.50.

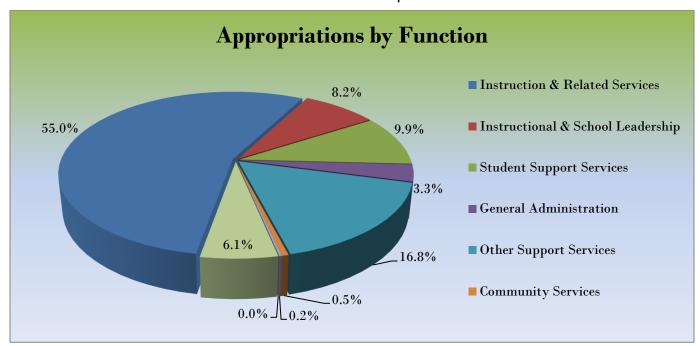


Expenditures

Appropriation for District expenditures are categorized in several ways. As required by TEA regulation, the budget must be prepared and adopted by functional area. However, appropriations are also categorized by object of expenditure, organization, and by program intent.

Expenditure by Function

The following chart illustrates the breakdown of the General Fund budget by major functional categories. As would be expected, over half, 55.0% is appropriated for Instruction and Instructional Related Services, including classroom instruction, instructional resources and media services and curriculum and instructional staff development.



Another 9.9% has been appropriated for student support functions such as, guidance, counseling, and evaluation services, social work and attendance services, health services, student transportation and extracurricular activities. In fact, 64.9% of the General Fund budget is designated for functions with direct student impact.

Only 8.2% of the funds are budgeted for instructional and school leadership and 3.3% for general administration. Instructional and school leadership includes the cost of campus administration and centralized instructional administration. The latter costs, along with general administration, are considered in determining the District's administrative cost ratio. The District's administrative cost ratio for 2017-2018 was 9.37%, below the acceptable administrative cost ratio of 11.05% established by the Texas Education Agency for districts of comparable size.

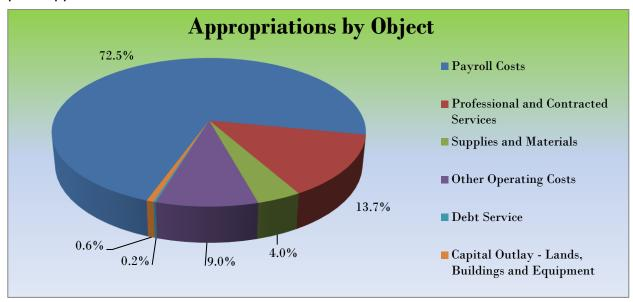
Other support services which indirectly impact students, make up 16.8% of the total budget. These services include the cost of plant maintenance and operations, including the cost of utilities, school safety and data processing services and information systems.

The remaining 6.8% of budgeted expenditures are allocated to ancillary services, funding the District's after school programs and other community partnerships; debt service; and

intergovernmental charges. These intergovernmental charges represent transfers to other governmental entities in support of the Juvenile Justice Alternative Education Program and a tax increment fund established under Chapter 311 of the Tax Code, in conjunction with other governmental entities in the city of Waco for the betterment of the community.

Expenditure by Object

Reviewing the District's budget by object of expenditure, we find that payroll costs, including the costs of employee benefits, make up over 72.5% of the budget. This concentration in salaries and wages is to be expected in a service-oriented organization. In addition, the District's commitment to small community schools tends to increase payroll costs, particularly in the area of campus support.



The Board approved a general compensation increase which is included in the 2019-20 proposed budgets. Employees paid on the Teacher schedule will receive an average increase of 7.6% for the 2019-20 school year. Employees paid on the Auxiliary and Clerical/Paraprofessional will also receive an average increase of 4% while Administrative/Other Professional schedules will receive 3% increase on the appropriate midpoint.

To remain competitive with other similar and surrounding districts, the proposed budget also includes an increase in the substitute pay schedule, temporary/extra duty rates and the stipend schedule. The minimum hourly rate was adjusted to \$11.00 for cafeteria/custodial workers and \$14.14 for instructional aides. Administration also recommends an increase in the district contribution for health insurance and pharmacy benefits. The district contribution will increase from \$404.25 per employee per month to \$404.26.

Professional and contracted services, which include utilities, telecommunication cost, legal, audit and tax collection fees, maintenance and repair services, comprise 13.7% of the budget. The remaining funds are budgeted for supplies and materials, including textbooks and testing materials, 4.0%, other operating expenditures such as travel, insurance and election cost, 9.0%, debt service payments, 0.2% capital outlay, .6%.

Fund Balance

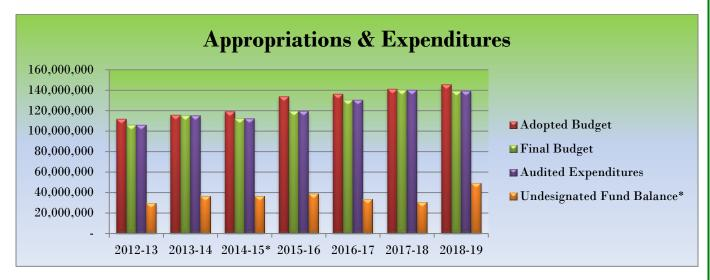
Eighteen years ago, as the Waco Independent School District closed its books for fiscal year 1994-95; it found itself in a precarious position, financially. The total fund balance for the General Fund had dropped to just over \$0.5 million and all but \$49,000 of that was restricted and unavailable to fund future obligations. Since that time, the District has worked diligently to reestablish an adequate fund balance without negatively affecting instructional programs. As a result, the District anticipates a fund balance of over \$53 million to begin the 2019-2020 year, 91.56% of which is unrestricted and undesignated.

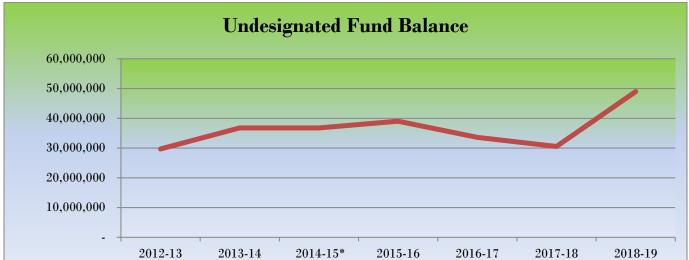
Appropriations, Expenditures and Fund Balance Comparison										
Fiscal Year	Adopted Budget	Final Budget	Audited Expenditures	Audited Expenditures as a Percent of Final Budget	Total Fund Balance*	Undesignated Fund Balance*	Undesignated Fund Balance as a Percent of the Total	Undesignated Fund Balance as a Percent of the Subsequent Year's		
1994-95	Not available	68,111,498	66,415,384	97.51%	534,042	48,868	Fund Balance 9.15%	Final Budget 0.07%		
1995-96	Not available	71,425,998	69,195,300	96.88%	3,734,662	2,883,179	77.20%	3.78%		
1996-97	78,088,501	76,291,137	73,256,339	96.02%	8,203,224	5,699,644	69.48%	7.42%		
1997-98	76,375,627	76,825,494	70,192,374	91.37%	14,482,152	10,861,779	75.00%	13.17%		
1998-99	79,702,836	82,444,551	76,429,873	92.70%	15,996,774	15,325,367	95.80%	17.88%		
1999-00	83,793,681	85,723,096	81,211,873	94.74%	15,885,548	14,058,496	88.50%	15.73%		
2000-01	85,854,740	89,347,542	86,726,227	97.07%	17,623,939	16,704,186	94.78%	18.01%		
2001-02	90,847,161	92,740,315	87,895,786	94.78%	17,849,319	16,413,448	91.96%	17.29%		
2002-03	91,290,939	94,929,498	90,503,719	95.34%	21,350,353	20,695,141	96.93%	21.65%		
2003-04	93,846,098	95,605,193	92,710,206	96.97%	24,519,784	23,446,243	95.62%	23.58%		
2004-05	96,873,781	99,417,199	94,229,661	94.78%	26,163,935	25,751,743	98.42%	24.16%		
2005-06	98,777,188	106,587,900	104,765,322	98.29%	26,313,285	24,987,601	94.96%	22.72%		
2006-07	104,137,810	109,964,256	103,946,893	94.53%	23,042,492	20,693,381	89.81%	19.37%		
2007-08		, ,								
	106,841,414	111,357,795	108,865,343	97.76%	25,720,211	23,869,841	92.81%	21.43%		
2008-09	108,880,159	111,357,797	108,007,230	96.99% 97.23%	26,208,934 29,036,793	24,886,922 27,072,569	94.95%	22.03%		
2010-11	118,921,289	115,639,210	110,464,702	95.53%	30,363,618	27,424,.965	90.32%	22.65%		
2011-12	112,742,711	121,104,362	106,149,940	87.65%	34,905,994	29,770,570	85.29%	20.76%		
2012-13	111,504,746	143,419,061	114,989,451	80.18%	32,913,938	29,668,401	90.14%	25.70%		
2013-14	115,451,840	121,483,117	112,371,046	92.50%	40,437,817	36,742,623	90.86%	30.81%		
2014-15*	119,249,496	129,153,834	119,324,354	92.39%	42,983,412	36,747,458	85.49%	27.50%		
2015-16 2016-17	133,629,115 136,212,806	143,419,061 138,719,977	130,478,472 141,433,696	90.98% 101.96%	45,917,241 41,367,901	39,036,156 33,565,407	85.01% 81.14%	28.14% 23.82%		
2017-18	140,883,148	142,007,446	139,063,947	97.93%	40,370,851	30,506,084	75.56%	21.65%		
2018-19	145,530,904	151,363,501	140,223,572	92.64%	53,484,878	48,968,104	91.56%	21.0070		
	for Food Servi		•			•				

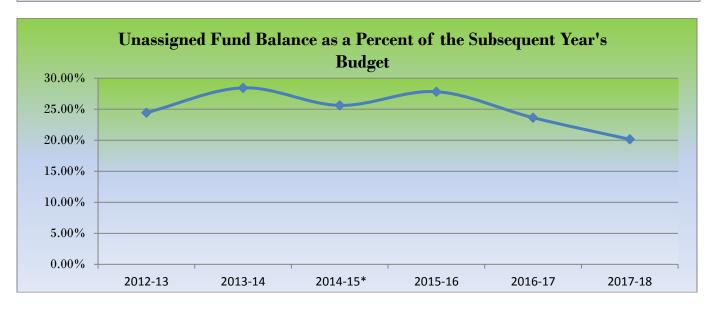
^{*} Adjusted for Food Services Deficit

^{**}Expenditures and Fund Balances are projected as of August 31, 2014.

Most recently, excess fund balance has been utilized to fund numerous special projects during the school year. This planned, short-term use of the fund balance will not negatively impact the District's overall financial position.





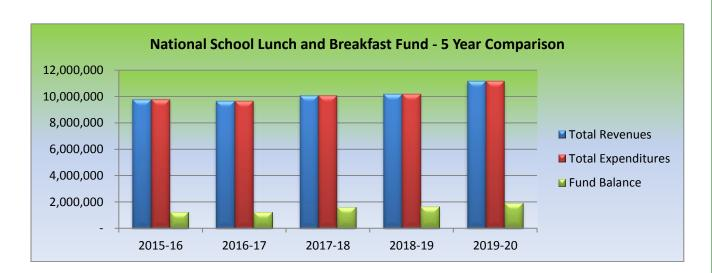


THE NATIONAL SCHOOL LUNCH AND BREAKFAST FUND

The Texas Education Agency has set additional requirements for school district budgets. One of these requirements is that, regardless of fund type, the National School Lunch and Breakfast Fund must be included as a part of the Official Budget. Alternatively, the District may prepare and include other funds, at its discretion.

The District accounts for its food service program in a special revenue fund. Because of the District's demographics, over 95% of the program's revenues are generated through the federal government's National School Lunch and Breakfast Program.

For many years, declining participation coupled with rising costs resulted in an increasing deficit in the Child Nutrition Program. In an effort to curb this trend, the District outsourced the management of its food services. Sodexo Inc. and Affiliates that manage the program undertook major steps to promote efficiency and decrease costs in the 2002-2003 school year, their goal being to eliminate the deficit within three years. Falling just short of breaking even in 2002-03, the company refunded \$ 45,000 to the District in order to maintain the beginning fund balance. In 2005-06, the goal was reached of eliminating the deficit. It is anticipated that in 2019-20 the District will achieve a break even position, which continues this practice of efficiency and decreasing cost.



THE DEBT SERVICE FUND

Debt service funds are established to fund a district's bonded debt payments for principal and interest. Until recently, debt was serviced totally through the Interest and Sinking (I&S) portion of the tax rate. Beginning in the 1999-2000 fiscal year, the State funding formula included a Tier III funding allotment to assist school districts with facilities acquisitions and improvements. Tier III consists of two programs, the Existing Debt Allotment (EDA) and the Instructional Facilities Allotment (IFA). These programs fund debt acquired in the acquisition of facilities and, like Tier II funding, are based on a district's average daily attendance, property values, and tax collection efforts.

With the authorization of the Existing Debt Allotment in 2001-02, the District was able to lower the debt portion of the tax rate from \$ 0.1400 to \$ 0.1253. The following year, the rate was again lowered to \$ 0.1185. In spite of the negative impact of rising property values in the past three years, the District maintained that rate through 2005-06. In 2006-07, the district raised the debt portion of the tax rate from \$ 0.1185 to \$ 0.1220 and maintained that rate for 2007-08. In 2008-09, the district raised the debt portion of the tax rate from \$ 0.1220 to \$ 0.319099. In 2009-10, the district raised the debt portion of the tax rate from \$ 0.319099 to \$ 0.3263. In 2010-11, the district lowered the debt portion of the tax rate from \$ 0.3263 to \$ 0.324750. In 2011-12, the district lowered the debt portion of the tax rate from \$ 0.324750 to \$ 0.320998. In 2012-13, the district lowered the debt portion of the tax rate from \$ 0.320998 to \$ 0.315180. In 2013-14, the district decreased the debt portion of the tax rate from \$ 0.315180 to \$ 0.31480. In 2014-15, the district decreased the debt portion of the tax rate from \$ 0.31480 to \$ 0.31324. In 2015-16, the district decreased the debt portion of the tax rate from \$ 0.31324 to \$ 0.27324. In 2016-17, the district decreased the debt portion of the tax rate from \$0.27324 to \$0.23000. In 2017-18 the district increased the debt portion of the tax rate from \$0.23000 to \$0.24000. In 2018-19 the district decreased the debt portion of the tax rate from \$0.24000 to \$0.234080. In 2019-20 the district increased the debt portion of the tax rate from \$0.234080 to \$0.234100.

Debt Service Obligations for 2019-2020

Debt Series	Principal	Interest	Total
Unlimited Tax Refunding Bonds, Series 2006	0	0	0
School Building Unlimited Tax Bonds, Series 2008	0	0	0
School Building Unlimited Tax Bonds, Series 2009	0	0	0
Unlimited Tax Refunding Bonds, Series 2010	1,795,000	80,956	1,875,956
Unlimited Tax Refunding Bonds, Series 2013	1,650,000	102,200	1,752,200
Unlimited Tax Refunding Bonds, Series 2014	10,000	312,400	322,400
Unlimited Tax Refunding Bonds, Series 2015	3,245,000	4,061,850	7,306,850
Unlimited Tax Refunding Bonds, Series 2016	0	2,233,900	2,233,900
Totals	6,700,000	6,791,306	13,491,306

OTHER SPECIAL REVENUE FUNDS

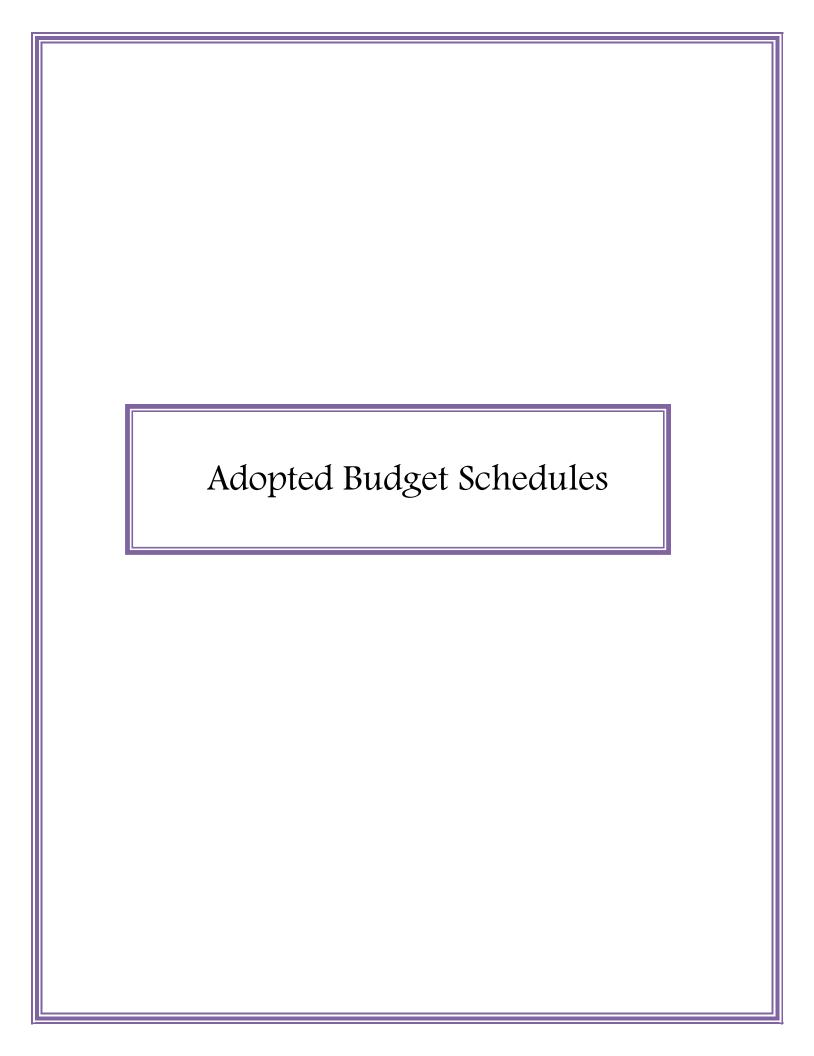
In addition to the National School Lunch and Breakfast Fund, the District's Special Revenue Funds also include a multitude of funds established to account for revenues (and their related expenditures) designated for special purposes. These funds primarily consist of entitlement grants (grants that are allotted by the Texas Education Agency on a per capita basis and designated for specific student populations) but do include a number of competitive grant awards, as well as, campus activity and donated funds.

Although not required, budgets should be established and used for all grant programs. The budget is a financial blueprint of the grant program's goals and objectives. It limits the amount and type of expenditures to those that have been approved and provides a basis for evaluating and reporting actual and budgeted amounts. This information reflects the performance of the programs.

The majority of the grants are federal grants funded through the Department of Education. Federal grants like ESEA Title I, Part A continue to fund supplemental programs that aid our students. Special Education population receives aid from IDEA B Formula and Preschool grants to meet the needs of their students. A primary source of funds for recruiting, hiring, and retaining highly qualified teachers and principals and pupil service personnel is the ESEA Title II, Part A, Teacher and Principal Training and Recruiting Fund.

The State continues to fund the State Deaf and the Regional School for the Deaf which meets the needs of the physically challenged students within the surrounding districts with which we have shared services agreements.

The District also applies and is awarded a number of competitive grants from Federal, State, and Local sources. Budgets for these grants are placed as awarded. Budgets for these other Special Revenue Funds are not included in this document as part of the Official Budget.



Waco Independent School District OFFICIAL BUDGET For the 2019-20 Fiscal Year

			Cl	nild Nutrition		Debt			
		General		Services		Service			
		Fund		Fund		Fund		Total	
Revenues:									
Local and Intermediate Source Revenue	\$	72,925,457	\$	558,985	\$	15,584,001	\$	89,068,443	
State Program Revenue		88,971,507		50,010			\$	89,021,517	
Federal Program Revenue		2,592,200		10,568,655			\$	13,160,855	
Total Revenues	\$	164,489,164	\$	11,177,650	\$	15,584,001	\$	191,250,815	
Appropriations:									
Instruction	\$	85,296,972					\$	85,296,972	
Instructional Resources and Media Svcs		1,042,749					\$	1,042,749	
Instructional Staff Development and Curriculum Development		3,956,306					\$	3,956,306	
Instructional Leadership		3,840,985					\$	3,840,985	
School Leadership		9,631,534					\$	9,631,534	
Guidance, Counseling and Evaluation Svcs		5,235,837					\$	5,235,837	
Social Work Services		848,039					\$	848,039	
Health Services		1,194,913					\$	1,194,913	
Student Transportation		4,312,145					\$	4,312,145	
Food Services		-		11,177,650			\$	11,177,650	
Extracurricular Activities		4,659,766					\$	4,659,766	
General Administration		5,476,758					\$	5,476,758	
Plant Maintenance and Operations		19,514,738					\$	19,514,738	
Security and Monitoring Services		3,312,780					\$	3,312,780	
Data Processing Services		4,789,820					\$	4,789,820	
Community Services		866,410					\$	866,410	
Debt Service		355,913				14,340,063	\$	14,695,976	
Facilities Acquisition and Construction		_							
Payments to Shared Services Arrangement		720,000					\$	720,000	
Payments to Juvenile Justice Alternative Education Program		654,000					\$	654,000	
Payments to Tax Increment Fund		7,719,299				1,173,006	\$	8,892,305	
Other Intergovernmental Charges		876,200					\$	876,200	
Total Appropriations	\$	164,305,164	\$	11,177,650	\$	15,513,069	\$	190,995,883	
Excess (Deficiency) of Estimated Revenues Over Appropriations	\$	184,000			\$	70,932	\$	254,932	
Other Financing Sources/(Uses)	•	(184,000)			,		\$	(184,000)	
Net Change in Fund Balance	_	(101,000)			\$	70,932	\$	70,932	
Fund Balance, beginning of year		42.325.667		3,163,222	Ψ	3,810,796	•	49,299,685	
Fund Balance, end of year	\$	42,325,667	\$	3,163,222	\$	3,881,728	\$	49,370,617	
Non-spendable Funds:	Ψ	12,020,007	Ψ	0,100,222	Ψ	0,001,720	\$	-	
Inventories		(200,000)					\$	(200,000)	
Restricted Funds:		(200,000)					Ψ	(200,000)	
						12 001 7001	¢	(3,881,728)	
Retirement of Long-term Debt				(2.17.2.000)		(3,881,728)		(3,163,222)	
National School Lunch and Breakfast Program		(1,000,000)		(3,163,222)			\$		
Committed Funds:		(1,000,000)					\$	(1,000,000)	
Construction									
Capital Expenditures for Equipment		1/00 0001					•	1,00,000	
Assigned Funds:		(600,000)					\$	(600,000)	
Construction									
Encumbrances									
Object Code 6491-Statutorily Required Public Notices	_						\$	-	
		(1,800,000)		(3,163,222)		(3,881,728)		(8,844,950	
Unreserved and Undesignated Fund Balance	\$	40,525,667					\$	40,525,667	

Waco Independent School District BUDGET SUMMARY BY OBJECT For the 2019-2020 Fiscal Year

	Child Nutrition			Debt				
	General Services Service		Services		Service	Memorandum		
	Fund		Fund		Fund		Total	
Revenues:								
Local and Intermediate Source Revenue	\$ 72,925,457	\$	558,985	\$	15,584,001	\$	89,068,443	
State Program Revenue	88,971,507		50,010			\$	89,021,517	
Federal Program Revenue	2,592,200		10,568,655			\$	13,160,855	
Total Revenues	\$ 164,489,164	\$	11,177,650	\$	15,584,001	\$	191,250,815	
Appropriations:								
Payroll Costs	\$ 119,111,497	\$	3,547,519			\$	122,659,016	
Professional and Contracted Services	22,458,098		6,313,070			\$	28,771,168	
Supplies and Materials	6,517,046		1,099,401			\$	7,616,447	
Other Operating Expenditures	14,804,046		33,925		1,173,006	\$	16,010,977	
Debt Service	355,913		-		14,340,063	\$	14,695,976	
Capital Outlay - Lands, Building and Equipment	 1,058,259		230,000			\$	1,288,259	
Total Appropriations	\$ 164,304,859	\$	11,223,915	\$	15,513,069	\$	191,041,843	
Excess (Deficiency) of Estimated Revenues Over Appropriations	\$ 184,000	\$	-	\$	70,932	\$	254,932	
Other Financing Sources/(Uses)	(184,000)	·		·		\$	(184,000)	
Net Change in Fund Balance	\$ -	\$	-	\$	70,932	\$	70,932	
Fund Balance, beginning of year	42,325,667		3,163,222		3,810,796	\$	49,299,685	
Fund Balance, end of year	\$ 42,325,667	\$	3,163,222	\$	3,881,728	\$	49,370,617	
								

Waco Independent School District GENERAL FUND THREE YEAR COMPARISON For the 2019-2020 Fiscal Year

	2017-2018 2018-2019						2019-2020	
		Audited		Amended		Projected	•	Proposed
		Actual		Budget Actual		Actual	al Bud	
Revenues:								
Local and Intermediate Source Revenue	\$	66,988,569	\$	65,165,819	\$	67,682,006	\$	72,925,457
State Program Revenue		71,132,039		72,071,686		61,912,449		88,971,507
Federal Program Revenue		3,645,625		3,661,226		2,962,551		2,592,200
Total Revenues	\$	141,766,233	\$	140,898,731	\$	132,557,006	\$	164,489,164
Appropriations:								
Instruction	\$	74,971,068	\$	78,780,448	\$	75,728,468	\$	85,296,972
Instructional Resources and Media Svcs		865,264		930,234		880,711		1,042,749
Instructional Staff Development and Curriculum Development		3,645,097		4,047,747		3,658,836		3,956,306
Instructional Leadership		2,374,649		2,925,608		2,887,137		3,840,985
School Leadership		9,430,864		9,620,603		9,480,191		9,631,534
Guidance, Counseling and Evaluation Svcs		3,780,556		4,612,675		4,340,486		5,235,837
Social Work Services		813,884		948,737		745,132		848,039
Health Services		1,142,576		1,156,156		1,133,136		1,194,913
Student Transportation		4,703,866		4,324,836		3,235,651		4,312,145
Food Services		-		-				-
Extracurricular Activities		4,274,675		4,254,797		3,776,464		4,659,766
General Administration		4,752,725		5,067,942		4,622,923		5,476,758
Plant Maintenance and Operations		16,397,085		16,750,001		14,511,804		19,514,738
Security and Monitoring Services		2,085,415		2,803,649		2,143,230		3,312,780
Data Processing Services		2,720,092		4,606,406		3,602,400		4,789,820
Community Services		800,312		971,304		877,803		866,410
Debt Service		355,398		355,913		352,936		355,913
Facilities Acquisition and Construction		1,035,883		334,259		241,870		_
Payments to Shared Services Arrangement		538,253		693,345		-		720,000
Payments to Juvenile Justice Alternative Education Program		456,901		580,000		479,610		654,000
Payments to Tax Increment Fund		5,901,675		6,756,241		6,663,599		7,719,299
Other Intergovernmental Charges		832,723		842,600		839,620		876,200
Total Appropriations	\$	141,878,961	\$	151,363,501	\$	140,202,007	\$	164,305,164
Excess (Deficiency) of Estimated Revenues Over Appropriations	\$	(112,728)	\$	(10,464,770)	\$	(7,645,001)		184,000
Other Financing Sources				-				
Other Financing Uses		(688,084)		(548,055)		(668,775)		(184,000)
Net Change in Fund Balance	\$	(800,812)	\$	(11,012,825)	_	(8,313,776)	\$. ,
Fund Balance, beginning of year	·	44,822,488	•	44,588,730	ľ	44,588,730		42,325,667
Fund Balance, end of year	\$	44,021,676	\$	33,575,905	\$	36,274,954	\$	42,325,667
	Ψ	,	*	11,1, 3,, 30	_	,-, .,, 5 1	*	,:_0,001

	For the Fiscal Year 2019-20		Dood on the st	A
		Audited Actual	Projected Actual	Approved Budget
		2017-2018	2018-2019	2019-2020
Local an	d Intermediate Source Revenue:			
5711	Taxes, Current Year Levy	58,327,717	63,501,344	63,309,993
5712	Taxes, Prior Years	530,657	645,398	670,000
5719	Penalties, Interest and Other Tax Revenues	673,079	678,897	732,000
Total Lo	ocal Real and Personal Property Taxes	59,531,453	64,825,639	64,711,993
5729	Local Revenue form Services Renered to Other School Districts	18,360	81,761	94,000
	ocal Revenues from Services Renered to Other School Districts	18,360	81,761	94,000
5735	Tuition, Regular Day	125,782	155,738	169,000
5739	Tuition, After School	143,215	150,898	165,000
5742	ition and Fees	268,997 942,771	306,636 1,422,656	334,000
5743	Earnings from Temporary Deposits and Investments Rent	231,270	205,352	1,060,000 192,500
5743	Revenues from Foundations, Other Non-Profit Organizations,	231,270	203,332	172,300
	Gifts and Bequests	O .	Ü	9
5745	Insurance Recovery	18,509	34,174	
5746	Property Taxes Collected for Tax Increment Fund	5,202,607	5,863,563	5,864,364
5749	Other Revenues from Local Sources	271,133	232,994	255,000
	ther Revenues from Local Sources			
5752	Athletic Activities	321,543	7,758,739 268,765	7,371,864
5753				292,500
5755	Non Athletic Events	5,615	4,400	4,500
5759	Enterprising Services	5,634	2,418	3,000
	Cocurricular, Enterprising Services or Activities	170,677	122,675	113,600
5761	evenues from Cocurricular, Enterprising Services or Activities	503,469	398,258	413,600
5769	CED-\$II	-	-	-
	Miscellaneous Revenues from Intermediate Sources		-	-
Total Re	evenues from Intermediate Sources		-	-
	Total Local and Intermediate Source Revenues	66,988,569	73,371,033	72,925,457
	gram Revenue:			
5811	Per Capita Apportionment	2,819,366	6,505,318	3,302,400
5812	Foundation School Program Act Entitlements	62,112,226	58,800,483	79,253,186
5819	Other Foundation School Program Act Revenues		112,861	
	er Capita and Foundation School Program Act Revenues	64,931,592	65,418,662	82,555,586
5829	State Program Revenues Distributed by Texas Education Agency		-	-
	ate Program Revenues Distributed by Texas Education Agency		-	-
5831	Teacher Retirement/TRS Care - On-Behalf Payments	6,200,447	5,558,771	6,415,921
5839	State Revenues from State of Texas Government Agencies	0	0	
	Other Than TEA	-		-
Total St	ate Revenues from State of Texas Government Agencies	6,200,447		
Other T	han TEA			6,415,921
	Total State Program Revenues	71,132,039	65,418,662	88,971,507
<u>Federal F</u>	Program Revenue:			
5922	National School Lunch Program-Indirect Cost	354,698	338,005	398,100
5929	Federal Revenues Distributed by Texas Education Agency	500,014	62,397	173,700
Total Fe	ederal Revenues Distributed by Texas Education Agency	854,712	400,402	571,800
5931	School Health and Related Services (SHARS)	2,424,830	2,830,979	1,856,900
5932	Medicaid Administrative Claiming Program (MAC)	157,781	118,500	52,700
5939	Federal Revenues Distributed by State of Texas Government	0	0	0
	Agencies Other Than TEA			
5941	Impact Aid	2,599		2,500
5949	Federal Revenues Distributed by the Federal Government	205,703	307,090	108,300
Total Fe	ederal Revenues Distributed by State of Texas Government	-,		.,
	es Other Than TEA	2,790,913	3,256,569	2,020,400
90.101	Total Federal Program Revenues	3,645,625	3,656,971	2,592,200
Total Re	-	141,766,233	142,446,666	164,489,164
TOTALKE	¥011003	141,/00,233	142,440,000	104,407,104

		Audited Actual 2017-2018	Projected Actual 2018-2019	Approved Budget 2019-2020
Instruction an	d Instructional Related Services			
11 Instructio				
6100	Payroll Costs	70,661,669	79,106,128	78,278,135
6200	Professional and Contracted Services	1,836,295	2,120,355	3,250,950
6300	Supplies and Materials	1,846,959	2,612,264	3,017,935
6400	Other Operating Expenditures	603,130	508,488	749,952
6600	Capital Outlay	23,015	-	-
Total Ir	struction	74,971,068	84,347,234	85,296,972
12 Instructio	nal Resources and Media Services			
6100	Payroll Costs	712,455	725,703	777,414
6200	Professional and Contracted Services	34,526	38,527	53,000
6300	Supplies and Materials	118,214	120,894	205,925
6400	Other Operating Expenditures	69	110	6,410
6600	Capital Outlay		-	-
Total Ir	structional Resources and Media Services	865,264	885,233	1,042,749
13 Curriculu	m and Instructional Staff Development			
6100	Payroll Costs	2,749,812	3,022,455	3,155,936
6200	Professional and Contracted Services	513,034	417,746	325,517
6300	Supplies and Materials	88,294	79,475	81,998
6400	Other Operating Expenditures	293,957	181,527	392,855
6600	Capital Outlay	-		-
	Surriculum & Instructional	3,645,097	3,701,203	3,956,306
	Staff Development		0,7 0 1,7200	37. 33,333
Total Instr	ruction and Instructional Related Services	79,481,429	88,933,671	90,296,027
Instructional o	and School Leadership			
21	nal Leadership			
6100	Payroll Costs	2.113.201	2,481,061	3.194.448
6200	Professional and Contracted Services	83,876	182,376	270,963
6300	Supplies and Materials	80,125	152,772	191,437
6400	Other Operating Expenditures	97,447	117,521	188,746
6600	Capital Outlay	-	117,021	100,7 10
	istructional Leadership	2,374,649	2,933,730	3,845,594
23 School Le	eadership			
6100	Payroll Costs	9,113,488	9,264,134	9,232,288
6200	Professional and Contracted Services	46,964	44,253	50,972
6300	Supplies and Materials	152,933	138,599	220,205
6400	Other Operating Expenditures	117,479	108,663	128,069
6600	Capital Outlay	-	-	-
Total Sc	chool Leadership	9,430,864	9,555,650	9,631,534
Total	Instructional and School Leadership	11,805,513	12,489,380	13,477,128

		Audited Actual 2017-2018	Projected Actual 2018-2019	Approved Budget 2019-2020
Support Serv	ices - Student Based			
21				
31 Guidanci 6100	e, Counseling and Evaluation Services	2 555 454	2 005 71 /	4 922 471
6200	Payroll Costs Professional and Contracted Services	3,555,654 124,781	3,885,714 383,717	4,923,671 220,932
6300	Supplies and Materials	93,637	92,807	67,259
6400	Other Operating Expenditures	6,484	5,949	23,975
6600	Capital Outlay	-	-	
Total G	uidance, Counseling & Evaluation Services	3,780,556	4,368,186	5,235,837
32 Social Wo				
6100	Payroll Costs	602,870	582,006	610,389
6200	Professional and Contracted Services	194,660	426,795	184,956
6300	Supplies and Materials	8,884	8,360	33,315
6400	Other Operating Expenditures	7,470	26,018	19,379
6600	Capital Outlay	-		-
Total So	ocial Work Services	813,884	1,043,180	848,039
33 Health Se	ervices			
6100	Payroll Costs	1,081,196	1,118,668	1,159,846
6200	Professional and Contracted Services	3,394	4,923	3,975
6300	Supplies and Materials	53,451	15,951	25,427
6400	Other Operating Expenditures	4,535	508	5,665
6600	Capital Outlay	-	-	-
Total H	ealth Services	1,142,576	1,140,050	1,194,913
34 Student T	ransportation			
6200	Professional and Contracted Services	3,013,599	2,399,874	3,199,810
6300	Supplies and Materials	297,754	289,606	390,435
6400	Other Operating Expenditures	(628,173)	(106,291)	21,900
6600	Capital Outlay	2,020,686	706,736	700,000
Studen	t Transportation	4,703,866	3,289,925	4,312,145
0.5				
35 Food Sen				
6600	Capital Outlay		-	-
Total Fo	ood Services		-	-
36 Cocurrica	ular and Extracurricular Activities			
6100	Payroll Costs	2,106,024	2,093,981	2,296,839
6200	Professional and Contracted Services	446,761	437,116	864,571
6300	Supplies and Materials	623,092	703,668	659,962
6400	Other Operating Expenditures	652,743	620,628	59,350
6600	Capital Outlay	446,055	85,813	37,330
	ocurricular and Extracurricular Activities	4,274,675	3,941,205	3,880,722
	Support Services - Student Based	14,715,557	13,782,547	15,471,656
10101	sopport services - stouetti buseu	17,/10,00/	10,702,047	10,4/1,000

	For the riscal te	Audited Actual 2017-2018	Projected Actual 2018-2019	Approved Budget 2019-2020
<u>Administra</u>	ative Services			
41 Gener	ral Administration			
6100	Payroll Costs	3,572,489	3,561,723	3,879,495
6200	Professional and Contracted Services	741,467	698,432	926,663
6300	Supplies and Materials	136,575	140,410	202,132
6400	Other Operating Expenditures	302,194	272,126	468,468
6600	Capital Outlay	=	-	-
Toto	al General Administration	4,752,725	4,672,691	5,476,758
To	otal Administrative Services	4,752,725	4,672,691	5,476,758
Support S	ervices - Non-Student Based			
51 Plant I	Maintenance and Operations			
6100	Payroll Costs	7,211,172	7,535,701	8,035,582
6200	Professional and Contracted Services	7,230,514	5,541,246	9,253,053
6300	Supplies and Materials	1,254,217	1,209,702	1,233,546
6400	Other Operating Expenditures	412,465	414,620	788,126
6600	Capital Outlay	288,717	181,277	204,431
	al Plant Maintenance and Operations	16,397,085	14,882,546	19,514,738
	·			
⁵² Securi	ty and Monitoring Services			
6100	Payroll Costs	1,327,966	1,338,956	1,656,946
6200	Professional and Contracted Services	463,934	924,746	1,470,838
6300	Supplies and Materials	284,169	171,870	65,410
6400	Other Operating Expenditures	9,346	3,907	21,058
6600	Capital Outlay	-	100,008	98,528
Tota	al Security and Monitoring Services	2,085,415	2,539,487	3,312,780
53 Data i	Processing Services			
6100	Payroll Costs	1,344,424	1,411,549	1,540,512
6200	Professional and Contracted Services	1,091,655	1,391,093	1,135,864
6300	Supplies and Materials	70,146	814,160	79,929
	Other Operating Expenditures	21,197	22,014	2,033,515
			9,429	2,033,313
6600	Capital Outlay	2,720,092	3,648,244	4 790 920
1010	al Data Processing Services	2,720,092	3,040,244	4,789,820
Total S	support Services - Non-Student Based	21,202,592	21,070,277	27,617,338
Ancillary:	<u>Services</u>			
61 0	ait. Camina			
	nunity Services	200 405	417 411	445 100
6100	Payroll Costs	322,485	417,411	445,192
6200	Professional and Contracted Services	436,192	442,297	354,368
6300	Supplies and Materials	8,732	8,371	10,500
6400	Other Operating Expenditures	32,903	11,532	56,350
6600	Capital Outlay		-	
Toto	al Community Services	800,312	879,611	866,410
To	otal Ancillary Services	800,312	879,611	866,410

	Audited Actual 2017-2018	Projected Actual 2018-2019	Approved Budget 2019-2020
Debt Service			
71 Debt Service			
6500 Debt Service	355,398	352,937	355,913
Total Debt Service	355,398	352,937	355,913
Total Debt Service	355,398	352,937	355,913
Capital Outlay			
81 Facilities, Acquisition and Construction			
6100 Payroll Costs	-	-	-
6200 Professional and Contracted Services	1,145	58,132	-
6300 Supplies and Materials	-	-	-
6400 Other Operating Expenditures	-	-	-
6600 Capital Outlay	1,034,738	200,639	-
Total Facilities, Acquisition and Construction	1,035,883	258,771	-
Total Capital Outlay	1,035,883	258 <i>,</i> 771	-
Intergovernmental Charges 93 Payments to Fiscal Agent of Shared Services Arrangement			
6400 Other Operating Expenditures	538,253	_	720,000
Total Pmts to Juvenile Justice Alternative Ed Pgm	538,253	-	720,000
⁹⁵ Payments to Juvenile Justice Alternative Education Program			
6200 Professional and Contracted Services	-	-	-
6400 Other Operating Expenditures	456,901	479,610	654,000
Total Pmts to Juvenile Justice Alternative Ed Pgm	456,901	479,610	654,000
97 Payment to Tax Increment Fund			
6400 Other Operating Expenditures	5,901,675	6,663,599	7,719,299
Total Payment to Tax Increment Fund	5,901,675	6,663,599	7,719,299
99 Other Intergovernmental Charges			
6200 Professional and Contracted Services	832,723	839,620	974 200
	-	839,620	876,200 876,200
Total Other Intergovernmental Charges	832,723	037,620	0/0,200
Total Intergovernmental Charges	7,729,552	7,982,830	9,969,499
Total Expenditures	158,049,094	143,334,470	10,325,412

Waco Independent School District CHILD NUTRITION SERVICES FUND THREE YEAR COMPARISON For the Fiscal Year 2019-2020

	2	017-2018	2018	-201	9		2019-2020
		Audited	 Amended		Projected	•	Proposed
		Actual	Budget		Actual		Budget
Revenues:							
Local and Intermediate Source Revenue	\$	640,531	\$ 666,300	\$	599,456	\$	558,985
State Program Revenue		54,894	55,000		50,371		50,010
Federal Program Revenue		9,344,445	9,455,552		9,266,983		10,568,655
Total Revenues		10,039,870	10,176,852		9,916,810		11,177,650
Appropriations:							
Instruction		-	-		-		
Instructional Resources and Media Services		-	-		-		
Instructional Staff Development and Curriculum Development		-	-		-		
Instructional Leadership		-	-		-		-
School Leadership		-	-		-		
Guidance, Counseling and Evaluation Services		-	-		-		
Social Work Services		-	-		-		•
Health Services		-	-		-		-
Student Transportation		-	-		-		-
Food Services		9,484,957	11,417,522		8,862,954		11,177,650
Extracurricular Activities		-	-		-		-
General Administration		-	-		-		-
Plant Maintenance and Operations		-	-		-		
Security and Monitoring Services		-	-		-		-
Data Processing Services		-	-		-		
Community Services		-	-		-		
Debt Service		-	-		-		-
Facilities Acquisition and Construction		-	-		-		
Payments to Shared Services Arrangement		-	-		-		-
Payments to Juvenile Justice Alternative Education Program		-	-		-		
Payments to Tax Increment Fund		-	-		-		
Other Intergovernmental Charges		_	_		_		
Total Appropriations		9,484,957	11,417,522	\vdash	8.862.954		11,177,650
Total / ppropriations		7,404,707	11,417,022	H	0,002,704		11,177,000
Excess (Deficiency) of Estimated Revenues Over Appropriations		554,913	(1,240,670)		1,053,856		-
Other Financing Sources/(Uses)		-					
Net Change in Fund Balance	\$	554,913	\$ (1,240,670)	\$	1,053,856	\$	
Fund Balance, beginning of year		2,251,264	2,703,573		2,806,177		3,163,222
Fund Balance, end of year		2,806,177	1,462,903		3,860,033		3,163,222

Waco Independent School District CHILD NUTRITION SERVICES FUND For the Fiscal Year 2019-2020

		Audited	Projected	Approved
		Actual	Actual	Budget
		2017-2018	2018-2019	2019-2020
Local	and Intermediate Source Revenue			
5742	Earnings from Temporary Deposits and Investments	7,551	25,373	16,572
5745	Insurance Recovery	-	7,982	-
5749	Other Revenues from Local Sources	-	-	-
	Total Other Revenues from Local Sources	7,551	33,354	16,572
5751	Food Service Activity			
	Total Revenues from Cocurricular, Enterprising Services			
	or Activities	632,980	566,102	542,413
	Total Local and Intermediate Source Revenues	640,531	599,456	558,985
State F	Program Revenue			
5829	State Program Revenues Distributed by Texas Education			
	Agency	54,894	50,371	50,010
	Total State Program Revenues Distributed by Texas			
	Education Agency	54,894	50,371	50,010
5831	Teacher Retirement/TRS Care - On-Behalf Payments			
	Total State Revenues from State of Texas Government			-
	Agencies Other Than TEA	-	-	-
	Total State Program Revenues	54,894	50,371	50,010
Feder	al Program Revenue			
5921	School Breakfast Program	2,543,607	2,669,727	2,891,632
5922	National School Lunch Program	6,075,288	6,499,864	6,732,977
5923	United States Department of Agriculture (USDA)	655,715	0	639346
	Commodities Program			
5939	Federal Revenue - State of Texas	69,835	91,634	304,700
5949	Other Federal Revenue		5,758	46,265
	Total Federal Revenues Distributed by State of Texas			
	Government Agencies Other Than TEA	9,344,445	9,266,983	10,614,920
	Total Federal Program Revenues	9,344,445	9,266,983	10,614,920
Total I	Revenues	10,039,870	9,916,810	11,223,915

Waco Independent School District CHILD NUTRITION SERVICES FUND For the Fiscal Year 2019-2020

			Audited	Projected	Approved
			Actual	Actual	Budget
			2017-2018	2018-2019	2019-2020
Sup	port Serv	rices - Student Based	2017 2010		2017 2020
<u> </u>	pon 	icos oroacim basea			
35	Food Se	ervices			
	6100	Payroll Costs	2,592,823	2,501,028	3,547,519
	6200	Professional and Contracted Services	5,385,499	5,662,163	6,313,070
	6300	Supplies and Materials	960,525	364,168	1,099,401
	6400	Other Operating Expenditures	9,195	12,415	33,925
	6600	Capital Outlay	536,915	323,181	230,000
	Total	Cocurricular and Extracurricular Activities	9,484,957	8,862,954	11,223,915
		_			
	Tota	al Support Services - Student-Based	9,484,957	8,862,954	11,223,915
Sup	port Serv	<u>rices - Non-Student Based</u>			
51	Plant M	laintenance and Operations			
	6200	Professional and Contracted Services	-	-	-
	Total	Plant Maintenance and Operations	-	-	-
	Tota	al Support Services - Non-Student Based	-	-	-
		_			
Tota	al Exper	nditures	9,484,957	8,862,954	11,223,915

Waco Independent School District DEBT SERVICE FUND THREE YEAR COMPARISON For the Fiscal Year 2019-2020

	2017-2018		2018-2019			2019-2020 Proposed		
	Audited		Amended Projected					
		Actual		Budget		Actual		Budget
Revenues:								
Local and Intermediate Source Revenue	\$	13,418,621	\$	14,281,408	\$	13,403,136	\$	15,584,001
State Program Revenue		478,632		371,778		389,967		
Federal Program Revenue		-		-		-		-
Total Revenues	\$	13,897,253	\$	14,653,186	\$	13,793,103	\$	15,584,001
Appropriations:								
Instruction	\$	-	\$	-	\$	-	\$	-
Instructional Resources and Media Svcs		-		-		-		-
Instructional Staff Development and Curriculum Development		-		-		-		-
Instructional Leadership		-		-		-		-
School Leadership		-		-		-		-
Guidance, Counseling and Evaluation Svcs		-		-		-		-
Social Work Services		-		-		-		-
Health Services		-		-		-		-
Student Transportation		-		-		-		-
Food Services		-		-		-		-
Extracurricular Activities		-		-		-		-
General Administration		-		-		-		-
Plant Maintenance and Operations		_		-		_		-
Security and Monitoring Services		-		-		_		-
Data Processing Services		_		-		_		-
Community Services		-		-		_		_
Debt Service		13,571,906		13,501,400		13,495,506		14,340,063
Facilities Acquisition and Construction		.,,		.,,		., ,		_
Payments to Shared Services Arrangement								_
Payments to Juvenile Justice Alternative Education Program								_
Payments to Tax Increment Fund		1,067,199		1,189,090		1,175,423		1,173,006
Other Intergovernmental Charges		-		-		1,170,120		1,170,000
Total Appropriations	\$	14,639,105	\$	14,690,490	\$	14,670,929	\$	15,513,069
iorai Appropriations	Ψ	14,037,103	Ψ	14,070,470	Ψ	14,070,727	Ψ	13,313,007
Excess (Deficiency) of Estimated Revenues Over Appropriations	\$	(741,852)	\$	(37,304)	\$	(877,826)	\$	70,932
Other Financing Sources/(Uses)		-		-				
Net Change in Fund Balance	\$	(741,852)	\$	(37,304)	\$	(877,826)	\$	70,932
Fund Balance, beginning of year		4,653,605		1,462,187		4,653,605		3,810,796
Fund Balance, end of year	\$	3,911,753	\$	1,424,883	\$	3,775,779	\$	3,881,728

Waco Independent School District

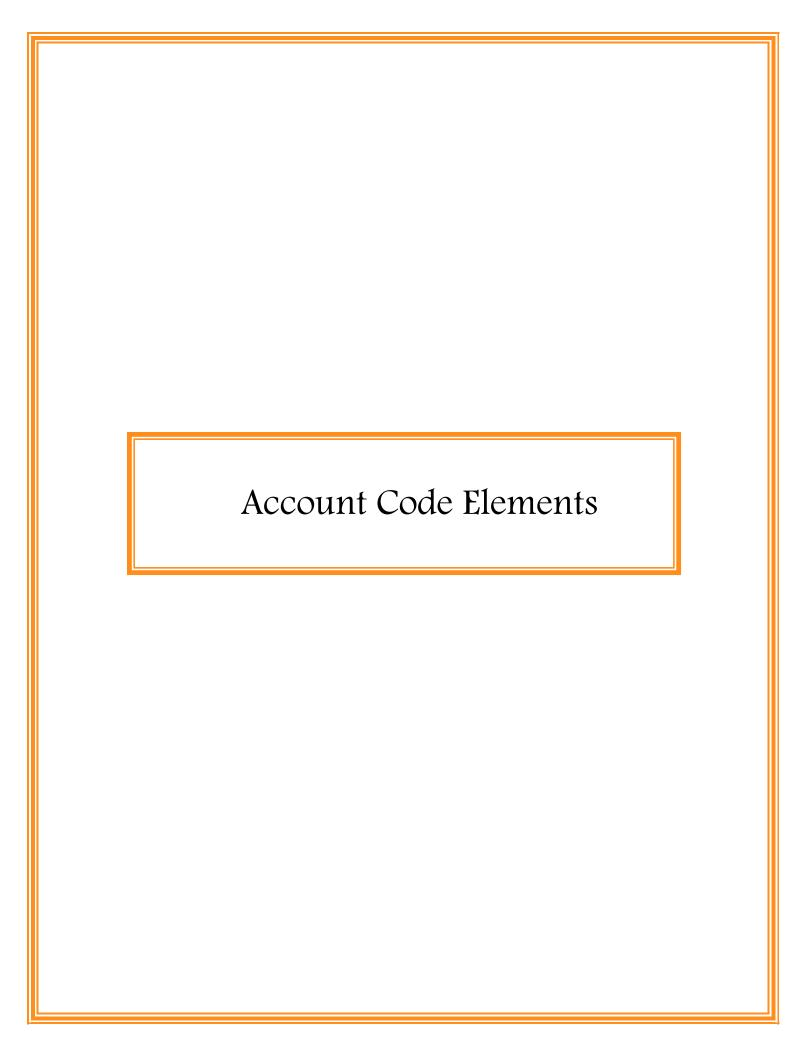
DEBT SERVICE FUND REVENUES BY OBJECT For the Fiscal Year 2019-2020

		Audited	Projected	Approved
		Actual	Actual	Budget
		2017-2018	2018-2019	2019-2020
Local	and Intermediate Source Revenue:		_	
5711	Taxes, Current Year Levy	11,964,657	12,722,597	14,015,995
5712	Taxes, Prior Years	113,791	146,623	140,000
5719	Penalties, Interest and Other Tax Revenues	143,202	147,021	125,000
Total	Local Real and Personal Property Taxes	12,221,650	13,016,241	14,280,995
5742	Earnings from Temporary Deposits and Investments	129,773	207,090	130,000
5746	Property Taxes Collected for Tax Increment Fund	1,067,198	1,175,423	1,173,006
5749	Other Revenues from Local Sources	-	-	_
Total	Other Revenues from Local Sources	1,196,971	1,382,513	1,303,006
	Total Local and Intermediate Source Revenues	13,418,621	14,398,755	15,584,001
	=	13,410,021	14,376,733	13,364,001
<u>State F</u>	Program Revenue:			
5829	State Program Revenues Distributed by Texas Education Agency	478,632	341,596	-
Total	State Program Revenues Distributed by Texas Education Agency	478,632	341,596	-
	Total State Program Revenues	478,632	341,596	-
Total	Revenues	13,897,253	14,740,351	15,584,001

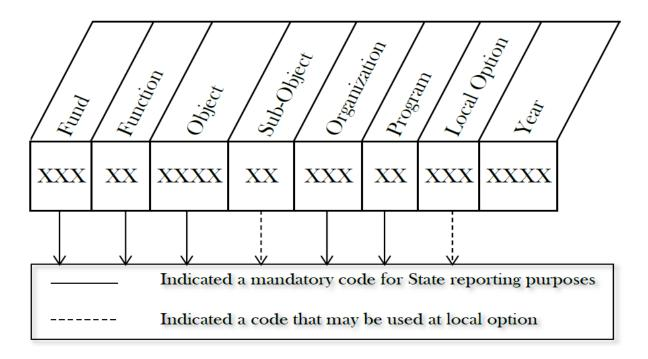
Waco Independent School District

DEBT SERVICE FUND EXPENDITURES BY FUNCTION & OBJECT For the Fiscal Year 2019-2020

			Audited Actual 2017-2018	Projected Actual 2018-2019	Approved Budget 2019-2020
<u>Debt Servic</u>	<u>:е</u>				
71	Debt Ser	vice			
	6511	Bond Principal	4,665,000	6,700,000	7,120,000
	6521	Interest on Bonds	8,900,207	6,791,306	7,210,063
	6599	Other Debit Service Fees	6,700	4,200	10,000
	Total D	ebt Service	13,571,907	13,495,506	14,340,063
<u>Intergovern</u>	<u>imental C</u>	<u>harges</u>			
93	Payment	rs to Fiscal Agent of Shared Services Arrango	ement		
	6200	Professional and Contracted Services	-	-	-
	6400	Other Operating Expenditures		-	-
	Total P	mts to Juvenile Justice Alternative Ed Pgm		-	-
95	Payment	rs to Juvenile Justice Alternative Education	Program		
	6200	Professional and Contracted Services	-	-	-
	6400	Other Operating Expenditures	_		-
	Total P	mts to Juvenile Justice Alternative Ed Pgm	-	-	-
97	Payment	to Tax Increment Fund			
	6400	Other Operating Expenditures	1,067,198	1,175,423	1,173,006
	Total P	ayment to Tax Increment Fund	1,067,198	1,175,423	1,173,006
99	Other Int	ergovernmental Charges			
	6200	Professional and Contracted Services	-	-	-
	Total C	other Intergovernmental Charges	-	-	-
	Total	Intergovernmental Charges	14,639,105	14,670,930	15,513,069
Total Expe	nditures		14,639,105	14,670,930	15,513,069



Code Structure



Fund Codes

GENERAL FUNDS

161	Fransforma	ation	Zone

199 General Fund

SPECIAL REVENUE FUNDS — FEDERAL PROGRAMS

203	Child Care Development Block Grant
206	ESEA Title X Part C – Homeless
211	ESEA Title I Part A - Improving Basic Programs
224	IDEA Part B – Formula
225	IDEA Part B – Preschool
240	National School Breakfast & Lunch Program
242	Summer Feeding Program (TDA)
244	Career & Technical - Basic Grant
250	Career & Technical - Apprentices
253	IDEA Part C - Early Intervention (Deaf)
255	ESEA Title II Part A - Teacher/Principal Training
263	Title III Part A - English Language
265	Title IV Part B - 21st Century Community
272	Medicaid Admin Claiming (MAC)
276	Title I SIP Academy Grant
286	ESEA Title I SIP Academy-ARRA
288	Federally Funded Spec Rev Funds
289	Federally Funded Spec Rev Funds
315	SSA-IDEA Part B - Discretionary
316	SSA-IDEA Part B - Deaf
317	SSA-IDEA Part B - Preschool

SPECIAL REVENUE FUNDS — STATE PROGRAMS

SSA-IDEA Part C - Deaf

340

397	Advanced Placement Incentives
404	Student Success Initiative
410	State Textbook Fund
427	State Funded Special Rev Funds
429	State Funded Special Rev Funds
435	SSA - Regional Day School Deaf
446	SSA - McLennan County Challenge Academy
447	SSA-Greater Waco Mfg. Acad
458	SSA - Local Day School Deaf

SPECIAL REVENUE FUNDS — LOCAL PROGRAMS

461	Campus Activity Funds
480	Meadows Foundation Grants
481	Tax Increment Reinv Zone Grants
482	Superintendent Gift
483	Laura Bush Foundation Grants
485	Rapoport Foundation Grants
487	WISD Education Foundation Grants
488	Adopt-a-School Program Grants
492	Baylor Prof Dev School Grant
493	Project Link
494	Miscellaneous Gift Grants
496	Locally Special Revenue Fund II
497	Locally Special Revenue Fund III (GWAMA/GWAHCA)
498	Miscellaneous Gift Grants
499	Locally Funded Special Rev Funds

DEBT SERVICE FUNDS

599 Debt Service Fund

CAPITAL PROJECTS FUNDS

622	Capital Projects - Series 2008
623	Capital Projects - Series 2009

INTERNAL SERVICE FUNDS

753 Insurance Fund - WCI & UCI

TRUST AND AGENCY FUNDS

841	Scholarship Funds
865	Student Activity Funds
878	Regional UIL - Athletic:

GENERAL CAPITAL ASSETS AND LONG — TERM DEBT

901	Capital Assets Account Group
902	Long-term Debt Account Group

Function Codes

INSTRUCTION AND INSTRUCTIONAL RELATED SERVICES

- 11 Instruction
- 12 Instructional Resources & Media Services
- 13 Curriculum Dev & Instructional Staff Development

INSTRUCTIONAL AND SCHOOL LEADERSHIP

- 21 InstructionalLeadership
- 23 SchoolLeadership

STUDENT SUPPORT SERVICES

- 31 Guidance, Counseling & Evaluation Services
- 32 Social Work Services
- 33 Health Services
- 34 StudentTransportation
- 35 Food Services
- 36 Extracurricular Activities

ADMINISTRATIVE SUPPORT SERVICES

41 General Administration

NON-STUDENT BASED SUPPORT SERVICES

- 51 Facilities Maintenance & Operations
- 52 Security & Monitoring Services
- 53 Data Processing Services

ANCILLARY SERVICES

61 CommunityServices

DEBT SERVICE

71 Debt Service

CAPITAL OUTLAY

81 Facilities Acquisition & Construction

INTERGOVERNMENTAL CHARGES

- 91 Contracted Instructional Services Between Public Schools
- 92 Incremental Costs w Purchase-Sale W ADA
- 93 Payments to Fiscal Agent/Member Districts-SSAs
- 95 Payments to Juvenile Justice Alternative Education Programs
- 97 Payments to Tax Increment Fund
- 99 Other Intergovernmental Charges

Expenditure & Revenue Object Expenditures

6100	PAYROLL COST
6112	Wages - Subs - Teachers/Other Prof
6116	Supplemental Stipend-Teachers/Prof
6117	Wages - PT Teachers/Other Prof
6118	Extra-duty Pay - Teachers/Other Prof
6119	Salaries - Teachers/Other Professional
6121	Extra-duty/Overtime - Support Staff
6122	Wages - Subs - Support Staff
6125	Wages - PT Support Staff
6129	Wages - Support Staff
6131	Contract Buyouts
6134	Travel Allowance
6136	Cell Phone Allowance
6139	Other Employee Allowances
6141	Social Security / Medicare
6142 6143	Group Health & Life Insurance
6143 6144	Workers' Compensation
6145	TRS/TRS Care On-behalf Payments Unemployment Compensation
6146	Teacher Retirement/TRS Care
6147	Pension Expense
6149	Other Employee Benefits
6200	PROFESSIONAL AND CONTRACTED SERVICES
6200 6211	
	PROFESSIONAL AND CONTRACTED SERVICES Legal Services Audit Services
6211	Legal Services
6211 6212	Legal Services Audit Services
6211 6212 6213	Legal Services Audit Services Tax Appraisal & Collection
6211 6212 6213 6219	Legal Services Audit Services Tax Appraisal & Collection Other Professional Services
6211 6212 6213 6219 6221	Legal Services Audit Services Tax Appraisal & Collection Other Professional Services Staff Tuition & Fees - Higher Ed
6211 6212 6213 6219 6221 6222	Legal Services Audit Services Tax Appraisal & Collection Other Professional Services Staff Tuition & Fees - Higher Ed Student Tuition - Public Schools Student Tuition - Non-Public Other Tuition & Transfer Payments
6211 6212 6213 6219 6221 6222 6223 6229 6239	Legal Services Audit Services Tax Appraisal & Collection Other Professional Services Staff Tuition & Fees - Higher Ed Student Tuition - Public Schools Student Tuition - Non-Public Other Tuition & Transfer Payments Education Service Center Services
6211 6212 6213 6219 6221 6222 6223 6229 6239 6245	Legal Services Audit Services Tax Appraisal & Collection Other Professional Services Staff Tuition & Fees - Higher Ed Student Tuition - Public Schools Student Tuition - Non-Public Other Tuition & Transfer Payments Education Service Center Services Contracted Vehicle Maintenance
6211 6212 6213 6219 6221 6222 6223 6229 6239 6245 6247	Legal Services Audit Services Tax Appraisal & Collection Other Professional Services Staff Tuition & Fees - Higher Ed Student Tuition - Public Schools Student Tuition - Non-Public Other Tuition & Transfer Payments Education Service Center Services Contracted Vehicle Maintenance Contracted Building Maintenance
6211 6212 6213 6219 6221 6222 6223 6229 6239 6245 6247 6249	Legal Services Audit Services Tax Appraisal & Collection Other Professional Services Staff Tuition & Fees - Higher Ed Student Tuition - Public Schools Student Tuition - Non-Public Other Tuition & Transfer Payments Education Service Center Services Contracted Vehicle Maintenance Contracted Building Maintenance Other Contracted Maintenance & Repair
6211 6212 6213 6219 6221 6222 6223 6229 6239 6245 6247 6249 6255	Legal Services Audit Services Tax Appraisal & Collection Other Professional Services Staff Tuition & Fees - Higher Ed Student Tuition - Public Schools Student Tuition - Non-Public Other Tuition & Transfer Payments Education Service Center Services Contracted Vehicle Maintenance Contracted Building Maintenance Other Contracted Maintenance & Repair Water & Sewer
6211 6212 6213 6219 6221 6222 6223 6229 6239 6245 6247 6249 6255	Legal Services Audit Services Tax Appraisal & Collection Other Professional Services Staff Tuition & Fees - Higher Ed Student Tuition - Public Schools Student Tuition - Non-Public Other Tuition & Transfer Payments Education Service Center Services Contracted Vehicle Maintenance Contracted Building Maintenance Other Contracted Maintenance & Repair Water & Sewer Telecommunications
6211 6212 6213 6219 6221 6222 6223 6229 6239 6245 6247 6249 6255 6256 6257	Legal Services Audit Services Tax Appraisal & Collection Other Professional Services Staff Tuition & Fees - Higher Ed Student Tuition - Public Schools Student Tuition - Non-Public Other Tuition & Transfer Payments Education Service Center Services Contracted Vehicle Maintenance Contracted Building Maintenance Other Contracted Maintenance & Repair Water & Sewer Telecommunications Electricity
6211 6212 6213 6219 6221 6222 6223 6229 6239 6245 6247 6249 6255 6256 6257 6258	Legal Services Audit Services Tax Appraisal & Collection Other Professional Services Staff Tuition & Fees - Higher Ed Student Tuition - Public Schools Student Tuition - Non-Public Other Tuition & Transfer Payments Education Service Center Services Contracted Vehicle Maintenance Contracted Building Maintenance Other Contracted Maintenance & Repair Water & Sewer Telecommunications Electricity Gas for Heating & Cooling
6211 6212 6213 6219 6221 6222 6223 6229 6239 6245 6247 6249 6255 6256 6257 6258 6259	Legal Services Audit Services Tax Appraisal & Collection Other Professional Services Staff Tuition & Fees - Higher Ed Student Tuition - Public Schools Student Tuition - Non-Public Other Tuition & Transfer Payments Education Service Center Services Contracted Vehicle Maintenance Contracted Building Maintenance Other Contracted Maintenance & Repair Water & Sewer Telecommunications Electricity Gas for Heating & Cooling Other Utilities
6211 6212 6213 6219 6221 6222 6223 6229 6239 6245 6247 6249 6255 6256 6257 6258 6259 6264	Legal Services Audit Services Tax Appraisal & Collection Other Professional Services Staff Tuition & Fees - Higher Ed Student Tuition - Public Schools Student Tuition - Non-Public Other Tuition & Transfer Payments Education Service Center Services Contracted Vehicle Maintenance Contracted Building Maintenance Other Contracted Maintenance & Repair Water & Sewer Telecommunications Electricity Gas for Heating & Cooling Other Utilities Copier Rentals
6211 6212 6213 6219 6221 6222 6223 6229 6239 6245 6247 6249 6255 6256 6257 6258 6259	Legal Services Audit Services Tax Appraisal & Collection Other Professional Services Staff Tuition & Fees - Higher Ed Student Tuition - Public Schools Student Tuition - Non-Public Other Tuition & Transfer Payments Education Service Center Services Contracted Vehicle Maintenance Contracted Building Maintenance Other Contracted Maintenance & Repair Water & Sewer Telecommunications Electricity Gas for Heating & Cooling Other Utilities

6291	Consulting Services
6299 6300	Other Miscellaneous Contracted Services
0300	SUPPLIES AND MATERIALS
6311	Gasoline & Other Vehicle Fuels
6319	Other Supplies & Materials - Maintenance
6321	Textbooks
6329	Other Reading Materials
6339	Testing Materials
6341	Food for Food Services
6342	Non-food Supplies for Food Services
6343	Items for Resale
6344	USDACommodities
6349	Other Food Service Supplies
6397	Equipment-Unit Cost < \$5000 Controlled
6399	Other General Supplies & Materials
6400	OTHER OPERATING COSTS
6411	Travel Costs - Employee Only
6412	Travel Costs - Students
6413	Stipends - Non-Employee
6419	Travel Costs - Non-Employee
6427	LiabilityInsurance
6428	PropertyInsurance
6429	Other Insurance & Bonding Costs
6439	Election Costs
6491	Statutorily Required Public Notices
6492	SSA - Payments to Fiscal Agents
6493	SSA - Payments to Member Districts
6494	Reclassified Transportation Exp.
6495	Dues
6497	Fees
6498	Student Awards
6499	Miscellaneous Operating Costs
6500	DEBT SERVICE
6511	Bond Principal
6512	Capital Lease Principal
6513	Long-term Debt Principal
6519	Other Debt Principal
6521	Interest on Bonded Debt
6522	Interest on Capital Leases
6523	Interest on Other Debt
6524	Amortization of Issuance Costs
6525	Amortization of Bond Premium/Disc
6529	Other Interest Expend/Expenses
6599	Other Debt Service Fees

6600	CAPITAL OUTLAY - LAND, BUILDINGS, AND EQUIPMENT
6619	Land Purchase & Improvements
6624	Contracted Construction-Improvement
6625	Architect's Fee
6626	Other Professional Fees
6627	Project Rel. Contracted Services-Materials Costs
6628	ReimbursableExpenses
6629	Building Purchase
6631	Vehicles - Unit Cost \$5000+
6639	Furniture-Equipment-Software-UnitCost\$5000+
6641	Vehicles – Unit Cost < \$5,000
6649	Capital Assets
6651	Buildings - Capital Lease
6659	Furniture-Equip-Software - Capital Lease
	
	Revenues
5700	REVENUES FROM LOCAL AND INTERMEDIATE SOURCES
5711	Taxes, Current Year Levy
5712	Taxes, Prior Years
5719	Penalties, Interest & Other Tax
5722	SSA - Local Rev Member Districts
5723	SSA - Local Rev Fiscal Agent
5729	Local Rev - Services to Other Districts
5735	Tuition - Regular Day
5736	Tuition - After School
5737	Tuition - Career & Tech Programs
5738	Fees - Building Use
5739	Other Tuition & Fees
5741	Earnings - Perm Funds/Endowment
5742	Earnings - Temp Investments
5743	Rent

Tax Increment Fund 5746 5747 Pension Revenue Other Local Source Revenues 5749 5751 Food Service Activity 5752 Athletic Activities 5753 Non-Athletic Extracurricular Activities 5754 Inter-fund Services/Transactions Enterprising Services Revenue 5755 Other Co-curricular/Enterprising Act Rev 5759 Other Intermediate Sources Rev 5769 5800 **STATE PROGRAM REVENUES**

Insurance Recovery

Revenue - Foundations, Gifts, Bequests

5744

5745

5811	Per Capita Apportionment
5812	Foundation School Program Entitlement

5813 5819 5820	Other Foundation School Program Rev State Program Revenues
5829	State Program Rev Distributed by TEA
5831	Teacher Retirement - On-behalf
5839	State Rev - Other TX State Government
5841	SSA - State Rev from Member District
5842	
5849	SSA - State Rev from Fiscal Agent SSA - State Revenues
3049	JOA - State Nevertues
5900	FEDERAL PROGRAM REVENUES
5919	Fed Rev District Other Government Agency
5921	School Breakfast Program
5922	National School Lunch Program
5923	USDACommodities
5929	Other Fed Rev Distributed by TEA
5931	School Health & Rel. Services (SHARS)
5932	Medicaid Admin Claiming (MAC)
5939	Other Fed Rev District Other State
5941	Impact Aid
5949	Other Fed Rev District by Fed Agency
5951	SSA - Fed Rev from Member Districts
5952	SSA - Fed Rev from Fiscal Agent
5959	SSA - Other Federal Revenues
7900	Non – Operating Revenues
7911	Issuance of Bonds
7912	Sale - Real & Personal Property
7913	Proceeds from Capital Lease
7914	Loan Proceeds-Government/ExpTrstFund
7915	Operating Transfers In
7916	Premium/Discount - Bond Issuance
7917	Prepaid Interest
7918	Special Items
7919	ExtraordinaryItems
7949	Other Resources
8900	OTHER RESOURCES
8911	Operating Transfers Out
8912	Special Items
8913	ExtraordinaryItems
8949	Other Uses

Sub-Object Codes

00 Undesignated/Campus 01 Campus - Extended Day 02 Campus - Extended Year 04 Academies 06 Greater Waco Manufacturing Academy 07 Greater Waco Advanced Health Care Academy 10 Superintendent's Office 11 Communications Office 12 Community Resources 13 Internal Audit 15 School of Improvement 16 Secondary Education Admin 17 Curriculum Office 18 Professional Development Office 20 Student Services and Family Engagement 21 Advanced Academics Office 22 Career & Technical Education Office 23 Special Education Office 24 **Accelerated Instruction** 25 Bilingual Education Office 26 **Grant Development** Early Childhood Education Office 27 28 Parental Involvement Coordination Athletics Office 30 **Athletics Complex Operations** 31 32 **Athletics** 33 Community & Family Outreach Fine Arts Education Office 35 37 Social Services Office 38 Student Management Services 40 **Business and Financial Services** 41 Copy Center & Mail Services 42 Financial Services 43 Purchasing Services 44 Warehousing & Distribution Services 46 Human Resources Administration 47 Risk Management 50 Facilities & Maintenance Office 51 **Building Maintenance Services** 52 **Custodial Services** 53 **Environmental Management Services** 54 Grounds & Landscaping Services 55 **Projects Management Services**

60

62

Operations

Counseling & Pupil Services

- 63 Health Services
- 64 Social Work Services
- 66 Student Transportation Services
- 68 Police Department
- 70 Child Nutrition Services
- 71 Catering Services
- 72 CNS Warehousing & Distribution Services
- 75 TechnologyServices
- 76 Telecommunications Services
- 80 Operating Management
- 90 Accounts Payable Account
- 91 Activity Funds Account
- 92 Cash Receipts Account
- 93 Payroll Account
- 98 ContingencyFunds
- 99 Districtwide Costs

Organization Codes

HIGH SCHOOL CAMPUSES

002	Waco High School
003	University High School
004	Challenge Academy
005	G. L. Wiley Opportunity Center
007	Brazos High School

MIDDLE SCHOOL CAMPUSES

043	Cesar Chavez Middle Schoo
044	Tennyson Middle School
048	G.W. Carver Middle School
050	Indian Spring Middle School

ELEMENTARY SCHOOL CAMPUSES

101	Alta Vista Elementary School
103	Bell's Hill Elementary School
104	Brook Avenue Elementary School
105	Cedar Ridge Elementary School
106	Crestview Elementary School
107	Dean Highland Elementary School
109	Hillcrest Professional Dev School
110	J.H. Hines Elementary School
112	Kendrick Elementary School
116	Mountainview Elementary School
120	Parkdale Elementary School
121	Provident Heights Elementary School
127	Lake Air Montessori School
129	West Avenue Elementary School
130	South Waco Elementary School

ADMINISTRATIVE ORGANIZATIONS

699	SummerSchool
701	Superintendent's Office
702	School Board
703	Tax Costs
720	Direct Costs in Function 41
750	Indirect Costs in Function 41
751	Fiscal Agent – SSA
871	Student Support Services
872	Student Support Services
998	Unallocated Costs
999	Undistributed Organization Unit

Program Intent Codes

BASIC SERVICES

11 Basic Educational Services

ENHANCED SERVICES

21	Gifted & Talented
22	Career & Technical
23	Special Education
24	Accelerated Education
25	Bilingual Ed & Spec Lang Programs
26	Non-disciplinary Alternative Ed Programs
28	Disciplinary Alternative Ed Programs
29	DAEP-SCE Supplemental Costs
30	T1-A School-wide Act Related to SCE
31	High School Allotment
32	Prekindergarten
33	Prekindergarten – Special Education
34	Prekindergarten – Compensatory
35	Prekindergarten – Bilingual Education
36	Early Education Allotment
37	Dyslexia
38	College, Career and Military Readiness

OTHER SERVICES

- 91 Athletics & Related Activities
- 99 Undistributed

Local Option Codes

000 Undesignated 00K **Grade Kindergarten** 00P GradePre-kindergarten 001 Grade 1 002 Grade 2 003 Grade 3 004 Grade 4 005 Grade 5 006 Grade 6 007 Grade 7 800 Grade 8 009 Grade 9 010 Grade 10 011 Grade 11 012 Grade 12 013 Post-secondary 014 Elementary 015 Secondary 016 Middle School 017 High School 032 **English Language Arts** 034 Journalism 037 Reading 038 Speech Math 040 050 Science 057 **Physics** 060 Social Studies 070 Physical Education / Wellness 090 Online Curriculum 210 **Advanced Academics** 211 **ATLAS** Academy 212 International Baccalaureate Program 213 Magnet Programs 214 **Dual Credit Programs** 215 Montessori Program 220 Vocational - Middle School 221 **Auto Mechanics** 222 **Building Trades** 223 Graphic Design 224 Home Economics 225 College Readiness 22A Academy of Engineering 22B Academy of Environmental Tech 22C Academy of Finance 22D Academy of Health Sciences

Academy of Hospitality & Tourism

22E

- 22F Academy of Information Tech
- 22G Academy of Manufacturing
- 216 Young Scholars Program
- 230 Special Education (CEIS)
- 231 Autistic Unit
- 233 Dyslexia
- 234 504 Accommodations
- 241 AVID
- 242 Community in Schools
- 243 DARE
- 244 Adequate Yearly Progress (AYP)
- 245 District Improvement
- 246 Effective Strategies
- 247 Parental Involvement Activities
- 248 School Improvement
- 249 Teen Parent Program
- 250 Homeless
- 251 Bilingual Exceptions
- 252 Be Emotionally Aware & Responsive Project (BEAR)
- 253 SaturdayDiversion
- 254 Behavior Management TRE
- 255 Literacy Program TRE
- 256 Immigrant
- 260 Private Schools
- 261 Coe Montessori Middle School
- 262 Live Oak Classical School
- 263 Parkview Christian School
- 264 Reicher High School
- 265 St. Alban's Episcopal School
- 266 St. Francis Kindergarten
- 267 St. Louis Elementary School
- 268 St. Paul's Episcopal School
- 269 Texas Christian Academy
- 270 Trinity Lutheran School
- 271 Vanguard College Prep School
- 272 Waco Baptist Academy
- 273 Waco Christian School
- 274 Waco Montessori School
- 287 Baylor Prof Development
- 288 Perkins Reserve
- 300 Athletics
- 301 Athletics Boys'
- 302 Athletics Girls'
- 303 Football
- 304 Volleyball
- 306 Baseball
- 307 Softball
- 311 Basketball Boys'
- 312 Basketball Girls'

- 316 Soccer-Boys'
- 317 Soccer-Girls'
- 320 Track
- 321 Track-Boys'
- 322 Track-Girls'
- 323 Cross Country Boys'
- 324 Cross Country Girls'
- 331 Golf
- 332 Power Lifting
- 333 Special Olympics
- 334 Swimming
- 335 Tennis
- 339 Training
- 340 Middle School
- 341 Post-season
- 342 Advertising & Promotions
- 343 Concessions
- 344 Parking
- 345 Municipal Field
- 346 Paul Tyson Stadium
- 347 Veteran's Field
- 350 Fine Arts
- 351 Art
- 352 Band
- 353 Choir
- 354 Dance
- 355 Marching Contest
- 356 Orchestra
- 358 Theatre Arts
- 361 Cheerleading
- 362 Drill Team
- 363 Choral Festival
- 364 Theatre Arts Musical
- 365 Solo & Ensemble
- 366 Junior ROTC
- 367 Music
- 369 UIL Events
- 371 Academic Decathlon
- 378 Yearbook
- 401 Project 1
- 402 Project 2
- 403 Project 3
- 404 Project 4
- 405 Project 5
- 406 Project 6
- 407 Project 7
- 408 Project 8
- 409 Project 9
- 410 Project 10
- 411 Project 11

- 412 Project 12
- Project 13 413
- Project 14 414
- 415 Project 15
- 412 Project 16
- 413 Project 17
- 414 Project 18
- 415 Project 19
- 416 Project 20
- 417 Project 21
- 418 Project 22
- 419 Project 23
- 420 Project 24
- 421 Project 25 422 Project 26
- 423 Project 27
- 424 Project 28
- 425 Project 29
- 426 Project 30
- 427 Project 31 428
- Project 32 429 Project 33
- Project 34 430
- 440 Automated Notification System
- 441 Administration Building
- 442 Administration - N Waco Annex
- 443 Administration - Sixth St Annex
- 444 Bell's Hill Clinic
- 445 **Child Care Center**
- 446 Child Nutrition Center
- Maintenance Center 447
- 448 Transportation Center
- 449 Waco ISD Television
- 451 Accessibility
- 454 Asbestos Abatement
- 457 Athletics Fields & Facilities
- 458 Audio-Visual Repair
- 460 Carpentry
- 462 **Data Cabling**
- 463 Electrical
- 466 **Energy Management**
- 467 **Equipment Replacement**
- 469 Hazardous Materials Management
- 472 Heating & Cooling
- 475 Landscaping
- 478 Lighting
- 481 Media Repair
- 484 Painting
- 487 Pest Control
- 490 Plumbing
- 493 Roofing

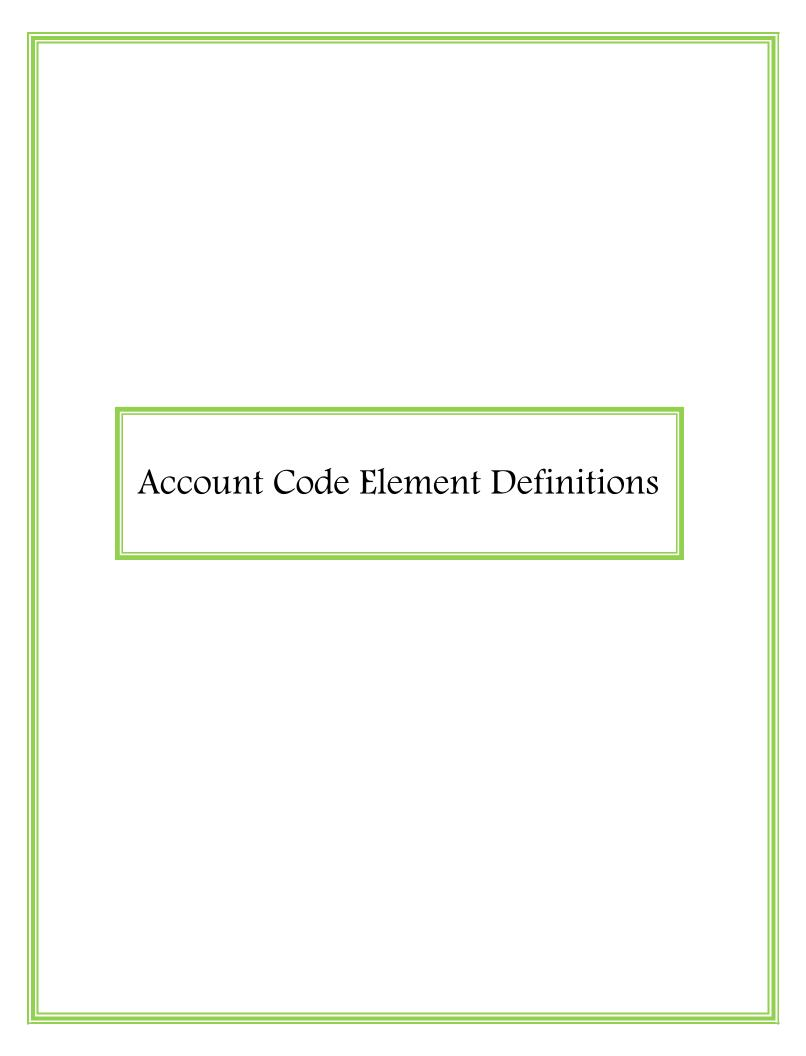
- 496 Security Systems
- 498 Telecommunications
- 499 Traffic Controls
- 500 E-Rate
- 501 Digital Transmission Service
- 503 Gigaman Service
- 505 Internet Service Provider
- 507 Phone Service-Cellular
- 508 Phone Service-Local/Long Distance
- 509 Telephone Systems
- 511 E-Rate Project 1
- 512 E-Rate Project 2
- 513 E-Rate Project 3
- 514 E-Rate Project 4
- 515 E-Rate Project 5
- 516 E-Rate Project 6
- 517 E-Rate Project 7
- 518 E-Rate Project 8
- 519 E-Rate Project 9
- 531 Donation 1
- 532 Donation 2
- 533 Donation 3
- 534 Donation 4
- 535 Donation 5
- 542 Grant Carryover Year 2
- 543 Grant Carryover Year 3
- 551 Grant 1
- 552 Grant 2
- 553 Grant 3
- 554 Grant 4
- 555 Grant 5
- 556 Grant 6
- 557 Grant 7
- 558 Grant 8
- 559 Grant 9
- 560 Grant 10
- 561 Fundraiser 1
- 562 Fundraiser 2
- 563 Fundraiser 3
- 564 Fundraiser 4
- 565 Fundraiser 5
- 570 Fresh Fruits & Vegetables Grant
- 571 Healthier US Schools Challenge
- 572 Child & Adult Care Food Program
- 573 NSLP Equipment Grant
- 574 Farm to School Grant Program
- 580 Scholarship Funds
- 581 Memorial Gerry Smith
- 583 Memorial Ime Hanus
- 585 Memorial Richard Salome
- 587 Memorial M. Maloy
- 591 Scholarship WHS Class 1933

- 593 Scholarship-MVE Perfect Attendance
- 601 Ambassadors
- 603 Bilingual Programs
- 604 Book Fair
- 607 Business Advisory Board
- 610 Crime Stoppers
- 613 Employee Courtesy Fund
- 617 Football Game Programs
- 620 Graduation
- 623 History Fair
- 626 Library
- 629 Media Technology
- 632 Positive Student Behavior
- 635 Project Graduation
- 638 School Store
- 641 Standard Mode of Dress
- 651 Advanced Placement Club
- 653 Career Club
- 654 Garden Club
- 655 Chess Club
- 657 Edwards Literary Club
- 659 Fellowship of Christian Athlete-FCA
- 661 French Club
- 663 Future Business Leaders-FBLA
- 665 German Club
- 667 Health Occup. Students-HOSA
- 669 Hispanic Student Association
- 671 Interact Club
- 673 International Club
- 675 Junior Historian Club
- 676 Key Club
- 677 Junior Statesmen of America
- 678 Kiwanis Builder Club
- 679 Math Club
- 681 National Junior Society
- 683 National Honor Society
- 685 SKILLS USA
- 687 Spanish Club
- 689 Student Council
- 691 Texas Associated Future Ed-TAFE
- 692 International Thespian Society
- 700 457 Plan-Premier SS Alternative
- 701 Early Resignation Incentive Pay
- 703 Annuity-Annuity Investors Life
- 705 Annuity-Life Ins of the Southwest
- 706 Annuity-VALIC
- 711 Annuity-American Funds Distrib
- 716 Annuity-Aviva Life & Annuity Co
- 718 Annuity-Transamerica Life Ins
- 719 Annuity-Lincoln Financial Group
- 720 Annuity-SecurityBenefit
- 724 Annuity-Mass Mutual Financial

- 727 Annuity-Horace Mann
- 728 Annuity-USAA Investment Management
- 729 Annuity-Vanguard Group
- 731 Annuity-Metropolitan Life Ins
- 733 Annuity-USAA Life Insurance Co
- 745 Annuity-Oppenheimer Funds
- 746 Annuity-ING Retirement Plans
- 747 Annuity-AXA Equitable Life Ins
- 748 Annuity-Columbia Management Invest
- 751 Annuity-Fidelity Security Life
- 753 Annuity-Americo Financial Life
- 754 Annuity-Franklin Templeton Inv
- 762 Annuity-American United Life
- 769 Annuity-Modern Woodmen Amer
- 772 Annuity-Industrial Alliance Pacif
- 790 Annuity-Commonwealth Annuity
- 7XX Annuity-General American
- 801 COBRA
- 802 Gap-Medi-Bridge
- 803 Health Insurance
- 804 Health Ins-United Health Care
- 805 Health Ins-Prescription Drugs
- 806 Life Insurance-District Contribution
- 807 Life Insurance-Supplemental
- 808 Life Insurance-Dependent
- 811 FSA-Alternative Program
- 812 FSA-Employee Contribution
- 814 HSA-District Contribution
- 815 HSA-Employee Contribution
- 821 Accident-Allstate
- 822 Accident-American Fidelity
- 825 Cancer-American Fidelity
- 826 Cancer-National Health
- 827 Cancer-MetLife
- 828 Critical Illness-Allstate
- 829 Critical Illness-Assurant
- 832 Dental
- 833 Dental-Quality Care
- 834 Disability-American Fidelity
- 837 Heart/Stroke-American Heritage
- 838 Aetna Long Term Care
- 840 Life Insurance-ING Reliastar
- 841 Life Insurance-Investor
- 842 Life Insurance-Texas Life
- 843 iLock 360
- 844 LegalShield
- 847 Vision-Superior
- 850 TRS-Employee Contributions
- 851 TRS-Care Employee Contribution
- 852 TRS-Care-Entity
- 853 TRS-Federal Fund Contribution

- 854 TRS-Federal Fund Contribution
- 855 TRS-Service Buyback
- 856 TRS-Statutory Minimum
- 857 TRS-Reporting Entity-New Members
- 858 TRS-Entity-Pension Surcharge
- 859 TRS-Care-Non-OASDI Member Entity
- 861 Bankruptcy
- 862 Child Support
- 863 IRS Levy
- 864 Texas Guaranteed Student Loan
- 865 Unemployment Compensation
- 866 Workers' Compensation
- 871 Dues-AFT
- 872 Dues-ATPE
- 873 Dues-TASSP
- 874 Dues-TEPSA
- 875 Dues-TCTA
- 876 Dues-TIVA
- 877 Dues-TSTA (State)
- 880 Dependent Child Care
- 881 Alternative Certification
- 882 Baylor-Bear Force 1
- 883 Child Care
- 884 Gold's Gym Membership
- 885 Prekindergarten Tuition
- 886 United Way
- 887 Waco Education Foundation
- 888 Waco ISD Education Foundation
- 899 Miscellaneous Deductions
- 900 Depository JP Morgan-Chase
- 901 BBVA Compass
- 902 Central National Bank
- 903 Depository-Extraco Banks
- 904 Community Bank
- 906 Fidelity Bank
- 908 Hilltop Securities
- 909 USA Mutuals
- 911 Lone Star
- 912 Texas Class
- 913 TEXASDAILY
- 914 TEXASTERM
- 915 TEXPOOL
- 916 TEXSTAR
- 920 Bid Deposits/Retainage
- 922 Criminal Records Checks
- 923 Insufficient Funds
- 924 Registration Fees
- 925 Inventory Over/Short/Discards
- 930 Athletics Visiting Teams
- 931 Lost Textbooks

932	Sales Tax
933	Obsolete Inventory Write-Off
940	Deferred Property Taxes
941	Deferred State Revenue
942	Deferred Federal Revenue
943	Other Deferred Revenue
944	Revenue Offset - Indirect Cost
951	Itinerant / Local Mileage
952	Recruiting Expenses
953	Substitutes
961	After School Program - Parkdale
962	After School Program – Lake Air
971	Board Committed Funds
972	Superintendent's Contingency
973	Assigned Funds
974	Non-recurring Additional Request



Fund Codes

GOVERNMENTAL FUNDS

Governmental fund types for Texas school districts consist of four governmental fund groups (General, Special Revenue, Capital Projects and Debt Service) that account for the acquisition, use and balances of expendable financial resources and related liabilities as required by law or rule. The $\mathcal R$ by a fund indicates that the fund is required for reporting purposes (PEIMS and/or Annual Financial and Compliance Report) if such funds are applicable to the school district.

GENERAL FUNDS

The general fund is a governmental fund with budgetary control which is used to show transactions resulting from operations of on-going organizations and activities from a variety of revenue sources for which fund balance is controlled by and retained for the use of the local education agency. The general fund utilizes the modified accrual basis of accounting. To maintain separate revenue and expenditure accounts to assure the integrity of specific revenue purposes when required by law or rule, the general fund is to employ the classifications defined below.

R 101 FOOD SERVICE

This classification is to be used by the school district for a food service program, under certain circumstances.

The Food Service Fund is considered a part of the General Fund if it meets the following criteria:

- * No user fees are charged; i.e., students are not charged for meals, and
- * Participation in the National School Lunch Program (NSLP) is not a factor. Whether the school district participates or not, the General Fund subsidizes the Food Service Fund for all amounts required in excess of the NSLP reimbursements

The fund balance of the Food Service Fund may not exceed three months of food service operations, and such balances are to be used exclusively for allowable child nutrition program purposes. (10.553, breakfast; 10.555, lunch) (Note: See Fund Codes 240 and 701 which are alternative methods of accounting

for Food Service Funds, depending on the guidelines established by the school district.)

The Summer Feeding Program funded by the Department of Human Services (DHS) is not to be classified in this fund, but rather in the Special Revenue Fund Code 242.

R 102 ESC STATE SUPPORT (EDUCATION SERVICE CENTERS ONLY)

This classification is to be used by an education service center to account, on a project basis, for funds to provide for the general operation of the education service centers and to develop, maintain, and deliver core services for student and school district performance or other areas identified by the Commissioner of Education.

103-160 RESERVED FOR FUTURE STATE DEFINITION

These classifications are reserved for future state designation and are not to be used by the school district.

R 161 TRANSFORMATION ZONE

162-198 LOCALLY DEFINED CLASSIFICATIONS

These classifications are used, at the option of the school district, to further classify specific revenues and related expenditures for local requirements. For PEIMS reporting these accounts are converted to Fund 199.

R 199 GENERAL FUND

This classification must be used to account for funds in which the local governing board designates. The local governing board has wide discretion in their use as provided by law. This fund usually includes transactions as a result of revenues from local maintenance taxes, payments in lieu of taxes, foundation entitlements, State and County available and other Foundation School Program sources which are not identified on warrants for foundation entitlements. This fund classification is also used to record transactions involving the instructional facilities allotment for lease-purchase related purposes (Fund Code 699, Debt Service Fund, is used to record transactions involving the FSP instructional facilities allotment for bonded indebtedness (voter approved debt) related purposes). Any locally defined codes that are used at the local option are to be converted to Fund 199 for PEIMS reporting.

SPECIAL REVENUE FUNDS – FEDERAL PROGRAMS

Special revenue funds are governmental funds used to account for the proceeds of specific revenue sources that are legally restricted to expenditures for specified purposes. This excludes expendable trusts and major capital projects. These funds utilize the modified accrual basis of accounting.

This group of funds is used to account for federally funded special revenue funds. Member districts of shared services arrangements are to use these codes to account for the member district portion of a shared services arrangement. Each federal fund has a number assigned in the Catalog of Federal Domestic Assistance (CFDA). These numbers are reflected at the end of the definition of each fund. For those funds that are administered by the Texas Commission on Alcohol and Drug Abuse (TCADA), the appropriate TCADA code is also designated.

Federal Programs that are used by school districts and education service centers not acting as a fiscal agent for a shared services arrangement are designated by Fund Codes 201 through 289. Most, but not all, of these funds must be applied for through a Standard Application System (SAS).

201-202 RESERVED FOR FUTURE STATE DEFINITION

These classifications are reserved for future state designation and are not to be used by the school district.

${\cal R}$ 203 CHILD CARE DEVELOPMENT BLOCK GRANT

This fund classification is to be used to account, on a project basis, for funds granted under Title XX of the Social Security Act. (93.575) (U.S. Department of Health and Human Services)

${\cal R}$ 204 ESEA, TITLE IV, PART A - SAFE AND DRUG-FREE SCHOOLS AND COMMUNITIES ACT

This fund classification is to be used to account, on a project basis, for funds granted as a result of the NCLB Act of 2001. These funds are to be used to develop age-appropriate comprehensive violence and drug/alcohol education prevention programs. This program is authorized under P.L. 107-110 (84.186A) (U.S. Department of Education)

R 205 HEAD START

This fund classification is to be used to account, on a project basis, for funds granted for the Head Start Program by the United States Department of Health and Human Services. (93.600) (U.S. Department of Health and Human Services)

${\cal R}$ 206 ESEA, TITLE X, PART C - EDUCATION FOR THE HOMELESS CHILDREN AND YOUTH

This fund classification is to be used to account, on a project basis, for funds granted for a variety of staff development and supplemental services, including in-service training, counseling, psychological services and tutoring.

This grant is funded by P.L. 107-110, McKinney-Vento Homeless Education Assistance Improvement of 2001 as amended by NCLB Act of 2001, Title X, Part C. (84.196) (U.S. Department of Education)

207 RESERVED FOR FUTURE STATE DEFINITION

This fund classification is reserved for future state designation and is not to be used by the school district.

\mathcal{R} 208 HUMAN IMMUNODEFICIENCY VIRUS (HIV) EDUCATION

This fund classification is to be used to account, on a project basis, for funds granted for educator training programs in human immunodeficiency virus (HIV) education for school-aged populations. Education Service Centers receive support to provide technical assistance, workshops and materials, and collection of data on HIV educational programs and practices. (93.938) (U.S. Department of Health and Human Services)

${\cal R}$ 209 ENERGY CONSERVATION FOR INSTITUTIONAL BUILDINGS

This fund classification is to be used to account, on a project basis, for funds granted for energy conservation by the US Department of Energy. (81.052)

210 RESERVED FOR FUTURE STATE DEFINITION

This fund classification is reserved for future state designation and is not to be used by the school district.

\mathcal{R} 211 ESEA, TITLE I, PART A - IMPROVING BASIC PROGRAMS

This fund classification is to be used to account, on a project basis, for funds allocated to local educational agencies to enable schools to provide opportunities for children served to acquire the knowledge and skills contained in the challenging State content standards and to meet the challenging State performance standards developed for all children. This program is authorized under P.L. 107-110. (84.010A) (U.S. Department of Education) Note: This fund code is also used for ESEA Title I, Part D, Subpart 2 - LEA programs with locally operated correctional facilities and Title I – School Improvement Program.

\mathcal{R} 212 ESEA, TITLE I, PART C - EDUCATION OF MIGRATORY CHILDREN

This fund classification is to be used to account, on a project basis, for funds granted for programs benefiting children of migrant agriculture or agriculture-related workers and children of migrant fishermen. This grant is funded by P.L. 107-110. (84.011) (U.S. Department of Education)

R 213 ESEA, TITLE I, PART B - EVEN START FAMILY LITERACY

This fund classification is to be used to account, on a project basis, for funds granted for programs to help parents become full partners in their children's education, help children reach their full potential as learners, and provide literacy training for their parents by integrating adult education and early childhood education into a unified family centered program. This grant is funded by P.L. 107-110, Title I, Part B, Subpart 3, William F. Goodling Even Start

214-217 RESERVED FOR FUTURE STATE DEFINITION

These fund classifications are reserved for future state designation and are not to be used by the school district.

${\cal R}$ 218 ESEA TITLE V, PART D, SUBPART 6 - JACOB K. JAVITS GIFTED AND TALENTED STUDENTS EDUCATION ACT

This fund classification is to be used to account, on a project basis, for funds granted to carry out programs designed to meet the educational needs of gifted and talented students, including the training of personnel in the education of gifted and talented students and in the use of gifted and talented services, materials, and methods for all students. (P.L. 107-110, Title V, Part D, Subpart 6) (U.S. Department of Education)

219 RESERVED FOR FUTURE STATE DEFINITION

This fund classification is reserved for future state designation and is not to be used by the school district.

R 220 ADULT EDUCATION (ABE) - FEDERAL

This fund classification is to be used to account, on a project basis, for funds granted to provide or support programs for adult education and literacy services to adults who are beyond compulsory school age attendance, and do not have a high school diploma, or lack sufficient mastery of basic educational skills to function effectively in society, or are unable to speak, read or write the English language; and are not enrolled in school. Educational services include basic educational skills (reading, writing, speaking and mathematics), English as a Second Language instruction, and secondary level competencies for acquisition of a high school diploma or equivalent. This includes sections 322, 326, and 353 under P.L. 91.230 as amended by PL 102.73, The National Literacy Act. If a school district has more than one section, separate accountability must be maintained. This may be accomplished by using one of the locally defined segments of the code structure. (84.002) (U.S. Department of Education)

221 RESERVED FOR FUTURE STATE DEFINITION

This fund classification is reserved for future state designation and is not to be used by the school district.

${\mathcal R}$ 222 NATIONAL AND COMMUNITY SERVICE TRUST ACT - LEARN AND SERVE AMERICA

This fund classification is to be used to account, on a project basis, for funds allocated for enabling students to apply classroom learning to real life experiences. This grant is funded by P.L. 103-82. (94.004) (Corporation for National and Community Services)

R 223 TEMPORARY ASSISTANCE FOR NEEDY FAMILIES (TANF)

This fund classification is to be used to account, on a project basis, for funds granted to provide education services to undereducated adult recipients of cash assistance under Temporary Assistance for Needy Families (TANF). Recipients of benefits are required to participate in adult basic education or job training programs as a condition of eligibility. Educational services include basic educational skills (reading, writing, speaking, and mathematics), English as a Second Language instruction and secondary level competencies for acquisition of a high school diploma or its equivalent. This grant is funded by P.L. 104-193. (93.558) (U.S. Department of Health and Human Services)

R 224 IDEA- PART B, FORMULA

This fund classification is to be used to account, on a project basis, for funds granted to operate educational programs for children with disabilities. This fund classification includes capacity building and improvement (sliver) sub-grants. (84.027) (U.S. Department of Education)

R 225 IDEA- PART B, PRESCHOOL

This fund classification is to be used to account, on a project basis, for funds granted for preschool children with disabilities. This grant is funded by PL 105-17. (84.173) (U.S. Department of Education)

R 226 IDEA- PART B, DISCRETIONARY

This fund classification is to be used to account, on a project basis, for funds used to support an Education Service Center (ESC) special education component and also:

* Targeted support to LEAs benefiting children of migrant agriculture or agriculture-related workers and children of migrant fishermen.

R 213 ESEA, TITLE I, PART B - EVEN START FAMILY LITERACY

This fund classification is to be used to account, on a project basis, for funds granted for programs to help parents become full partners in their children's education, help children reach their full potential as learners, and provide literacy training for their parents by integrating adult education and early childhood education into a unified family centered program. This grant is funded by P.L. 107-110, Title I, Part B, Subpart 3, William F. Goodling Even Start

214-218 RESERVED FOR FUTURE STATE DEFINITION

These fund classifications are reserved for future state designation and are not to be used by the school district.

${\cal R}$ 218 ESEA TITLE V, PART D, SUBPART 6 - JACOB K. JAVITS GIFTED AND TALENTED STUDENTS EDUCATION ACT

This fund classification is to be used to account, on a project basis, for funds granted to carry out programs designed to meet the educational needs of gifted and talented students, including the training of personnel in the education of gifted and talented students and in the use of gifted and talented services, materials, and methods for all students. (P.L. 107-110, Title V, Part D, Subpart 6) (U.S. Department of Education)

219 RESERVED FOR FUTURE STATE DEFINITION

This fund classification is reserved for future state designation and is not to be used by the school district.

R 220 ADULT EDUCATION (ABE) - FEDERAL

This fund classification is to be used to account, on a project basis, for funds granted to provide or support programs for adult education and literacy services to adults who are beyond compulsory school age attendance, and do not have a high school diploma, or lack sufficient mastery of basic educational skills to function effectively in society, or are unable to speak, read or write the English language; and are not enrolled in school. Educational services include basic educational skills (reading, writing, speaking and mathematics), English as a Second Language instruction, and secondary level competencies for acquisition of a high school diploma or equivalent. This includes sections 322, 326, and 353 under P.L. 91.230 as amended by PL 102.73, The National Literacy Act. If a school district has more than one section, separate accountability must be maintained. This may be accomplished by using one of the locally defined segments of the code structure. (84.002) (U.S. Department of Education)

221 RESERVED FOR FUTURE STATE DEFINITION

This fund classification is reserved for future state designation and is not to be used by the school district.

${\cal R}$ 222 NATIONAL AND COMMUNITY SERVICE TRUST ACT - LEARN AND SERVE AMERICA

This fund classification is to be used to account, on a project basis, for funds allocated for enabling students to apply classroom learning to real life experiences. This grant is funded by P.L. 103-82. (94.004) (Corporation for National and Community Services)

R 223 TEMPORARY ASSISTANCE FOR NEEDY FAMILIES (TANF)

This fund classification is to be used to account, on a project basis, for funds granted to provide education services to undereducated adult recipients of cash assistance under Temporary Assistance for Needy Families (TANF). Recipients of benefits are required to participate in adult basic education or job training programs as a condition of eligibility. Educational services include basic educational skills (reading, writing, speaking, and mathematics), English as a Second Language instruction and secondary level competencies for acquisition of a high school diploma or its equivalent. This grant is funded by P.L. 104-193. (93.558) (U.S. Department of Health and Human Services)

\mathcal{R} 224 IDEA- PART B, FORMULA

This fund classification is to be used to account, on a project basis, for funds granted to operate educational programs for children with disabilities. This fund classification includes capacity building and improvement (sliver) sub-grants. (84.027) (U.S. Department of Education)

R 225 IDEA- PART B, PRESCHOOL

This fund classification is to be used to account, on a project basis, for funds granted for preschool children with disabilities. This grant is funded by PL 105-17. (84.173) (U.S. Department of Education)

R 226 IDEA- PART B, DISCRETIONARY

This fund classification is to be used to account, on a project basis, for funds used to support an Education Service Center (ESC) special education component and also:

- * Targeted support to LEAs
- * Regional Day School Programs for the Deaf
- Private residential placements
- Priority projects
- * Other emerging needs (84.027) (U.S. Department of Education)

\mathcal{R} 227 IDEA- PART B, DEAF

This fund classification is to be used to account, on a project basis, for funds granted to operate educational programs for children with disabilities. This fund classification includes capacity building and improvement (sliver) deaf sub-grants. (84.027) (U.S. Department of Education)

R 213 ESEA, TITLE I, PART B - EVEN START FAMILY LITERACY

This fund classification is to be used to account, on a project basis, for funds granted for programs to help parents become full partners in their children's education, help children reach their full potential as learners, and provide literacy training for their parents by integrating adult education and early childhood education into a unified family centered program. This grant is funded by P.L. 107-110, Title I, Part B, Subpart 3, William F. Goodling Even Start

214-219 RESERVED FOR FUTURE STATE DEFINITION

These fund classifications are reserved for future state designation and are not to be used by the school district.

${\cal R}$ 218 ESEA TITLE V, PART D, SUBPART 6 - JACOB K. JAVITS GIFTED AND TALENTED STUDENTS EDUCATION ACT

This fund classification is to be used to account, on a project basis, for funds granted to carry out programs designed to meet the educational needs of gifted and talented students, including the training of personnel in the education of gifted and talented students and in the use of gifted and talented services, materials, and methods for all students.

(P.L. 107-110, Title V, Part D, Subpart 6) (U.S. Department of Education)

219 RESERVED FOR FUTURE STATE DEFINITION

This fund classification is reserved for future state designation and is not to be used by the school district.

R 220 ADULT EDUCATION (ABE) - FEDERAL

This fund classification is to be used to account, on a project basis, for funds granted to provide or support programs for adult education and literacy services to adults who are beyond compulsory school age attendance, and do not have a high school diploma, or lack sufficient mastery of basic educational skills to function effectively in society, or are unable to speak, read or write the English language; and are not enrolled in school. Educational services include basic educational skills (reading, writing, speaking and mathematics), English as a Second Language instruction, and secondary level competencies for acquisition of a high school diploma or equivalent. This includes sections 322, 326, and 353 under P.L. 91.230 as amended by PL 102.73, The National Literacy Act. If a school district has more than one section, separate accountability must be maintained. This may be accomplished by using one of the locally defined segments of the code structure. (84.002) (U.S. Department of Education)

221 RESERVED FOR FUTURE STATE DEFINITION

This fund classification is reserved for future state designation and is not to be used by the school district.

${\cal R}$ 222 NATIONAL AND COMMUNITY SERVICE TRUST ACT - LEARN AND SERVE AMERICA

This fund classification is to be used to account, on a project basis, for funds allocated for enabling students to apply classroom learning to real life experiences. This grant is funded by P.L. 103-82. (94.004) (Corporation for National and Community Services)

R 223 TEMPORARY ASSISTANCE FOR NEEDY FAMILIES (TANF)

This fund classification is to be used to account, on a project basis, for funds granted to provide education services to undereducated adult recipients of cash assistance under Temporary Assistance for Needy Families (TANF). Recipients of benefits are required to participate in adult basic education or job training programs as a condition of eligibility. Educational services include basic educational skills (reading, writing, speaking, and mathematics), English as a Second Language instruction and secondary level competencies for acquisition of a high school diploma or its equivalent. This grant is funded by P.L. 104-193. (93.558) (U.S. Department of Health and Human Services)

R 224 IDEA- PART B, FORMULA

This fund classification is to be used to account, on a project basis, for funds granted to operate educational programs for children with disabilities. This fund classification includes capacity building and improvement (sliver) sub-grants. (84.027) (U.S. Department of Education)

R 225 IDEA- PART B, PRESCHOOL

This fund classification is to be used to account, on a project basis, for funds granted for preschool children with disabilities. This grant is funded by PL 105-17. (84.173) (U.S. Department of Education)

R 226 IDEA- PART B, DISCRETIONARY

This fund classification is to be used to account, on a project basis, for funds used to support an Education Service Center (ESC) special education component and also:

- * Targeted support to LEAs
- Regional Day School Programs for the Deaf
- Private residential placements
- Priority projects
- Other emerging needs (84.027) (U.S. Department of Education)

\mathcal{R} 227 IDEA- PART B, DEAF

This fund classification is to be used to account, on a project basis, for funds granted to operate educational programs for children with disabilities. This fund classification includes capacity building and improvement (sliver) deaf sub-grants. (84.027) (U.S. Department of Education)

R 228 IDEA- PART B, PRESCHOOL DEAF

This fund classification is to be used to account, on a project basis, for funds granted for preschool children with disabilities by P.L. 105-17. (84.173) (U.S. Department of Education)

\mathcal{R} 229 IDEA- PART D, DEAF-BLIND

This fund classification is to be used to account, on a project basis, for federal grant funds for the Texas Deaf-Blind Project for Children Who Are Deaf-Blind. (CFDA#84-326-C). (84.025) (U.S. Department of Education)

R 230 IDEA- PART D, PERSONNEL TRAINING

This fund classification is to be used to account, on a project basis, for funds granted for programs related to the training and preparation of school personnel who provide educational services to students with disabilities. (84.029)

(U.S. Department

of Education)

231-235 RESERVED FOR FUTURE STATE DEFINITION

These fund classifications are reserved for future state designation and are not to be used by the school district.

${\cal R}$ 236 SUBSTANCE ABUSE PREVENTION AND TREATMENT BLOCK GRANT - INTERVENTION

This fund classification is to be used to account, on a project basis, for funds granted through the Texas Department of State Health Services for intervention services for youth up to age 18. Texas Commission on Alcohol and Drug Abuse became a part of this agency on September 1, 2004. (TCADA code YIN) (93.959) (U.S. Department of Health and Human Services)

${\cal R}$ 237 ESEA TITLE IV - SAFE AND DRUG-FREE SCHOOLS AND COMMUNITIES ACT

This fund classification is to be used to account, on a project basis, for funds granted through the Office of the Governor, Criminal Justice Division, for prevention/intervention services for youth (up to age 18), including DARE. This grant is funded by P.L. 103-382. (CJD code ED) (84.186A) (U.S. Department of Education)

${\cal R}$ 238 SUBSTANCE ABUSE PREVENTION AND TREATMENT BLOCK GRANT - FEMALES

This fund classification is to be used to account, on a project basis, for funds granted through the Texas Department of State Health Services for intervention services for females under the age of 18. Texas Commission on Alcohol and Drug Abuse became a part of this agency on September 1, 2004. (TCADA code YPF) (93.959) (U. S. Department of Health and Human Services)

${\mathcal R}$ 239 SUBSTANCE ABUSE PREVENTION AND TREATMENT BLOCK GRANT - PREVENTION

This fund classification is to be used to account, on a project basis, for funds granted through the Texas Department of State Health Services for prevention services for youth. Texas Commission on Alcohol and Drug Abuse became a part of this agency on September 1, 2004. (TCADA code YPP) (93.959) (U.S. Department of Health and Human Services)

R 240 NATIONAL SCHOOL BREAKFAST AND LUNCH PROGRAM

This fund classification is to be used for programs using federal reimbursement revenues originating from the United States Department of Agriculture (USDA). The Food Service Fund is considered a Special Revenue Fund if it meets the following criteria:

- * User fees are charged to supplement the National School Lunch Program (NSLP) reimbursement -- i.e., students are charged for meals.
- * The General Fund subsidizes the Food Service Fund for all amounts required in excess of the NSLP reimbursements and user fees.
- * The school district does not intend for the Food Service Fund to be self-sustaining.
- * This fund may have a fund balance not to exceed three months of food service operations, and such balances are to be used exclusively for allowable child nutrition program purposes. (10.553, breakfast; 10.555, lunch)

R 241 EDUCATION SERVICE CENTER CHILD NUTRITION

This fund classification is also to be used to account, on a project basis, for funds to operate a regional program of administrative support for the child nutrition program by the education service centers.

${\cal R}$ 242 SUMMER FEEDING PROGRAM, TEXAS HEALTH AND HUMAN SERVICES COMMISSION (HHSC)

This fund classification is to be used to account, on a project basis, for funds received from the Department of Human Services that are awarded for meals provided to the community based on the average number of daily participants. This fund should be used regardless of whether a school district's National School Breakfast and Lunch Program is accounted for in the General Fund (101), a Special Revenue Fund (240) or an Enterprise Fund (701). (10.559)

R 243 CAREER AND TECHNICAL - TECHNICAL PREPARATION

This fund classification is to be used to account, on a project basis, for funds granted to provide a combined secondary and postsecondary program (grade 9 through high school and two years of postsecondary) of technical skills in the areas of:

- * Engineering
- * Science
- Mechanical, industrial or practical arts or trades
- * Agriculture
- * Health
- * Business (84.243A) (U.S. Department of Education)

${\cal R}$ 244 CAREER AND TECHNICAL - BASIC GRANT

This fund classification is to be used to account, on a project basis, for funds granted to provide Career and Technical education to develop new and/or improve Career and Technical education programs for paid and unpaid employment.

Full participation in the basic grant is from individuals who are members of special populations, at 1) a limited number of campuses (sites) or 2) a limited number of program areas. (84.048) (U.S. Department of Education)

${\cal R}$ 245 CAREER AND TECHNICAL - SINGLE PARENT

This fund classification is to be used to account, on a project basis, for funds granted to provide marketable skills through programs, services and activities (including dependent care and transportation) for individuals who are single parents, displaced homemakers or single pregnant women. (84.048A) (U.S. Department of Education)

R 246 CAREER AND TECHNICAL- SEX EQUITY

This fund classification is to be used to account, on a project basis, for funds granted to use for programs, services (including preparatory services and support services, comprehensive career guidance and counseling) and activities to eliminate sex bias and stereotyping in Career and Technical education. (84.048A) (U.S. Department of Education)

${\cal R}$ 247 CAREER AND TECHNICAL - CURRICULUM DEVELOPMENT

This fund classification is to be used to account, on a project basis, for funds granted to develop, disseminate and field test curriculum. This especially includes curriculum that integrates vocational and academic methodologies and provides a coherent sequence of courses through which academic and occupational skills may be measured. (84.048A) (U.S. Department of Education)

R 248 CAREER AND TECHNICAL - PROFESSIONAL DEVELOPMENT

This fund classification is to be used to account, on a project basis, for funds used for Career and Technical education teachers and academic teachers who are working with Career and Technical education students. The personnel included are corrections educators and counselors, and educators and counselors in community-based organizations. Services include in-service and pre-service training of teachers in state-of-the-art programs and techniques, such as integration of vocational and academic curriculum, with particular emphasis on training of minority teachers. (84.048A) (U.S. Department of Education)

R 249 CAREER AND TECHNICAL - COMMUNITY BASED ORGANIZATION

This fund classification is to be used to account, on a project basis, for funds granted for joint projects of eligible recipients and community-based organizations that provide special Career and Technical education services and activities. (84.174A) (U.S. Department of Education)

R 250 CAREER AND TECHNICAL - APPRENTICESHIP

This fund classification is to be used to account, on a project basis, for funds granted for work-site programs such as:

- Cooperative training
- Internships
- * Joint programs
- * Services and activities with community-based organizations, work study and apprenticeship programs (84.048A) (U.S. Department of Education)

${\cal R}$ 251 CAREER AND TECHNICAL - QUALITY WORK FORCE

This fund classification is to be used to account, on a project basis, for funds granted for the operation of a Quality Work Force Planning Committee (partnership between educators and employers). (84.048A) (U.S. Department of Education)

\mathcal{R} 252 CAREER AND TECHNICAL - OTHER PROGRAM IMPROVEMENT

This fund classification is to be used to account, on a project basis, for funds granted for Career and Technical used for other program improvement activities such as assessment and promotion of partnerships among:

- * Business
- * Education
- * Industry
- * Labor

Education)

- Community-based organizations
- * Governmental agencies
- * Supplemental Federal Grant to States for Facilities, Equipment and Other Program Improvements (Title III, Part F) (84.253A) (U.S. Department of Education)

R 253 IDEA, PART C, EARLY INTERVENTION (DEAF)

This fund classification is to be used to account on a project basis, for funds granted to assist local Regional Day School for the Deaf programs and the Texas School for the Deaf in providing direct services to hearing impaired infants to toddlers, age birth through two years of age. The program provides supplemental and appropriate services to eligible students that are provided by a certified and trained teacher. This grant is funded by P.L. 101-119. (84.181A) (U.S. Department of

254 RESERVED FOR FUTURE STATE DEFINITION

This fund classification is reserved for future state designation and is not to be used by the school district.

${\cal R}$ 255 ESEA, TITLE II, PART A - TEACHER AND PRINCIPAL TRAINING AND RECRUITING

This fund classification is to be used to provide financial assistance to LEAs to (1) Increase student academic achievement through improving teacher and principal quality and increasing the number of highly qualified teachers in classrooms and highly qualified principals and assistant principals in schools, and (2) hold local education agencies and schools accountable for improving student academic achievement. (P.L. 107-110) (84.367A) (U.S. Department of Education)

R 256 ESEA, TITLE I, PART F - COMPREHENSIVE SCHOOL REFORM

This fund classification is to be used to account on a project basis, for funds granted to develop comprehensive school reforms, based on reliable research and effective practices and including an emphasis on basic academics and parental involvement. This program is authorized under P.L. 107-110 (84.010B) (U.S. Department of Education)

257 RESERVED FOR FUTURE STATE DEFINITION

This fund classification is reserved for future state designation and is not to be used by the school district.

R 258 PUBLIC CHARTER SCHOOLS

This fund classification is to be used to account on a project basis, for funds granted to public charter schools for planning, program design, implementation, assisting other schools and/or to disseminate information about the charter school. This program is authorized under P.L. 107-110, Title V, Part B, Subpart 1. (84.282) (U.S. Department of Education)

R 259 MATCHING FUNDS FOR LIBRARY PURCHASES

This fund classification is to be used to account, on a project basis, for federal matching funds received by the district for expenditures for books and other school library materials that are catalogued and circulated from a central source in each school building. The Texas Education Agency provides a 30% match for each dollar expended, not to exceed one dollar expended per student enrolled, in each year of the biennium, to be used for the purchase of library books and other library materials. (84.999) State Consolidated Administrative Funds. Note: this program may be funded from one of three different funding sources and thus coded to one of three different funding codes. Refer to the Notice of Grant Award for the FAR fund code to be used.

260 RESERVED FOR FUTURE STATE DEFINITION

This fund classification is reserved for future state designation and is not to be used by the school district.

R 261 READING FIRST

This fund classification is to be used to account, on a project basis, for funds granted to establish reading programs for students in kindergarten through grade 3 that are based on scientifically based reading research, to ensure that every student can read at grade level or above not later than the end of grade 3 (P. L. 107-110, Title I, Part B, Subpart 1) (84.357) (U.S. Department of Education).

DELETED 2018-19 TITLE II, PART D, SUBPART 1 - ENHANCING EDUCATION THROUGH TECHNOLOGY

This fund classification is to be used to account, on a project basis, for funds granted for the implementation and support of a comprehensive system that effectively uses technology in elementary and secondary schools to improve student academic achievement (P. L. 107-110, Title II, Part D, Subpart 1) (84.318) (U.S. Department of Education).

${\cal R}$ 263 TITLE III, PART A - ENGLISH LANGUAGE ACQUISITION AND LANGUAGE ENHANCEMENT

This fund classification is to be used to account, on a project basis, for funds granted to improve the education of limited English proficient children, by assisting the children to learn English and meet challenging State academic content and student academic achievement standards (P. L. 107-110, Title III, Part A, Subpart 1) (84.365A) (U.S. Department of Education).

R 264 COMMUNITY SERVICE GRANT PROGRAM

This fund classification is to be used to account, on a project basis, for funds granted to carry out programs under which students expelled or suspended from school are required to perform community service (P. L. 107-110, Title IV, Part A, Subpart 2) (84.184c) (U.S. Department of Education).

R 265 TITLE IV, PART B - 21ST CENTURY COMMUNITY LEARNING CENTERS

This fund classification is to be used to account, on a project basis, for funds granted to provide opportunities for communities to establish or expand activities in community learning centers that provide opportunities for academic enrichment and additional services to students and literary and related educational development for families of students (P. L. 107-110, Title IV, Part B) (84.287) (U.S. Department of Education).

${\cal R}$ 266 ARRA OF 2009, TITLE XIV, STATE FISCAL STABILIZATION FUND (EFFECTIVE FISCAL YEAR 2008-09)

This fund classification is to be used to account, on a project basis, for funds granted to improve basic programs authorized by the Elementary and Secondary Education Act of 1965, as amended by the No Child Left Behind Act of 2001; the Individuals with Disabilities Education Act (IDEA); the Adult and Family Literacy Act; the Carl D. Perkins and Technical Education Act of 2006, or for the modernization, renovation, or repair of public school facilities, including modernization, renovation, and repairs that are consistent with a recognized green building rating system. (84.394) This grant is funded by the American Recovery and Reinvestment Act (ARRA) of 2009, Title XIV.

${\cal R}$ 267 IMPROVING ACADEMIC ACHIEVEMENT (GRANTS FOR STATE ASSESSMENTS AND RELATED ACTIVITIES)

This fund classification is to be used to account, on a project basis, for funds granted to increase educational achievement through the development and administration of state assessments and standards and through professional development aligned with student standards and assessments (P. L. 107-110, Title VI, Part A, Subpart 1, Section 6111) (84.369) (U.S. Department of Education).

${\cal R}$ 268 IMPROVING ACADEMIC ACHIEVEMENT (GRANTS FOR ENHANCED ASSESSMENT INSTRUMENTS)

This fund classification is to be used to account, on a project basis, for funds granted to increase educational achievement through the development and administration of state assessments and standards and through

professional development aligned with student standards and assessments (P. L. 107-110, Title VI, Part A, Subpart 1, Section 6112) (84.368) (U.S. Department of Education).

\mathcal{R} 269 TITLE V, PART A - INNOVATIVE PROGRAMS

This fund classification is to be used to account, on a project basis, for funds granted to implement or expand innovative assistance programs to improve student, teacher, and school performance through a variety of local reform and improvement activities. This program is authorized under P.L. 107-110 (84.298) (U.S. Department of Education).

Any funds from Title VI, Innovative Education Program Strategies (fund code 235) will roll forward into this code. Some of the matching funds for library materials are funded from Title V, Part A and would use fund code 269. Refer to the Notice of Grant award for the FAR code to be used. A local option code must be assigned to account for the matching library funds separately from the Title V, Part A formula funds.

${\cal R}$ 270 ESEA, TITLE VI, PART B – RURAL AND LOW-INCOME SCHOOL PROGRAM

This fund classification is to be used to account, on a project basis, for funds allocated to local educational agencies to enable them to address the unique needs of rural school districts. This program is authorized under P.L. 107-110 (84.358B) (U.S. Department of Education).

R 271 WORKFORCE INVESTMENT ACT YOUTH ACTIVITIES (EFFECTIVE SEPTEMBER 1, 2005)

This fund classification is to be used to account, on a project basis, for funds allocated to local educational agencies to help low income youth between the ages of 14 and 21 acquire the educational and occupational skills, training and support needed to achieve academic and employment success and successfully transition to careers and productive adulthood. This program is authorized under P.L.105-220 (17.259) (Department of Labor)

R 272 MEDICAID ADMINISTRATIVE CLAIMING PROGRAM – MAC (EFFECTIVE SEPTEMBER 1, 2005)

This fund classification is to be used to account, on a project basis, for funds allocated to local education agencies for reimbursement of eligible administrative costs for activities attributed to the implementation of the Medicaid state plan. Expenditures attributed to the required matching amount are recorded in the General Fund and are to be accounted for with use of a local option account code, as needed, for local monitoring of compliance with federal matching requirements. (93.778)

\mathcal{R} 273 MATHEMATICS AND SCIENCE PARTNERSHIPS (EFFECTIVE FISCAL YEAR 2008-09)

This fund classification is to be used to account, on a project basis, for funds granted to eligible partnerships to improve the academic achievement of students in mathematics and science by providing professional development to improve teaching and by recruiting math, engineering, and science majors to teaching. This grant is authorized under Title II, Part B of the No Child Left Behind Act, P. L. 107-110. (84.336B) (U.S. Department of Education)

R 274 GEAR UP (EFFECTIVE FISCAL YEAR 2008-09)

This fund classification is to be used to account, on a project basis, for funds granted to provide services and support to low-income minority school districts to ensure that students are academically prepared for higher education, graduate from high school, and have access to higher education opportunities. (84.334S) (U.S. Department of Education)

R 275 SCHOOL DROPOUT PREVENTION (EFFECTIVE FISCAL YEAR 2008-09)

This fund classification is to be used to account, on a project basis, for funds granted to provide for school dropout prevention and reentry programs and to raise academic achievement levels to ensure that all children attain their highest academic potential and have substantial and ongoing opportunities through school wide programs proven effective in school dropout prevention and reentry. This grant is authorized under Title I Part H of the No Child Left Behind Act, P. L. 107-110. (84.360A) (U.S. Department of Education)

\mathcal{R} 276 Title I SIP Academy Grant (Effective fiscal year 2008/09)

Section 1003(g) of Title I of the NCLB Act authorizes funds to help TEA and LEAs address the needs of campuses in improvement, corrective action, and restructuring in order to improve student achievement. In conjunction with the Title I School Improvement Program funds under section 1003(a), SIP Academy grants are to be used to leverage change and improve technical assistance under sections 1116 and 1117 of Title I, Part A through TEA's and LEAs' targeting activities towards measurable outcomes as required by USDE. Expected results from the use of these grants include improving student proficiency, increasing the number of campuses that make adequate yearly progress, and using data to inform decisions and create a system of continuous feedback and improvement. The School Improvement Fund, appropriated by Congress for the first time for 2007-08, is authorized under Title I Section 1003(g) of the No Child Left Behind Act, P. L. 107-110. (84.377A) (U.S. Department of Education) This grant has been named the "SIP Academy" grant in Texas by the state Title I Committee of Practitioners

277 - 278 RESERVED FOR FUTURE STATE DEFINITION

These fund classifications are reserved for future state designation and are not to be used by the school district.

279 DELETED 2018-19 TITLE II, PART, D, SUBPART 1 – ENHANCING EDUCATION THROUGH TECHNOLOGY – ARRA (STIMULUS) (EFFECTIVE FISCAL YEAR 2008-09)

This fund classification is to be used to account, on a project basis, for funds granted for the implementation and support of a comprehensive system that effectively uses technology in elementary and secondary schools ti improve student academic achievement (P.L. 107-110, Title II, Part D, Subpart 1) (84.386) (U.S. Department of Education). (American Recovery and Reinvestment Act (ARRA) of 2009, Title VIII).

${\cal R}$ 280 ESEA, TITLE X, PART C – EDUCATION FOR THE HOMELESS CHILDREN AND YOUTH – ARRA (STIMULUS) (EFFECTIVE FISCAL YEAR 2008-09)

This fund classification is to be used to account, on a project basis, for funds granted for a variety of staff development and supplemental services, including in-service training, counseling, psychological services and tutoring. This grant is funded by P.L. 107-110, McKinney-Vento Homeless Education Assistance Improvement of 2001 as amended by NCLB Act of 2001, Title X, Part C. (84.387) (U.S. Department of Education) (American Recovery and Reinvestment Act (ARRA) of 2009, Title VIII).

\mathcal{R} 283 IDEA – PART B, FORMULA – ARRA (STIMULUS) (EFFECTIVE FISCAL YEAR 2008-09)

This fund classification is to be used to account, on a project basis, for funds granted to operate educational programs for children with disabilities. (84.391) (U.S. Department of Education) (American Recovery and Reinvestment Act (ARRA) of 2009, Title VIII).

DELETED 2018-19 IDEA – PART B, PRESCHOOL– ARRA (STIMULUS) (EFFECTIVE FISCAL YEAR 2008-09)

This fund classification is to be used to account, on a project basis, for funds granted to operate educational programs for children with disabilities. This grant is funded by P.L. 105-17. (84.391) (U.S. Department of Education) (American Recovery and Reinvestment Act (ARRA) of 2009, Title VIII).

R 285 ESEA. TITLE I, PART A, IMPROVING BASIC PROGRAMS – ARRA (STIMULUS) (EFFECTIVE FISCAL YEAR 2008-09)

This fund classification is to be used to account, on a project basis, for funds allocated to local education agencies to enable schools to provide opportunities for children served to acquire the knowledge and skills contained in the challenging State performance standards developed for all children. This program is authorized under P.L 107-110. (84.389) (U.S. Department of Education) (American Recovery and Reinvestment Act (ARRA) of 2009, Title VIII). Note: This fund code is also used for ESEA Title I Part D, Subpart 2 – LEA programs with locally operated correctional facilities and Title I – School Improvement Program.

R 286 TITLE I SIP ACADEMY GRANT – ARRA (STIMULUS) (EFFECTIVE FISCAL YEAR 2008-09)

Section 1003(g) of Title I of the NCLB Act authorizes funds to help TEA and LEAs address the needs of campuses in improvement, corrective action, and restructuring in order to improve student achievement. In conjunction with the Title I School Improvement Program funds under section 1003(a), SIP Academy grants are to be used to leverage change and improve technical assistance under sections 1116 and 1117 of Title I, Part A through TEA's and LEAs' targeting activities towards measurable outcomes as required by USDE. Expected results from the use of these grants include improving student proficiency, increasing the number of campuses that make adequate yearly progress, and using data to inform decisions and create a system of continuous feedback and improvement. The School Improvement Fund, appropriated by Congress for the first time for 2007-2008, is authorized under Title I Section 1003(g) of the No Child Left Behind Act, P.L. 107-110. (84.388) (U.S. Department of Education) This grant has been named the "SIP Academy" grant in Texas by the state Title I Committee of Practitioners. (American Recovery and Reinvestment Act (ARRA) of 2009, Title VIII).

R 287 EDUCATION JOBS FUND (EFFECTIVE FISCAL YEAR 2010-2011)

This fund classification is to be used to account, on a project basis, for funds granted to retain, recall, or rehire school-level employees, and to hire new school-level employees, in order to provide early childhood, elementary, or secondary educational related services.

288 FEDERALLY FUNDED SPECIAL REVENUE FUNDS - LOCALLY DEFINED (CONVERT TO FUND 289 FOR PEIMS)

These fund classifications are used, at the option of the fiscal agent of a shared services arrangement to account, on a project basis, for federally funded shared services arrangements not specifically defined elsewhere. For PEIMS reporting, these accounts are converted to Fund 379.

R 289 FEDERALLY FUNDED SPECIAL REVENUE FUNDS

This fund classification is to be used to account, on a project basis, for federally funded special revenue funds that have not been specified above. Any locally defined codes that are used at the local option are to be converted to Fund 289 for PEIMS reporting.

SPECIAL REVENUE FUNDS – FEDERALLY FUNDED SHARED SERVICE ARRANGEMENTS

This group of funds is used to account for the fiscal agent portion of a shared services arrangement that is federally funded. Each federal fund has a number assigned in the Catalog of Federal Domestic Assistance (CFDA). These numbers are reflected at the end of the definition of each fund. For those funds that are administered by the Texas Commission on Alcohol and Drug Abuse (TCADA), the appropriate TCADA code is also designated.

The special revenue funds listed below (Fund Codes 291 through 379) are used to account for federal funds held by a fiscal agent school district or education service center that either (1) provides and pays for all services to member districts; (2) provides and pays for some services to member districts and sends a portion of the grant to each member district to expend; or, (3) sends all of the grant to member districts to expend.

Amounts sent by the fiscal agent to shared services arrangement member school districts are reported by those school districts as revenues and expenditures of the Special Revenue Fund in the appropriate fund (Fund Codes 201 through 289). Federally-funded shared services arrangements are accounted for in the same manner as grants in the Special Revenue Fund. At the end of each fiscal year, the fiscal agent is responsible for submitting financial data, by member district, through the Public Education Information Management System (PEIMS) in a special record for shared services arrangements.

291 RESERVED FOR FUTURE STATE DEFINITION

This fund classification is reserved for future state designation and is not to be used by the school district.

R 292 CHILD CARE DEVELOPMENT BLOCK GRANT - SHARED SERVICES ARRANGEMENTS

This fund classification is to be used by the fiscal agent of a shared services arrangement to account, on a project basis, for funds granted under Title XX of the Social Security Act. (93.575) (U.S. Department of Health and Human Services.

${\cal R}$ 293 ESEA, TITLE IV, PART A - SAFE AND DRUG-FREE SCHOOLS AND COMMUNITIES ACT - SHARED SERVICES ARRANGEMENTS

This fund classification is to be used by the fiscal agent of a shared services arrangement to account, on a project basis, for funds granted as a result of the Improving Americas School Act of 1994. These funds are to be used to develop age-appropriate comprehensive violence and drug/alcohol education prevention programs. This program is authorized under P.L. 107-110. (84.186A) (U.S. Department of Education)

${\cal R}$ 294 HEAD START - SHARED SERVICES ARRANGEMENTS

This fund classification is to be used by the fiscal agent of a shared services arrangement to account, on a project basis, for funds granted for the Head Start Program by the US Department of Health and Human Services. (93.600)

${\cal R}$ 295 SHARED SERVICES ARRANGEMENTS - ESEA TITLE X, PART C - EDUCATION FOR THE HOMELESS CHILDREN AND YOUTH

This fund classification is to be used by the fiscal agent of a shared services arrangement to account, on a project basis, for funds granted for a variety of staff development and supplemental services, including in-service training, counseling, psychological services and tutoring. This grant is funded by P.L. 107-110, McKinney-Vento Homeless Education Assistance Improvement of 2001 as amended by NCLB Act of 2001, Title X, Part C. (84.196) (U.S. Department of Education)

296 RESERVED FOR FUTURE STATE DEFINITION

This fund classification is reserved for future state designation and is not to be used by the school district.

${\cal R}$ 297 HUMAN IMMUNODEFICIENCY VIRUS (HIV) EDUCATION - SHARED SERVICES ARRANGEMENTS

This fund classification is to be used by the fiscal agent of a shared services arrangement to account, on a project basis, for funds granted for programs for educator training in human immunodeficiency virus (HIV) education for school-aged populations. Education Service Centers receive support to provide technical assistance, workshops and materials, and collection of data on HIV educational programs and practices. (93.938) (U.S. Department of Health and Human Services)

${\cal R}$ 298 ENERGY CONSERVATION FOR INSTITUTIONAL BUILDINGS - SHARED SERVICES ARRANGEMENTS

This fund classification is to be used by the fiscal agent of a shared services arrangement to account, on a project basis, for funds granted for energy conservation by the US Department of Energy. (81.052)

299 RESERVED FOR FUTURE STATE DEFINITION

This fund classification is reserved for future state designation and is not to be used by the school district.

${\cal R}$ 300 SHARED SERVICES ARRANGEMENTS - ESEA, TITLE I, PART A - IMPROVING BASIC PROGRAMS

This fund classification is to be used by the fiscal agent of a shared services arrangement to account, on a project basis, for funds allocated to local educational agencies to enable schools to provide opportunities for children served to acquire the knowledge and skills contained in the challenging State content standards and to meet the challenging State performance standards developed for all children. This program is authorized under P.L. 107-110. (84.010A)

(U.S. Department of Education) Note: This fund code is also used for ESEA Title I Part D, Subpart 2 - LEA programs with locally operated correctional facilities and Title I – School Improvement Program.

${\cal R}$ 301 ESEA TITLE I, PART C - EDUCATION OF MIGRATORY CHILDREN - SHARED SERVICES ARRANGEMENTS

This fund classification is to be used by the fiscal agent of a shared services arrangement to account, on a project basis, for funds granted for programs benefiting children of migrant agriculture or agriculture-related workers and children of migrant fishermen. This grant is funded by P.L. 107-110. (84.011) (U.S. Department of Education)

R 302 ESEA TITLE I, PART B, SUBPART 3 - EVEN START FAMILY LITERACY - SHARED SERVICES ARRANGEMENTS

This fund classification is to be used by the fiscal agent of a shared services arrangement to account, on a project basis, for funds granted for programs to help parents become full partners in their children's education, help children reach their full potential as learners, and provide literacy training for their parents by integrating adult education and early childhood education into a unified family-centered program. This grant is funded by P.L. 107-110, Title I, Part B, Subpart 3, Goodling Even Start Family Literacy Program. (84.213) (U.S. Department of Education)

303-306 RESERVED FOR FUTURE STATE DEFINITION

These fund classifications are reserved for future state designation and are not to be used by the school district.

${\cal R}$ 307 ESEATITLE V, PART D, SUBPART 6-JACOB K. JAVITS GIFTED AND TALENTED STUDENTS EDUCATION ACT-SHARED SVCS ARRANGEMENTS

This fund classification is to be used to account, on a project basis, for funds granted to carry out programs designed to meet the educational needs of gifted and talented students, including the training of personnel in the education of gifted and talented students and in the use of gifted and talented services, materials, and methods for all students.

(P.L. 107-110, Title V, Part D, Subpart 6) (84.206) (U.S. Department of Education)

308 RESERVED FOR FUTURE STATE DEFINITION

This fund classification is reserved for future state designation and is not to be used by the school district.

R 309 ADULT BASIC EDUCATION (ABE) - FEDERAL - SHARED SERVICES ARRANGEMENTS

This fund classification is to be used by the fiscal agent of a shared services arrangement to account, on a project basis, for funds granted to provide or support programs for adult education and literacy services to adults age 16 and above, who do not have a high school diploma and are not enrolled in school. Under Section 231 and Section 225 funds may be used for adult education and literacy services, including workplace literacy, family literacy, and English literacy programs. Under Section 223, funds may be used for professional development of the Workforce Investment Act of 1998. If a fiscal agent receives funding under more than one section, separate accountability must be maintained. This may be accomplished by using one of the locally defined segments of the code structure. (84.002) (U.S. Department of Education)

310 RESERVED FOR FUTURE STATE DEFINITION

This fund classification is reserved for future state designation and is not to be used by the school district.

${\cal R}$ 311 NATIONAL AND COMMUNITY SERVICE TRUST ACT - LEARN AND SERVE AMERICA - SHARED SERVICES ARRANGEMENTS

This fund classification is to be used by the fiscal agent of a shared services arrangement to account, on a project basis for funds allocated for enabling students to apply classroom learning to real life experiences. This grant is funded by P.L. 103-82. (94.004) (Corporation for National and Community Services)

${\cal R}$ 312 TEMPORARY ASSISTANCE FOR NEEDY FAMILIES (TANF) - SHARED SERVICES ARRANGEMENTS

This fund classification is to be used by the fiscal agent of a shared services arrangement to account, on a project basis, for funds granted to provide education services to undereducated adult recipients of cash assistance under Temporary Assistance for Needy Families (TANF). Recipients of benefits are required to participate in adult basic

education or job training programs as a condition of eligibility. Educational services include basic educational skills (reading, writing, speaking, and mathematics), English as a Second Language instruction and secondary level competencies for acquisition of a high school diploma or its equivalent. This grant is funded by P.L. 104-193.

(93.558) (U.S. Department of Health and Human Services)

${\cal R}$ 313 IDEA - PART B, FORMULA - SHARED SERVICES ARRANGEMENTS

This fund classification is to be used by the fiscal agent of a shared services arrangement to account, on a project basis, for funds granted to operate educational programs for children with disabilities. This fund classification includes capacity building and improvement (sliver) subgrants. (84.027) (U.S. Department of Education)

R 314 IDEA - PART B, PRESCHOOL - SHARED SERVICES ARRANGEMENTS

This fund classification is to be used by the fiscal agent of a shared services arrangement to account, on a project basis, for funds granted for preschool children with disabilities. Funded by PL 105-17. (84.173) (U.S. Department of Education)

${\cal R}$ 315 IDEA - PART B, DISCRETIONARY - SHARED SERVICES ARRANGEMENTS

This fund classification is to be used by the fiscal agent of a shared services arrangement to account, on a project basis, for funds used to support an education service center basic special education component and also:

- * Targeted support to LEAs
- * Regional Day School Programs for the Deaf
- * Private residential placements
- * Priority projects
- * Other emerging needs (84.027) (U.S. Department of Education)

R 316 IDEA - PART B, DEAF - SHARED SERVICES ARRANGEMENTS

This fund classification is to be used by the fiscal agent of a shared services arrangement to account, on a project basis, for funds granted to operate educational programs for children with disabilities. This fund classification includes capacity building and improvement (sliver) deaf sub-grants. (84.027) (U.S. Department of Education)

${\cal R}$ 317 IDEA - PART B, PRESCHOOL DEAF - SHARED SERVICES ARRANGEMENTS

This fund classification is to be used by the fiscal agent of a shared services arrangement to account, on a project basis, for funds granted for preschool children with disabilities by P.L. 105-17. (84.173) (U.S. Department of Education)

318 RESERVED FOR FUTURE STATE DEFINITION

This fund classification is reserved for future state designation and is not to be used by the school district.

${\cal R}$ 319 IDEA - PART D, PERSONNEL TRAINING - SHARED SERVICES ARRANGEMENTS

This fund classification is to be used by the fiscal agent of a shared services arrangement to account, on a project basis, for funds granted for programs related to the training and preparation of school personnel who provide educational services to students with disabilities. (84.029) (U.S. Department of Education)

320-324 RESERVED FOR FUTURE STATE DEFINITION

These fund classifications are reserved for future state designation and are not to be used by the school district.

${\cal R}$ 325 SUBSTANCE ABUSE PREVENTION AND TREATMENT BLOCK GRANT - INTERVENTION - SHARED SERVICES ARRANGEMENTS

This fund classification is to be used by the fiscal agent of a shared services arrangement to account, on a project basis, for funds granted through the Texas Commission on Alcohol and Drug Abuse for intervention services for youth up to age 18. (TCADA code YIN) (93.959) (U.S. Department of Health and Human Services)

${\cal R}$ 326 ESEA TITLE IV, PART A - SAFE AND DRUG-FREE SCHOOLS AND COMMUNITIES ACT - SHARED SERVICES ARRANGEMENTS

This fund classification is to be used by the fiscal agent of a shared services arrangement to account, on a project basis, for funds granted through the Office of the Governor, Criminal Justice Division, for prevention/intervention services for youth (up to age 18), including DARE. This grant is funded by P.L. 103-382. (CJD code ED) (84.186A) Department of Education)

${\cal R}$ 327 SUBSTANCE ABUSE PREVENTION AND TREATMENT BLOCK GRANT - FEMALES - SHARED SERVICES ARRANGEMENTS

This fund classification is to be used by the fiscal agent of a shared services arrangement to account, on a project basis, for funds granted through the Texas Commission on Alcohol and Drug Abuse for intervention services for females under the age of 18. (TCADA code YPF) (93.959) (U.S. Department of Health and Human Services)

${\cal R}$ 328 SUBSTANCE ABUSE PREVENTION AND TREATMENT BLOCK GRANT - PREVENTION - SHARED SERVICES ARRANGEMENTS

This fund classification is to be used by the fiscal agent of a shared services arrangement to account, on a project basis, for funds granted through the Texas Commission on Alcohol and Drug Abuse for prevention services for youth. (TCADA code YPP) (93.959) (U.S. Department of Health and Human Services)

${\cal R}$ 329 SUMMER FEEDING PROGRAM, TEXAS HEALTH AND HUMAN SERVICES COMMISSION (HHSC) - SHARED SERVICES ARRANGEMENTS

This fund classification is to be used by the fiscal agent of a shared services arrangement to account, on a project basis, for funds received from the Texas Department of Human Services that are awarded based on the average number of daily participants. (10.559)

${\cal R}$ 330 CAREER AND TECHNICAL - TECHNICAL PREPARATION - SHARED SERVICES ARRANGEMENTS

This fund classification is to be used by the fiscal agent of a shared services arrangement to account, on a project basis, for funds granted to provide a combined secondary and postsecondary program (grade 9 through high school and two years of postsecondary) of technical skills in the areas of:

- * Engineering
- * Science
- * Mechanical, industrial or practical arts or trades
- * Agriculture
- * Health
- * Business (84.243A) (U.S. Department of Education)

${\cal R}$ 331 CAREER AND TECHNICAL - BASIC GRANT - SHARED SERVICES ARRANGEMENTS

This fund classification is to be used by the fiscal agent of a shared services arrangement to account, on a project basis, for funds granted to provide Career and Technical education to develop new and/or improve Career and Technical education programs for paid and unpaid employment. Full participation in the basic grant is from

individuals who are members of special populations, at 1) a limited number of campuses (sites) or 2) a limited number of program areas. (84.048) (U.S. Department of Education)

R 332 CAREER AND TECHNICAL - SINGLE PARENT - SHARED SERVICES ARRANGEMENTS

This fund classification is to be used by the fiscal agent of a shared services arrangement to account, on a project basis, for funds granted to provide marketable skills through programs, services and activities (includes dependent care and transportation) for individuals who are single parents, displaced homemakers or single pregnant women. (84.048A) (U.S. Department of Education)

${\cal R}$ 333 CAREER AND TECHNICAL - SEX EQUITY - SHARED SERVICES ARRANGEMENTS

This fund classification is to be used by the fiscal agent of a shared services arrangement to account, on a project basis, for funds granted for programs, services (including preparatory services and support services, comprehensive career guidance and counseling) and activities to eliminate sex bias and stereotyping in Career and Technical education. (84.048A) (U. S. Department of Education)

${\cal R}$ 334 CAREER AND TECHNICAL - CURRICULUM DEVELOPMENT - SHARED SERVICES ARRANGEMENTS

This fund classification is to be used by the fiscal agent of a shared services arrangement to account, on a project basis, for funds granted to develop, disseminate and field test curriculum. This especially includes curriculum that integrates vocational and academic methodologies and provides a coherent sequence of courses through which academic and occupational skills may be measured. (84.048A) (U.S. Department of Education)

${\cal R}$ 335 CAREER AND TECHNICAL - PROFESSIONAL DEVELOPMENT - SHARED SERVICES ARRANGEMENTS

This fund classification is to be used by the fiscal agent of a shared services arrangement to account, on a project basis, for funds used for Career and Technical education teachers and academic teachers working with Career and

Technical education students. The personnel included are corrections educators and counselors, and educators and counselors in community-based organizations. Services include in-service and pre-service training of teachers in state-of-the-art programs and techniques, such as integration of vocational and academic curriculum, with particular

emphasis on training minority teachers. (84.048A) (U.S. Department of Education)

${\cal R}$ 336 CAREER AND TECHNICAL - COMMUNITY BASED ORGANIZATION - SHARED SERVICES ARRANGEMENTS

This fund classification is to be used by the fiscal agent of a shared services arrangement to account, on a project basis, for funds granted for joint projects of eligible recipients and community-based organizations that provide special Career and Technical education services and activities. (84.174A) (U.S. Department of Education)

${\cal R}$ 337 CAREER AND TECHNICAL - APPRENTICESHIP - SHARED SERVICES ARRANGEMENTS

This fund classification is to be used by the fiscal agent of a shared services arrangement to account, on a project basis, for funds granted for work-site programs such as:

- * Cooperative training
- * Internships
- * Joint programs
- * Services and activities with community-based organizations, work study and apprenticeship programs (84.048A) (U.S. Department of Education)

${\cal R}$ 338 CAREER AND TECHNICAL- QUALITY WORK FORCE - SHARED SERVICES ARRANGEMENTS

This fund classification is to be used by the fiscal agent of a shared services arrangement to account, on a project basis, for funds granted for the operation of a Quality Work Force Planning Committee (partnership between educators and employers). (84.048A) (U.S. Department of Education)

${\cal R}$ 339 CAREER AND TECHNICAL - OTHER PROGRAM IMPROVEMENT - SHARED SERVICES ARRANGEMENTS

This fund classification is to be used by the fiscal agent of a shared services arrangement to account, on a project basis, for funds granted for Career and Technical used for other program improvement activities such as assessment and promotion of partnerships among:

- * Business
- * Education
- Industry
- * Labor
- * Community-based organizations
- Governmental agencies
- * Supplemental Federal Grant to States for Facilities, Equipment and Other Program Improvements (Title III, Part F) (84.253A) (U.S. Department of Education)

${\mathcal R}$ 340 IDEA, PART C, EARLY INTERVENTION (DEAF) - SHARED SERVICES ARRANGEMENTS

This fund classification is to be used by the fiscal agent of a shared services arrangement to account, on a project basis, for funds granted to assist local Regional Day School for the Deaf programs and the Texas School for the Deaf in providing direct services to hearing impaired infants to toddlers, age birth through two years of age. The

program provides supplemental and appropriate services to eligible students that are provided by a certified and trained teacher. This grant is funded by P.L. 101-119. (84.181A) (U.S. Department of Education)

341 RESERVED FOR FUTURE STATE DEFINITION

This fund classification is reserved for future state designation and is not to be used by the school district.

${\mathcal R}$ 342 TITLE II, PART A - TEACHER AND PRINCIPAL TRAINING AND RECRUITING - SHARED

This fund classification is to be used by the fiscal agent of a shared services arrangement to provide financial assistance to LEAs to (1) Increase student academic achievement through improving teacher and principal quality and increasing the number of highly qualified teachers in classrooms and highly qualified principals and assistant principals in schools, and (2) hold local education agencies and schools accountable for improving student academic achievement. (P.L. 107-110) (84.367A) (U.S. Department of Education)

${\cal R}$ 343 ESEA TITLE I, PART F - COMPREHENSIVE SCHOOL REFORM - SHARED SERVICES ARRANGEMENTS

This fund classification is to be used by the fiscal agent of a shared services arrangement to account, on a project basis, for funds granted to develop comprehensive school reforms, based on reliable research and effective practices and including an emphasis on basic academics and parental involvement. This program is authorized under P.L. 107- 110 (84.010B) (U.S. Department of Education)

344 - 346 RESERVED FOR FUTURE STATE DEFINITION

These fund classifications are reserved for future state designation and are not to be used by the school district.

${\cal R}$ 347 ESEA, TITLE VI, PART B, SUBPART 2 – RURAL AND LOW-INCOME SCHOOL PROGRAM – SHARED SERVICES ARRANGEMENTS

This fund classification is to be used to account, on a project basis, for funds allocated to local educational agencies to enable them to address the unique needs of rural school districts. This program is authorized under P.L. 107-110 (84.358B) (U.S. Department of Education).

${\cal R}$ 348 READING FIRST - SHARED SERVICES ARRANGEMENTS

This fund classification is to be used to account, on a project basis, for funds granted to establish reading programs for students in kindergarten through grade 3 that are based on scientifically based reading research, to ensure that every student can read at grade level or above not later than the end of grade 3 (P. L. 107-110, Title I, Part B, Subpart 1) (84.357) (U.S. Department of Education).

R 349 TITLE II, PART D, SUBPART 1 -ENHANCING EDUCATION THROUGH TECHNOLOGY - SHARED SERVICES ARRANGEMENTS

This fund classification is to be used to account, on a project basis, for funds granted for the implementation and support of a comprehensive system that effectively uses technology in elementary and secondary schools to improve student academic achievement (P. L. 107-110, Title II, Part D, Subpart 1) (84.318A) (U.S. Department of Education).

${\cal R}$ 350 TITLE III, PART A - ENGLISH LANGUAGE ACQUISITION AND LANGUAGE ENHANCEMENT - SHARED SERVICES ARRANGEMENTS

This fund classification is to be used to account, on a project basis, for funds granted to improve the education of limited English proficient children, by assisting the children to learn English and meet challenging State academic content and student academic achievement standards (P. L. 107-110, Title III, Part A, Subpart 1) (84.365A) (U.S. Department of Education).

R 351 COMMUNITY SERVICE GRANT PROGRAM - SHARED SERVICES ARRANGEMENTS

This fund classification is to be used to account, on a project basis, for funds granted to carry out programs under which students expelled or suspended from school are required to perform community service (P. L. 107-110, Title IV, Part A, Subpart 2) (84.184c) (U. S. Department of Education).

R 352 21ST CENTURY COMMUNITY LEARNING CENTERS - SHARED SERVICES ARRANGEMENTS

This fund classification is to be used to account, on a project basis, for funds granted to provide opportunities for communities to establish or expand activities in community learning centers that provide opportunities for academic enrichment and additional services to students and literary and related educational development for families of students (P. L. 107-110, Title IV, Part B) (84.287) (U.S. Department of Education).

353 RESERVED FOR FUTURE STATE DEFINITION

This fund classification is reserved for future state designation and is not to be used by the school district.

${\cal R}$ 354 IMPROVING ACADEMIC ACHIEVEMENT (GRANTS FOR STATE ASSESSMENTS AND RELATED ACTIVITIES) - SHARED SERVICES ARRANGEMENTS

This fund classification is to be used to account, on a project basis, for funds granted to increase educational

achievement through the development and administration of state assessments and standards and through professional development aligned with student standards and assessments (P. L. 107-110, Title VI, Part A, Subpart 1, Section 6111) (84.369) (U.S. Department of Education).

${\cal R}$ 355 IMPROVING ACADEMIC ACHIEVEMENT (GRANTS FOR ENHANCED ASSESSMENT INSTRUMENTS)—SHARED SERVICES ARRANGEMENTS

This fund classification is to be used to account, on a project basis, for funds granted to increase educational achievement through the development and administration of state assessments and standards and through

professional development aligned with student standards and assessments (P. L. 107-110, Title VI, Part A, Subpart 1, Section 6112) (84.368) (U.S. Department of Education).

This fund classification is to be used to account, on a project basis, for funds granted to implement or expand innovative assistance programs to improve student, teacher, and school performance through a variety of local reform and improvement activities. This grant is funded by P.L. 107-110 (84.298) (U.S. Department of Education). Any funds from Title VI, Innovative Education Program Strategies (fund code 324) will roll forward into this code.

${\cal R}$ 357 MATHEMATICS AND SCIENCE PARTNERSHIPS (EFF. FISCAL YR 2008-09) - SHARED SERVICES ARRANGEMENTS

This fund classification is to be used by the fiscal agent of a shared services arrangement to account, on a project basis, for funds granted to eligible partnerships to improve the academic achievement of students in mathematics and science by providing professional development to improve teaching and by recruiting math, engineering, and science majors to teaching. This grant is authorized under Title II, Part B of the No Child Left Behind Act, P. L. 107-110. (84.336B) (U.S. Department of Education)

358 RESERVED FOR FUTURE STATE DEFINITION

These fund classifications are reserved for future state designation and are not to be used by the school district

\mathcal{R} 359 SHARED SERVICES ARRANGEMENTS - ESEA, TITLE I, PART A – IMPROVING BASIC PROGRAMS – ARRA (STIMULUS) (EFFECTIVE FISCAL YR 2008-09)

This fund classification is to be used by the fiscal agent of a shared services arrangement to account, on a project basis, for funds allocated to local educational agencies to enable schools to provide opportunities for children served to acquire the knowledge and skills contained in the challenging State content standards and to meet the challenging State performance standards developed for all children. This program is authorized under P.L. 107-110. (84.389)

(U.S. Department of Education) (American Recovery and Reinvestment Act (ARRA) of 2009, Title VIII). Note: This fund code is also used for ESEA Title I Part D, Subpart 2 – LEA programs with locally operated correctional facilities and Title I – School Improvement Program.

\mathcal{R} 360 SHARED SERVICES ARRANGEMENTS - ESEA, TITLE I SIP ACADEMY GRANT – ARRA (STIMULUS) (EFFECTIVE FISCAL YR 2008-09)

This fund classification is to be used by the fiscal agent of a shared services arrangement. Section 1003(g) of Title I of the NCLB Act authorizes funds to help TEA and LEAs address the needs of campuses in improvement, corrective action, and restructuring in order to improve student achievement. In conjunction with the Title I School Improvement Program funds under section 1003(a), SIP Academy grants are to be used to leverage change and improve technical assistance under sections 1116 and 1117 of Title I, Part A through TEA's and LEAs' targeting activities towards measurable outcomes as required by USDE. Expected results from the use of these grants include improving student proficiency, increasing number of campuses that make adequate yearly progress, and using data to inform decisions and create a system of continuous feedback and improvement. The School Improvement Fund, appropriated by Congress for the first time for 2007-08, is authorized under Title I Section 1003(g) of the No Child Left Behind Act, P.L. 107-110, (84.388) (U.S. Department of Education) This grant has been names the "SIP Academy" grant in Texas by the state Title I Committee of Practitioners. (American Recovery and Reinvestment Act (ARRA) of 2009, Title VIII).

R 361 SHARED SERVICES ARRANGEMENTS - TITLE II, PART D, SUBPART 1 – ENHANCING EDUCATION THROUGH TECHNOLOGY – ARRA (STIMULUS) (EFFECTIVE FISCAL YR 2008-09)

This fund classification is to be used by the fiscal agent of a shared services arrangement to account, on a project basis, for funds granted for the implementation and support of a comprehensive system that effectively uses technology in elementary and secondary schools to improve student academic achievement (P.L. 107-110, Title II, Part D, Subpart 1). (84.386) (U.S. Department of Education) (American Recovery and Reinvestment Act (ARRA) of 2009, Title VIII).

\mathcal{R} 364 SHARED SERVICES ARRANGEMENTS - IDEA – PART B, FORMULA – ARRA (STIMULUS) (EFFECTIVE FISCAL YR 2008-09)

This fund classification is to be used by the fiscal agent of a share services arrangement to account, on a project basis, for funds granted to operate educational programs for children with disabilities. This fund classification includes capacity building and improvement (sliver) subgrants. (84.391) (U.S. Department of Education) (American Recovery and Reinvestment Act (ARRA) of 2009, Title VIII).

\mathcal{R} 365 SHARED SERVICES ARRANGEMENTS - IDEA - PART B, PRESCHOOL - ARRA (STIMULUS) (EFFECTIVE FISCAL YR 2008-09)

This fund classification is to be used by the fiscal agent of a share services arrangement to account, on a project basis, for funds granted for preschool children with disabilities. This grant is funded by P.L. 105-17. (84.392) (U.S. Department of Education) (American Recovery and Reinvestment Act (ARRA) of 2009, Title VIII).

${\cal R}$ 366 SHARED SERVICES ARRANGEMENTS - ARRA OF 2009, TITLE XIV, STATE FISCAL STABLIZATION FUND EFFECTIVE FISCAL YR 2008-09)

This fund classification is to be used by the fiscal agent of a shared services arrangement to account, on a project

basis, for funds granted to improve basic programs authorized by the Elementary and Secondary Education Act of 1965, as amended by the No Child Left Behind Act of 2001; the Individuals with Disabilities Education Act (IDEA); the Adult and Family Literacy Act; the Carl D. Perkins and Technical Education Act of 2006, or for the modernization, renovation, or repair of public school facilities, including modernization, renovation, and repairs that are consistent with a recognized green building rating system. (84.394) This grant is funded by the American Recovery and Reinvestment Act (ARRA) of 2009, Title XIV.

R 367 SHARED SERVICES ARRANGEMENTS - ESEA TITLE X, PART C - EDUCATION FOR THE HOMELESS CHILDREN AND YOUTH - ARRA (STIMULUS) (EFFECTIVE FISCAL YR 2008-09)

This fund classification is to be used by the fiscal agent of a shared services arrangement to account, on a project basis, for funds granted for a variety of staff development and supplemental services, including in-service training, counseling, psychological services and tutoring. This grant is funded by P.L. 107-110, McKinney-Vento Homeless Education Assistance Improvement of 2001 as amended by NCLB Act of 2001, Title X, Part C. (84.387) (U.S.

Department of Education) (American Recovery and Reinvestment Act (ARRA) of 2009, Title VIII).

368-378 FEDERALLY FUNDED SHARED SERVICES ARRANGEMENTS - LOCALLY DEFINED (CONVERT TO FUND 379 FOR PEIMS)

These fund classifications are used, at the option of the fiscal agent of a shared services arrangement to account, on a project basis, for federally funded shared services arrangements not specifically defined elsewhere. For PEIMS reporting, these accounts are converted to Fund 379.

R 379 FEDERALLY FUNDED SHARED SERVICES ARRANGEMENTS

This fund classification is to be used to account for federally funded shared services arrangements not listed elsewhere. Any locally defined codes that are used at the local option are to be converted to Fund 379 for PEIMS reporting.

SPECIAL REVENUE FUNDS - STATE FUNDED

This group of funds is used to account for state funded special revenue funds.

State programs that are used by school districts and education service centers not acting as a fiscal agent for a shared services arrangement are designated by Fund Codes 381 through 429. This includes any funds sent by the fiscal agent to the member school district for use by that school district.

R 381 ADULT BASIC EDUCATION (ABE) - STATE

This fund classification is to be used to account, on a project basis, for funds granted to provide or support programs for adult education and literacy services to adults 16 and above, who do not have a high school diploma and are out of school. Funds can be used for same purposes as federal adult education funds.

${\cal R}$ 382 TEMPORARY ASSISTANCE FOR NEEDY FAMILIES (TANF) - STATE §29.252

This fund classification is to be used to account, on a project basis, for funds granted to provide education services to undereducated adult recipients of cash assistance under Temporary Assistance for Needy Families (TANF). Recipients of benefits are required to participate in adult basic education or job training programs as a condition of eligibility. Educational services include basic educational skills (reading, writing, speaking and mathematics), English as Second Language instruction and secondary level competencies for acquisition of a high school diploma or its equivalent. Funded under TEC §29.252.

R 383 PROFESSIONAL STAFF DEVELOPMENT

This fund classification is to be used to account, on a project basis, for funds used to provide preservice and staff development training in technology and innovative teaching practices for teachers and administrators. Public schools and ESCs may serve as fiscal agents for the establishment of a center for professional development (funded under TEC 21.047) under the direction of an institution of higher education or may receive funds directly to provide training and staff development in technology and innovative teaching practices.

R 384 TEXAS AFTER SCHOOL INITIATIVE

This fund classification is to be used to account, on a project basis, for funds granted to implement quality after- school programs serving students of middle school age.

R 385 STATE SUPPLEMENTAL VISUALLY IMPAIRED (SSVI)

This fund classification is to be used to account for State Supplemental Visually Impaired funds. This fund is to be used by single school districts, on a project basis, to account for any of these funds received from the ESC or district fiscal agent of a shared services arrangement.

${\cal R}$ 386 REGIONAL DAY SCHOOL FOR THE DEAF

This fund classification is to be used to account, on a project basis, for funds allocated for staff and activities of the Regional Day School Program for the Deaf (RDSPD). These funds are not to be used to pay salaries of teachers with a teaching assignment other than deaf students in the RDSPD. State deaf funds should not be used to pay the salary of teachers of American Sign Language as a foreign language at the junior high or high school level, as this is a course for regular education credit.

R 387 QUALITY WORK FORCE PLANNING - STATE

This fund classification is to be used to account, on a project basis, for funds for the benefit of a quality work force planning committee.

R 417 EDUCATIONAL TECHNOLOGY (ED TECH) PILOT

This fund classification is to be used to account, on a project basis, for funds granted to design, implement and administer pilot programs that explore the impact of delivering curriculum content via various technologies. TEC 32.035

${\cal R}$ 418 ACTIVE EMPLOYEE HEALTH INSURANCE COVERAGE OR SUPPLEMENTAL COMPENSATION (DELETED AUG. 31, 2007)

This fund classification must be used to account for revenues that are legally restricted to the TRS supplemental compensation under Article 3.50-8, Insurance Code, and the expenditure of the TRS supplemental compensation. The payment of the TRS supplemental compensation amount to an eligible employee is not reported by the district to the TRS in the covered aggregate annual compensation amount for the employee that is being reported for retirement benefit contribution purposes. If at the end of the fiscal year, funds received are less than the TRS supplemental compensation amount expended, then an entry will be recorded to "due from state." If at the end of the fiscal year, funds received are more than the TRS supplemental compensation amount expended, then an entry will be recorded to "due to state." The fund balance of this fund is zero at the end of the district's fiscal year.

The district is responsible for employer-paid payroll taxes that are attributed to the TRS supplemental compensation amount, including Medicare, Unemployment Compensation, and Workers Compensation, and in some instances, Social Security (in accordance with the district's agreement with the federal government to participate as an entity in the Social Security program for all or certain classes of eligible employees). All employer-paid payroll taxes expended from this fund must be reimbursed from other funds, including the General Fund, other Special Revenue Funds (within the designated purpose projects' budgetary authority and if payroll-related costs are included in allowable cost provisions) and other funds, as applicable. See Appendix 7 for accounting entries for reimbursing fund code 418 under interfund transactions. As a second option for situations wherein accounting systems do not efficiently facilitate a direct charge to other funds for the employer-paid payroll taxes attributed to the TRS supplemental compensation, the district is to record an Operating Transfer Out (object code 8911) in the General Fund (or other appropriate fund) and record an Operating Transfer In (object code 7915) under fund code 418 for the full amount of employer-paid payroll taxes recorded as an expenditure in fund code 418

${\cal R}$ 419 HEAD START - READY TO READ / EARLY CHILDHOOD SCHOOL READINESS

This fund classification is to be used to account, on a project basis, for funds granted to preschool programs to provide scientific, research-based, pre-reading instruction for three-and four-year old children.

420 RESERVED FOR FUTURE STATE DEFINITION

This classification is reserved for future state designation and is not to be used by the school district.

421 DELETED 2018-19 MASTER READING TEACHER

This fund classification is to be used to account, on a project basis, for stipends to school districts with Master Reading teachers who are certified according to the provisions in TEC 21.0481.

R 422 MATCHING FUNDS FOR LIBRARY PURCHASES

This fund classification is to be used to account, on a project basis, for matching funds received by the district for expenditures for books and other school library materials that are catalogued and circulated from a central source in each school building. The Texas Education Agency provides a 30% match for each dollar expended, not to exceed one dollar expended per student enrolled, in each year of the biennium, to be used for the purchase of library books and other library materials.

\mathcal{R} 423 LIMITED ENGLISH PROFICIENT (LEP) STUDENT SUCCESS INITIATIVE (EFF. FISCAL YR 2008-09)

This fund classification is to be used to account, on a project basis, for funds granted to schools to provide intensive programs of instruction for limited English-proficient (LEP) students and teacher training resources specific to instruction of LEP students. [TEC 39.024(d) and (e)]

R 424 SCHOOL LEADERSHIP PILOT PROGRAM (EFF. FISCAL YR 2008-09)

This fund classification is to be used to account, on a project basis, for funds granted to develop and implement a school leadership pilot program for principals. [TEC 11.203]

R 425 TEACHER INDUCTION AND MENTORING PROGRAM (EFF. FISCAL YR 2008-09)

This fund classification is to be used to account, on a project basis, for funds granted to schools that assign mentor teachers to classroom teachers who have less than two years of teaching experience. [TEC 21.458]

\mathcal{R} 426 TEXAS EDUCATOR EXCELLENCE AWARD GRANT PROGRAM (EFF. FISCAL YR 2008-09)

This fund classification is to be used to account, on a project basis, for funds granted to schools which have an approved campus incentive plan to award teachers and other school staff for improving student achievement.

[TEC Subchapter N, Awards for Student Achievement]

427 STATE FUNDED SPECIAL REVENUE FUNDS - LOCALLY DEFINED

This fund classification is to be used to account, on a project basis, for funds that are received from the state that are not listed elsewhere. For PEIMS reporting, this fund converts to Fund 429.

${\cal R}$ 428 HIGH SCHOOL ALLOTMENT (EFFECTIVE FISCAL YEAR 2007/08 FOR ACTUAL; 2006/07 FOR BUDGET)

This fund classification is to be used to account for the \$275 per high school student to prepare students to go on to

higher education, encourage students to take advanced academic course work, increase the rigor of academic course work, align secondary and postsecondary curriculum and support promising high school completion and success initiatives in grades 6 through 12. If the district meets certain college readiness and completion rate standards, there are less restrictions on how the funds are spent – see TEC 39.234.

This amount is not paid separately, but is combined with other Foundation School Program funds. The breakdown of the amount is provided on the Summary of Finance for journal entry purposes.

See the <u>High School Allotment</u> section of the HB1 implementation page for general information and a link to TAC 61 for rules on high school allotment.

This fund may be used through fiscal year 2009-10 to record any remaining fund balance at the end of fiscal year 2008-09; however, after that point it should be coded to fund 199 and program intent code 31 to align with the movement to Tier I funding beginning with fiscal year 2009-10.

${\cal R}$ 429 STATE FUNDED SPECIAL REVENUE FUNDS

State funded special revenue funds not listed above are to be accounted for in this fund. Any locally defined codes that are used at the local option are to be converted to fund 429 for PEIMS reporting.

SPECIAL REVENUE - STATE/LOCALLY FUNDED SHARED SERVICES ARRANGEMENTS

This group of funds is used to account for the fiscal agent portion of a shared services arrangement that is state/locally funded.

The special revenue funds listed below (Fund Codes 431 through 459) are used to account for state/local funds held by a fiscal agent school district or regional education service center that either (1) provides and pays for all services to member districts; (2) provides and pays for some services to member districts and sends a portion of the grant to each member district to expend; (3) receives funds from member districts to expend on shared personnel, etc.; or, (4) sends all of the grant to member districts to expend.

Amounts sent by the fiscal agent to shared services arrangement member school districts are reported by those school districts as revenues and expenditures of the Special Revenue Fund in the appropriate fund (Fund Codes 381 through 429). Federally funded shared services arrangements are accounted for in the same manner as grants in the Special Revenue Fund. At the end of each fiscal year, the fiscal agent is responsible for submitting financial data, by member district, through the Public Education Information Management System (PEIMS) in a special record for shared services arrangements.

${\cal R}$ 431 ADULT EDUCATION - STATE/EDUCATIONAL TECHNOLOGY (ED TECH) PILOT - SHARED SERVICES ARRANGEMENTS

This fund classification is to be used by the fiscal agent of a shared services arrangement to account, on a project basis, for funds granted to provide or support programs for adult education and literacy services to adults age 16 and above who do not have a high school diploma and are out of school. Funds can be used for same purposes as federal adult education funds.

${\cal R}$ 432 TEMPORARY ASSISTANCE FOR NEEDY FAMILIES (TANF) - STATE, TEC §29.252 - SHARED SERVICES ARRANGEMENTS

This fund classification is to be used by the fiscal agent of a shared services arrangement to account, on a project basis, for funds granted to provide education services to undereducated adult recipients of cash assistance under Temporary Assistance for Needy Families (TANF). Recipients of benefits are required to participate in adult basic education or job training programs as a condition of eligibility. Educational services include basic educational skills (reading, writing, speaking and mathematics), English as a Second Language instruction and secondary level competencies for acquisition of a high school diploma or its equivalent. Funded under TEC §29.252.

R 433 PROFESSIONAL STAFF DEVELOPMENT - SHARED SERVICES ARRANGEMENTS

This fund classification is to be used by the fiscal agent of a shared services arrangement to account, on a project basis, for funds used to provide pre-service and staff development training in technology and innovative teaching practices for teachers and administrators. Public schools and ESCs may serve as fiscal agents for the establishment of a center for

professional development (funded under TEC 21.047) under the direction of an institution of higher education or may receive funds directly to provide training and staff development in technology and innovative teaching practices.

${\cal R}$ 434 STATE SUPPLEMENTAL VISUALLY IMPAIRED (SSVI) - SHARED SERVICES ARRANGEMENTS

This fund classification is to be used by the fiscal agent of a shared services arrangement to account, on a project basis, for State Supplemental Visually Impaired (SSVI) funds.

${\mathcal R}$ 435 REGIONAL DAY SCHOOL FOR THE DEAF - SHARED SERVICES ARRANGEMENTS

This fund classification is to be used by the fiscal agent of a shared services arrangement to account, on a project basis for funds allocated for staff and activities of the Regional Day School Program for the Deaf (RDSPD). These funds are not to be used to pay salaries of teachers with a teaching assignment other than deaf students in the RDSPD. State deaf funds should not be used to pay the salary of teachers of American Sign Language as a foreign language at the junior high or high school level, as this is a course for regular education credit.

${\cal R}$ 436 QUALITY WORK FORCE PLANNING- STATE - SHARED SERVICES ARRANGEMENTS

This fund classification is to be used by the fiscal agent of a shared services arrangement to account, on a project basis, for funds for the benefit of a quality work force planning committee.

R 437 SPECIAL EDUCATION - SHARED SERVICES ARRANGEMENTS

This fund classification is to be used by the fiscal agent of a shared services arrangement to account, on a project basis, for funds for special education, other than regional day school for the deaf and State Supplemental Visually Impaired (SSVI).

R 438 PUBLIC SCHOOL CHILD CARE SERVICES - SHARED SERVICES ARRANGEMENTS

This fund classification is to be used by the fiscal agent of a shared services arrangement to account, on a project basis for funds awarded to school districts for child care service for school-age children. (TEC 33,902)

${\cal R}$ 439 TEXAS READING INITIATIVE/TEXAS READING, MATH AND SCIENCE INITIATIVE – SHARED SERVICES ARRANGEMENTS

This fund classification is to be used by the fiscal agent of a shared services arrangement to account, on a project basis, for funds awarded to school districts for the implementation of scientific research-based programs, including the purchase of instructional or diagnostic reading materials, instructional staff, and professional staff development of educators.

R 440 TELECOMMUNICATION INFRASTRUCTURE FUND - SHARED SERVICES ARRANGEMENTS

This fund classification is to be used by the fiscal agent of a shared services arrangement to account, on a project basis, for funds awarded by the Telecommunication Infrastructure Board.

${\cal R}$ 441 HEAD START-READY TO READ/EARLY CHILDHOOD SCHOOL READINESS - SHARED SERVICES ARRANGEMENTS

This fund classification is to be used by the fiscal agent of a shared services arrangement to account, on a project basis, for funds granted to preschool programs to provide scientific, research-based, pre-reading instruction for three-and four-year old children.

R 442 LIMITED ENGLISH PROFICIENT (LEP) STUDENT SUCCESS INITIATIVE - SHARED SERVICES

This fund classification is to be used by the fiscal agent of a shared services arrangement to account, on a project basis, for funds granted to schools to provide intensive programs of instruction for limited English-proficient (LEP) students and teacher training resources specific to instruction of LEP students. [TEC 39.024(d) and (e)]

443-445 RESERVED FOR FUTURE STATE DEFINITION

These fund classifications are reserved for future state designation and are not to be used by the school district.

446 SSA- McLENNAN CO CHALLENGE ACADEMY – LOCALLY DEFINED

Any locally defined codes that are used at the local option are to be converted to fund 459 for PEIMS reporting.

447 SSA – TBD - LOCALLY DEFINED

Any locally defined codes that are used at the local option are to be converted to fund 459 for PEIMS reporting

448-457 STATE/LOCAL FUNDED SHARED SERVICES ARRANGEMENTS - LOCALLY DEFINED

These fund classifications are used, at the option of the school district, for state/local funded shared services arrangements not specifically defined elsewhere. For PEIMS reporting, these funds are to be converted to Fund 459.

458 SSA -LOCAL DAY SCHOOL - Locally Defined

Any locally defined codes that are used at the local option are to be converted to fund 459 for PEIMS reporting

R 459 STATE/LOCAL FUNDED EDUCATIONAL PROGRAMS (INCLUDES LOCAL/STATE SUPPLEMENT TO FEDERAL) - SHARED SERVICES ARRANGEMENTS

State/local funded shared services arrangements not listed above are to be shown in this fund. Any locally defined codes that are used at the local option are to be converted to fund 459 for PEIMS reporting.

SPECIAL REVENUE FUNDS - LOCAL PROGRAMS

This group of funds is used to account for special revenue funds from local sources.

Fund Codes 461 through 499 are to be used to account for local programs such as campus activity funds or grants from local businesses or organizations that require that the funds be expended for a specific purpose.

${\cal R}$ 461 CAMPUS ACTIVITY FUNDS (SEE FUND 865 FOR STUDENT ACTIVITY FUNDS)

This fund classification is to be used to account for transactions related to a principal's activity fund if the monies generated are not subject to recall by the school district's board of trustees into the General Fund. Gross revenues

from sales are recorded in revenue object code 5755. The cost of goods sold is recorded in Function 36, using the appropriate expenditure object code.

462-469 RESERVED FOR FUTURE STATE DEFINITION

These fund classifications are reserved for future state designation and are not to be used by the school district.

470-471 RESERVED FOR FUTURE STATE DEFINITION - PERMANENT FUNDS

These fund classifications are reserved for future state designation and are not to be used by the school district.

472-478 PERMANENT FUNDS - LOCALLY DEFINED

These fund classifications are used, at the option of the school district to classify permanent funds not defined elsewhere. For PEIMS reporting, these funds convert to Fund 479.

R479 PERMANENT FUND

This fund classification is to be used to account for transactions related to resources that are legally restricted to the extent that only earnings, and not principal, may be used for purposes that support the reporting organization's programs (Permanent funds do not include private-purpose trust funds). This fund code (accounted for on a modified-accrual basis) is effective September 1, 2001, for certain transactions that were accounted for as nonexpendable trust funds on a full-accrual basis prior to implementation of GASB Statement 34 reporting standards, such as a legal trust benefiting the acquisition of library books from interest proceeds of an investment fund.

480 MEADOWS FOUNDATION GRANTS - LOCALLY DEFINED

These fund classifications are used, at the option of the school district to classify Meadows Foundation Grants to specific campuses not defined elsewhere. For PEIMS reporting, these funds convert to Fund 499.

481 TAX INCREMENT REINV ZONE GRANTS - LOCALLY DEFINED

These fund classifications are used, at the option of the school district to classify Tax Increment Reinv Zone Grants to specific campuses not defined elsewhere. For PEIMS reporting, these funds convert to Fund 499.

482 SUPERINTENDENT GIFT - LOCALLY DEFINED

These fund classifications are used, at the option of the school district to classify Superintendent Gift. For PEIMS reporting, these funds convert to Fund 499.

483 LAURA BUSH FOUNDATION GRANTS - LOCALLY DEFINED

These fund classifications are used, at the option of the school district to classify Laura Bush Foundation Grants to specific campuses not defined elsewhere. For PEIMS reporting, these funds convert to Fund 499.

484 LOCALLY FUNDED SPECIAL REVENUE FUNDS - LOCALLY DEFINED (Not currently used)

These fund classifications are used, at the option of the school district to classify locally funded special revenue funds such as grants by corporations to specific campuses not defined elsewhere. For PEIMS reporting, these funds convert to Fund 499

485 RAPOPORT FOUNDATION GRANTS - LOCALLY DEFINED

These fund classifications are used, at the option of the school district to classify Rapoport Foundation Grants to specific campuses not defined elsewhere. For PEIMS reporting, these funds convert to Fund 499.

486 LOCALLY FUNDED SPECIAL REVENUE FUNDS - LOCALLY DEFINED (Not currently used)

These fund classifications are used, at the option of the school district to classify locally funded special revenue funds such as grants by corporations to specific campuses not defined elsewhere. For PEIMS reporting, these funds convert to Fund 499

487 WISD EDUCATION FOUNDATION GRANTS - LOCALLY DEFINED

These fund classifications are used, at the option of the school district to classify WISD Education Foundation Grants to specific campuses not defined elsewhere. For PEIMS reporting, these funds convert to Fund 499.

488 ADOPT-A-SCHOOL PROGRAM GRANTS - LOCALLY DEFINED

These fund classifications are used, at the option of the school district to classify Adopt-a-School Program Grants to specific campuses not defined elsewhere. For PEIMS reporting, these funds convert to Fund 499.

489-491 LOCALLY FUNDED SPECIAL REVENUE FUNDS - LOCALLY DEFINED (Not currently used)

These fund classifications are used, at the option of the school district to classify locally funded special revenue funds such as grants by corporations to specific campuses not defined elsewhere. For PEIMS reporting, these funds convert to Fund 499

492 BAYLOR PROFESSIONAL DEVELOPMENT SCHOOL GRANTS - LOCALLY DEFINED

These fund classifications are used, at the option of the school district to classify Baylor Professional Development School Grants to specific campuses not defined elsewhere. For PEIMS reporting, these funds convert to Fund 499.

493 PROJECT LINK - LOCALLY DEFINED

These fund classifications are used, at the option of the school district to classify Project Link to specific campuses not defined elsewhere. For PEIMS reporting, these funds convert to Fund 499.

494 MISCELLANEOUS GIFT GRANTS - LOCALLY DEFINED

These fund classifications are used, at the option of the school district to classify Miscellaneous Gift Grants to specific campuses not defined elsewhere. For PEIMS reporting, these funds convert to Fund 499.

495 LOCALLY FUNDED SPECIAL REVENUE FUNDS - LOCALLY DEFINED (Not currently used)

These fund classifications are used, at the option of the school district to classify locally funded special revenue funds such as grants by corporations to specific campuses not defined elsewhere. For PEIMS reporting, these funds convert to Fund 499

496 LOCALLY SPECIAL REVENUE FUNDS II

These fund classifications are used, at the option of the school district to classify locally funded special revenue funds such as grants by corporations to specific campuses not defined elsewhere. For PEIMS reporting, these funds convert to Fund 499.

497 LOCALLY SPECIAL REVENUE FUNDS III

These fund classifications are used, at the option of the school district to classify locally funded special revenue funds for Greater Waco Advanced Manufacturing Academy and Greater Waco Advanced Health Care Academy. For PEIMS reporting, these funds convert to Fund 499.

498 MISCELLANEOUS GIFT GRANTS

These fund classifications are used, at the option of the school district to classify locally funded miscellaneous gift grants such as grants by corporations to specific campuses not defined elsewhere. For PEIMS reporting, these funds convert to Fund 499.

R 499 LOCALLY FUNDED SPECIAL REVENUE FUNDS

Locally funded special revenue funds not listed above are to be accounted for in this fund (effective September 1, 2001, this fund classification is also to be used for transactions that were accounted for as expendable trust funds prior to implementation of GASB Statement 34 reporting standards). Any locally defined codes that are used at the local option are to be converted to Fund 499 for PEIMS reporting.

DEBT SERVICE FUNDS

A debt service fund is a governmental fund, with budgetary control, that must be used to account for general long-term debt principal and interest for debt issues and other long-term debts for which a tax has been dedicated. A separate bank account must be kept for this fund. Principal and interest payments for operating indebtedness including warrants, notes, and short-term lease-purchase agreements, are to be made from the fund for which the debt was incurred. This fund utilizes the modified accrual basis of accounting.

501-510 RESERVED FOR FUTURE STATE DEFINITION

These fund classifications are reserved for future state designation and are not to be used by the school district.

511-598 DEBT SERVICE FUNDS - LOCALLY DEFINED

These fund classifications are used, at the option of the school district, to account for specific debt services. For PEIMS reporting, these accounts are converted to Fund 599.

R 599 DEBT SERVICE FUNDS

This fund classification is used to combine all debt service funds for reporting. School districts are encouraged to use locally defined debt service funds (Fund Codes 511-598) to provide separate accountability for each type or issue of debt and convert these accounts to Fund 599 for PEIMS reporting. This fund classification is also used to record transactions involving the FSP instructional facilities allotment for bonded indebtedness (voter approved debt) related purposes (Fund Code 199, General Fund, is used to record transactions involving the instructional facilities allotment for lease-purchase related purposes).

CAPITAL PROJECTS FUNDS

A capital projects fund is a governmental fund that must be used to account, on a project basis, for projects financed by the proceeds from bond issues, or for capital projects otherwise mandated to be accounted for in this fund. The capital projects fund utilizes the modified accrual basis of accounting.

601-615 RESERVED FOR FUTURE STATE DEFINITION

These fund classifications are reserved for future state designation and are not to be used by the school district.

616-698 CAPITAL PROJECTS FUNDS - LOCALLY DEFINED

These fund classifications are used, at the option of the school district, to classify capital projects on a project-by- project basis. For PEIMS reporting, these accounts are converted to Fund 699.

R 699 CAPITAL PROJECTS FUNDS

This fund classification is used to combine all capital projects funds for reporting. It is recommended that each capital project be recorded in a locally defined fund (Fund Codes 616 through 698) and converted to Fund 699 for PEIMS reporting.

PROPRIETARY FUNDS

These types of funds are used to account for a school district's on-going organizations and activities where net income and capital maintenance are measured. All related assets, liabilities, equities, revenues, expenses, non-operating revenues and expenses, and transfers are accounted for through the fund affected. Generally accepted accounting principles that apply to similar businesses in the private sector are applicable to proprietary type funds, as net income and financial position are to be determined. These funds utilize the accrual basis of accounting.

There are two proprietary fund types, enterprise funds and internal service funds. A budget is not required to be approved by the school district's Board of Trustees for proprietary fund types except for a child nutrition program accounted for under Fund 701. Fund 701 is the only proprietary fund type to be reported to the state through PEIMS.

ENTERPRISE FUNDS

An enterprise fund is a proprietary fund type accounted for on the accrual basis and not required to be budgeted. The exception is for child nutrition operations accounted for in an enterprise fund in accordance with generally accepted accounting principles for which a budget is to be submitted to the state through PEIMS. Generally accepted accounting principles of the private sector are applicable, as financial position, results of operations and cash flows are to be determined.

Expenses of an enterprise operation, including depreciation, are generally intended to be financed or recovered primarily through user charges rather than from government grants or subsidies. An example of an operation to be accounted for in the Enterprise Fund is a school district-owned concession stand that serves the general public at school sponsored events, and the primary intent of operations is to realize a profit as a result of sales. Fund Codes 701-749 are used to account for enterprise funds.

${\cal R}$ 701 ENTERPRISE FUND - NATIONAL SCHOOL BREAKFAST AND LUNCH PROGRAM (REPORT BUDGET AND ACTUAL EXPENDITURES THROUGH PEIMS)

This fund classification is to be used to account for budgeted food service operations. This fund is used when a school district intends for the food service operations to be financed from the NSLP program and user charges, rather than from general fund subsidies. Summer feeding programs funded by the Department of Human Services (DHS) are Special Revenue funds and should be accounted for in Fund 242. (10.553, breakfast; 10.555, lunch)

702-710 RESERVED FOR FUTURE STATE DEFINITION

These fund classifications are reserved for future state designation and are not to be used by the school district.

711-748 ENTERPRISE FUNDS - LOCALLY DEFINED

These fund classifications are used, at the option of the school district, to account for enterprise funds not defined elsewhere. (Not Reported to PEIMS—Convert to 749 for PEIMS Payroll Reporting Only)

R 749 ENTERPRISE FUNDS (ONLY REPORTED TO PAYROLL RECORD IN PEIMS)

This fund classification is used to classify enterprise funds not defined elsewhere.

INTERNAL SERVICE FUNDS

Internal service funds are a proprietary fund accounted for on the accrual basis. No budget is required for internal service funds. These funds are not required to be reported in data submitted through PEIMS to TEA except the payroll data. Internal service funds apply the same generally accepted accounting principles as the Enterprise Fund.

This fund type may be used to account for the financing of goods or services provided by one organizational unit of the school district to other organizational units of the school district, or to other local education agencies or governmental units, on a cost reimbursement basis. An example of an internal service fund is a school district-operated print shop.

School districts may, at their option, utilize local detail codes to further account for internal services. According to Governmental Accounting Standards Board Statement No. 10, public entity risk pools are required to be accounted for in the Internal Service Fund. A public entity risk pool is a shared services arrangement group of governmental entities joined together to finance an exposure, liability, or risk, such as employee health care, general liability, unemployment compensation and workers' compensation. Fund Codes 751 through 799 are used to account for internal service funds.

R 751 TRANSPORTATION (NOT REPORTED TO PEIMS)

This fund classification is used to account for transactions related to transportation services provided to other organizational units of the school district or to other school districts or governmental units on a cost-reimbursement basis. (This fund is used at the option of the school district to facilitate allocation of these costs to other accounts.)

R 752 PRINT SHOP (NOT REPORTED TO PEIMS)

This fund classification is used to account for transactions related to print shop services provided to other organizational units of the school district or to other school districts or governmental units on a cost-reimbursement basis. (This fund is used at the option of the school district to facilitate allocation of these costs to other accounts.)

R 753 INSURANCE (NOT REPORTED TO PEIMS)

This fund classification is used to account for transactions related to self-insurance activities of the school district. (This fund is used at the option of the school district to facilitate allocation of these costs to other accounts.) School districts are to use distinct locally-defined numbers where necessary to maintain separate accountability for each self- insurance program.

R754 COMPUTER OPERATIONS (NOT REPORTED TO PEIMS)

This fund classification is used to account for transactions related to computer services provided to other organizational units of the school district or to other school districts or governmental units on a cost-reimbursement basis. (This fund is used at the option of the school district to facilitate allocation of these costs to other accounts.)

R755 PUBLIC ENTITY RISK POOL (NOT REPORTED TO PEIMS)

This fund classification is used to account for transactions related to a public entity risk pool. Public entity risk pools are required to be accounted for in the Internal Service Fund. A public entity risk pool is a shared services arrangement group of governmental entities joined together to finance an exposure, liability, or risk, such as employee health care, general liability, unemployment compensation and workers' compensation. If a school district is fiscal agent for more than one type of risk pool, locally defined funds may be used to provide appropriate accounting.

756-769 RESERVED FOR FUTURE STATE DEFINITION

These fund classifications are reserved for future state designation and are not to be used by the school district.

770-798 INTERNAL SERVICE FUNDS - LOCALLY DEFINED (NOT REPORTED TO PEIMS)

These fund classifications are used, at the option of the school district, to classify internal service funds not defined elsewhere.

799 INTERNAL SERVICE FUNDS (NOT REPORTED TO PEIMS)

This fund is used to account for internal funds not specified elsewhere.

FIDUCIARY FUND TYPES AND SIMILAR COMPONENT UNITS

This group of funds is used to account for assets held by a school district in a trustee capacity, or as an agent for individuals, private organizations, and other governmental units. This fund type consists of pension trust funds, investment trust funds, private-purpose trust funds, and agency funds. It should be noted that substantially all Texas school districts provide benefits through the Teacher Retirement System of Texas and do not provide benefits through a local pension trust fund.

TRUST FUNDS

These fiduciary funds are accounted for on the economic resources measurement focus and the accrual basis of accounting except for the recognition of certain liabilities of defined benefit pension plans and certain post-employment healthcare plans (refer to GASB 25 and 26 for guidance on recognition of these liabilities). Trust funds are not to be reported through PEIMS. Fund Codes 801 through 829 are used to account for private-purpose trust funds.

810 PRIVATE-PURPOSE TRUST FUNDS - LOCALLY DEFINED (NOT REPORTED TO PEIMS)

These fiduciary funds are accounted for on the economic resources measurement focus and the accrual basis of accounting. Reporting activities focus on net assets and changes in net assets. Resources accounted for in this fund type include scholarship funds that are received by a school that are to be awarded to current and former students

for post-secondary education purposes. Private-purpose trust funds are not reported through PEIMS. Fund Codes 801 through 829 are used to account for private purpose trust funds.

811-815 RESERVED FOR FUTURE STATE DEFINITION

These fund classifications are reserved for future state designation and are not to be used by the school district.

816-828 PRIVATE-PURPOSE TRUST FUNDS - LOCALLY DEFINED (NOT REPORTED TO PEIMS)

These fund classifications are used to account for locally defined private-purpose trust funds

PRIVATE-PURPOSE TRUST FUNDS (NOT REPORTED TO PEIMS)

This fund classification is used to account for private-purpose trust funds not defined elsewhere

INVESTMENT TRUST FUNDS

These fiduciary funds are accounted for on the economic resources measurement focus and the accrual basis of accounting. Reporting activities focus on net assets and changes in net assets. Investment trust funds are not reported through PEIMS. Fund Codes 831 through 849 are used to account for investment trust funds.

831-835 RESERVED FOR FUTURE STATE DEFINITION

These fund classifications are reserved for future state designation and are not to be used by the school district.

836-848 INVESTMENT TRUST FUNDS - LOCALLY DEFINED (NOT REPORTED TO PEIMS)

These fund classifications are used to account for locally defined investment trust funds.

849 INVESTMENT TRUST FUNDS (NOT REPORTED TO PEIMS)

This fund classification is used to account for investment trust funds not defined elsewhere.

PENSIONS AND OTHER EMPLOYEE BENEFIT TRUST FUNDS

These funds are used to account for local pension and other employee benefit funds that are provided by a school district in lieu of or in addition to the Teacher Retirement System of Texas. Reporting activities focus on net assets and changes in net assets. Funds 851 through 859 are used to account for Pension and Other Employee Benefit Trust Funds.

851-858 PENSIONS AND OTHER EMPLOYEE BENEFIT TRUST FUNDS - LOCALLY DEFINED

(NOT REPORTED TO PEIMS)

These fund classifications are to be used for locally defined pension and Other Employee Benefit trust funds.

PENSIONS AND OTHER EMPLOYEE BENEFIT TRUST FUNDS (NOT REPORTED TO PEIMS)

This fund classification is used to account for pension and other employee benefit funds not specified elsewhere.

AGENCY FUNDS

These funds are accounted for on the economic resources measurement focus and the accrual basis of accounting. These funds are held in a custodial capacity by a school district, and they consist of funds that are the property of students or others. Agency funds do not involve measurement of results of operations, and they have no fund equity, because assets are equal to liabilities.

Examples of agency funds include class funds that are the property of the students. Locally raised revenues used for general operating purposes, such as certain principal's activity accounts, are not agency funds, and are to be budgeted and accounted for in the Special Revenue Fund, or in some instances, in the General Fund. Furthermore, deferred compensation funds are to be accounted for in the agency fund if the district serves as trustee of the plan. The agency funds are not to be reported through PEIMS. Fund Codes 861 through 899 are used to account for agency funds.

R 861 AGENCY FUND FOR TAX COLLECTIONS (NOT REPORTED TO PEIMS)

This fund classification is used by a school district to account, on the economic resources measurement focus and the accrual basis, for taxes that are collected on behalf of another taxing unit, including Consolidated Taxing Districts. These funds are held in a custodial capacity by the collecting school district and may not be commingled with funds of the collecting school district.

R 862 AGENCY FUND FOR TEXTBOOK WAIVER REFUNDS (NOT REPORTED TO PEIMS)

This fund classification is used as a clearing account for refunds received from the Texas Education Agency (TEA) due to waivers granted for textbooks.

863 RESERVED FOR STATE DEFINITION

These fund classifications are reserved for future state designation and are not to be used by the school district. This fund code may continue to be used for payroll clearing account activities; however, these activities must be eliminated for reporting purposes.

864 RESERVED FOR STATE DEFINITION

These fund classifications are reserved for future state designation and are not to be used by the school district. This fund code may continue to be used for accounts payable clearing account activities; however, these activities must be eliminated for reporting purposes.

R 865 STUDENT ACTIVITY ACCOUNT (NOT REPORTED TO PEIMS)

This fund classification is used as an agency account for student "club" funds or "class" funds. (See Fund 461 for Campus Activity Funds)

866-875 RESERVED FOR STATE DEFINITION

These fund classifications are reserved for future state designation and are not to be used by the school district.

876-898 LOCALLY DEFINED AGENCY FUNDS (NOT REPORTED TO PEIMS)

These fund classifications are to be used for locally defined agency funds not listed above.

899 AGENCY FUNDS (NOT REPORTED TO PEIMS)

This fund classification is used to account for agency funds not specified elsewhere.

GENERAL CAPITAL ASSETS AND LONG-TERM DEBT

The purpose of these account codes is to record general capital assets and long-term debt involving governmental activities. See special instructions in Module 10 of the Financial Accountability System Resource Guide concerning accounting and reporting requirements involving general capital assets and long-term debt relating to governmental activities, in accordance with GASB Statement No. 34.

R 901 GENERAL CAPITAL ASSETS (NOT REPORTED TO PEIMS)

This code is used to account under an accrual basis of accounting for general capital assets not recorded in the Proprietary Fund Types or fiduciary funds. This account code is for specific pieces of property such as equipment, land and building as well as all associated costs. See special instructions in Module 10 of the Financial Accountability

System Resource Guide concerning accounting and reporting requirements involving general capital assets and long- term debt relating to governmental activities, in accordance with GASB Statement No. 34.

\mathcal{R} 902 LONG-TERM DEBT (NOT REPORTED TO PEIMS)

This code is used to account for debts of a non-current nature under an accrual basis of accounting. Long-term debts of Proprietary Fund types and fiduciary funds are accounted for through those fund types and are not included in this account code. See special instructions in Module 10 of the Financial Accountability System Resource Guide concerning accounting and reporting requirements involving capital assets and long-term debt relating to governmental activities, in accordance with GASB Statement No. 34.

Function Codes

10 INSTRUCTION AND INSTRUCTIONAL - RELATED SERVICES

This function code series is used for expenditures/expenses that:

- Provide direct interaction between staff and students to achieve learning
- Provide staff members with the appropriate resources to achieve the appropriate student learning outcomes through either materials or development

R 11 INSTRUCTION

This function is used for activities that deal directly with the interaction between teachers and students. Teaching may be provided for students in a school classroom, in another location such as a home or hospital, and in other learning situations. It may also be provided through some other approved medium such as television, radio, telephone, telecommunications, multimedia, and correspondence. This function includes expenditures / expenses for direct classroom instruction and other activities that deliver, enhance or direct the delivery of learning situations to students.

Function 11 - Costs to Include:

Salaries and related expenditures/expenses associated with:

- Classroom teachers
- Teacher aides
- Classroom assistants
- Graders
- Staff working in the classroom on a dedicated basis
- · Adult basic education teachers
- Substitute teachers (ALL substitutes effective 2008-09 fiscal year)
- Teachers that deliver instruction by television, satellite, etc.
- TI-IN services provided by education service centers
- Classes taught to students by education service centers
- Special education instructional services, including speech, occupational and physical therapy
- Upkeep and repairs to instructional materials and equipment in the classroom
- · Instruction in health
- Field trips
- Band instruments purchased by the school district or donated by band boosters or other groups
- Instructional computer networks, software, licensing fees, maintenance, supplies, staff and instructional computer lab teacher
- Testing materials for tests developed and administered by teachers
- Salaries for instruction, including that portion of the salary for the regular school day that is for teaching physical education (P.E. equivalent) courses for credit when athletic activities are being practiced or are taking place
- Instructional supplies including but not limited to classroom supplies, grade books, grade book software, report cards, student handbooks and related costs
- · Insurance for driver's education vehicles
- Graduation expenditures/expenses

Function 11 - Costs to Exclude (with Correct Function):

Salaries and related expenditures/ expenses associated with:

- Curriculum development (Function 13)
- Salaries or salary supplements related to department heads (Function 13), curriculum writers (Function 13), program directors (Function 21)
- School leadership costs such as principals, assistant principals and their staffs (Function 23)
- Salaries and expenditures/ expenses (including hardware/ software maintenance) for PC networks that include student and general administrative software, license fees and serve multiple functions (Function 53)
- Network managers for non-instructional computer networks (Function 53)
- Management Information Services (MIS) directors (Function 53)
- Salaries and expenditures/ expenses for webmaster (excluding costs attributable to instructional settings) (Function 53)
- Salaries and expenditures/expenses for technology network, data, or system security (excluding costs attributable to instructional settings) (Function 53)
- Salaries and expenditures/expenses information technology developer, programmer, tester, or systems analyst (excluding costs attributable to instructional settings) (Function 53)
- Supplies and services for upkeep and maintenance of buildings and grounds, including utilities (Function 51)
- Tuition for students attending classes in another school district because the resident school district does not offer certain grade levels (Function 99)
- Purchase of Weighted ADA (WADA) from either the state or other school districts according to Chapter 41 of the Texas Education Code (Function 91)
- Testing materials for standardized tests (Function 31)
- Band Uniforms (Function 36)
- Insurance on band instruments (Function 51)
- Additional costs associated with serving as coaches, athletic directors, band directors, sponsors for UIL

- Pre/post-employment physicals or drug testing for personnel classified in this function
- Purchase of vehicles for instructional purposes, including driver education

Speech, debate, science competition, class sponsors, student organization sponsors. This includes costs associated with additional days employed, reduction of class load, length of day, etc. (Function 36)

\mathcal{R} 12 Instructional Resources and Media Services

This function is used for expenditures/expenses that are directly and exclusively used for resource centers, establishing and maintaining libraries and other major facilities dealing with educational resources and media.

audiovisual center, television studio or related work- study areas Substitute pay for instructional and library staff (ALL substitutes effective 2008-09 fiscal year) Selecting, preparing, cataloging and circulating books and other printed materials Planning the use of the library by students, teachers and other members of the instructional staff Building individuals ability in their use of library books and materials Selecting, preparing, maintaining and making available to members of the instructional staff equipment, films filmstrips, transparencies, tapes, TV programs, software, CD/DVDs and similar materials Planning, programming, writing and presenting educational programs or segments of programs by closed circuit or broadcast television Studio crews that record educational programs or segments of programs by closed circuit or broadcast television, including those for TI-IN Library books, films, video cassettes, CD/DVD disks, and other media that are maintained by a resource center or library Supplies for binding and repairing books or other media contained in the resource center Upkeep and repairs to media, library and resource center materials and equipment Media and Living Science services provided by an education service center Pre/post - employment physicals or drug testing for personnel classified in this function	Function 12 - Costs to Include:	Function 12 - Costs to Exclude (with Correct Function):
education service center • Pre/post - employment physicals or drug testing for personnel classified in this function	Salaries and related expenditures/expenses associated with: Librarians Library aides and assistants Media or resource center personnel who work in an audiovisual center, television studio or related workstudy areas Substitute pay for instructional and library staff (ALL substitutes effective 2008-09 fiscal year) Selecting, preparing, cataloging and circulating books and other printed materials Planning the use of the library by students, teachers and other members of the instructional staff Building individuals ability in their use of library books and materials Selecting, preparing, maintaining and making available to members of the instructional staff equipment, films filmstrips, transparencies, tapes, TV programs, software, CD/DVDs and similar materials Planning, programming, writing and presenting educational programs or segments of programs by closed circuit or broadcast television Studio crews that record educational programs or segments of programs by closed circuit or broadcast television, including those for TI-IN Library books, films, video cassettes, CD/DVD disks, and other media that are maintained by a resource center or library Supplies for binding and repairing books or other media contained in the resource center Upkeep and repairs to media, library and resource	 Function 12 - Costs to Exclude (with Correct Function): Salaries and related expenditures/expenses associated with: Encyclopedias and other reference books in the classroom (Function 11) Supplies and services for upkeep and maintenance for buildings and grounds, including utilities (Function 51) Textbooks (Function 11) Teaching supplies used in the classroom (Function 11) Additional costs associated with serving as coaches, athletic directors, band directors, sponsors for UIL speech, debate, science competition, class sponsors, student organization sponsors. This includes costs associated with additional days employed, reduction of class load, length of day, etc. (Function 36) Staff who conduct in-service training on the use of technology (Function 13) Network manager for instructional networks (Function 53) Technology coordinator for instructional networks
education service center • Pre/post - employment physicals or drug testing for personnel classified in this function	media contained in the resource center Upkeep and repairs to media, library and resource center materials and equipment	
media purposes	 education service center Pre/post - employment physicals or drug testing for personnel classified in this function Purchase of vehicles for instructional resources and 	

${\mathcal R}$ 13 CURRICULUM DEVELOPMENT AND INSTRUCTIONAL STAFF DEVELOPMENT

This function is used for expenditures/expenses that are directly and exclusively used to aid instructional staff in planning, developing and evaluating the process of providing learning experiences for students. Expenditures and expenses include inservice training and other staff development for instructional or instructional-related personnel (Functions 11, 12, and 13) of the school district. This function also includes expenditures and expenses related to research and development activities that investigate, experiment, and/or follow-through with the development of new or modified instructional methods, techniques, procedures, services, etc.

If specific program intent codes are not used, the school district is to use Program Intent Code 99 (Undistributed).

Function 13 - Costs to Include:

Staff that research and develop innovative, new or modified instruction

- Fees for outside consultants conducting inservice training or staff development for instructional and instructional related staff
- Staff who prepare and/or conduct inservice training or staff development for instructional and instructional related staff (includes instructional technology)
- Curriculum coordinator (not responsible for supervising instructional staff)
- Subject area or grade level department heads and related support staff
- Assistant/Deputy Superintendent(s) for Curriculum
- Travel and subsistence for instructional and instructional related staff to attend inservice or staff development meetings
- Tuition and fees paid by the school for instructional staff to attend college for additional hours of credit
- Supplies, materials and equipment for curriculum development or inservice training
- Upkeep and repairs to equipment used for curriculum development or inservice training
- · Paid sabbatical leaves for instructional staff
- Staff development or inservice training provided by an education service center
- Pre/post-employment physicals or drug testing for personnel classified in this function

Function 13 - Costs to Exclude (with Correct Function):

- Salaries of instructional staff when attending inservice training or staff development (Function 11 or 12, as applicable)
- Substitute pay for instructional staff attending staff development or inservice training (Function 11)
- Substitute pay for library staff attending staff development or in-service training (Function 12)
- Assistant/Deputy Superintendent(s) for Instruction (Function 21)
- Instructional supervisors (Function 21)
- Supplies and services for upkeep and maintenance for buildings and grounds, including utilities (Function 51)
- Inservice training or staff development for staff that are not classified in functions 11, 12 or 13 (use appropriate function)
- Additional costs associated with serving as coaches, athletic directors, band directors, sponsors for UIL speech, debate, science competition, class sponsors, student organization sponsors. This includes costs associated with additional days employed, reduction of class load, length of day, etc. (Function 36)

20 INSTRUCTIONAL AND SCHOOL LEADERSHIP

This function code series is used for expenditures that relate to the managing, directing, supervising and leadership of staff who are providing either instructional or instructional-related services. This function code series also includes the general management and leadership of a school campus.

R21 INSTRUCTIONAL LEADERSHIP

This function is used for expenditures/expenses that are directly used for managing, directing, supervising, and providing leadership for staff who provide general and specific instructional services.

Function 21 - Costs to Include:

- Instructional supervisors
- Special population or educational program coordinators or directors (Chapter 1, Special Education, Career and Technical Education, etc.) and related support staff
- Upkeep and repairs to materials and equipment related to instructional leadership
- Assistant/Deputy Superintendent(s) for Instruction
- Pre/post-employment physicals or drug testing for personnel classified in this function
- Purchase of vehicles for instructional leadership purposes

Function 21 - Costs to Exclude (with Correct Function):

- Principals, assistant principals and related staff (Function 23)
- Staff members who perform accounting, personnel, or other administrative functions (Function 41)
- Staff development and inservice training personnel (Function 13)
- Assistant/Deputy Superintendent(s) for Curriculum (Function 13)
- Curriculum coordinator not responsible for supervising instructional staff (Function 13)
- Supplies and services for upkeep and maintenance for buildings and grounds, including utilities (Function 51)
- Additional costs associated with serving as coaches, athletic directors, band directors, sponsors for UIL speech, debate, science competition, class sponsors, student organization sponsors. This includes costs associated with additional days employed, reduction of class load, length of day, etc. (Function 36)

R23SCHOOL LEADERSHIP

This function is used for expenditures/expenses that are used to direct and manage a school campus. They include the activities performed by the principal, assistant principals and other assistants while they:

- Supervise all operations of the campus
- Evaluate staff members of the campus
- Assign duties to staff members maintaining the records of the students on the campus

If specific program intent codes are not used, the school district is to use Program Intent Code 99 (Undistributed).

Function 23 - Costs to Include:

- · Principals, assistant principals and related staff
- Staff to record, compile and report pupil attendance data, such as attendance databases, including enrollment records
- Campus staff that maintain principal's activity or student activity funds
- All expenditures related to teacher appraisal (even if the appraisal is conducted by a teacher peer group)
- Upkeep and repairs to equipment related to school leadership
- Microcomputers that are used exclusively by the school leadership staff, whether networked or stand alone
- Purchase of vehicles for school leadership purposes
- Pre/post-employment physicals or drug testing for personnel classified in this function
- Design of campus improvement plans

Function 23 - Costs to Exclude (with Correct Function):

- Staff who compile superintendent's annual report (Function 41)
- Networked microcomputers, minicomputers, or mainframe computers that are used for multiple functions -- e.g., general administration in conjunction with school leadership (Function 53)
- Supplies and services for upkeep and maintenance for buildings and grounds, including utilities (Function 51)
- Additional costs associated with serving as coaches, athletic directors, band directors, sponsors for UIL speech, debate, science competition, class sponsors, or student organization sponsors. This includes costs associated with additional days employed, reduction of class load, length of day, etc. (Function 36)

30 STUDENT SUPPORT SERVICES

This function code series is used for expenditures/expenses that directly support students.

${\cal R}$ 31GUIDANCE, COUNSELING AND EVALUATION SERVICES

This function is used for expenditures/expenses that are directly and exclusively used for assessing and testing students' abilities, aptitudes and interests; counseling students with respect to career and educational opportunities and helping them establish realistic goals. This function includes costs of psychological services, identification of individual characteristics, testing, educational counseling, student evaluation and occupational counseling.

${\cal R}$ 32 SOCIAL WORK SERVICES

This function is used for expenditures/expenses that are directly and exclusively used for activities such as:

- Investigating and diagnosing student social needs arising out of the home, school or community
- Casework and group work services for the child, parent or both
- Interpreting the social needs of students for other staff members
- Promoting modification of the circumstances surrounding the individual student which are related to his or her social needs. (This includes referrals to and interaction with other governmental agencies.)

Function 32 - Costs to Include:	Function 32 - Costs to Exclude (with Correct Function):
 Truant/attendance officers Personnel transferring migrant student records Social workers Assistant/Deputy Superintendent(s) for Social Services Purchase of vehicles for social work services 	 Staff that record and compile student attendance e.g., attendance databases (Function 23) Staff that record and compile superintendent's report on attendance (Function 41) Supplies and services for upkeep and maintenance for

- Upkeep and repairs to materials and equipment (Function 51) related to social work services coordinator
- Supplies for social work services
- Pre/post-employment physicals or drug testing for personnel classified in this function

- buildings and grounds, including utilities
- Parent education/involvement liaison or coordinator (Function 61)
 - Additional costs associated with serving as coaches, athletic directors, band directors, sponsors for UIL speech, debate, science competition, class sponsors, student organization sponsors. This includes costs associated with additional days employed, reduction of class load, length of day etc. (Function 36)

R33 HEALTH SERVICES

This function is used for expenditures/expenses that are directly and exclusively used for providing physical health services to students. This includes activities that provide students with appropriate medical, dental and nursing services.

If specific program intent codes are not used, the school district is to use Program Intent Code 99 (Undistributed).

Function 33 - Costs to Include:

- School physicians (including ophthalmologists), dentists, optometrists, nurses and nurses' aides that are used to maintain the health of students or provide health services for the well-being of the students.
- Contracted medical services including doctor visits, dental visits, vision services and nurses services
- Staff and student inoculations
- Medical and health supplies for the use of students to assist in health care
- Medicaid administrative expenditures
- Student physical health screening and referral
- Upkeep and repairs to materials and equipment related to health services
- Pre/post-employment physicals or drug testing for personnel classified in this function.
- Industrial nurses
- Purchase of vehicles for health services

Function 33 - Costs to Exclude (with Correct Function):

- Medical and health supplies to be used for athletics (function 36, Program Intent Code 91)
- Instruction in health (Function 11)
- Speech, health, physical and occupational therapy to assist special education students in the learning process (Function 11)
- Supplies and services for upkeep and maintenance for buildings and grounds, including utilities (Function 51)
- Pre/post-employment physicals or drug testing for personnel classified in other functions (charge to appropriate function)
- Medical and health supplies to be used by athletics (Function 36)
- Physical examinations for purposes of athletics (Function 36)

34 STUDENT (PUPIL) TRANSPORTATION

This function is used for expenditures/expenses that are incurred for transporting students to and from school.

Expenditures/expenses for regular bus routes to and from school are to be recorded using Program Intent Code 99 (Undistributed), and Organization Code 999 (Undistributed) or Organization Code 998 (Unallocated, Local Option).

Expenditures/expenses for transportation specifically and exclusively for purposes of transporting students relating to enhanced program intents such as Career and Technical and Services to Students with Disabilities (Special Education), etc., are to be recorded in Function 34 with the appropriate program intent codes.

Function 34 - Costs to Include:

Transportation specifically for students that participate in special programs as defined in program intent codes e.g., Services to Students with Disabilities (Special Education), Career and Technical, etc. Include the appropriate program intent code when applicable

- Transportation Supervisors, directors, bus drivers and bus maintenance personnel
- Fuel, tires, etc. for buses
- Contracted repair of buses
- · Bus driver training and certification
- Fleet insurance for buses
- Bonding expenditures/expenses for bus drivers
- Assistant/Deputy Superintendent(s) for Transportation
- Pre/post-employment physicals or drug testing for personnel classified in this function
- · Initial purchase of school buses

Function 34 - Costs to Exclude (with Correct Function):

- Field trips (Function 11)
- Student organization trips -- e.g., FFA, National Honor Society (Function 36)

Additional costs associated with serving as coaches, athletic directors, band directors, sponsors for UIL speech, debate, science competition, class sponsors, student organization sponsors. This includes costs associated with additional days employed, reduction of class load, length of day, etc. (Function 36)

- Financing costs -- e.g. principal and interest for acquisition of buses (Function 71)
- Principal and interest on school bus loans/capital leases (Function 71)
- Vehicles other than those used for student transportation (charge to appropriate function)

R35 FOOD SERVICES

This function is used for food service operation expenditures/expenses, including the cost of food, labor, and other expenditures/expenses necessary for the preparation, transportation and storage of food to provide to students and staff. Expenditures/expenses are used directly and exclusively for supervision and maintenance of a food service operation.

If specific program intent codes are not used, the school district is to use Program Intent Code 99 (Undistributed).

Function 35 - Costs to Include: Function 35 - Costs to Exclude (with Correct Function): Food service supervisors or directors and related staff Food purchases to instruct students on food preparation (Function 11) Cooks • Supplies and services for upkeep and maintenance for · Snack bar staff buildings and grounds, including utilities (Function 51) Food purchases • Concession stands at athletic events (Function 36) · Non-food purchases such as plates, silverware, · Snacks, food and drinks for resale in an activity fund napkins, etc. essential to providing food services to (Function 36) students Commodities · Purchase of vehicles and other transportation costs for the purpose of transporting food from central locations to satellite locations • Purchase of food service equipment (Contact School Meals Programs at the Texas Department of Agriculture for clarification regarding equipment that is eligible under the food service program) Pre/post-employment physicals or drug testing for personnel classified in this function

R36 EXTRACURRICULAR ACTIVITIES

This function is used for expenditures/expenses for school-sponsored activities outside of the school day. These activities are generally designed to provide students with experiences such as motivation and the enjoyment and improvement of skills in either a competitive or a noncompetitive setting.

Extracurricular activities include athletics and other activities that normally involve competition between schools (and frequently involve offsetting gate receipts or fees such as football, baseball, volleyball, track and tennis). Other kinds of related activities are included (such as drill team, pep squad and cheerleading, University Interscholastic League competition such as one-act plays, speech, debate, band, Future Farmers of America (FFA), National Honor Society, etc.).

If the school district has activity funds, the goods purchased for resale are to be classified in this function, with the gross sale of goods recorded in Revenue Object Code 5755, Results from Enterprising Activities, Activity Funds and/or Clearing Accounts.

If specific program intent codes are not used, the school district is to use Program Intent Code 99 (Undistributed).

Function 36 - Costs to Include:

Athletic salary supplements paid exclusively for coaching, directing or sponsoring extracurricular athletics, drill team, pep squad or cheerleaders (use PIC 91)

- Athletic Directors/assistants and trainers (use PIC 91)
- Expenditures/expenses for insurance to cover student injuries that take place while participating in athletics (use PIC 91)
- Physical examinations for purposes of athletics (use PIC 91)
- Medical and health supplies to be used for athletics (use PIC 91)
- Athletic supplies and equipment, including, uniforms, etc. (use PIC 91)
- Game officials (use PIC 91)
- Travel for coaches, trainers, sponsors, and students including meals and lodging (use PIC 91)
- Travel for band director, sponsors of debate, science competition, etc. and students including meals and lodging for student competition and extracurricular activities (use PIC 99)
- Gatekeepers, timers, scorekeepers at athletic events (use PIC 91)
- Additional costs associated with serving as band directors, sponsors for UIL speech, debate, science competition, etc., class sponsors, student organization sponsors -- e.g., Future Farmers of America, National Honor Society, etc. This includes costs associated with additional days employed, reduction of class load, length of day, etc. (use PIC 99)
- Band uniforms (use PIC 99)
- Items (food, drinks, pencils, pens, paper, etc.) for resale in an activity fund (use PIC 99)
- Pre/post-employment physicals or drug testing for personnel classified in this function
- Purchase of vehicles for cocurricular/extracurricular

Function 36 - Costs to Exclude (with Correct Function):

- Salaries for instruction, including that portion of the salary for the regular school day that is for teaching physical education (P.E. equivalent) course for credit when athletic activities are being practiced or are taking place (Function 11)
- Supplies and services for upkeep and maintenance for buildings and grounds, including utilities (Function 51)
- Property insurance for band uniforms, instruments and other equipment (Function 51)
- Band instruments purchased by the school district or donated by band boosters or other groups (Function 11)
- Security for co-curricular/ extracurricular events (Function 52)
- Property insurance for athletic uniforms and equipment (Function 51)

40 ADMINISTRATIVE SUPPORT SERVICES

A function code series for the overall general administrative support services of the school district.

R41GENERAL ADMINISTRATION

This function is for expenditures/expenses that are for purposes of managing or governing the school district as an overall entity. This function covers multiple activities that are not directly and exclusively used for costs applicable to specific functions. General administration is an indirect cost applicable to other expenditure functions of a school district.

Program Intent Code 99 is to be used for all expenditures for Function 41. The organization codes specified in the 700 organization code group are the only organization codes to be used with Function 41 costs and may not be used in any other function, other than specific costs in Function 53 (Data Processing) that relate to the functions of the business office.

Function 41 - Costs to Include:

• Expenditures/expenses for board of trustees, including travel, training and legal fees

- Salary of chief officer of the school district –e.g., superintendent while performing administrative duties directly related to the superintendency
- Other salaries and expenditures/expenses related to the office of the superintendent
- Salaries and expenditures/expenses related to budgeting, accounting and fiscal affairs, including payroll and internal auditing expenditures/expenses, property accounting (capital assets), inventory and purchasing
- Salaries and expenditures/expenses related to human resources (personnel services)
- Salaries and expenditures/expenses related to tax office services for the school district
- Salaries and expenditures/expenses related to textbook custodian
- Salaries and expenditures/expenses related to support services for aggregating attendance reports to superintendent's report
- Salaries and/or other expenditures associated with legal and risk management issues, including analysis of tax value limitation agreements
- Stand alone or networked computers used primarily by Function 41personnel for administrative purposes
- Salaries and expenditures/expenses associated with planning and research
- Salaries and expenditures/expenses associated with community/public relations
- Vehicles (including acquisition, maintenance and supplies) used for administrative personnel
- Expenditures/expenses for bonding administrative personnel
- Costs associated with records management
- Insurance for administrative automobiles
- Purchase of vehicles for administrative staff
- Liability insurance for board of trustees and administrative personnel

Function 41 - Costs to Exclude (with Correct Function):

- Portion of superintendent's salary associated with other duties such as instruction, campus leadership and support services (charge to appropriate function)
- Incremental costs of tax collection due to purchase of Weighted Average Daily Attendance (WADA) from either the state or other school districts (Function 92)
- Building and property insurance (Function 51)
- Supplies and services for upkeep and maintenance for buildings and grounds, including utilities (Function 51)
- Salaries and expenditures/expenses related to a warehouse operation
- Salaries and expenditures/expenses related to personal computer networks, minicomputers and mainframes that include student and general administrative software and serve multiple functions (Function 53)
- Management Information Services (MIS) directors (Function 53)
- Delinquent tax attorney fees (use liability object code account 2110, Accounts Payable)
- Amounts paid to other governmental entities such as county appraisal districts for costs related to the appraisal of property and the collection of taxes (Function 99)

- Design of district improvement plan
- Pre/post-employment physicals or drug testing for personnel classified in this function
- Fees, associated travel, and other related costs for the appraisal of property and the collection of taxes when no other governmental entities are involved
- Amounts paid to other governmental entities such as county appraisal districts for costs related to the collection of taxes
- Amounts paid for monitors, conservators or management teams required by TEA
- Amounts paid for monitors, conservators or management teams required by TEA

50 SUPPORT SERVICES - Non-Student Based Support Services

This function code series is used for expenditures/expenses that are used for school district support services.

${\cal R}$ 51 FACILITIES MAINTENANCE AND OPERATIONS

This function is used for expenditures/expenses for activities to keep the facilities and grounds open, clean, comfortable and in effective working condition and state of repair, and insured. This function is used to record expenditures/expenses for the maintenance and operation of the physical facilities and grounds. This function also includes expenditures/expenses associated with warehousing and receiving services.

If specific program intent codes are not used, the school district is to use Program Intent Code 99 (Undistributed).

Function 51 - Costs to Include: Function 51 - Costs to Exclude (with Correct Function): • Salaries and other expenditures/expenses for Acquisition or purchase of land and/or buildings custodian services (Function 81) Salaries and other expenditures/expenses for building Remodeling or construction of buildings (Function 81) and appliance maintenance • Major improvement to sites (Function 81) Salaries and other expenditures/expenses for · Initial installation or extension of service systems or other equipment (Function 81) property/casualty insurance • Supervisors, Directors, Assistant/Deputy Superintendents • Security and monitoring expenditures (Function 52) for facilities maintenance and operation Premiums for blanket casualty insurance for physical facilities, including food service operations · Property insurance for band instruments, uniforms and other equipment · Property insurance for athletic uniforms and other athletic equipment · Acquisition of supplies and contracted maintenance for vehicles used for facilities maintenance and operation, including food service operations • Utilities for the entire school district, including food service operations • Salaries and expenditures/expenses related to a warehouse operation • Pre/post-employment physicals or drug testing for personnel classified in this function • Security systems that are part of a smoke detector system • Vehicles purchased for facilities maintenance and operation

R52 SECURITY AND MONITORING SERVICES

This function is used for expenditures/expenses that are for activities to keep student and staff surroundings safe, whether in transit to or from school, on a campus or participating in school-sponsored events at another location.

If specific program intent codes are not used, the school district is to use Program Intent Code 99 (Undistributed).

i specific program intent codes are not used, the school district is to use Program intent code 99 (Ondistributed).	
Function 52 - Costs to Include:	Function 52 - Costs to Exclude (with Correct Function):
 Security guards Hall monitors for security purposes School bus security monitors School crossing guards Campus police Security at school-sponsored events, including co-curricular/extracurricular events Security vehicles for personnel assigned to this functional area Supplies, equipment and contracted services for the safekeeping of students and staff, including metal detectors, drug dogs, surveillance devices, etc. Pre/post-employment physicals or drug testing for personnel classified in this function 	 Security systems that are part of a smoke detector system (Function 51) Truant officers (Function 32) Social workers (Function 32) Parent education/involvement liaison or coordinator (Function 61) School bus aides for special education (Function 11)

R 53 DATA PROCESSING SERVICES

This function is for expenditures/expenses for data processing services, whether in-house or contracted. Examples of Function 53 costs are costs for computer facility management; computer processing; systems development; analysis of workflows, processes and requirements; coding, testing, debugging and documentation; systems integration; design of applications supporting information technology infrastructure; maintenance of programs; maintenance of networks; and those interfacing costs associated with general types of technical assistance to data users. Specific types of applications include student accounting, financial accounting and human resources/personnel. Personal Computers (PC's) that are stand alone are to be charged to the appropriate function. Peripherals including terminals and printers are to be charged to the appropriate function. Costs associated with mainframe, minicomputers, servers and networked or stand-alone microcomputers that provide services to multiple functions are to be recorded here.

For date processing expenditures associated with business office functions such as accounting and payroll, Code 750 is to be used. If specific program intent codes are not used, the school district is to use Program Intent Code 99 (Undistributed). If specific organization codes are not used, the school district is to use Organization Code 999 (Undistributed) or Organization Code 998 (Unallocated, Local Option).

Function 53 - Costs to Include:

- Salaries and expenditures/expenses (including hardware/software maintenance) for PC networks that include student and general administrative software, license fees and serve multiple functions
- Network managers for non-instructional computer networks
- Salaries and expenditures/expenses (including hardware/ software maintenance) for minicomputers that include student and general administrative software and serve multiple functions
- Salaries and expenditures/expenses (including hardware/ software development and maintenance) for mainframe computers that include student and general administrative software and serve multiple functions
- Management Information Services (MIS) directors
- Salaries and expenditures/expenses for webmaster (excluding costs attributable to instructional settings)

Function 53 - Costs to Exclude (with Correct Function):

- Stand alone or networked computers used by a specific functional area (Charge to appropriate function)
- Instructional computer networks, software, licensing fees, maintenance, supplies, staff and instructional computer lab teacher (Function 11)
- Instructional Technology Coordinator (Function 11)
- Webmaster in instructional setting (Function 11)
- Staff who prepare and/or conduct inservice training or staff development for instructional and instructional related staff (includes instructional technology) (Function 13)
- Library system software/license including standalone and networked applications (Function 12)
- Supplies and services for upkeep and maintenance for buildings and grounds, including utilities (Function 51

- Salaries and expenditures/expenses for technology network, data, or system security (excluding costs attributable to instructional settings)
- Salaries and expenditures/expenses information technology developer, programmer, tester, or systems analyst (excluding costs attributable to instructional settings)
- Network manager for instructional networks Pre/post-employment physicals or drug testing for personnel classified in this function

60 ANCILLARY SERVICES

This function code series is used for expenditures/ expenses that are for school district support services supplemental to the operation of the school district.

R61COMMUNITY SERVICES

This function is used for expenditures that are for activities or purposes other than regular public education and adult basic education services. These types of expenditures are used for services or activities relating to the whole community or some segment of the community. This includes providing resources to non-public schools, institutions of higher education, and any proprietary types of services incurred for outside entities in the community.

If specific program intent codes are not used, the school district is to use Program Intent Code 99 (Undistributed).

Function 61 - Costs to Include:	Function 61 - Costs to Exclude (with Correct Function):
Salaries and related expenditures for community recreation services such as the operation of a school, library, swimming pool, and playgrounds for the public Parenting programs Parental involvement programs Parent education/involvement liaison or coordinator Parental and education services to adults other than adult basic education Salaries and related expenditures for child care for teen parents attending school Staff for child care for teachers or working parents Baby-sitting after hours and after school daycare Salaries and related expenditures for amnesty programs Salaries and related expenditures for civic centers Salaries and related expenditures for public health programs Salaries and related expenditures for conducting meetings with parental advisory committees Pre/post-employment physicals or drug testing for personnel classified in this function	 Upkeep and maintenance for buildings and grounds (Function 51) Summer feeding program (Function 35) After hours tutorial and enrichment (Function 11) Adult basic education (Function 11)

${\cal R}$ 62 SCHOOL DISTRICT ADMINISTRATIVE SUPPORT SERVICES

(Used By Education Service Centers Only) This function code is to be used exclusively by education service centers for expenditures related to performing certain administrative functions for school districts. These services can include indirect instructional services for students such as guidance and counseling, social work, health and food services as well as general administrative services such as fiscal budget, accounting, joint purchasing, tax administration, SAS preparation services, etc.

This function is used by education service centers for region-wide activities that encompass inservice education and other developmental activities provided to indirect instructional or instructional related school district professional personnel (i.e., professional personnel in functions other than 11, 12 and 13).

Function 62 - Costs to Include:	Function 62- Costs to Exclude (with Correct Function):
 Administrative support services for school district personnel Guidance and counseling staff that provide services to students Social work staff that provide services to students Health staff that provide services to students Staff that provide administrative services to students Pre/post-employment physicals or drug testing for personnel classified in this function 	Staff that provide instructional services to students (Function 11)

70 DEBT SERVICE

This function code series is used for expenditures that are used for the payment of debt principal and interest.

\mathcal{R} 71DEBT SERVICE

This function is used for expenditures that are for the retirement of recurring bond, capital lease principal, and other debt, related debt service fees, and for all debt interest. Note principal for short-term loans (one year or less in duration) is to be recorded in the liability account 2122, Notes Payable - Current Year.

For this function the school district is to use Program Intent Code 99 (Undistributed), and Organization Code 999 (Undistributed) or Organization Code 998 (Unallocated, Local Option).

Please note that for financial reporting purposes only, principal, interest and bond issuance costs and fees are broken down further by Data Control Codes. Refer to the Sample Annual Financial and Compliance Report in Appendix 10 as well as the GASB Audit Data Feed instructions located in the Electronic Report Submission section of the Financial Audits website

Function 71 - Costs to Include:	Function 71 - Costs to Exclude (with Correct Function):
 Bond principal Interest on bonds Capital lease principal Capital lease purchase interest Principal on long-term debt Interest on long-term debt Interest on short term notes Principal on school bus loans (that exceed one year in duration) Interest on school bus loans 	 Short-term debt principal - 12 months or less in duration (record initial liability and repayment as a credit and debit to Notes Payable liability account respectively) Acquisition or purchase of land and/or buildings financed with debt (Function 81)

80 CAPITAL OUTLAY

This function code series is used for expenditures that are acquisitions, construction, or major renovation of school district facilities.

${\cal R}$ 81FACILITIES ACQUISITION AND CONSTRUCTION

This function is used by school districts for expenditures that are for acquiring, equipping, and/or making additions to real property and sites, including lease and capital lease transactions.

Function 81 - Costs to Include:	Function 81 - Costs to Exclude (with Correct Function)
 Acquisition or purchase of land and/or buildings Remodeling or construction of buildings Major improvement to sites Initial installation or extension of service systems or other equipment Initial capital outlay to equip new facilities Capital outlays under capital leases (this does not include lease payments) Pre/post-employment physicals or drug testing for personnel classified in this function 	 Debt service expenditures associated with debt to finance capital construction (Function 71) Debt service expenditures associated with capital leases to finance capital items (Function 71) Capital expenditures that do not relate to major renovation or construction (charge to appropriate function) Equipment for facilities maintenance and operation (Function 51)

90 INTERGOVERNMENTAL CHARGES

"Intergovernmental" is a classification that is appropriate where one governmental unit transfers resources to another. In particular, Chapter 41 purchase of WADA and the transfer of students where one school district pays another school district for educating students are examples of intergovernmental charges.

${\cal R}$ 91 CONTRACTED INSTRUCTIONAL SERVICES BETWEEN PUBLIC SCHOOLS

This function code is used for expenditures that are used for:

- Providing financial resources for services in another public school through a contract for education of nonresident students under Subchapter E, Chapter 41, TEC
- Purchasing attendance credits from the state under Subchapter D, Chapter 41, TEC

Costs for contractual arrangements under Subchapter E, Chapter 41, are recorded under this function code only if the agreement is to pay for services managed and administered by another school district receiving payments under Subchapter E, Chapter 41, TEC. This function is to be used exclusively for the purchase of Weighted Average Daily Attendance (WADA) from either the state or other school districts. This function code is also used to account for all incremental costs associated with this activity.

For this function, the school district is to use Program Intent Code 99 (Undistributed) and Organization Code 999 (Undistributed).

Function 91 - Costs to Include:	Function 91 - Costs to Exclude (with Correct Function):
Purchase of WADA from other school districts Purchase of WADA from the state	 Tuition paid by the school district for students to attend college during the regular school day (Function 11) Tuition paid by the school district for students who attend classes in another school district which is not part of a Public Education Grant or transfer of an entire grade (Function 99)

${\mathcal R}$ 92INCREMENTAL COSTS ASSOCIATED WITH CHAPTER 41, TEXAS EDUCATION CODE, PURCHASE OR SALE OF WADA

This function code is used for expenditures that are for the purpose of positioning a school district with excess wealth per WADA to purchase attendance credits either from the state or from other school district(s).

For this function the school district is to use Program Intent Code 99 (Undistributed) and Organization Code 999 (Undistributed).

Function 92 - Costs to Include:	Function 92 - Costs to Exclude (with Correct Function):
Salaries and expenditures related to the cost of collecting excess taxes to purchase or sell WADA Salaries and expenditures related to the cost of legal fees or elections expenses incurred to purchase WADA	Normal tax collection costs of the school district (Function 41) Delinquent tax attorney fees (use liability object account code 2110, Accounts Payable)

${\mathcal R}$ 93 PAYMENTS TO FISCAL AGENT/MEMBER DISTRICTS OF SHARED SERVICES ARRANGEMENTS

This function code is used for expenditures that are for (1) payments from a member district to a fiscal agent of a shared services arrangement; or, (2) payments from a fiscal agent to a member district of a shared services arrangement. The appropriate program intent code should be used for these expenditures. Use Organization Code 999 (Undistributed) or Organization Code 998 (Unallocated, Local Option).

Function 93 - Costs to Include:	Function 93 - Costs to Exclude (with Correct Function):
 Payments from member districts to fiscal agents of shared services arrangements, where fiscal agent will expend funds on behalf of member districts (Use Expenditure Object Code 6492) Payments from fiscal agents to member districts of shared services arrangements, where member districts will expend funds (Use Expenditure Object Code 6493) 	

R 95 PAYMENTS TO JUVENILE JUSTICE ALTERNATIVE EDUCATION PROGRAMS

This function code is used for expenditures that are for the purpose of providing financial resources for Juvenile Justice Alternative Education Programs under Chapter 37, TEC. This function code is used to account for payments to other governmental entities in connection with students that are placed in discretionary or mandatory JJAEP settings. The appropriate program intent code should be used for these expenditures. Use Organization Code 999 (Undistributed) or Organization Code 998 (Unallocated, Local Option).

Function 95 - Costs to Include:	Function 95 - Costs to Exclude (with Correct Function):
Payments from school districts in which a student resides to a Juvenile Justice Alternative Education Program (Use Expenditure Object Code 6223)	No other expenditures are allowed in this function

${\cal R}$ 97 PAYMENTS TO TAX INCREMENT FUND

This function code is used for expenditures that are for the purpose of providing financial resources paid into a tax increment fund under Chapter 311, Tax Code. The revenues are recorded under fund 199, Object 5746. The expenditures are recorded under fund 199, Object 6499. The appropriate program intent code should be used for these expenditures. Use Organization Code 999 (Undistributed) or Organization Code 998 (Unallocated, Local Option).

Function 97 - Costs to Include:	Function 97 - Costs to Exclude (with Correct Function):
 Payments into a tax increment fund under Chapter 311, Tax Code (Use expenditure object code 6499) 	No other expenditures are allowed in this function

R99 OTHER INTERGOVERNMENTAL CHARGES

This code is used to record other intergovernmental charges not defined above. This function code is used for expenditures that are used for obtaining instructional services from another public school for grade levels not served in a school district under Section 25.039, TEC.

Function 99 - Costs to Include:	Function 99 Costs to Exclude (with Correct Function):
 Salaries and related expenditures, including tuition, to obtain instructional services from another school district for grade levels not provided by the sending school district (Use Expenditure Object Code 6222) Amounts paid to other governmental entities such as county appraisal districts for costs related to the appraisal of property (Use Expenditure Object Code 6213) 	 Tuition paid by the school district for students to attend college during the regular school day (Function 11) Tuition paid by the school district for students who attend classes in another school district which is not part of a Public Education Grant or transfer of an entire grade (Function 11) Fees, associated travel, and other related costs for the appraisal of property and the collection of taxes when no other governmental entities are involved (Function 41)

Revenue Account Codes

Revenues are defined as an increase in a school district's current financial resources. These codes are distinguished from other types of object codes as they always begin with the digit "5".

The school district's accounting records are to reflect revenues at the most detail level, as depicted in the chart of accounts (4 digits) for accounting and Public Education Information Management System (PEIMS) reporting (both budget and actual) purposes. If a school district needs to use codes in addition to the mandatory codes for managerial purposes, the optional codes provide for local use in the code structure should be used.

The \mathcal{R} by a code indicates that the code is required for reporting purposes (PEIMS and/or Annual Financial and Compliance Report) if such codes are applicable to the school district

Governmental Accounting Standards Board (GASB) Codification 1600.106 states that revenues and governmental fund financial resource increments are recognized when they are susceptible to accrual, which means they must be both measurable and available. Revenues are measurable when the amount of the revenues is subject to reasonable estimation. To be available, revenues must be subject to collection within the current period, or after the end of the period but in time to pay liabilities outstanding at the end of the current period.

Revenues recorded in the Proprietary Fund Type and similar trust funds are recognized when earned in essentially the same manner as in commercial accounting.

School districts must account for a variety of revenues, including property taxes, foundation fund entitlements, user charges and grants.

Revenue object codes are four-digit object codes, and are the sixth through ninth digits in the code structure.

5000 REVENUE CONTROL ACCOUNTS

These codes consist of accounts that summarize estimated (budgeted) and actual (realized) revenues. These are optional codes and accounts that may be used in financial accounting applications for school districts.

5010 ESTIMATED REVENUES – CONTROL – LOCALLY DEFINED

This account is debited at the beginning of the period for the amount of revenues anticipated. The credit entry is to the object code 3700 – Budgetary Fund Balance and this account is closed at year end. The control account is to be used at the option of the school district.

5020 REALIZED REVENUES – CONTROL – LOCALLY DEFINED

This account is credited for the total revenues realized (including any accrued amounts) during the period. The postings to the Revenue Ledger (detail revenue accounts) must be equal to this total realized revenue control account. The debit entry is to cash or a receivable account. At the end of the period this account is closed to Fund Balance. This control account is to be used at the option of the school district.

5700 REVENUES FROM LOCAL AND INTERMEDIATE SOURCES

5710 LOCAL REAL AND PERSONAL PROPERTY TAXES

All revenues from local real and personal property taxes are to be recorded in this code class. School districts should carefully classify tax (actual levy) and other tax revenues, such as penalties and interest, since tax collections impact state funding. This code class applies to school districts including component school districts of a consolidated taxing district.

R 5711 TAXES, CURRENT YEAR LEVY

This code is used to classify revenues realized as a result of collecting taxes for real and personal property as levied for the current year. This code is also used to classify revenues that are the current year component share of taxes from a consolidated taxing district. This includes past due, current delinquent and supplemental taxes for the current year levy. Taxes collected from current year assessments are to be prorated between the General and Debt Service Funds as applicable. School districts that elect to provide separate accounting for past due, current delinquent and supplemental taxes for the current year levy may use local option codes to do so.

Object 5711 Revenue to Include:	Object 5711 Revenue to Exclude (with correct object):
 Taxes collected for the current year levy, October 1 to January 31 Current delinquent taxes collected (for the current year levy) between February 1 and the district's fiscal year-end Supplemental taxes, taxes from litigation, taxes under protest or other taxes not certified on the original approved roll Current delinquent taxes accrued for the 60 days beginning September 1 and ending October 30 or July 1 and ending August 29, depending on the district's fiscal year 	 Prior year taxes (taxes levied in prior years, Object 5712) All taxes collected other than current year tax levy (Object 5712) Penalties and interest (Object 5719) Delinquent tax collection fees charged to taxpayer and paid to and attorney (Object 2110) Overpayment of taxes for current year levy (Object 2310 for deferred revenue or Object 2110 for refund of overpaid taxes)

R 5712 TAXES, PRIOR YEARS

This code is used to classify revenues realized as a result of collecting taxes for real and personal property as levied for prior years, including taxes which may have previously been determined to be uncollectible. This code includes supplements to the prior year tax rolls. Taxes collected from prior year assessments are to be prorated between the General and Debt Service Funds according to the tax rates of the year of levy, as applicable.

the tax rates of the year of levy, as applicable.	
Object 5712 Revenue to Include:	Object 5712 Revenue to Exclude:
 All taxes collected for prior year levies Taxes collected against county education district receivables purchased from successor-in-interest Prior year delinquent taxes accrued for 60 days beginning September 1 through October 30 or July 1 through August 29 depending on the district's fiscal year end Local revenue received from former successor-in- interest entity of a former county education district 	 All taxes collected for current year levy (Object 5711) Penalties and interest (Object 5719) Delinquent tax collection fees charged to taxpayer and paid to an attorney (Object 2110) Overpayment of taxes for current year levy (Object 2310 for deferred revenue or Object 2110 for refund of overpaid taxes)

5713-5715 RESERVED FOR FUTURE STATE DEFINITION

These codes are reserved for future state designation and are not to be used by the school district.

5716-5718 PENALTIES, INTEREST AND OTHER TAX REVENUES – LOCALLY DEFINED (CONVERT TO OBJECT CODE 5719 FOR PEIMS)

These codes are used, at the option of the school district, to classify tax revenues not defined elsewhere. For PEIMS reporting, these accounts are converted to account 5719, Penalties, Interest and Other Tax Revenues. These accounts should not include and tax levy, all of which is classified in either account 5711 or account 5712.

R 5719 PENALTIES, INTEREST AND OTHER TAX REVENUES

This code is used to classify revenues realized as a result of collecting tax revenues other than those specified above, including penalties and interest. Any locally defined codes that are used at the local option are to be converted to account 5719 for PEIMS reporting. Delinquent tax collection fees that are charged as "costs" to the taxpayer and paid to an attorney are to be treated as a liability in account 2110, Accounts Payable, and not classified as revenues

Object 5719 Revenue to Include:	Object 5719 Revenue to Exclude:
All penalties and interest for tax collection	 Current year taxes (Object 5711) Prior year delinquent taxes (Object 5712) Delinquent tax collection fees charged to taxpayer and paid to an attorney (Object 2110)

5720 LOCAL REVENUES REALIZED AS A RESULT OF SERVICES RENDERED TO OTHER SCHOOL DISTRICTS

${\cal R}$ 5721 LOCAL REVENUES RESULTING FROM SALE OF WEIGHTED AVERAGE DAILY ATTENDANCE (WADA) TO OTHER SCHOOL DISTRICTS

This code is used to classify revenues realized from the sale of WADA to other school districts. This account is used only for any amount in excess of what the school district would normally receive from the Foundation School Program Act.

Object 5721 Revenue to Include:	Object 5721 Revenue to Exclude:
Revenues in excess of what the district would normally receive from the Foundation School Program Act	All other revenues

${\cal R}$ 5722 SHARED SERVICES ARRANGEMENTS – LOCAL REVENUES FROM MEMBER DISTRICTS

This code is used to classify revenues realized from member districts of a shared services arrangement by a fiscal agent. The revenues realized by fiscal agents in this account should agree with the member districts' expenditures in account 6492, Payments to Fiscal Agents of Shared Services Arrangements.

Object 5722 Revenue to Include:	Object 5722 Revenue to Exclude:
Examples of revenues classified in this account are:	State funded revenue from shared service arrangements (Object 5841)
 Local revenue from member districts of shared services arrangements 	Federal revenue from shared service arrangements (Object 5951)
All or a portion of allotments from the Foundation School Program that are part of a shared services arrangement, such as local/state special education funds for sharing of personnel such as a program director, counselors, diagnosticians and speech therapists	
 Local funds for sharing of personnel, such as librarians, counselors and nurses 	

R 5723 SHARED SERVICES ARRANGEMENTS – LOCAL REVENUES FROM FISCAL AGENT

This code is used to classify local revenues realized from the fiscal agent of a shared services arrangement by a member district. The revenues realized by member districts in this account should agree with the fiscal agent's expenditures in account 6493, Payments to Member Districts of Shared Services Arrangements.

Object 5723 Revenue to Include:	Object 5723 Revenue to Exclude:
 Examples of revenues classified in this account are: Local revenues received from fiscal agent of shared service arrangements All or a portion of allotments from the Foundation School Program that are part of a shared services arrangement, such as local/state special education funds for sharing of personnel such as a program director, counselors, diagnosticians and speech therapists Local/state funds for sharing of program personnel, such as librarians, counselors, and nurses 	 State revenues received from fiscal agent of shared service arrangement (Object 5842) Federal revenue received from fiscal agent of shared service arrangement (Object 5952)

5724-5726 RESERVED FOR FUTURE STATE DEFINITION

These codes are reserved for future state designation and are not to be used by the school district.

5727-5728 LOCAL REVENUES RESULTING FROM SERVICES RENDERED TO OTHER SCHOOL DISTRICTS – LOCALLY DEFINED (CONVERT TO OBJECT CODE 5729 FOR PEIMS)

These codes are used, at the option of the school district, to classify revenues resulting from services rendered to other school districts not defined elsewhere. For PEIMS reporting, these accounts are converted to 5729, Local Revenue Resulting from Services Rendered to Other School Districts.

R 5729 LOCAL REVENUES RESULTING FROM SERVICES RENDERED TO OTHER SCHOOL DISTRICTS

This code is used to classify revenues realized from services rendered to other school districts not specified above.

Any locally defined accounts that are used at the local option are to be converted to account 5729 for PEIMS reporting.

Object 5729 Revenue to Include:	Object 5729 Revenue to Exclude:
Revenue for services to other school districts such as printing, transportation and maintenance services	Tuition from local sources (Object 5739)
Tuition from other school districts	
Revenue received from other districts as registration fees for staff development	
Tuition paid from one school district to another resulting in entire grades of students being transferred to provide grade levels not taught by the sending school district	
Tuition paid from an enhanced service for specific students not offered by the sending school district	
Tuition paid for students being transferred under the Public Education Grand Program, Section 29.201,TEC	

5730 TUITION AND FEES

5731-5734 RESERVED FOR FUTURE STATE DEFINITION

These codes are reserved for future state designation and are not to be used by the school district.

5735 TUITION AND FEES – PRE K TUITION (CONVERT TO OBJECT CODE 5739 FOR PEIMS)

This code is used to classify revenues realized for tuition and fees from Pre K tuition. For PEIMS reporting these accounts are converted to account 5739, Tuition and Fees.

5736-5738 TUITION AND FEES - LOCALLY DEFINED (CONVERT TO OBJECT CODE 5739 FOR PEIMS)

These codes are used, at the option of the school district, to classify tuition and fees not defined elsewhere. For PEIMS reporting these accounts are converted to account 5739, Tuition and Fees.

\mathcal{R} 5739 TUITION AND FEES FROM LOCAL SOURCES

This code is used to classify revenues realized for tuition and fees from local sources. Any locally defined codes that are used at the local option are to be converted to account 5739 for PEIMS reporting.

Object 5739 Revenue to Include:	Object 5739 Revenue to Exclude:
 Driver education tuition Tuition from out of district patrons – regular day school Tuition from over age students Tuition for summer school Tuition from early childhood programs 	Tuition from other school districts (Object 5729)

5740 OTHER REVENUES FROM LOCAL SOURCES

R 5741 EARNINGS FROM PERMANENT FUNDS AND ENDOWMENTS

This code is used to classify revenues realized as a result of earnings from local permanent school funds and endowments, including net earnings from rentals and leases of property purchased from, or set aside as, part of the local permanent fund

Object 5741 Revenue to Include:	Object 5741 Revenue to Exclude:
Earnings from permanent school funds and endowments	All other revenues

${\cal R}$ 5742 EARNINGS FROM TEMPORARY DEPOSITS AND INVESTMENTS

This code is used to classify revenues realized as a result of earnings from deposits and investments. Market losses are reflected as a debt entry to 5742 and gains as a credit entry to 5742.

Object 5742 Revenue to Include:	Object 5742 Revenue to Exclude:
Interest from: • Market gains • U.S. government agency securities • Commercial paper • Sweep accounts • Certificated of deposit • Texas local governments (Texas municipalities) • Investment pools	Earnings from local permanent funds and endowments (Object 5741)

\mathcal{R} 5743 RENT

This code is used to classify revenues realized from rental of facilities or other property.

Object 5743 Revenue to Include:	Object 5743 Revenue to Exclude:
Rent of a stadium, activity center, gym, school or other district owned facility	Ticket sales to athletic events (Object 5752) Revenue from extracurricular/co-curricular activities other than athletics (Object 5753)

${\cal R}$ 5744 REVENUE FROM FOUNDATIONS, OTHER NON-PROFIT ORGANIZATIONS, GIFTS AND BEQUESTS

This code is used to classify revenue from foundations, other non-profit organizations, and gift and bequests received from philanthropic or private businesses, or individuals.

Object 5744 Revenue to Include:	Object 5744 Revenue to Exclude:
Donations of cash or the value of items donated	State and federal grants (Object 58XX or 59XX)

R 5745 INSURANCE RECOVERY

This code is used to classify amounts received from insurance companies for the repair or replacement of the insured property for assets of Governmental Fund Types and Expendable Trust Funds.

Object 5745 Revenue to Include:	Object 5745 Revenue to Exclude:
Gross proceeds from insurance companies for the repair or	All other revenue

R 5746 PROPERTY TAXES COLLECTED FOR TAX INCREMENT FUNDS

This code is used to classify amounts received for financing a tax increment fund. The expenditures associated with these revenues should be recorded in the general fund, under function code 97 – Tax Increment Fund and should be disbursed using object code 6499.

Object 5746 Revenue to Include:	Object 5746 Revenue to Exclude:
Property taxes collected for Tax Increment Fund	 Taxes collected for the current year levy, October 1 to January 31 (Object 5711) Current delinquent taxes collected (for the current year levy) between February 1 and August 31 or June 30 depending on the district's fiscal year (Object 5711) Supplemental taxes, taxes from litigation, taxes under protest or other taxes not certified o the original approved roll (Object 5711) Current delinquent taxes accrued for the 60 days beginning September 1 and ending August 29 depending on the district's fiscal year (Object 5711) All taxes collected for prior year levies (Object 5712) Taxes collected against county education district receivables purchased from successor-in-interest (Object 5712) Prior year delinquent taxes accrued for 60 days beginning September 1 through October 30 or July 1 through August 29 depending on the district's fiscal year end (Object 5712)

R 5747 PENSION REVENUE

This code is used to report revenue related to pensions as designated by TEA.

5748 OTHER REVENUES FROM LOCAL SOURCES – LOCALLY DEFINED (CONVERT TO OBJECT CODE 5749 FOR PEIMS)

This code is used, at the option of the school district, to classify revenues realized from local sources not defined elsewhere. For PEIMS reporting, this account is converted to account 5749, Other Revenue from Local Sources.

R 5749 OTHER REVENUES FROM LOCAL SOURCES

This code is used to classify other revenues realized from local sources not specified above. Any locally defined codes that are used at the local option are to be converted to account 5749 for PEIMS reporting.

reporting.	
Object 5749 Revenue to Include:	Object 5749 Revenue to Exclude:
Miscellaneous revenue not identified in other revenue coding 57XX. For example: • Library Fines	Concessions sales specifically attributable to athletics (in accordance with local policy; Object 5752)
Revenue from sale of materials requested under open records	
Sale of curriculum materials	
Revenue from copy machines usage	
Concession sales not specifically attributable to athletics (in accordance with local policy)	
Application fees for tax value limitation agreements (Ex. Chapter 313)	

5750 REVENUES FROM CO-CURRICULAR, ENTERPRISING SERVICES OR ACTIVITIES

R 5751 FOOD SERVICE ACTIVITY

This code is used to classify revenues realized from food service activities, including payments for meals from students and adults. This account does not include revenues realized from participation in the National School Lunch and Breakfast Programs or USDA commodities which are classified in account 5921, National School Breakfast Program; account 5922, National School Lunch Program; and 5923, USDA Commodities for those school districts that account for food service operations in the general or special revenue fund. School Districts that use an Enterprise Fund to account for food service operations should use accounts 7952, National School Breakfast Program, 7953, National School Lunch Program and account 7954, USDA Commodities.

Object 5751 Revenue to Include:	Object 5751 Revenue to Include:
Full price payments for student and adult meals including: • Sale of milk • Catering fees • Reduced meal prices paid by students • Sale of a la carte items	In the General and Special Revenue Funds: A Federal School Breakfast Program (Object 5921) Federal School Lunch Program (Object 5922), and Department of Agriculture (USDA) Commodities (Object 5923) In the Enterprise Fund: B National School Breakfast Program (Object 7955), National School Lunch Program (Object 7953) Department of Agriculture Commodities (Object 7954)

R 5752 ATHLETIC ACTIVITIES

This code is used to classify revenues realized from athletic activities, including admission and gate receipts.

Object 5752 Revenue to Include:	Object 5752 Revenue to Exclude:
Ticket sales to athletic events Concession sales specifically attributable to athletics (in accordance with local policy)	 Rental of a stadium, gym or other athletic facility (Object 5743) Concession sales not specifically attributable to athletics (in accordance with local policy (Object 5749)

R5753 EXTRACURRICULAR ACTIVITIES OTHER THEN ATHLETICS

This code is used to classify revenues realized from extracurricular activities other than athletics.

Object 5753 Revenue to Include:	Object 5753 Revenue to Exclude:
Ticket sales or entry fees for extracurricular events where recorded by the district rather than by a student activity fund, according to local policy	Athletic gate receipts (Object 5752)

R 5754 INTERFUND SERVICE PROVIDED AND USED INTERFUND TRANSACTIONS

This code is used to classify revenues realized from fees charged to users and recorded in an Internal Service Fund.

Object 5754 Revenue to Include:	Object 5754 Revenue to Exclude:
 Fees charged by a printing department operated as an internal service fund Health insurance or worker's compensation premiums charged for insurance programs operated on a self- funded basis as an internal service fund 	Interest earned on deposits accounted for in the internal service fund (Object 7955)

R 5755 ENTERPRISING SERVICE REVENUE

This code is used to classify gross revenues realized from vending machines, school stores, coke machines, etc., not related to the regular food service program. Items purchased for resale are to be classified in the appropriate expenditure object code in Function 36, Co-curricular/Extracurricular Activities.

5756 RESERVED FOR FUTURE STATE DEFINITION

These codes are reserved for future state designation and are not to be used by the school district.

5757-5758 CO-CURRICULAR, ENTERPRISING SERVICES OR ACTIVITIES – LOCALLY DEFINED (CONVERT TOOBJECT CODE 5749 FOR PEIMS)

These codes are used, at the option of the school district, to classify revenues realized from cocurricular or enterprising services or activities not defined elsewhere. For PEIMS reporting, these accounts are converted to account 5759, Co-curricular, Enterprising Services or Activities.

R 5759 CO-CURRICULAR, ENTERPRISING SERVICES OR ACTIVITIES

This code is used to classify revenues realized from co-curricular or enterprising services/activities not defined

elsewhere. Any locally defined codes that are used at the local option are to be converted to account 5759 for PEIMS reporting.

5760 REVENUES FROM INTERMEDIATE RESOURCES

5761-5765 RESERVED FOR FUTURE STATE DEFINITION

These codes are reserved for future state designation and are not to be used by the school district.

5766-5768 REVENUES FROM INTERMEDIATE SOURCES – LOCALLY DEFINED (CONVERT TO OBJECT CODE 5769 FOR PEIMS)

These codes are used, at the option of the school district, to classify revenues realized from intermediate sources not defined elsewhere. For PEIMS reporting, these accounts are converted to account 5769,

Miscellaneous Revenue from Intermediate Resources.

R5769 MISCELLANEOUS REVENUES FROM INTERMEDIATE SOURCES

This code is used to classify revenues realized from administrative units or political subdivisions (i.e., counties, municipalities, utility districts, etc.) excluding state and federal governmental entities. Any locally defined codes that are at the local option are to be converted to account 5769 for PEIMS reporting.

Object 5769 Revenue to Include:	Object 5769 Revenue to Exclude:
Revenue from the city, county or other non-school district local government or administrative unit	Revenue from other school districts (Object 5729) Revenue from state governmental
	entity (Object 58XX) • Revenue from federal governmental entities (Object 59XX)

5770-5790 RESERVED FOR FUTURE STATE DEFINITION

These codes are reserved for future state designation and are not to be used by the school district.

5800 STATE PROGRAM REVENUES

5810 PER CAPITA FOUNDATION SCHOOL PROGRAM ACT REVENUES

This code is used to classify revenues realized from the Texas Education Agency, allocated on the basis of state law relating to the Foundation School Program Act.

R 5811 PER CAPITA APPORTIONMENT

This code is used to classify revenues realized from the State Available School Fund.

Object 5811 Revenue to Include:	Object 5811 Revenue to Exclude:
Available School Fund Revenues	State technology and textbook allotment (Object 5829)
	• Foundation School Fund revenues (Object 5812)
	Public Education Grant (Object 5812)
	Optional Extended Year (Object 5812)
	Parenting, Education and Pregnancy Grant (Object 5812)
	State Supplemental Visually Impaired or Regional Day School for the Deaf (Object 5812)

R 5812 FOUNDATION SCHOOL PROGRAM ACT ENTITLEMENTS

This code is used to classify revenues realized for public schools participating in, and eligible for, benefits under the Foundation School Program Act.

Object 5812 Revenue to Include:	Object 5812 Revenue to Exclude:
 The portion of a Chapter 41 receipt received from a Chapter 41 district that corresponds to the reduction in state aid of a Chapter 42 district Foundation School Fund Chapter 42 revenues 	Federal revenue passed through a state agency (Object 5939)
Optional Extended Year	
Parenting, Education and Pregnancy	
Grant (PEP)	
State Supplemental Visually Impaired	
or Regional Day School for the Deaf	
Public Education Grant	
High School Allotment	

R 5813 FOUNDATION SCHOOL PROGRAM ACT INCENTIVE AID

This code is used to classify revenues realized to assist eligible school districts under Subchapter G, Chapter 13, Texas Education Code.

5814-5816 RESERVED FOR FUTURE STATE DEFINITION

These codes are reserved for future state designation and are not to be used by the school district.

5817-5818 FOUNDATION SCHOOL PROGRAM ACT REVENUES – LOCALLY DEFINED (CONVERT TO OBJECT CODE 5819 FOR PEIMS)

These codes are used, at the option of the school district, to classify revenues realized from the foundation fund not defined elsewhere. For PEIMS reporting, these accounts are converted to account 5819. Other Foundation Fund Program Act Revenues.

R5819 OTHER FOUNDATION SCHOOL PROGRAM ACT REVENUES

This code is used to classify revenues realized from the foundation school program not specified above. Any locally defined codes that are used at the local option are to be converted to account 5819 for PEIMS reporting.

5820 STATE PROGRAM REVENUES DISTRIBUTED BY TEXAS EDUCATION AGENCY

This code is used to classify revenues realized from the Texas Education Agency for state programs that may be funded through appropriations other than from the Foundation School Program Act.

5821-5825 RESERVED FOR FUTURE STATE DEFINITION

These codes are reserved for future state designation and are not to be used by the school district.

5826-5828 REVENUES FROM OTHER STATE PROGRAMS (CONVERT TO OBJECT CODE 5829 FOR PEIMS)

These codes are used, at the option of the school district, to classify revenues realized from other state programs not defined elsewhere. For PEIMS reporting, these accounts are converted to account 5829, State Program Revenues Distributed by Texas Education Agency.

R 5829 STATE PROGRAM REVENUES DISTRIBUTED BY TEXAS EDUCATION AGENCY

This code is used to classify revenues realized from the Texas Education Agency for programs not specified above. Any locally defined codes that are used at the local option are to be converted to account 5829 for PEIMS reporting.

Object Revenue to Include:	Object Revenue to Exclude:
State technology and textbook allotment	Federal revenue passed through a state agency (Object 5939)
Facilities Grant Revenues realized from the Texas	Available School Fund revenues (Object 5811)
Education Agency for programs not specified above	The portion of a Chapter 41 district that corresponds to the reduction in state aid of a Chapter 42 district (Object 5812)
	Foundation School Fund Chapter 42 revenues (Object 5812)
	Optional Extended Year (Object 5812)
	Parenting, Education and Pregnancy Grant (Object 5812)
	State Supplemental Visually Impaired or Regional Day School for the Deaf (Object 5812)

5830 STATE REVENUE FROM STATE OF TEXAS GOVERNMENT AGENCIES (OTHER THEN TEXAS EDUCATION AGENCY)

This code is used to classify state revenues from state agencies other than Texas Education Agency, including those directly from the Comptroller of Public Accounts for tax refunds.

R5831 TEACHER RETIREMENT/TRS CARE - ON-BEHALF PAYMENTS

This code is used to classify revenues from "On-Behalf" payments of matching teacher retirement paid for active members of the school district in accordance with GASB Statement No. 24. A school district contributes matching funds for personnel funded from federal sources and, if applicable, statutory minimum funds for qualifying personnel. The school district also provides certain employer contributions for the retired teachers' health insurance plan (TRS Care). The state provides all other matching funds on behalf of members. The amount that the state provides in excess of school district contributions are to be recorded here. An equal expenditure amount should be recorded in account 6144, Teacher Retirement – On-Behalf Payments.

This code is also used to record the funds deposited into the accounts of eligible employees as a result of the new Health Reimbursement Arrangement (HRA) program. The HRA program will be administered by the Teacher Retirement System (TRS) and will go into effect on September 1, 2004. Medicare Part D payments made by the federal government to TRS are also recorded to this account with an equal expenditure amount to account 6144, Teacher Retirement – On-Behalf Payments. See sections 1.2.5.2and 1.3.3 for additional information.

R 5832 TRS SUPPLEMENTAL COMPENSATION UNDER ARTICLE 3.50-8, INSURANCE CODE (DELETED EFFECTIVE 8/31/07)

This code was used to classify revenues from funds distributed (through the TEA payment system) to school districts by the Teacher Retirement System (TRS) in accordance with provisions of the Active Employee Health Insurance Coverage or Compensation Supplementation program. HB 1 of the 79th Legislature, 3rd called session, converted this amount to salary; therefore, this code is no longer necessary.

5833-5835 RESERVED FOR FUTURE STATE DEFINITION

These codes are reserved for future state designation and are not to be used by the school district.

5836-5838 STATE REVENUES FROM STATE OF TEXAS GOVERNMENT AGENCIES (OTHER THEN TEXAS EDUCATION AGENCY) – LOCALLY DEFINED (CONVERT TO OBJECT CODE 5839 FOR PEIMS)

These codes are used, at the option of the school district, to classify state revenues realized from other State of Texas government agencies not defined elsewhere. For PEIMS reporting, these accounts are converted to account 5839, State Revenues from State of Texas Government Agencies (Other Thank Texas Education Agency).

${\cal R}$ 5839 STATE REVENUES FROM STATE OF TEXAS GOVERNMENT AGENCIES (OTHER THAN TEXAS EDUCATION AGENCY)

This code is used to classify state revenues from State of Texas government agencies, other thank Texas Education Agency, not defined elsewhere. Any locally defined codes that are used at the local option are to be converted to account 5839 for PEIMS reporting.

Object 5839 Revenue to Include:	Object 5839 Revenue to Exclude:
Funds received from the Telecommunications Infrastructure Fund (TIF)	 Federal revenues passed through a state agency (Object 5939)

5840 SHARED SERVICES ARRANGEMENTS – STATE REVENUES

State revenues from shared services arrangements are state funds received from either (1) a member district by a fiscal agent; or (2) a fiscal agent by a member district. For purposes of these revenue object codes, state revenues are defined as state funds granted through an application where the entire grant is funded through the state. Examples of state funds included in these revenue object codes are:

- State-funded Adult Basic Education programs
- Regional Day School for the Deaf
- State Supplemental Visually Impaired

R 5841 SHARED SERVICES ARRANGEMENTS – STATE REVENUES FROM MEMBER DISTRICTS

This code is used to classify state revenues realized from member districts of a shared services arrangement by a fiscal agent. The revenue realized by fiscal agents in this account should agree with the member districts' expenditures in account 6492, Payments to Fiscal Agents of Shared Services Arrangements.

Object 5841 Revenue to Include:	Object 5841 Revenue to Exclude:
State revenues realized from member districts of a shared service arrangement	Locally funded revenue from member districts of shared service arrangement (Object 5722)
	Federal revenues from members of a shared service arrangement (Object 5951)
	All or a portion of allotments from the Foundation School Program that are part of a shared services arrangement, such as local/state special education funds for sharing of personnel such as a program director, counselors, diagnosticians and speech therapists (Object 5722)

${\cal R}$ 5842 SHARED SERVICES ARRANGEMENTS – STATE REVENUES FROM FISCAL AGENT

This code is used to classify state revenues realized from the fiscal agent of a shared services arrangement by a member district. The revenues realized by member districts in this account should agree with the fiscal agent's expenditures in account 6493, Payments to Member Districts of Shared Services Arrangements.

Object 5842 Revenue to Include:	Object 5842 Revenue to Exclude:
State revenues realized from fiscal agents of a shared service arrangement	Locally funded revenues from shared services arrangement (Object 5723)
	Federally funded revenues from shared services arrangement (Object 5952)
	All or a portion of allotments from the Foundation School Program that are part of a shared services arrangement, such as local/state special education funds for sharing of personnel such as a program director, counselors, diagnosticians and speech therapists (Object 5723)

5843-5845 RESERVED FOR FUTURE STATE DEFINITION

These codes are reserved for future state designation and are not to be used by the school district.

5846-5848 SHARED SERVICES ARRANGEMENTS – STATE REVENUES LOCALLY DEFINED (CONVERT TO OBJECT CODE 5849 FOR PEIMS)

These codes are used, at the option of the school district, to classify state revenues realized through a Shared Services Arrangements not defined elsewhere. For PEIMS reporting, these accounts are converted to account 5849, State Revenues from Shared Services Arrangements.

R 5849 SHARED SERVICES ARRANGEMENTS – STATE REVENUES

This code is used to classify state revenues through Shared Services Arrangements not defined elsewhere. Any locally defined codes that are used at the local option are to be converted to account 5849 for PEIMS reporting.

5850-5890 RESERVED FOR FUTURE STATE DEFINITION

These codes are reserved for future state designation and are not to be used by the school district.

5900 FEDERAL REVENUES

Federal program revenues are recognized after an allowable expenditure has been incurred. Each federal grant has a unique Catalog for Federal Domestic Assistance (CFDA) identification number that can be found listed with the fund definitions, except for the School Health and Related Services Program (see account 5931).

5910 FEDERAL REVENUES DISTRIBUTED THROUGH GOVERNMENT ENTITIES OTHER THANK STATE OR FEDERAL AGENCIES

This code is used to classify revenues realized from entities of the Federal government passed through a city, education service center, council of government, etc., and is not received directly from a state or federal agency. Each federal grant has a unique Catalog for Federal Domestic Assistance (CFDA) identification number that can be found listed with the fund definitions.

5911-5915 RESERVED FOR FUTURE STATE DEFINITION

These codes are reserved for future state designation and are not to be used by the school district.

5916-5918 FEDERAL REVENUES DISTRIBUTED THROUGH GOVERNMENT ENTITIES OTHER THAN STATE OR FEDERAL AGENCIES – LOCALLY DEFINED (CONVERT TO OBJECT CODE 5919 FOR PEIMS)

These codes are used, at the option of the school district, to classify federal revenues realized from a government agency other than a state or federal agency not defined elsewhere. For PEIMS reporting, these accounts are converted to account 5919, Federal Revenues Distributed Through Government Entities Other than State or Federal Agencies.

${\cal R}$ 5919 FEDERAL REVENUES DISTRIBUTED THROUGH GOVERNMENT ENTITIES OTHER THAN STATE OR FEDERAL AGENCIES

This code is used to classify revenues realized for federal programs passed through another governmental entity, such as cities, education service centers, councils of government, etc. Any locally defined codes that are used at the local option are to be converted to account 5919 for PEIMS reporting.

5920 FEDERAL REVENUES DISTRIBUTED BY THE TEXAS EDUCATION AGENCY

This code is used to classify revenues realized from entities of the Federal government, passed through the Texas Education Agency.

R 5921 SCHOOL BREAKFAST PROGRAM

This code is used to classify revenues realized as the result of the federally-funded breakfast program administered by the Texas Department of Agriculture. For school districts that utilize the enterprise fund to account for the school breakfast program, school breakfast program funds are to be recorded in the non-operating revenue object code 7952, School Breakfast Program. (10.553)

R 5922 NATIONAL SCHOOL LUNCH PROGRAM

This code is used to classify revenues realized as a result of the federally-funded lunch program administered by the Texas Department of Agriculture. For school districts that utilize the enterprise fund to account for the food service program, national school lunch funds are to be recorded in the non- operating revenue object code 7953, National School Lunch Program (NSLP) (10.555)

Object 5922 Revenue to Include:	Object 5922 Revenue to Exclude:
National School Lunch Program revenues	Revenues received for a summer Feeding Program (Object 5939)
	Revenues from School Breakfast Program (Object 5921)

R 5923 UNITED STATES DEPARTMENT OF AGRICULTURE (USDA) COMMODITIES

This code is used to classify revenues realized from USDA commodities used in the school lunch program. Under the consumption method, revenues are realized as commodities are used whereas under the purchase method, revenues are realized when commodities are received. Since actual cash is not received, a debit entry is made simultaneously either to expenditure object code 6344, USDA Commodities (purchase method), or an asset code 1310, Inventory – Supplies and Materials (consumption method). For school districts that utilize the enterprise fund to account for the food service program, commodities are to be recorded in the non-operating revenue object code 7954, USDA Commodities. (10.555)

5924-5926 RESERVED FOR FUTURE STATE DEFINITION

These codes are reserved for future state designation and are not to be used by the school district.

5927-5928 FEDERAL REVENUES DISTRIBUTED BY TEXAS EDUCATION AGENCY – LOCALLY DEFINED (CONVERT TO OBJECT CODE 5929 FOR PEIMS)

These codes are used, at the option of the school district, to classify federal revenues realized from Texas Education Agency not defined elsewhere. For PEIMS reporting, these accounts are converted to account 5929, Federal Revenues Distributed by Texas Education Agency.

R 5929 FEDERAL REVENUES DISTRIBUTED BY TEXAS EDUCATION AGENCY

This code is used to classify revenues realized for federal programs passed through Texas Education Agency not defined elsewhere. Any locally defined codes that are used at the local option are to be converted to account 5929 for PEIMS reporting.

5930 FEDERAL REVENUES DISTRIBUTED BY OTHER STATE OF TEXAS GOVERNMENT AGENCIES (OTHER THAN TEXAS EDUCATION AGENCY)

This code is used to classify revenues realized from entities of the federal government, passed through state agencies other than Texas Education Agency.

R 5931 SCHOOL HEALTH AND RELATED SERVICES (SHARS)

This code is to be used to account for funds received from the School Health and Related Services (SHARS) Program. Funds received represent reimbursements to the school district for school-based health services, which are provided to special education students enrolled in the Medicaid Program. These receipts are not considered "federal financial assistance" for inclusion in the Schedule of Federal Finance Assistance. In addition, the expenditures associated with SHARS reimbursements will be subtracted from special education expenditures for maintenance of effort purposes.

R 5932 MEDICAID ADMINISTRATIVE CLAIMING PROGRAM – MAR

This code is to be used to account for funds received from the Texas Health and Human Services Commission (HHSC) that are awarded to reimburse school districts for administrative activities they perform to help the State implement the Medicaid state plan (outreach, explaining various health program, helping students and their families to complete paperwork to become eligible for Medicaid and other federal programs, helping students secure doctor appointments, explaining the side effects of a medication, etc.). The reimbursement for school districts will be based on the overall district Medicaid eligibility, not on specific students. These receipts are considered "federal financial assistance" for inclusion in the Schedule of Federal Financial Assistance. (93.778)

5933-5935 RESERVED FOR FUTURE STATE DEFINITION

These codes are reserved for future state designation and are not to be used by the school district.

5936-5938 FEDERAL REVENUES DISTRIBUTED BY STATE OF TEXAS GOVERNMENT AGENCIES
(OTHER THANK TEXAS EDUCATION AGENCY) – LOCALLY DEFINED (CONVERT TO OBJECT CODE 5939 FOR PEIMS)

These codes are used, at the option of the school district, to classify federal revenues realized from state government agencies other than Texas Education Agency not defined elsewhere. For PEIMS reporting these accounts are converted to account 5939, Federal Revenues Distributed by State of Texas Governmental Agencies (Other than Texas Education Agency).

5936-5938 FEDERAL REVENUES DISTRIBUTED BY STATE OF TEXAS GOVERNMENT AGENCIES (OTHER THANK TEXAS EDUCATION AGENCY) – LOCALLY DEFINED (CONVERT TO OBJECT CODE 5939 FOR PEIMS)

These codes are used, at the option of the school district, to classify federal revenues realized from state government agencies other than Texas Education Agency not defined elsewhere. For PEIMS reporting these accounts are converted to account 5939, Federal Revenues Distributed by State of Texas Governmental Agencies (Other than Texas Education Agency).

R 5939 FEDERAL REVENUES DISTRIBUTED BY STATE OF TEXAS GOVERNMENT AGENCIES (OTHER THAN TEXAS EDUCATION AGENCY)

This code is used to classify revenues realized for federal programs passed through state agencies other thank Texas Education Agency not defined elsewhere. Any locally defined codes that are used at the local option are to be converted to account 5939 for PEIMS reporting.

5940 FEDERAL REVENUES DISTRIBUTED DIRECTLY FROM THE FEDERAL GOVERNMENT

This code is used to classify revenues realized directly from agencies of the Federal government.

R 5941 IMPACT AID

This code is used to classify revenues realized for payments in lieu of taxes, to be used for current general operation expenditures. (84.041)

5942-5945 RESERVED FOR FUTURE STATE DEFINITION

These codes are reserved for future state designation and are not to be used by the school district.

5946-5948 FEDERAL REVENUES DISTRIBUTED DIRECTLY FROM THE FEDERAL GOVERNMENT – LOCALLY DEFINED (CONVERT TO OBJECT CODE 5949 FOR PEIMS)

These codes are used, at the option of the school district, to classify revenues realized from directly from federal agencies not defined elsewhere. For PEIMS reporting, these accounts are converted to account 5949, Federal Revenues Distributed Directly from the Federal Government.

 ${\cal R}$ 5949 FEDERAL REVENUES DISTRIBUTED DIRECTLY FROM THE FEDERAL GOVERNMENT

This code is used to classify revenues realized for federal programs received directly from the federal government not otherwise listed about. Any locally defined codes that are used at the local option are to be converted to account 5949 for PEIMS reporting.

5950 SHARED SERVICES ARRANGEMENTS – FEDERAL REVENUES

Federal revenues from shared services arrangements are federal funds received from either (1) a member district by a fiscal agent; or (2) a fiscal agent by a member district. For purposes of these revenue object codes, federal revenues are defined as federal funds granted through an application where the entire grant is funded by the federal government, even though a state government may distribute the funds. Example of federal funds included in these revenue object codes are:

- Federally-funded Adult Basic Education programs
- ESEA, Title I, Part A Improving Basic Programs
- ESEA, Title I, Part C Education of Migratory Children

SHARED SERVICES ARRANGEMENTS – FEDERAL REVENUES FROM MEMBER DISTRICTS R 5951

This code is used to classify federal revenues realized from member districts of a shared services arrangement by a fiscal agent. The revenues realized by fiscal agents in this account should agree with the member districts' expenditures in account 6492, Payments to Fiscal Agents of Shared Services Arrangements.

SHARED SERVICES ARRANGEMENT – FEDERAL REVENUES FROM FISCAL AGENT R 5952

This code is used to classify federal revenues realized from the fiscal agent of a shared services arrangement by a member district. The revenues realized by member districts in this account should agree with the fiscal agent's expenditures in account 6493, Payments to Member Districts of Shared Services Arrangements.

5953-5955 RESERVED FOR FUTURE STATE DEFINITION

These codes are reserved for future state designation and are not to be used by the school district.

5956-5958 SHARED SERVICES ARRANGEMENTS – FEDERAL REVENUES – LOCALLY DEFINED

(CONVERT TO OBJECT CODE 5959 FOR PEIMS)

These codes are used, at the option of the school district, to classify federal revenues realized from shared services arrangements not defined elsewhere. For PEIMS reporting, these accounts are converted to account 5959, Federal Revenues – Shared Services Arrangements

SHARED SERVICES ARRANGEMENT – FEDERAL REVENUES R.5959

This code is used to classify revenues realized for federal programs received through a shared services arrangement not otherwise listed above. Any locally defined codes that are used at the local option are to be converted to account 5959 for PEIMS reporting.

5960-5990 RESERVED FOR FUTURE STATE DEFINITION

These codes are reserved for future state designation and are not to be used by the school district.

Expenditure Account Codes

Expenditures/expenses should be classified by the major object classes according to the types of items purchased or services obtained.

An expenditure/expense account identifies the nature and object of an account, or a transaction. The school district's accounting records are to reflect expenditures/expenses at the most detail level, as depicted in the chart of accounts (4 digits) for accounting and Public Education Information Management System (PEIMS) reporting (actual data) purposes. For PEIMS budget reporting purposes, expenditures/expenses are reported to the second digit of detail (6100, 6200, etc.) If a school district needs to use codes in addition to the mandatory codes for managerial purposes, the optional codes provided for local use in the code structure should be used.

These codes are distinguished from other types of object codes as they always begin with the digit "6." The

R by a code indicates that the code is required for reporting purposes (PEIMS and/or Annual Financial and Compliance Report) if such codes are applicable to the school district.

EXPENDITURES (GOVERNMENTAL FUND TYPES AND EXPENDABLE TRUST FUNDS)

Expenditures are debited in the accounting period in which a measurable fund liability is incurred, except for un-matured principal and interest on general long-term debt, prepaid items, and other long-term obligations which are recorded as a debit in the accounting period when due.

EXPENSES (PROPRIETARY FUND TYPE, NONEXPENDABLE TRUST AND PENSION TRUST FUNDS)

Expenses are debited in the accounting period in which they are incurred.

Expenditure/expense codes are four-digit object codes, and are the sixth through ninth digits in the code structure.

6000 EXPENDITURE/EXPENSE CONTROL ACCOUNTS

These codes consist of accounts that summarize appropriated (budgeted) and actual (realized) expenditures/expenses. These are optional codes and accounts that may be used in financial accounting applications for school districts.

Districts using subsidiary ledgers may, at the local option, use control accounts as listed in the general ledger to reflect the summarized balances of the subsidiary ledgers.

6010 APPROPRIATED EXPENDITURES / EXPENSES – CONTROL - LOCALLY DEFINED

This account code is credited at the beginning of the fiscal year for the amount of budgeted expenditures/expenses. The debit entry is to the object code 3700 - Budgetary Fund Balance. At the end of the fiscal year, this account is debited and closed to the appropriate fund equity account(s).

6020 ENCUMBRANCES - CONTROL - LOCALLY DEFINED

This account code is debited for the amounts encumbered and credited for encumbrances liquidated during the fiscal year. The amounts encumbered (debits) and liquidated (credits) in the subsidiary ledger detail must equal the total debits and credits to this Encumbrance - Control Account. At the end of the fiscal year, this account is closed to account 4210, Reserve for Encumbrances.

6030 EXPENDITURES / EXPENSES - CONTROL - LOCALLY DEFINED

This account is debited for the total actual expenditures / expenses (including any accrued amounts) during the fiscal year. The postings of the expenditures / expenses in the detail subsidiary ledger accounts for actual expenditures / expenses must be equal to this Expenditures / Expenses - Control Account. At the end of the fiscal year, this account is closed to the appropriate fund equity account(s)

6100 PAYROLL COST ACCOUNTS

This major classification includes the gross salaries or wages and benefit costs for employee services. An employee is paid a salary or wage. The school district acts in a supervisory capacity over an employee and furnishes the working area and usually the equipment and materials necessary for the completion or performance of a task or service. Although an employee may work with more than one supervisor subsequent to, during, or after the normal employment period of hours, if the services or tasks performed are at the general direction of the school district, the amount paid to that employee is considered a payroll cost.

6110-6119 TEACHERS AND OTHER PROFESSIONAL PERSONNEL

These account codes are to be used to classify the salaries of teachers and other professional personnel. This includes any salary paid to a person who is considered by the school district to be a professional staff member. Substitute teachers and/or other professional personnel are also classified in these account codes.

6111 RESERVED FOR FUTURE STATE DEFINITION

This code is reserved for future state designation and is not to be used by the school district.

R 6112 SALARIES OR WAGES FOR SUBSTITUTE TEACHERS AND OTHER PROFESSIONALS

This code is used to classify the gross salary and wage expenditures/expenses for substitute teachers and may be used with Function 11 (Instruction) and Function 13 (Curriculum Development and Instructional Staff Development). Other professionals should be coded to the function code used in their payroll record.

6113-6115 RESERVED FOR FUTURE STATE DEFINITION

These codes are reserved for future state designation and are not to be used by the school district.

6116 EXTRA DUTY STIPENDS - LOCALLY DEFINED PROFESSIONAL SALARIES OR WAGES

This code is used, at the option of the school district, to classify wages paid to professional employees for performing duties beyond the normal working day and for amounts above the school district's standard pay for additional qualifications. For PEIMS reporting, this account is converted to 6119.

6117 PART-TIME OR TEMPORARY - LOCALLY DEFINED PROFESSIONAL SALARIES OR WAGES

This code is used, at the option of the school district, to classify wages paid to professional employees hired on a part-time or temporary basis. For PEIMS reporting, this account is converted to 6119.

6118 EXTRA DUTY - LOCALLY DEFINED PROFESSIONAL SALARIES OR WAGES

This code is used, at the option of the school district, to classify wages paid to professional personnel for performing duties beyond the normal working day. For PEIMS reporting, this account is converted to 6119.

R 6119 SALARIES OR WAGES - TEACHERS AND OTHER PROFESSIONAL PERSONNEL

This code is used to classify the gross salary and wage expenditures/expenses for teachers and other professional exempt personnel as defined by the Fair Labor Standards Act. This includes:

- * Gross salary and wage expenditures/expenses
- * Wages paid to employees for performing duties beyond the normal working day
- * Amounts above the school district's standard pay for additional certification requirements, such as a Bilingual teacher
- * Amounts for additional responsibilities such as coaching, UIL sponsorship, yearbook sponsorship, band directing, tutoring and department heads

6120-6129 SUPPORT PERSONNEL

These codes are used to classify the gross salary and wage expenditures/expenses for support personnel.

R 6121 EXTRA DUTY PAY/OVERTIME-SUPPORT PERSONNEL

This code is used to classify wages paid to support personnel for performing duties beyond the normal working day or for amounts above the school district's standard pay for additional qualifications.

R 6122 SALARIES OR WAGES FOR SUBSTITUTE SUPPORT PERSONNEL (EFFECTIVE 2008-09)

This code is used to classify the gross salary and wage expenditures/expenses for substitute support personnel and should be used with the function code being used for payroll record purposes.

6123-6124 RESERVED FOR FUTURE STATE DEFINITION

These codes are reserved for future state designation and are not to be used by the school district.

6125 PART-TIME/TEMPORARY SUPPORT PERSONNEL-LOCALLY DEFINED SUPPORT SALARIES OR WAGES

This code is used, at the option of the school district, to classify wages paid to support personnel hired on a part-time or temporary basis. For PEIMS reporting, this account is converted to Object Code 6129.

6127-6128 UNASSIGNED - LOCALLY DEFINED SUPPORT PERSONNEL SALARIES OR WAGES

These locally defined codes are not used at this time

${\cal R}$ 6129 SALARIES OR WAGES FOR SUPPORT PERSONNEL

This code is used to classify salaries or wages for support personnel such as paraprofessional and support staff defined as non-exempt by the Fair Labor Standards Act.

6130-6139 EMPLOYEE ALLOWANCES

Employee allowances are amounts paid to employees for which the employee is not required to render a detailed accounting.

R 6131 CONTRACT BUYOUTS

This code is used to identify expenditures/expenses for employee contract buyouts. Such expenditures may include direct payments made by a school district as severance and any other benefits extended as part of a contract buyout agreement. Such costs should be recorded in the function(s) in which the individual was classified. These payments are subject to federal withholding, social security (if applicable) and Medicare (if applicable). These payments are not subject to TRS.

\Re 6132 SUPPLEMENTAL COMPENSATION UNDER ARTICLE 3.50-8, INSURANCE CODE (DELETED 8/31/07)

This code was used to classify the gross TRS supplemental compensation distributed to eligible employees in accordance with provisions of the Active Employee Health Insurance Coverage or Compensation Supplementation program. These payments were subject to federal withholding, social security, Medicare and other related payroll costs, if applicable. These payments were not subject to TRS. HB 1 of the 79th Legislature, 3rd called session, converted this amount to salary; therefore, this code is no longer necessary.

6133 RESERVED FOR FUTURE STATE DEFINITION

This code is reserved for future state designation and is not to be used by the school district.

6134 IN-DISTRICT TRAVEL - LOCALLY DEFINED EMPLOYEE ALLOWANCES

This code is used, at the option of the school district, to classify allowance paid to compensate employees for in- district travel costs incurred for which the employee is not required to render a detailed accounting. For PEIMS reporting, this account is converted to Object Code 6139.

6135 UNASSIGNED - LOCALLY DEFINED EMPLOYEE ALLOWANCES

This locally defined code is not used at this time.

6136 CELLULAR TELEPHONE - LOCALLY DEFINED EMPLOYEE ALLOWANCES

This code is used to classify allowance paid to compensate employees for cellular telephone costs incurred for which the employee is not required to render a detailed accounting. For PEIMS reporting, this account is converted to Object Code 6139.

6137-6138 UNASSIGNED - LOCALLY DEFINED EMPLOYEE ALLOWANCES

These locally defined codes are not used at this time.

R 6139 EMPLOYEE ALLOWANCES

This code is used to classify allowances paid to compensate employees for costs incurred for which the employee is not required to render a detailed accounting. Examples include:

Object 6139 Expenditures to Include:	Object 6139 Expenditures to
* Automobile allowances * Housing allowances * Cell phone allowance * Uniform and meal allowance * In-kind payments unless exempted under Internal Revenue Service (IRS)	Mileage reimbursement for travel for actual miles driven (Object 641X)

In-kind payments such as rent-free housing or employer-furnished automobiles are to be debited to this account and credited to the appropriate revenue account 5743, Rent or account 5749, Other Revenue from Local Sources.

Questions regarding taxable income for the employee for these allowances should be directed to the Internal Revenue Service.

See Other Tax Issues section for further guidance.

6141-6149 EMPLOYEE BENEFITS

Employee benefits are those amounts paid by the school district to provide benefits to employees. This does not include the amount deducted from the employee's salary or wages, which are considered employee contributions toward a benefit.

R 6141 SOCIAL SECURITY/MEDICARE

This code is used to classify expenditures/expenses required to provide employee benefits under the Federal Social Security program. This excludes employee contributions.

R 6142 GROUP HEALTH AND LIFE INSURANCE

This code is used to classify expenditures/expenses made to provide personnel with group health and life insurance benefits. This excludes employee contributions but includes benefit amounts transferred to an Internal Service Fund.

R 6143 WORKERS' COMPENSATION

This code is used to classify expenditures/expenses made to provide personnel with workers' compensation benefits. This includes benefit amounts transferred to an Internal Service Fund. There are no employee contributions.

R 6144 TEACHER RETIREMENT/TRS CARE - ON-BEHALF PAYMENTS

This code is used to classify expenditures/expenses from "On-Behalf" payments of matching teacher retirement paid for active members of the school district in accordance with GASB Statement No. 24. A school district contributes matching funds for personnel funded from federal sources and, if applicable, statutory minimum funds for qualifying personnel. The school district also provides certain employer contributions for the retired teachers' health insurance plan (TRS Care). The state provides all other matching funds on behalf of members. The amount that the state provides in excess of school district contributions are to be recorded here. An equal revenue amount should be recorded in account 5831, Teacher Retirement - On-Behalf Payments.

Medicare Part D payments made by the federal government to TRS are also recorded to this account with an equal revenue amount to account 5831, Teacher Retirement — On-Behalf Payments. See sections 1.2.5.2 and 1.3.3 for additional information.

R 6145 UNEMPLOYMENT COMPENSATION

This code is used to classify expenditures/expenses made to provide personnel with unemployment compensation. This includes benefit amounts transferred to an Internal Service Fund. There are no employee contributions.

R 6146 TEACHER RETIREMENT/TRS CARE

This code is used to classify expenditures/expenses made from local, state and federal program funds and/or private grants to pay state matching of teacher retirement on the above state minimum contribution or the required matching amount from federal funds. Also included in this account is any employer contribution for the retired teachers' health insurance plan.

R 6147 PENSION EXPENSE

This code is used for expenses related to pensions as designated by TEA.

6148 UNASSIGNED - LOCALLY DEFINED EMPLOYEE BENEFITS

This locally defined code is not used at this time.

R 6149 EMPLOYEE BENEFITS

This code is used to classify expenditures/expenses made to provide personnel with other employee benefits not detailed above. This excludes employee contributions but includes any benefit amounts transferred to an Internal Service Fund.

615X-619X RESERVED FOR FUTURE STATE DEFINITION

These codes are reserved for future state designation and are not to be used by the school district.

6200 Professional and Contracted Services

The major account classification is used to record expenditures/expenses for services rendered to the school district by firms, individuals and other organizations. This includes services provided by internal service funds unless the internal service fund is used to account for employee benefits. Internal service fund expenditures/expenses for employee benefits, such as health insurance, are to be classified to the appropriate code in the 6100 series of accounts. Normally, professional and contracted services represent a complete service that is rendered for the school district, and no attempt should be made to separate labor from supplies.

6210-6219 PROFESSIONAL SERVICES

This code is used to classify expenditures/expenses for professional services rendered by personnel who are not on the payroll of the school district, including all related expenses covered by the professional services contract.

R 6211 LEGAL SERVICES

This code is used to classify fees, associated travel and other related costs for legal services. However, legal fees, associated travel and other costs related to the collection of taxes are to be classified in account 6213, Tax Appraisal and Collection. Delinquent tax collection fees that are charged as "costs" to the taxpayer and paid to an attorney are to be treated as a liability in account 2110, Accounts Payable, not as an expenditure. All expenditures/expenses coded to object code 6211 are to be coded to function 41, General Administration

R 6212 AUDIT SERVICES

This code is used to classify fees, associated travel and other related costs for audit services. All expenditures/expenses coded to object code 6212 are to be coded to function 41, General Administration.

R 6213 TAX APPRAISAL AND COLLECTION

This code is used to classify fees, associated travel, and other related costs for the appraisal of property and the collection of taxes, including attorney fees directly related to the collection of taxes. This account is also to be used by the school district to record its pro rata share of the administrative cost of the Consolidated Taxing District. Delinquent tax collection fees that are charged as "costs" to the taxpayer and paid to an attorney are to be treated as a liability in account 2110, Accounts Payable, not as an expenditure. This code is only to be used in the General Fund. If payments are made to another governmental entity, function code 99 (Other Intergovernmental Charges) should be used; otherwise, function code 41 (General Administration) should be used.

R 6214 LOBBYING (EFFECTIVE FISCAL YEAR 2008-09)

This code is used to classify fees, associated travel and other related costs for lobbying services. Refer to the Texas Ethics Commission for guidelines regarding what is lobbying.

6215 RESERVED FOR FUTURE STATE DEFINITION

This code is reserved for future state designation and is not to be used by the school district.

6216 VISITING TEAMS - LOCALLY DEFINED PROFESSIONAL SERVICES

This code is used to classify fees and other related costs for visiting teams including athletic event gate proceeds. For PEIMS reporting, these accounts are converted to Object Code 6219.

6217 EVENT SERVICES - LOCALLY DEFINED PROFESSIONAL SERVICES

This code is used to classify fees and other related costs for events such as non-employee game help. For PEIMS reporting, these accounts are converted to Object Code 6219.

6218 SECURITY SERVICES - LOCALLY DEFINED PROFESSIONAL SERVICES

This code is used to classify fees and other related costs for security services provided by nonemployees or contracted services. For PEIMS reporting, these accounts are converted to Object Code 6219.

R 6219 PROFESSIONAL SERVICES

This code is used to classify expenditures/expenses for professional services rendered by personnel who are not on the payroll of the school district. <u>Government Code 2254.002</u> defines professional services to be the following:

Architecture

Optometry

Landscape architecture

Professional engineering

Land surveying

Real estate appraising

Medicine

Professional nursing

Accounting (audit services belong in object code 6212)

These professionals are required to be licensed or registered with the state. Professional services are delivered by an independent contractor (individual, entity or firm) that offers its services to the public. Such services are paid on a fee basis for specialized services that are usually considered to be temporary or short-term in nature, normally in areas that supplement the expertise of the school district. This includes all related expenditures/expenses covered by a professional services contract, if the contracted service is not detailed in object codes 6211 through 6214.

This does not include any costs required to be capitalized as ancillary charges necessary to place the asset into service. Those costs should be recorded in the appropriate 6600 series capital outlay object codes.

6220-6229 TUITION AND TRANSFER PAYMENTS

Tuition payments are made when the school district pays for tuition to institutions of higher education on behalf of a staff member or a student. Transfer payments are made when the school district pays for students to attend another school district, either private or public.

${\cal R}$ 6221 STAFF TUITION AND RELATED FEES - HIGHER EDUCATION

This code is used to classify expenditures/expenses for services rendered by institutions of higher learning for the benefit of school district personnel. Expenditures/expenses classified in this account are excluded from the calculation of indirect cost rates.

\mathcal{R} 6222 STUDENT TUITION - PUBLIC SCHOOLS

This code is used to classify expenditures/expenses for tuition if a school district is under contract with public schools to provide instructional services to students. This includes payments made to school districts under Section 29,201, TEC, Public Education Grant Program (Function Code 94), and transfer students under Section 21.082 of the TEC where one school district transfers entire grades of students to another school district.

${\cal R}$ 6223 STUDENT TUITION - OTHER THAN TO PUBLIC SCHOOLS

This code is used to classify expenditures/expenses for tuition if a school district is under contract with an institution of higher learning or with non-public schools to provide instructional services to students. This includes payments made to Juvenile Justice Alternative Education Programs (Function Code 95).

R 6224 STUDENT ATTENDANCE CREDITS

This code is used to classify expenditures/expenses for the purchase of tuition credits from the state or from other school districts under Subchapter 5 D and/or E, Chapter 41, Texas Education Code (TEC). This code may only be used with Function Code 91, Contracted Instructional Services between Public Schools.

6225-6226 RESERVED FOR FUTURE STATE DEFINITION

These codes are reserved for future state designation and are not to be used by the school district.

6227-6228 UNASSIGNED - LOCALLY DEFINED TUITION AND TRANSFER PAYMENTS

These locally defined codes are not used at this time.

${\cal R}$ 6229 TUITION AND TRANSFER PAYMENTS

This code is used to classify expenditures/expenses for tuition and transfer payments not detailed above.

6230-6239 EDUCATION SERVICE CENTER SERVICES

Each school district is a member of an education service center that provides various services to the school districts. The function code in conjunction with the expenditure object code defines the type of service provided.

6231-6233 RESERVED FOR FUTURE STATE DEFINITION

These codes are reserved for future state designation and are not to be used by the school district.

6234-6238 UNASSIGNED - LOCALLY DEFINED EDUCATION SERVICE CENTER SERVICES

These locally defined codes are not used at this time.

R 6239 EDUCATION SERVICE CENTER SERVICES

This code is used to classify all contracted services provided by the education service center. Included in this account are:

- * Data processing services
- * Accounting services
- * Media services
- * Special education services
- * Career and Technical education services
- * Staff development
- * Curriculum development
- * Drug training
- * Grant writing services, etc. that the education service center provides to school districts

This does not include supplies (which should be charged to the appropriate supply account) purchased under a purchasing agreement with an education service center, but does include a fee assessed for providing the service.

6240-6249 CONTRACTED MAINTENANCE AND REPAIR SERVICES

These expenditure object codes are used to classify expenditures/expenses for maintenance and repair services rendered by firms, individuals, or other organizations, other than the school district. Maintenance and repair services are for normal upkeep, repair and minor restorations, but do not include such costs as new building construction, renovating and remodeling of buildings, etc. When contracted maintenance and repair services are rendered, the total cost of the service, including labor and parts, is to be included in the appropriate contracted services account. Maintenance contracts are to be included in the appropriate expenditure object codes defined below.

6241-6243 RESERVED FOR FUTURE STATE DEFINITION

These codes are reserved for future state designation and are not to be used by the school district.

6244 UNASSIGNED - LOCALLY DEFINED CONTRACTED MAINTENANCE AND REPAIR

This locally defined code is not used at this time.

6245 VEHICLES - CONTRACTED MAINTENANCE AND REPAIR LOCALLY DEFINED

This code is used to classify expenditures/expenses for normal contracted maintenance and repair of vehicles. For PEIMS reporting, this account is converted to Object Code 6249.

6246 UNASSIGNED - LOCALLY DEFINED CONTRACTED MAINTENANCE AND REPAIR

This locally defined code is not used at this time.

6247 BUILDINGS - LOCALLY DEFINED CONTRACTED MAINTENANCE AND REPAIR

This code is used to classify expenditures/expenses for contracted maintenance and repair for normal upkeep of buildings and grounds. This includes contracted costs of maintenance for buildings including heating, ventilation, air conditioning, and any related maintenance agreements. For PEIMS reporting, this account is converted to Object Code 6249

6248 UNASSIGNED - LOCALLY DEFINED CONTRACTED MAINTENANCE AND REPAIR

This locally defined code is not used at this time.

R 6249 CONTRACTED MAINTENANCE AND REPAIR

This code is used to classify expenditures/expenses for normal contracted maintenance and repair of items.

Object 6249 Expenditures to Include:	Object 6249 Expenditures to Exclude:
This includes expenditures/expenses for normal contracted upkeep, repairs, maintenance and renovation of: * Office equipment * Furniture * Computers * Copiers * District-owned telephone systems * Facsimile machines * Software upgrades * Maintenance agreement fees * Other equipment when the repairs are provided by an outside individual or firm	* Purchase of furniture, technology equipment, software, and capital outlay items (Object 6399 or 66XX) * Purchase of site licenses, single user software, etc. (Object 6399, or 6659)

For vehicles, this includes expenditures/expenses for normal upkeep and contracted repair of vehicles, including buses, maintenance vehicles, driver education vehicles and any other vehicles used by school district staff or students.

For buildings and grounds, this includes expenditures/expenses for normal upkeep of buildings and grounds. This includes contracted costs of maintenance for buildings including heating, ventilation, air conditioning, and any related maintenance agreements. Services may be provided on an on-call basis or within the terms of a maintenance agreement.

6250-6259 UTILITIES

Utilities are comprised of water, electricity, gas for heat, cooking and cooling, ongoing telephone (including telecommunications and cellular telephones) and facsimile charges.

6251-6254 RESERVED FOR FUTURE STATE DEFINITION

These codes are reserved for future state designation and are not to be used by the school district.

6255 WATER / SEWER - LOCALLY DEFINED UTILITIES

This code is used to classify expenditures/expenses for water, wastewater treatment, and sanitation (garbage disposal). For PEIMS reporting, these accounts are converted to Object Code 6259.

6256 TELEPHONE / FAX / TELECOM - LOCALLY DEFINED UTILITIES

This code is used to classify expenditures/expenses for telephone services and telecommunication charges for cellular telephones, pagers, modem line charges, facsimile charges, etc. For PEIMS reporting, these accounts are converted to Object Code 6259.

6257 ELECTRICITY - LOCALLY DEFINED UTILITIES

This code is used to classify expenditures/expenses for electricity. For PEIMS reporting, these accounts are converted to Object Code 6259.

6258 GAS FOR HEATING AND COOLING - LOCALLY DEFINED UTILITIES

This code is used to classify expenditures/expenses for natural gas, propane, coal and any other fuel used for the heating and cooling of buildings. For PEIMS reporting, these accounts are converted to Object Code 6259.

R 6259 UTILITIES

This code is used to classify expenditures/expenses for utilities. All expenditures/expenses coded to object code 6259 are to be coded to either function 51, Facilities Maintenance and Operations or 81, Facilities Acquisition and Construction. This includes:

- * Water, wastewater treatment, and sanitation (garbage disposal)
- * Telephone services and telecommunication charges for cellular telephones, pagers, modem line charges, facsimile charges, etc.
- * Electricity
- * Natural gas, propane, coal and any other fuel used for the heating and cooling of buildings

6260-6269 RENTALS - OPERATING LEASES

These codes are used to record expenditures/expenses for renting or leasing either equipment or property under operating lease agreements. Refer to the Debt section (Other Types of Debt) for further quidance.

6261-6263 RESERVED FOR FUTURE STATE DEFINITION

These codes are reserved for future state designation and are not to be used by the school district.

6264 COPIER RENTAL - LOCALLY DEFINED RENTALS - OPERATING LEASES

This code is used to classify expenditures/expenses for rentals under operating leases for copiers. For PEIMS reporting, these accounts are converted to Object Code 6269.

6265 CHARTER BUSES - LOCALLY DEFINED RENTALS - OPERATING LEASES

This code is used to classify expenditures/expenses for rentals under operating leases for chartered buses. For PEIMS reporting, these accounts are converted to Object Code 6269.

6266-6268 UNASSIGNED - LOCALLY DEFINED RENTALS - OPERATING LEASES

These locally defined codes are not used at this time.

R 6269 RENTALS - OPERATING LEASES

This code is used to classify expenditures/expenses for other rentals - operating leases. This includes, but is not limited to, rental or lease of:

- * Furniture
- * Computers
- * Telecommunications equipment
- * Audio-visual equipment
- * Vehicles (including buses)
- * Land
- * Buildings
- * Space in buildings
- * Grounds

627X -628X RESERVED FOR FUTURE STATE DEFINITION

These codes are reserved for future state designation and are not to be used by the school district.

6290 - 6299 MISCELLANEOUS CONTRACTED SERVICES

The following object codes are used to classify expenditures/expenses for miscellaneous contracted services not included above.

${\cal R}$ 6291 CONSULTING SERVICES (EFFECTIVE FISCAL YEAR 2008-09); SEPTEMBER 1 OR JULY 1 DEPENDING ON FISCAL YEAR END)

This code is used to classify expenditures/expenses for consulting services. Consulting services refer to the practice of helping districts to improve performance through analysis of existing problems and development of future plans. Consulting may involve the identification and cross-fertilization of best practices, analytical techniques, change management and coaching skills, technology implementations, strategy development, or operational improvement. Consultants often rely on their outsider's perspective to provide unbiased recommendations. They generally bring formal frameworks or methodologies to identify problems or suggest more effective or efficient ways of performing tasks. Consulting services cover all functional areas such as instruction, curriculum, and administration.

Consulting does not include a routine service/activity that is necessary to the functioning of a school district's programs, such as hiring additional people on contract to supplement present staff. It also does not apply to services provided to conduct organized activities (such as training or other similar educational activities.)

- * Professional services are coded to 6219.
- * Education Service Center services are coded to 6239.
- * Normal contracted maintenance and repair of items is coded to 6249.
- * Other miscellaneous services would be coded to 6299.

6292-6293 RESERVED FOR FUTURE STATE DEFINITION

These codes are reserved for future state designation and are not to be used by the school district.

6294-6298 UNASSIGNED - LOCALLY DEFINED MISCELLANEOUS CONTRACTED SERVICES

These locally defined codes are not used at this time.

R 6299 MISCELLANEOUS CONTRACTED SERVICES

This code is used to classify expenditures/expenses for miscellaneous contracted services not specified elsewhere.

6300 Supplies and Materials Accounts

This major classification includes all expenditures/expenses for supplies and materials.

6310-6319 SUPPLES AND MATERIALS FOR MAINTENANCE AND/OR OPERATIONS

This group of accounts is used to classify expenditures/expenses for supplies and materials necessary to maintain and/or operate furniture, computers, equipment (including telecommunications equipment), vehicles, grounds and facilities of the school district. Normally expenditures/expenses in this group of accounts arise when school district employees purchase supplies for use by the school district as opposed to supplies that are provided by a contractor as part of a contracted service.

R 6311 GASOLINE AND OTHER FUELS FOR VEHICLES (INCLUDING BUSES)

This code is used to classify expenditures/expenses for gasoline, motor oil and other fuels required for operating vehicles.

6312-6314 RESERVED FOR FUTURE STATE DEFINITION

These codes are reserved for future state designation and are not to be used by the school district.

6315-6318 UNASSIGNED - LOCALLY DEFINED SUPPLIES FOR MAINTENANCE AND/OR OPERATIONS

These locally defined codes are not used at this time.

R 6319 SUPPLIES FOR MAINTENANCE AND/OR OPERATIONS

This code is used to classify expenditures/expenses for supplies and materials necessary for maintenance and/or operations not detailed above. Expenditures/expenses in this account include, but are not limited to:

- * Janitorial or custodian supplies
- * Building maintenance supplies for minor repairs and upkeep by maintenance staff
- * Supplies for upkeep of furniture and equipment

6320-6329 TEXTBOOKS AND OTHER READING MATERIALS

This group of accounts is used to classify expenditures/expenses for textbooks purchased by the school district and magazines, periodicals, newspapers and reference books that are placed in the classroom or in an office. Expenditures/expenses in this group of accounts do not meet the capitalization criteria.

R 6321 INSTRUCTIONAL MATERIALS (FORMERLY TEXTBOOKS)

This code is used to classify expenditures/expenses for textbooks purchased by the school district and furnished free to students, certain classes or grades.

6322-6324 RESERVED FOR FUTURE STATE DEFINITION

These codes are reserved for future state designation and are not to be used by the school district.

6325-6328 UNASSIGNED - LOCALLY DEFINED READING MATERIALS

These locally defined codes are not used at this time.

R 6329 READING MATERIALS

This code is used to classify all expenditures/expenses for magazine subscriptions and newspaper subscriptions that are placed in classrooms, offices or libraries. Also included are reference books and other reading materials placed in a classroom or office that are not cataloged and controlled by the library. Additionally, this code also includes library books and media that do not meet the capitalization criteria of the school and have a per unit value of less than \$5,000 and/or a useful life of one year or less.

6330-6339 TESTING MATERIALS

This group of accounts is used to classify expenditures/expenses for testing materials such as test booklets. Test scoring is not to be classified here, but rather, in the 6200 series of accounts, Professional and Contracted Services.

6331-6333 RESERVED FOR FUTURE STATE DEFINITION

These codes are reserved for future state designation and are not to be used by the school district.

6334-6338 UNASSIGNED - LOCALLY DEFINED TESTING MATERIALS

These locally defined codes are not used at this time.

R 6339 TESTING MATERIALS

This code is used to classify expenditures/expenses for testing materials including test booklets.

6340-6349 FOOD SERVICE AND OTHER RESALE ITEMS

These expenditure object codes are used to classify supplies and materials for the operation of the food service program of the school district. Also included are items for sale through vending machines, school stores, etc., that are not related to the regular food service program. These items for resale are classified in Function 36, Co-curricular/Extracurricular Activities.

R 6341 FOOD

This code is used to classify expenditures/expenses for food, including related costs such as transportation, handling, processing, etc.

\mathcal{R} 6342 NON-FOOD

This code is used to classify expenditures/expenses for non-food items such as napkins, straws, brooms, etc.

\mathcal{R} 6343 ITEMS FOR SALE

This code is used to classify expenditures/expenses for such items as soft drinks, food, or other goods to be sold through vending machines, school stores, etc., not related to the regular food service program.

R 6344 USDA COMMODITIES

This code is used to classify the costs of commodities. The portion of expenditures/expenses attributed to the USDA value of commodities in this account should agree with the revenue realized in account 5923, USDA commodities for school districts that utilize the General Fund or Special Revenue Fund. For school districts utilizing an Enterprise Fund, non-operating revenue account 7954, USDA commodities is to be used.

- * Purchased products for which you receive no USDA commodity equivalent. An example of products that a school would purchase commercially but would not receive as a USDA commodity would be condiments such as catsup and mustard. It is suggested that you base the inventory value for such items on the net purchase price for that item.
- * USDA commodity products for which you purchase no commercial equivalent. Examples of USDA commodities that schools receive but usually do not purchase commercially include pouched salmon, frozen diced chicken and prune puree. TDHS will continue to provide you with the value of USDA commodities, which is based on the actual cost per pound.
- * Products that you purchase as well as receive as commodities. Canned fruits and vegetables are examples of such products. You may base the value of these products on the net cost to purchase such products, on the commodity value provided by TDHS, or you could also use an average of weighted average of the two values.

6345-6347 RESERVED FOR FUTURE STATE DEFINITION

These codes are reserved for future state designation and are not to be used by the school district.

6348 UNASSIGNED - LOCALLY DEFINED FOOD SERVICE SUPPLIES

This locally defined code is not used at this time.

R 6349 FOOD SERVICE SUPPLIES

This code is used to classify miscellaneous food service supplies not specifically defined elsewhere.

635X-638X RESERVED FOR FUTURE STATE DEFINITION

These codes are reserved for future state designation and are not to be used by the school district.

6390-6399 SUPPLIES AND MATERIALS - GENERAL

These expenditure object codes are used to classify general supplies and materials not specified in other supplies and materials accounts.

6391-6394 RESERVED FOR FUTURE STATE DEFINITION

These codes are reserved for future state designation and are not to be used by the school district.

6395 RECYCLING - LOCALLY DEFINED SUPPLIES AND MATERIALS

This code is used to classify expenditures/expenses related to recycling. For PEIMS, this account is converted to Object Code 6399.

6396 OBSOLETE INVENTORY - LOCALLY DEFINED SUPPLIES AND MATERIALS

This code is used, at the option of the school district, to classify expenditures/expenses related to obsolete inventory. For PEIMS, this account is converted to Object Code 6399.

6397 FURNITURE & EQUIPMENT LESS THAN \$5,000 - LOCALLY DEFINED SUPPLIES AND MATERIALS

This code is used, at the option of the school district, to classify expenditures/expenses for furniture and equipment with a unit cost of more than \$500 (except for technology equipment: \$100-\$5,000) but less than \$5,000, necessary for the instruction process and/or for administration. For PEIMS, this account is converted to Object Code 6399.

6398 UNASSIGNED - LOCALLY DEFINED SUPPLIES AND MATERIALS

This locally defined code is not used at this time.

R 6399 GENERAL SUPPLIES

This code is used to classify expenditures/expenses for those items of relatively low unit cost (even though used in large quantities) necessary for the instruction process and/or for administration.

Object 6399 Expenditures to Include:	Object 6399 Expenditures to Exclude:
 * Consumable teaching and office items such as paper, pencils, forms, postage, etc. * Workbooks * Audio-visual aids such as filmstrips, VCR tapes, CD/DVD disks, diskettes, computer tapes, software * Site licenses, single use software that has a perunit cost of less than \$5,000 * Supplies for a satellite dish and other supplies for technology 	* Purchase of furniture, technology equipment, software, and capital outlay items having a perunit cost of \$5,000 or more (Object 6639) * Items that don't meet the individual \$5,000 capital asset criteria, but by school district policy are defined to be a capital asset or aggregated items equal or exceed \$5,000 (example: library books) (Object 6649 or 6669)

Certain items, such as software, mentioned in this definition may be recorded under the 666X account series according to local policies for capitalization. See Capital Assets section for additional clarification. Any local option codes that are used at the local option are to be converted to account 6399 for PEIMS reporting.

6400 OTHER OPERATING COSTS

This major classification is used to classify expenditures/expenses for items other than Payroll Costs, Professional and Contracted Services, Supplies and Materials, Debt Service and Capital Outlay that are necessary for the operation of the school district.

6410-6419 TRAVEL, SUBSISTENCE AND STIPENDS

These expenditure object codes are to be used to classify travel, subsistence and stipends to both employees and non-employees.

${\cal R}$ 6411 TRAVEL AND SUBSISTENCE - EMPLOYEE ONLY

This code is used to classify the cost of transportation, meals, room, and other expenses associated with traveling on official school business. Travel expenses must conform to IRS and OMB Circular A-87 regulations. Any travel reimbursed from state funds and federal funds that are received from the Texas Education Agency must comply with the general appropriations act. The cost of employee travel also includes any registration fees associated with attending conferences, including seminars, in-service training, etc. Membership dues are classified in account 6495, Dues.

R 6412 TRAVEL AND SUBSISTENCE - STUDENTS

This code is used to classify the cost of transportation (rental of vans, buses and other vehicles), meals, participation fees, room, and other expenses associated with students traveling for school sponsored events. (Do not use function 34)

\mathcal{R} 6413 STIPENDS - NON-EMPLOYEES

This code is used to classify stipends paid to individuals not employed by the paying agency for allowances related to and/or for participation in organizational controlled or directed activities. Expenditures/expenses relating to travel for individuals not employed by the school district should be classified in account 6419, Travel and Subsistence. Expenditures/expenses classified in this account are excluded from the calculation of indirect cost.

6414-6416 RESERVED FOR FUTURE STATE DEFINITION

These codes are reserved for future state designation and are not to be used by the school district.

TRAVEL TO AND FROM PRACTICE - LOCALLY DEFINED TRAVEL AND SUBSISTENCE

This code is used, at the option of the school district, to classify the expenditures/expenses for student transportation to and from athletic practice sites for middle and high school students. For PEIMS, these accounts are converted to Object Code 6419.

6418 UNASSIGNED - LOCALLY DEFINED TRAVEL AND SUBSISTENCE

This locally defined code is not used at this time.

R 6419 TRAVEL AND SUBSISTENCE - NON-EMPLOYEES

This code is used to classify the cost of transportation, meals, room and other expenses associated with traveling on official school business not specified elsewhere. This includes expenditures/expenses for the following groups:

- Travel for individuals not employed by the school district This includes travel expenses incurred while traveling to school district authorized activities, including transportation expenditures/expenses paid:
- * To parents
- * For board member travel
- * For individuals not employed by the paying agency for allowances related to and/or for participation in organizational controlled or directed activities

Registration fees associated with attending conferences, including seminars, inservice training, etc. are also classified in this account. Travel expenses must conform to IRS and OMB Circular A-87 regulations and any travel reimbursed from state funds and federal funds that are received from the Texas Education Agency must comply with the general appropriations act.

6420-6429 INSURANCE AND BONDING COSTS

These codes are used to classify expenditures/expenses for insurance and bonding costs. Property insurance should be classified in Function 51, Facilities Maintenance and Operations, including building insurance and property insurance for band and athletic/UIL equipment. Other types of insurance are to be classified in the appropriate function. For example, insurance to cover student injuries that take place while participating in athletics are classified in Function 36, Co-curricular/Extracurricular Activities. Textbook custodian and administrative bonding expenses are classified in Function 41, General Administration.

School bus driver bonding and liability insurance are classified in Function 34, Student (Pupil) Transportation.

6421-6424 RESERVED FOR FUTURE STATE DEFINITION

These codes are reserved for future state designation and are not to be used by the school district.

6425-6426 UNASSIGNED - LOCALLY DEFINED INSURANCE AND BONDING COSTS

These locally defined codes are not used at this time.

6427 LIABILITY INSURANCE - LOCALLY DEFINED INSURANCE AND BONDING COSTS This code is used, at the option of the school district, to classify costs for liability insurance. For

This code is used, at the option of the school district, to classify costs for liability insurance. For PEIMS, these accounts are converted to Object Code 6429.

6428 PROPERTY INSURANCE - LOCALLY DEFINED INSURANCE AND BONDING COSTS

This code is used, at the option of the school district, to classify costs for property insurance. For PEIMS, these accounts are converted to Object Code 6429.

${\cal R}$ 6429 INSURANCE AND BONDING COSTS

This code is used to classify costs for insurance, including property insurance, liability insurance, bonding costs, athletic insurance, etc.

6430-6439 ELECTION COSTS

These codes are used to classify expenditures/expenses for conducting an election. The costs of printing ballots, election officials who are not school district employees and legal notices, etc., are to be charged to this classification.

6431-6433 RESERVED FOR FUTURE STATE DEFINITION

These codes are reserved for future state designation and are not to be used by the school district.

6434-6438 UNASSIGNED - LOCALLY DEFINED ELECTION COSTS

These locally defined codes are not used at this time.

R 6439 ELECTION COSTS

This code is used to classify expenditures/expenses to cover costs incurred in connection with elections, including election officials who are not school district employees, legal notices, etc.

6440-6449 DEPRECIATION EXPENSE OF PROPRIETARY AND NONEXPENDABLE TRUST FUNDS

These codes are used to classify depreciation expense of capital assets in the Proprietary Fund Types or Nonexpendable Trust Funds of a school district. Capital assets of the Governmental Fund Types and Expendable Trust Funds are not depreciated.

6441-6443 RESERVED FOR FUTURE STATE DEFINITION

These codes are reserved for future state designation and are not to be used by the school district.

6444-6448 UNASSIGNED - LOCALLY DEFINED DEPRECIATION EXPENSE

These locally defined codes are not used at this time.

R 6449 DEPRECIATION EXPENSE

This code is used to classify depreciation expense of capital assets owned by Proprietary Fund Types or Nonexpendable Trust Funds.

645X-648X RESERVED FOR FUTURE STATE DEFINITION

These codes are reserved for future state designation and are not to be used by the school district.

6490-6499 MISCELLANEOUS OPERATING COSTS

These codes are used to classify expenditures/expenses for operating costs not mentioned above.

6491 STATUTORILY REQUIRED PUBLIC NOTICES

This code is used to classify expenditures/expenses to publish all statutorily required public notices in the newspaper by the school district or their representative.

R 6492 PAYMENTS TO FISCAL AGENTS OF SHARED SERVICES ARRANGEMENTS

This code is used to classify expenditures/expenses for amounts paid to a fiscal agent of a shared services arrangement in which the school district is a participant. The expenditure is to be classified in Function 93, Payments to Fiscal Agent/Member Districts of Shared Services Arrangements.

R 6493 PAYMENTS TO MEMBER DISTRICTS OF SHARED SERVICES ARRANGEMENTS

This code is used to classify expenditures/expenses for amounts paid to a member district of a shared services arrangement in which the school district is a participant. The expenditure is to be classified in Function 93, Payments to Fiscal Agent/Member Districts of Shared Services Arrangements.

RECLASSIFIED TRANSPORTATION EXPENDITURES/EXPENSES

This code can be used as an option to identify expenditures/expenses for transportation costs other than those incurred for the purpose of transporting students to and from school. Expenses from various expenditure object codes for salaries, fuel, etc., in Function 34 (Student Transportation) should be reclassified to this expenditure object

code with the appropriate function assigned. Examples of such costs include those associated with field trips (Function 11) and co-curricular/extracurricular activities (Function 36). Identification of the costs of transporting students for any purpose other than to and from school is required under Section 34.010, TEC.

R 6495 DUES - (EFFECTIVE FISCAL YEAR 2008-09)

This code is used to identify expenditures/expenses for dues paid to clubs, committees, or other organizations. Examples of organizations are TASA, TASP, TASB, Lions Club, Rotary Club, local chambers of commerce and other associations. This

does not include any registration fees associated with attending conferences or seminars, which are coded to account 6411. Dues paid on behalf of an employee should be coded to that employee's function code; dues paid on behalf of the district should be coded to function 41. Prior to this change, dues were included in object code 6499.

6496 RESERVED FOR FUTURE STATE DEFINITION

This code is reserved for future state designation and is not to be used by the school district.

6497 FEES - LOCALLY DEFINED MISCELLANEOUS OPERATING COSTS (CHANGE

EFFECTIVE 2008-09)

This code is used, at the option of the school district, to classify expenditures/expenses for fees not classified under the Object 6495 Dues. For PEIMS, these accounts are converted to Object Code 6499.

6498 STUDENT AWARDS AND INCENTIVES - LOCALLY DEFINED MISCELLANEOUS OPERATING COSTS

This code is used, at the option of the school district, to classify expenditures/expenses for student awards and incentives such as prizes for students. For PEIMS, these accounts are converted to Object Code 6499.

R 6499 MISCELLANEOUS OPERATING COSTS

This code is used to classify expenditures/expenses for all other operating costs not mentioned above. This account includes:

- * Fees and dues (not associated with travel)
- * Awards
- * Bid notices
- * Graduation expenses
- * Food/refreshments for school-related meetings
- * Newspaper advertisements, etc.
- * Dues are to be coded to object code 6495 effective for the 2008-09 fiscal year

Any local option codes that are used at the local option are to be converted to account 6499 for PEIMS reporting.

6500 DEBT SERVICE ACCOUNTS

This major classification includes all expenditures for debt service. All debt service object codes must be used only with Function 71, Debt Service.

6510-6519 DEBT PRINCIPAL

These expenditure object codes are used to classify all expenditures to retire debt principal in Function 71, Debt Service.

R 6511 BOND PRINCIPAL

This code is used to classify expenditures to retire the principal of bonds.

R 6512 CAPITAL LEASE PRINCIPAL

This code is used to classify expenditures to retire the principal of long-term capital leases.

R 6513 LONG-TERM DEBT PRINCIPAL

This code is used to classify expenditures to retire the principal of long-term debt (except bond and capital lease principal), using dedicated tax proceeds and other revenue. This includes non-voter approved debt repaid using tax proceeds dedicated to debt repayment. Long-term debt is defined as any debt that will not be paid with current available financial resources.

6514-6516 RESERVED FOR FUTURE STATE DEFINITION

These codes are reserved for future state designation and are not to be used by the school district.

6517-6518 UNASSIGNED - LOCALLY DEFINED DEBT SERVICE

These locally defined codes are not used at this time.

R 6519 DEBT PRINCIPAL

This code is used to classify expenditures to retire the principal of debt not specified elsewhere. Any local option codes that are used at the local option are to be converted to account 6519 for PEIMS reporting.

6520-6529 INTEREST EXPENDITURES / EXPENSES

These expenditure object codes are used to classify all interest expenditures/expenses in Function 71, Debt Service.

\mathcal{R} 6521 INTEREST ON BONDS

This code is used to classify expenditures/expenses to pay interest on bonds.

R 6522 CAPITAL LEASE INTEREST

This code is used to classify expenditures/expenses to pay interest on capital leases

\mathcal{R} 6523 INTEREST ON DEBT

This code is used to classify expenditures/expenses to pay interest on debt.

R 6524 AMORTIZATION OF BOND AND OTHER DEBT RELATED COSTS

This code is used to classify expenses in connection with the amortization of bond and other debt issuance costs, including lease-purchase debt issuance costs. Included are amortized deferred gain and loss amounts in connection with the defeasance of bonds.

${\cal R}$ 6525 AMORTIZATION OF PREMIUM AND DISCOUNT ON ISSUANCE OF BONDS

This code is used to classify expenses amortized as debt premium and/or discount in connection with the issuance of debt.

6526 RESERVED FOR FUTURE STATE DEFINITION

This code is reserved for future state designation and is not to be used by the school district.

6527-6528 UNASSIGNED - LOCALLY DEFINED INTEREST EXPENDITURES/EXPENSES

These locally defined codes are not used at this time.

R 6529 INTEREST EXPENDITURES/EXPENSES

This code is used to classify expenditures/expenses to pay interest not specified elsewhere. Any local option codes that are used at the local option are to be converted to account 6529 for PEIMS reporting.

653X-658X RESERVED FOR FUTURE STATE DEFINITION

These codes are reserved for future state designation and are not to be used by the school district.

6590-6599 OTHER DEBT SERVICE EXPENDITURES/EXPENSES

These object codes are used to classify all debt service expenditures/expenses other than debt principal and interest in Function 71, Debt Service.

6591-6593 RESERVED FOR FUTURE STATE DEFINITION

These codes are reserved for future state designation and are not to be used by the school district.

6594-6598 UNASSIGNED - LOCALLY DEFINED OTHER DEBT SERVICE EXPENDITURES/EXPENSES

These locally defined codes are not used at this time.

R 6599 OTHER DEBT SERVICE FEES

This code is used to classify expenditures/expenses for issuance costs, and/or any allowable fees related to debt service activity, including fiscal agent fees and payment to an escrow agent from sources other than proceeds from the new debt.

6600 CAPITAL OUTLAY-LAND, BUILDINGS AND EQUIPMENT ACCOUNTS

This major classification is used to classify expenditures for capital assets. See Capital Assets section for capital asset requirements.

6610-6619 LAND PURCHASE AND IMPROVEMENT

These expenditure object codes are used to classify the acquisition or major improvement of a school district's land.

6611-6613 RESERVED FOR FUTURE STATE DEFINITION

These codes are reserved for future state designation and are not to be used by the school district.

6614-6618 UNASSIGNED - LAND PURCHASE & IMPROVEMENTS LOCALLY DEFINED

These locally defined codes are not used at this time

 ${\cal R}$ 6619 LAND PURCHASE AND IMPROVEMENT

This code is used to classify expenditures for the purchase of land, land improvements other than buildings and any associated fees. This includes any other costs necessary to alter the land for its intended purpose.

6620-6629 BUILDING PURCHASE, CONSTRUCTION OR IMPROVEMENTS

These expenditure object codes are used to classify the purchase, construction, or substantial improvement of buildings, and any related fees, including architect fees.

6621-6623 RESERVED FOR FUTURE STATE DEFINITION

These codes are reserved for future state designation and are not to be used by the school district.

6624 CONTRACTED CONSTRUCTION IMPROVEMENT - LOCALLY DEFINED BUILDING PURCHASE, CONSTRUCTION OR IMPROVEMENTS

This code is used, at the option of the school district, to classify associated fees and expenditures for construction improvements. For PEIMS, this account is converted to Object Code 6629.

ARCHITECT FEES - LOCALLY DEFINED BUILDING PURCHASE, CONSTRUCTION OR IMPROVEMENTS

This code is used, at the option of the school district, to classify associated architect fees and expenditures to purchase buildings

6626 OTHER PROFESSIONAL FEES - LOCALLY DEFINED BUILDING PURCHASE, CONSTRUCTION OR IMPROVEMENTS

This code is used, at the option of the school district, to classify other professional fees. For PEIMS, this account is converted to Object Code 6629.

PROJECT RELATED CONTRACTOR SERVICES – MISC COSTS - LOCALLY DEFINED BUILDING PURCHASE, CONSTRUCTION OR IMPROVEMENTS

This code is used, at the option of the school district, to project related contractor services—misc. costs. For PEIMS, this account is converted to Object Code 6629

6628 REIMBURSABLE EXPENSES - LOCALLY DEFINED BUILDING PURCHASE, CONSTRUCTION OR IMPROVEMENTS

This code is used, at the option of the school district, to classify associated reimbursable expenditures to purchase buildings or for materials, labor, etc., to construct and remodel buildings. For PEIMS, this account is converted to Object Code 6629.

R 6629 BUILDING PURCHASE, CONSTRUCTIONOR IMPROVEMENTS

This code is used to classify expenditures to purchase buildings or for materials, labor, etc., to construct new buildings. This account also includes expenditures for substantial alteration or remodeling of existing buildings that materially increase building life and/or usefulness. All associated fees are included in this account.

6630-6639 FURNITURE AND EQUIPMENT

This code is used to classify expenditures for the purchase of furniture and equipment having a per-unit cost of \$5,000 or more and a useful life of more than one year as listed below. If the per-unit cost is less than \$5,000 and the district, by policy, elects to capitalize the expenditure, the 6640 series of accounts, Capital Assets - District Defined, should be used

\mathcal{R} 6631 VEHICLES PER UNIT COST OF \$5,000 OR MORE

This code is used to classify expenditures for the purchase of vehicles having a per-unit cost of \$5,000 or more and a useful life of more than one year. If the per-unit cost is less than \$5,000 and the district, by policy, elects to capitalize the expenditure, the 6640 series of accounts, Capital Assets - District Defined, should be used.

6632-6634 RESERVED FOR FUTURE STATE DEFINITION

These codes are reserved for future state designation and are not to be used by the school district.

6635-6638 UNASSIGNED - FURNITURE AND EQUIPMENT LOCALLY DEFINED

These locally defined codes are not used at this time.

R 6639 FURNITURE, EQUIPMENT AND SOFTWARE

This code is used to classify expenditures for all equipment, furniture, technology equipment and capital outlay items having a per-unit cost of \$5,000 or more and a useful life of more than one year not classified elsewhere. Any local option codes that are used at the local option are to be converted to account 6639 for PEIMS reporting.

account 6039 for <u>PLIMS</u> reporting.	
Object 6639 Expenditures to Include:	Object 6639 Expenditures to Exclude:
* Telephone systems * Intercommunication and telecommunication systems * Mainframe and mini-computers * High-capacity copy machines * Purchase of site licenses, single use software, etc., if more than \$5,000 or more per unit costs	* Contract programming non-ownership (Object 6219) * Lease purchases with \$5,000 or more per unit costs (Object 6659) * Maintenance fees and/or upgrades (Object 6249) * Purchase of site licenses, single use software, network fees, etc. (Object 6399 or 6659) * Items that don't meet the individual \$5,000 capital asset criteria, but by school district policy are defined to be a capital asset or aggregated items equal or exceed \$5,000 (example: library books) (Object 6649 or 6669)

6640-6649 CAPITAL ASSETS - DISTRICT DEFINED

These expenditure object codes are used to classify any items that do not meet the individual \$5,000 capital asset criteria, but by school district policy, are required to be recorded as capital assets either (1) when the school district policy requires an item costing less than \$5,000 to be defined as a capital asset; or, (2) when aggregate amounts purchased equal or exceed \$5,000.

These codes are reserved for future state designation and are not to be used by the school district.

R 6641 VEHICLES PER-UNIT COST OF LESS THAN \$5,000

This code is used to classify expenditures for the purchase of vehicles having a per-unit cost of less than \$5,000 and a useful life of more than one year.

6642-6643 RESERVED FOR FUTURE STATE DEFINITION

6644-6648 UNASSIGNED - CAPITAL ASSETS LOCALLY DEFINED

These locally defined codes are not used at this time.

6644-6648 UNASSIGNED - CAPITAL ASSETS LOCALLY DEFINED

These locally defined codes are not used at this time

${\cal R}$ 6649 CAPITAL ASSETS - OTHER - LOCALLY DEFINED GROUPINGS

This code is used at the discretion of the school district, if the school district policy requires the capitalization of items that individually, or as a group, are less than the \$5,000 criterion identified in the 6630 series of accounts. If a school district does not account for these items under object code 6649, then the items are to be classified under object code 6399, General Supplies.

6650-6659 CAPITAL ASSETS UNDER CAPITAL LEASES

These expenditure object codes are used to classify capital assets under capital leases.

R 6651 CAPITAL LEASE OF BUILDINGS

This code is used to classify capitalization of movable buildings and major repairs to buildings under a capital lease arrangement. The contra entry is to other resources.

6652-6653 RESERVED FOR FUTURE STATE DEFINITION

These codes are reserved for future state designation and are not to be used by the school district.

6654-6658 UNASSIGNED - CAPITAL ASSETS UNDER CAPITAL LEASE LOCALLY DEFINED

These locally defined codes are not used at this time.

R 6659 CAPITAL LEASE OF FURNITURE, EQUIPMENT AND SOFTWARE

This code is used to classify capitalization of furniture, equipment and software under a capital lease arrangement. The contra entry is to other resources.

Object 6659 Expenditures to Include:	Object 6659 Expenditures to Exclude:
Lease purchase of: * Telephone systems * Intercommunication and telecommunication systems * Mainframe and mini-computers * High-capacity copy machines * Site licenses and single use software purchase etc., if a lease purchase for \$5,000 or more per unit	* Contract programming non-ownership (Object 6219) * Maintenance fees and/or upgrades (Object 6249) * Purchase of site licenses, single use software, network fees, etc. (Object 6399 if less than \$5,000, or 6669, if in the library)

6660 - 6669 LIBRARY BOOKS AND MEDIA

This account classification is used to account for the acquisition of library books and media that meet the capitalization criteria of the school. Library books and media such as CDs/DVDs, software, learning diskettes and film may be recorded in a capital assets system as a block of items purchased; however, the library should maintain an acquisition ledger that records the detailed cost of each book.

6661-6664 RESERVED FOR FUTURE STATE DEFINITION

These codes are reserved for future state designation and are not to be used by the school district.

6665-6668 UNASSIGNED - LIBRARY BOOKS AND MEDIA LOCALLY DEFINED

These locally defined codes are not used at this time.

${\cal R}$ 6669 LIBRARY BOOKS AND MEDIA

This code is used to classify expenditures for books and film that meet the one year or more useful life criteria; and meets the capitalization criteria of the school or have a per unit value of equal to or greater than \$5,000 whichever is less; (Effective Sept. 1, 2001); and are to be catalogued and controlled by the library. All expenditures/expenses coded to object code 6669 are to be coded to function 12, Instructional Resource

7000 OTHER RESOURCES/NON-OPERATING REVENUE

These detail accounts reflect estimated (budgeted) and incurred (actual) other resources or non- operating revenues. School districts using subsidiary ledgers may, at the local option, use control accounts listed in the general ledger to reflect the summarized balances of the subsidiary ledgers.

7010 ESTIMATED OTHER RESOURCES/NON-OPERATING REVENUES – CONTROL – LOCAL OPTION

This account is debited at the beginning of the period for the amount of other resources or non-operating revenues anticipated (i.e., National School Lunch Program and earnings from temporary investments for Proprietary Fund Types and similar trust funds). The credit entry is to the object code 3700 – Budgetary Fund Balance. At the end of the period, this account is credited when fund balance is debited. This control account is to be used at the option of the school district.

7020 REALIZED OTHER RESOURCES/NON-OPERATING REVENUES – CONTROL – LOCAL OPTION

This account is credited for the total actual other resources or non-operating revenues received or receivable (i.e., National School Lunch Program and earnings from temporary investments for Proprietary Fund Types and similar trust funds) during the period. The postings to the subsidiary ledger detail accounts must be equal to this total other resources/non-operating revenues control account. The debit entry is to cash or an accounts receivable account. At the end of the period this account is closed to fund balance. This control account is to be used at the option of the school district.

7900 OTHER RESOURCES/NON-OPERATING REVENUE

7910-7949 OTHER RESOURCES

Other resources (accounts 7911-7949) includes sale of bonds, sale of real and personal property, proceeds from capital leases, operating transfers in, etc. Such amounts are classified separately from revenues on the statement and revenues and expenditures and changes of fund balance of Governmental Fund Types and Expendable Trust Funds.

R7911 ISSUANCE OF BONDS

This code is used to record the face amount of bonds that are issued.

R7912 SALE OF REAL AND PERSONAL PROPERTY

This code is used to classify amounts received from the sale of land, buildings, equipment, furniture, vehicles, etc., accounted for through Governmental Fund Types and Expendable Trust Funds.

R7913 PROCEEDS FROM CAPITAL LEASES

This code is used to classify amounts (net of initial or down payments) on contracts for capital leases. This represents the remaining balance to be paid at the time the capital lease is entered into. Such amounts are classified as Other Resources, not as revenue.

R 7914 LOAN PROCEEDS – GOVERNMENTAL FUND TYPES AND EXPENDABLE TRUST FUNDS ONLY (NON-CURRENT)

This code is used to classify amounts of proceeds from long-term loans that will not be repaid during the current year. The entire amount of loan proceeds is recorded in this code at the time of receipt. Such receipts are classified as Other Resources and not as revenue.

R7915 OPERATING TRANSFERS IN

This code is used to classify operating transfers from other funds of the school district.

R7916 PREMIUM OR DISCOUNT ON ISSUANCE OF BONDS

This code is used to classify the premium or discount on the issuance of bonds.

R7917 PREPAID INTEREST

This code is used to classify prepaid interest in the connection with the issuance and/or defeasance of bonds.

R7918 SPECIAL ITEMS

This code is used to classify special items in accordance with GASB Statement No. 34. Included are transactions or events within the control of school district administration that are either unusual in nature or infrequent in occurrence, including sale of certain general governmental capital assets; sale or lease of mineral rights, including oil or gas; sale of infrastructure assets; or significant forgiveness of debt by a financial institution.

R7919 EXTRAORDINARY ITEMS

This code is used to classify extraordinary items in accordance with GASB Statement No. 34. Included are transactions or events that are both unusual in nature and infrequent in occurrence, including insurances proceeds to cover significant costs related to a natural disaster caused by fire, flood, tornado, hurricane, or hail storm; insurance proceeds to cover costs related to an environmental disaster; or a large bequest to a small government by a private citizen.

7920-7939 RESERVED FOR FUTURE STATE DEFINITION

These codes are reserved for future state designation and are not to be used by the school district.

7940-7948 OTHER RESOURCES - LOCALLY DEFINED (CONVERT TO OBJECT CODE 7949 FOR PEIMS)

These codes are used, at the option of the school district, to classify other resources not defined elsewhere. For PEIMS reporting, these accounts are converted to account 7949.

R7949 OTHER RESOURCES

This code is used to record other resources not classified above.

7950-7989 NON-OPERATING REVENUES PROPRIETARY FUND TYPES AND SIMILAR TRUST FUNDS ONLY)

Non-operating revenues (accounts 7951-7989) consist of non-operating revenues that are recoded as credits in the accounting period in which they are earned and become measurable. These accounts are closed to fund balance at the end of the accounting period.

R7951 GAIN ON SALE OF REAL AND PERSONAL PROPERTY

This code is used to classify the net gains from the sale of land, buildings, equipment, furniture, vehicles, etc., accounted for through Proprietary Fund Types and similar trust Funds.

R7952 NATIONAL SCHOOL BREAKFAST PROGRAM

This code is used to record non-operating revenues in the enterprise fund for federally funded breakfast program administered by Texas Education Agency. For school districts that utilize the general or special revenue fund to account for the school breakfast program, National School Breakfast Program funds are to be recorded in the revenue code 5921. (10.553)

R7953 NATIONAL SCHOOL LUNCH PROGRAM

This code is used to record not-operating revenues in the enterprise fund for federally-funded lunch program administered by the Texas Education Agency. For school districts that utilize the general or special revenue fund to account for the food service program, National School Lunch Program funds are to be recorded in the revenue code 5922. (10.555)

R7954 UNITED STATES DEPARTMENT OF AGRICULTURE (USDA) COMMODITIES

This code is used to record non-operating revenues in the enterprise fund for USDA commodities used in the school lunch program. Under the consumption method, revenue is realized as commodities are used whereas under the purchase method revenues are realized when commodities are received. Since actual cash is not received, a debit entry is made simultaneously either to expenditure object code 6344, USDA Commodities (purchase method), or an asset code 1310, Inventory – Supplies and Materials (consumption method). For school districts that utilize the general or special revenue fund to account for the food service program, commodities are to be recorded in the revenue code 5923. (10.555)

- Purchased products for which you receive no USDA commodity equivalent. An example of products that a school would purchase commercially but would not receive as a USDA commodity would be condiments such as catsup and mustard. It is suggested that you base the inventory value for such items on the net purchase price for that item.
- USDA commodity products for which you purchase no commercial equivalent. Examples of USDA commodities that schools receive but usually do not purchase commercially include pouched salmon, frozen diced chicken and prune puree. TDHS will continue to provide you with the value of USDA commodities, which is based on the actual cost per pound.
- Products that you purchase as well as receive as commodities. Canned fruits and vegetables are examples of such products. You may base the value of these products on the net cost to purchase such products, on the commodity value provided by TDHS, or you could also use an average of weighted average of the two values.

R7955 EARNINGS FROM TEMPORARY DEPOSITS AND INVESTMENTS

This code is used to record non-operating revenues in the enterprise fund for earnings from temporary deposits and investments. Earnings from investments in the general or special revenue fund are to be recorded in the revenue code 5742.

R7956 INSURANCE RECOVERY

This code is used to record amounts received from insurance companies for the repair or replacement of the insured property for assets of Proprietary Fund Types and similar trust funds.

R7957 CONTRIBUTED CAPITAL

This code is used to record amounts in connection with transactions involving the "invested in capital assets, net of related debt" component of net assets, including transactions to record additional capital assets that are transferred to an enterprise fund.

7958-7979 RESERVED FOR FUTURE STATE DEFINITION

These codes are reserved for future state designation and are not to be used by the school district.

7980-7988 NON-OPERATING REVENUES – LOCALLY DEFINED (CONVERT TO OBJECT CODE 7989

FOR PEIMS)

These codes are used, at the option of the school district, to classify non-operating revenues not defined elsewhere. For PEIMS reporting, these accounts are converted to account 7989.

R7989 OTHER NON-OPERATING REVENUES

This code is used to classify amounts received from other non-operating revenue sources.

7990 RESERVED FOR FUTURE STATE DEFINITION

7991-7999 RESERVED FOR FUTURE STATE DEFINITION

These codes are reserved for future state designation and are not to be used by the school district.

8000 OTHER RESOURCES/NON-OPERATING Expenses

R8911 OPERATING TRANFERS OUT

This code is used to classify operating transfers to other funds of the school district.

R8912 SPECIAL ITEMS

This code is used to classify special items in accordance with GASB Statement No. 34. Included are transactions or events within the control of school district administration that are either unusual in nature or infrequent in occurrence, including special termination benefits resulting from workforce reductions; or costs in connection with an early-retirement program offered to all employees represented in one or more classes of employees.

R8913 EXTRAORDINARY ITEMS

This code is used to classify extraordinary items in accordance with GASB Statement No. 34. Included are transactions or events that are both unusual in nature and infrequent in occurrence, including significant costs related to a natural disaster caused by fire, flood, tornado, hurricane, or hail storm; or costs related to an environmental disaster.

R8949 OTHER USES

This other uses object code is used to record other uses not provided for above. This object code is also used to record amounts refunded to taxpayers as a result of court decisions involving tax rate(s), taxable value(s) and/or levy(ies), if such decisions are rendered after the fiscal year of disputed property tax collection(s), including related penalties and/or interest (refunds occurring during the same fiscal year that disputed property taxes, including related penalties and/or interest, were collected are to be recorded as a debit to the appropriate property tax-related revenue object code, 5711, 5712 and/or 5719, and as a credit to a cash and temporary investments object code and/or an accounts payable object code).

Organization Codes

An organization is a group of employees who are obligated to complete a specific responsibility. Usually, an organization has an identifiable leader or an individual who is accountable for the overall completion of the responsibility.

There are two distinct types of organization units: (1) a campus organization unit, which usually is a group of employees who are obligated to complete the responsibilities of the teaching of, supporting the teaching of and providing the necessary services (such as social services and health services) to a set of students; and (2) an administrative or other organization unit which is a group of people who perform a specific responsibility such as those in the superintendent's office, the school board or those who perform the business functions for the school district. An organization does not necessarily correspond with a physical location. The activity, not the location, defines the organization. For example, a high school computer science class might be taught at the central administration office, in which case, the appropriate high school organization code would be assigned.

Accurate use of organization codes is essential for payroll under function 11, Instruction. School districts are to use organization codes in all functions when a cost is clearly attributable to a specific organization. For those costs that are not clearly attributable to specific organization codes, districts will use organization codes 998 (Unallocated, at the local option) or 999 (Undistributed). Refer to Appendix 6 for a chart depicting required organization accounting by expenditure object code and function. Guidance is provided on other methods of allocating costs other than direct recording in the Cost Accounting section of this module.

CAMPUS ORGANIZATIONS

A campus organization unit is usually a group of employees who are obligated to complete the responsibilities of the teaching of, supporting the teaching of and providing the necessary services (such as social services and health services) to a set of students.

Campus organization codes as defined in the Texas School Directory are to be used for all other costs clearly attributable to a specific organization. Other costs may be coded to a specific organization or school districts may utilize the TEA-provided cost allocation formula for cost charged to organization code 999 (Undistributed).

With the advent of site-based decision-making and campus accountability, it has become necessary for school districts to provide financial information at all levels of the decision making process. Specifically, a new emphasis is being placed upon providing information on the use of public resources at the campus and program to facilitate legislative budgetary decisions. An impact of the development of the financial accountability system is the reorganization of the system of certain information and collection processes and the redefinition of some of the basic data elements to ensure that campus level payroll costs are appropriately identified.

School districts are mandated to record payroll costs by campus level for educational personnel including professional and paraprofessional personnel where the cost is clearly attributable to a specific organization. The criteria to determine if the payroll costs of such personnel should be recorded to a particular campus/organization is as follows:

The individual must be dedicated to the day-to-day operations of the campus (partially or fully) and be under the direct or indirect supervision of the campus principal. Personnel that would be recorded to a campus would generally include:

- *Classroom teachers
- * Teacher aides
- * Classroom assistants
- * Librarians Principals
- * Counselors
- * Social workers

However, the above is not an all-inclusive list of personnel.

Payroll costs of substitute teachers may be coded to a campus or to the Undistributed Organization Unit (999). On-Behalf Teacher Retirement Payments may be coded to a campus or to the Undistributed Organization Unit (999).

Use the campus numbers defined in the Texas School Directory for the school district. As new campuses are opened, TEA is to be notified and a new campus number will be assigned.

${\cal R}$ 001- 040 HIGH SCHOOL CAMPUSES

Use the campus numbers assigned to high school campuses for the school district in the Texas School Directory.

- * 002 Waco High School
- * 003 University High School
- * 004 Challenge Academy
- * 005 GL Wiley Opportunity Center
- * 006 A.J. Moore Academy (closed)
- * 007 Brazos High School

${\cal R}$ 041– 100 JUNIOR HIGH/MIDDLE SCHOOL CAMPUSES

Use the campus numbers assigned to junior high/middle school campuses for the school district in the Texas School Directory.

- * 041 Lake Air Middle School (closed)
- * 043 Cesar Chavez Middle School
- * 044 Tennyson Middle School
- * 045 University Middle School (closed)
- * 048 G.W. Carver Middle School
- * 049 Brazos Middle School (closed)
- * 050 Indian Spring Middle School

${\cal R}$ 101–698 ELEMENTARY SCHOOL CAMPUSES

Use the campus numbers assigned to elementary school campuses for the school district in the Texas School Directory.

- * 101 Alta Vista Elementary School
- * 103 Bell's Hill Elementary School
- * 104 Brook Avenue Elementary School
- * 105 Cedar Ridge Elementary School
- * 106 Crestview Elementary School
- * 107 Dean Highland Elementary School
- * 108 Doris Miller Elementary School (closed)
- * 109 Hillcrest Professional Development Magnet School
- * 110 J.H. Hines Elementary School
- * 112 Kendrick Elementary School
- * 115 Meadowbrook Elementary School (closed)
- * 116 Mountainview Elementary School
- * 118 North Waco Elementary School (closed)
- * 120 Parkdale Elementary School
- * 121 Provident Heights Elementary School
- * 125 Sul Ross Professional Development School (closed)
- * 126 Viking Hills Elementary School (closed)
- * 127 Lake Air Montessori Magnet School
- * 129 West Avenue Elementary School
- * 130 South Waco Elementary School

${\cal R}$ 699 SUMMER SCHOOL ORGANIZATION

Use this organization code for any summer school and intersession that is provided by the school district.

ADMINISTRATIVE ORGANIZATIONS

Use this organization code series for all expenditures related to general administration (Function 41). Organization units 701 through 749 are to be used in Function 41 only. Organization unit 750 is to be used only in Functions 41 and 53 (for those data processing costs that are related to the business functions of the school district). Administrative personnel (principals, assistant principals, etc.) classified in Function 23 are to be charged to the appropriate campus number, 001-699.

R 701 ORGANIZATION UNIT - SUPERINTENDENT'S OFFICE

Use this organization code for all expenditures related to the superintendent's office (Function 41 only).

R 702 ORGANIZATION UNIT - SCHOOL BOARD

Use this organization code for all expenditures related to the school board (Function 41 only).

R 703 ORGANIZATION UNIT - TAX COSTS

Use this organization code for all expenditures related to the cost of levying and collecting taxes (Function 41 only).

704 - 708 RESERVED FOR FUTURE STATE DEFINITION

These codes are reserved for future state designation and are not to be used by the school district.

709 - 719 ORGANIZATION UNIT - DIRECT COSTS - LOCALLY DEFINED

These codes are used, at the option of the school district, to define administrative organizational units that are considered direct costs.

R 720 ORGANIZATION UNIT - DIRECT COSTS IN FUNCTION 41 (GENERAL ADMINISTRATION)

Use this organization code for all expenditures related to direct costs not attributed to the superintendent, school board or tax office organization units. Direct costs, for the purposes of this organization unit, are defined in the Calculation of Indirect Cost Rate section.

721 - 725 RESERVED FOR FUTURE STATE DEFINITION

These codes are reserved for future state designation and are not to be used by the school district.

726 - 749 ORGANIZATION UNIT - INDIRECT COSTS - LOCALLY DEFINED

These codes are used, at the option of the school district, to define administrative organizational units that are considered indirect costs when calculating indirect cost rates. For PEIMS, these accounts convert to 750.

R 750 ORGANIZATION UNITS - INDIRECT COSTS IN FUNCTION 41 (GENERAL ADMINISTRATION), INCLUDING BUSINESS OFFICE/ PERSONNEL/ PAYROLL/ HUMAN RESOURCES/PURCHASING

Use this organization code for all expenditures related to costs attributed to business office, personnel, payroll, human resources and purchasing functions in General Administration (Function 41) of the school district.

These costs are considered indirect costs when calculating the indirect cost rates. School districts may, at the local option, use codes 726-749 to account for these areas separately.

Those data processing charges that relate to administrative applications and are classified in Function 53 (Data Processing) should use this organization unit as well. See the Calculation of Indirect Cost Rate section for further guidance.

 \mathcal{R} 751 FISCAL AGENT SHARED SERVICES ARRANGEMENTS

This organization unit code may be used to account for fiscal agent expenditures in a Shared Services arrangement at the school district's option.

752-799 ORGANIZATION UNITS - RESERVED FOR FUTURE STATE DEFINITION

These organization units are reserved for future state definition and are not to be used by the school district.

800-870 ORGANIZATION UNITS - LOCALLY DEFINED

These organization units may be used, at the option of the school district, to provide further accountability for organization units. For PEIMS, these accounts are converted to Organization Code 999.

R 998 UNALLOCATED ORGANIZATION UNIT

This organization unit may be used, at the option of the school district, for any costs which the district does not wish to be allocated according to the formula developed by TEA, i.e., costs that should not be allocated to various campus organizations and program intents based upon instructional FTEs.

Such costs may be charged to a specific program intent; however, if they are charged to the Undistributed Program Intent Code (99), they will not be allocated. Since these costs will not be distributed to campus organizations or program intents, they will not be considered in monitoring compliance for indirect costs, maintenance of effort, and comparability requirements, unless charged to a specific Enhanced Program Intent Code.

${\cal R}$ 999 UNDISTRIBUTED ORGANIZATION UNIT

Use this organization code for any undistributed costs, i.e., costs that are not a campus or summer school or an administrative unit (Function 41).

Program Intent Codes

These codes are used to account for the cost of instruction and other services that are directed toward a particular need of a specific set of students. The intent (the student group toward which the instructional or other service is directed) determines the program intent code, not the demographic makeup of the students served. In the case of state programs, state law may determine the intent and the permissible use of allotments. For state programs, the limitations on the amount of allotments that may be used for indirect costs will need to be considered. Districts are encouraged to monitor expenditures to assure that the limitation on indirect costs is observed, and steps should be taken if necessary to meet these requirements. For additional guidance in the areas of direct and indirect costs, please consult the State Board of Education rules. Consistent with legislative intent, it is the policy of TEA to provide maximum flexibility to school districts by averaging costs up to three years. As state special program expenditures are reviewed, school districts will be afforded the opportunity to address any issues which may arise. School districts should consider the implications of some federal requirements (e.g., maintenance of effort and comparability) when determining local policies on the minimum level of coding expenditures.

TEA provides software in PEIMS EDIT+ containing a formula to allocate costs recorded in Program Intent Code 99, Undistributed, according to instructional FTEs (as reported in PEIMS) assigned to Basic and Enhanced Program Intent Codes. The formula-based allocation will be used for state and federal compliance monitoring purposes, such as monitoring indirect costs, maintenance of effort and comparability requirements. Compliance with indirect cost requirements in state law will be monitored by TEA using allocated cost information in PEIMS. This information will include costs assigned to specific program intent codes and those costs which are allocated by the formula to specific program intent codes for functions specified in State Board of Education rules relating to indirect costs. The allocation process is a report type of template and does not change transaction information within the general ledger system. The allocation process uses payroll and staff data for instructional FTEs, as recorded under function 11, Instruction, as a basis to allocate costs. Accordingly, full use of specific program intent codes in function 11 is essential for the optimum functionality of the allocation process. Shared Services Arrangements cost information which is submitted on a special PEIMS record will also be included in the compliance monitoring calculations. The total costs which will be considered for compliance monitoring purposes are represented by the following formula.

- Expenditures coded by the school district to specific Enhanced PICs
- + Allocations of expenditures + to Enhanced PICs from the Undistributed PIC (99) based upon instructional FTEs
- Expenditures associated with a school district as a member of a shared services arrangement which are coded to specific Enhanced PICs
- Total expenditures used for monitoring purposes such as maintenance of effort, comparability and compliance with State Board of Education rules on indirect costs

1X BASIC SERVICES

A Basic or Enhanced Program Intent Code is to be charged with costs directly attributable to it. In some cases, this may require the allocation of costs among several program intent codes. However, the allocation of costs should be performed only when, in the judgment of school district management, there would be a material effect on the financial records of either an individual transaction or the total amount of a certain type of transaction. Consideration should also be given to the effort involved in gathering the information necessary to perform the allocation compared to the benefit derived from the allocation of costs.

If a school district elects not to allocate costs to Basic or Enhanced Program Intent Codes or the Athletics and Related Activities Program Intent Code, the Undistributed Program Intent Code 99 is to be used.

R11 BASIC EDUCATIONAL SERVICES

The costs incurred to provide the basic services for education/instruction to students in grades K-12 prescribed by state law as well as adult basic and secondary education services. Basic is defined as the curriculum provided for those students that are not in special education. Basic educational services include the costs to evaluate, place, and provide educational services to students in honors, college preparatory and advanced placement courses.

reparatory and advanced placement courses.		
Program Intent Code 11 Costs to Include:	Program Intent Code 11 Costs to Exclude (with Correct Program Intent	
* Basic services for education/ instruction (K-12) prescribed by Texas law, including: - Regular education program for limited English proficiency students * District/campus improvement plan * Honors, college preparatory courses * Advanced placement courses not designated as part of a gifted and talented program * Adult basic and secondary education services * Section 504 students * Physical education (P.E.) classes when athletic activities take place, but P.E. or P.E. equivalent credit is issued * Foreign language courses * TEKS for foundation curriculum and electives in enrichment curriculum as needed for high school graduation * Day Care Cost * In School Suspension Program * Parenting Classes * Services for an elective alternative education program for students not at risk of dropping out of school	Costs incurred relating to: * Gifted and talented services (PIC 21) * Advanced placement services designated as part of a gifted and talented program (PIC 21) * Additional salaries and related expenditures/ expenses associated with band, UIL speech, debate, science competition, class sponsors, student organizations social clubs, (i.e., NHS, Beta Club, Letterman's Club) (PIC 99) * Additional salaries and related expenditures/ expenses associated with serving as coaches, athletic directors, drill team sponsors, cheerleader sponsors, pep squad sponsors, or other organized activity to support athletics (i.e., additional days employed reduction of class load, length of day, etc.) (PIC 91) * Basic services for DAEPs (PIC 28) * Services for alternative education programs (nondisciplinary) that do not represent costs for providing services to students at risk of dropping out of school, as defined under Section 29.081 TEC (PIC 31) * Costs for nondisciplinary alternative education programs (PIC 26) * AEP costs (Basic and Supplemental) * SCE costs incurred in support of Title I, Part A schoolwide campuses with 40% or greater educationally disadvantaged students (PIC 30) * SCE costs incurred to provide supplemental services in support of a Title I, Part A targeted assistance program. (PIC 24) * Title I, Part A services * PK funded from basic education allotment during one- half of full-day program. (PIC 32)	

2X ENHANCED SERVICES

A Basic or Enhanced Program Intent Code is to be charged with costs directly attributable to it. In some cases, this may require the allocation of costs among several program intent codes. However, the allocation of costs should be performed only when, in the judgment of school district management, there would be a material effect on the financial records of either an individual transaction or the total amount of a certain type of transaction. Consideration should also be given to the effort involved in gathering the information necessary to perform the allocation compared to the benefit derived from the allocation of costs.

R 21 GIFTED AND TALENTED

The costs incurred to assess students for program placement and provide instructional services (which are guided by the state plan) beyond the basic educational program and that are designed to meet the needs of students in gifted and talented programs.

Program Intent Code 21 Costs to Include:	Program Intent Code 21 Costs to Exclude (with Correct Program
Costs incurred relating to: * Gifted and talented programs * Advanced placement courses designated as part of a gifted and talented program	Costs incurred relating to: * Honors, college preparatory courses (PIC 11) * Advanced placement courses not designated as part of a gifted and talented program (PIC 11) * Summer camps, summer schools, field trips or other summer enrichment programs (PIC 11)
	* All DAEP related cost

R 22 CAREER AND TECHNICAL

The costs incurred to evaluate, place and provide educational and/or other services to prepare students for gainful employment, advanced technical training or for homemaking. This may include apprenticeship and job training activities.

Program Intent Code 22 Costs to Include :	Program Intent Code 22 Costs to Exclude (with Correct Program Intent Code):
Costs incurred relating to: * Career and Technical for Handicapped (VEH) * Employment preparation services * Apprenticeship and job training activities * All career and technical courses (grades 9- 12 and VEH for grades 7 - 8) * Career and Technical Supervisor or Director * Career and Technical Counselors * Programs which follow the State Plan for Career and Technical Education	Costs incurred relating to: * Vocational adjustment classes - VAC (PIC 23) * Quasi - Vocational classes in Middle School and Junior High (PIC 11) * Career and Technical courses that do not meet the state guidelines (PIC 11) * All DAEP related cost

\mathcal{R} 23 SERVICES TO STUDENTS WITH DISABILITIES (SPECIAL EDUCATION)

The costs incurred to evaluate, place and provide educational and/or other services to students who have Individual Educational Plans (IEP) approved by Admission, Review and Dismissal (ARD) committees. These plans are based on students' disabilities and/or learning needs.

Program Intent Code 23 Costs to Include:	Program Intent Code 23 Costs to Exclude (with Correct Program Intent Code):
Costs incurred relating to: * Students who are served in the special education program under identified instructional settings such as: - Homebound - Hospital class - Speech therapy - Resource room - "Self-contained, mild, moderate or severe" classroom - Off home campus setting (multi-district, community class And self-contained separate campus) - Residential Care and Treatment Facility	Costs incurred relating to: * Services to Section 504 students (PIC 11) * Career and Technical for Handicapped (VEH) (PIC22) * Regular education services in the basic educational program, including the salaries of regular education personnel (PIC 11) All DAEP related cost

- Residential Facility
- Nonpublic contract
- Vocational Adjustment Class (VAC)
- Mainstream (support for students in inclusive setting)
- * Students with identified disabilities under the Individuals with Disabilities Education Act and TEC
- * Special Education directors, coordinators or supervisors
- * State funded special education extended year program
- * Services to preschool students with disabilities (ages below 5)

R24 ACCELERATED EDUCATION

The costs incurred to use instructional strategies in accordance with campus/district improvement plans to provide services in addition to those allocated for basic services for instruction, thereby increasing the amount and quality of instructional time for students at risk of dropping out of school.

FSP compensatory education expenditures are attributable to program intent code 24, Accelerated Education, only if the expenditures are supplemental. Activities reflected in expenditures attributable to FSP compensatory education are those activities that supplement the regular education program for students at risk of dropping out of school.

As a goal, accelerated education seeks to provide a challenging and meaningful instructional program to close the achievement gap between children at risk of dropping out of school and their peers.

to close the achievement gap between children a	
Program Intent Code 24 Costs to Include :	Program Intent Code 24 Costs to Exclude (with Correct Program Intent Code):
Supplemental costs to the Regular Education Program for additional instructional programs and instructional related services specifically designed to benefit students at risk of dropping out of school, as defined by Section 29.081, Texas Education Code: * Intensive instructional programs * State Compensatory Education (SCE) supplemental instructional activities for students at risk of dropping out of school * Concentrated instructional staff resources * Reduction of class size * Teacher assistants * Staff development activities for teachers and teacher assistants to add new competencies specifically geared to the needs of students at risk of dropping out of school * Extension of the instructional day, week and/or year * Implementation of individual and small group tutorials * Purchase of specialized computer-assisted instruction	Costs incurred relating to: * Basic services (PIC 11) * Services for nondisciplinary alternative education programs (Basic and Supplemental Costs) * Services for disciplinary alternative education programs (Basic and Supplemental Costs) * SCE costs incurred to provide services in support of Title I, Part A schoolwide campuses with 40% or greater educationally disadvantaged students (PIC 30) * Day Care Cost (PIC 11) * In School Suspension Program (PIC 11) Parenting Classes (PIC 11)

* Purchase of specialized instructional supplies and materials	
* Specialized instructional equipment	
* TAKS remediation	
* Dropout recovery/dropout	
intervention services at high	
school/middle school	
campuses/centers	
* School Reform programs	
* Individualized instruction programs	
* Summer/intersession programs	
* Local programs to "close the gap"	
* Visiting teachers	
* Improvements and enhancements to	
programs for limited English proficiency	
(LEP) students	
* Mentorship programs	
* Residential placement programs	
* Costs for modified curriculum for	
instructional provided to migrant students	
* Costs incurred to provide supplemental	

R 25 BILINGUAL EDUCATION AND SPECIAL LANGUAGE PROGRAMS

services in support of Title I, Part A

The costs incurred to evaluate, place and provide educational and/or other services that are intended to make the students proficient in the English language, primary language literacy, composition and academic language to related to required courses. These services include the bilingual basic program of instruction and special assistance increase cognitive academic language proficiencies in English.

These services include the bilingual basic program of instruction and special assistance to increase cognitive academic language proficiencies in English.

Program Intent Code 25 Costs to Include:	Program Intent Code 25 - Costs to Exclude (with Correct Program
Costs incurred relating to: * Services intended to make students proficient in English * Provision of a bilingual program * Provision of ESL instruction * Instruction in primary language * Increase in cognitive academic language proficiencies * Bilingual services to immigrant students * Program and student evaluation * Instructional materials and equipment * Staff development * Supplemental staff expenses * Salary supplements for teachers * Supplies required for quality instruction and smaller class size	Costs incurred relating to: * Foreign language courses (PIC 11) * All DAEP related cost * Full salary of bilingual/ESL instructors

R 26 NON-DISCIPLINARY ALTERNATIVE EDUCATION PROGRAMS – AEP SERVICES

Effective September 1, 2004. All costs incurred services to students who are separated from the regular classroom to a non-disciplinary alternative education program and are at risk of dropping out of school. Services must be described in the campus improvement plan.

Program Intent Code 26 Costs to Include:	Program Intent Code 26 Costs to Exclude (with Correct Program Intent Code):
Non-disciplinary AEP education program costs: * A program specifically designed to serve students at risk of dropping out of school, as defined by TEC, Section 29.081 * English language arts, mathematics, science, history, and self-discipline * Educational and behavioral needs * Supervision * Counseling * Parental involvement * Security * Mentoring services program for students at risk of dropping out of school * Cost of a program for treatment of students who have dyslexia or a related disorder as required by Section 38.003 in proportion to the percentage of students served by the program that meet the criteria in Section 29.081(d) or (g) * An accelerated reading instruction program under Section 28.006(g) in proportion to the percentage of students served by the program that meet the criteria in Section 29.081(d) or (g)	Costs incurred relating to: * State Compensatory Education (SCE) costs to provide services in support of Title I, Part A school-wide campuses with 40% or greater educationally disadvantaged students (PIC 30) * Costs incurred to provide supplemental services in support of Title I, Part A targeted assistance program. (PIC 24) * Service under Title I, Part A * Services for an elective alternative education program for students not at risk of dropping out of school (PIC 11) * Day Care cost (PIC 11) * In School Suspension Program (PIC 11) * Parenting classes (PIC 11)

${\cal R}$ 28 DISCIPLINARY ALTERNATIVE EDUCATION PROGRAM – DAEP BASIC SERVICES

All costs incurred to provide the base line program (nonsupplemental) services to students who are separated from the regular classroom to a disciplinary alternative education program. For the purpose of analyzing compliance with the 85% minimum expenditure rule for the FSP compensatory education allotment for each fiscal year (beginning with fiscal year 2003 or beginning with the twelve-month period ended on June 30, 2003 or August 31, 2003), the Texas Education Agency will include in its analysis base level costs recorded under this program intent code in an amount up to 18% of the FSP compensatory education allotment. (See Section 9.3.7, Module Nine for methodology) Services must be described in the campus improvement plan.

Program Intent Code 28 Costs to Include:	Program Intent Code 28 – Costs to Exclude (with Correct Program Intent Code):
DAEP base level education program costs: * English language arts, mathematics, science, history, and self-discipline * Educational and behavioral needs * Supervision * Counseling * Parental involvement * Security * Mentoring services program for students at risk of dropping out of school	Costs incurred relating to: * Nondisciplinary AEPs (Basic and supplemental costs) * Supplemental costs for disciplinary alternative education program services (PIC 29) * SCE costs incurred in support of Title I, Part A schoolwide campuses with 40% or greater educationally disadvantaged students (PIC 30)

- * Cost of a program for treatment of students who have dyslexia or a related disorder as required by Section 38.003 in proportion to the percentage of students served by the program that meet the criteria in Section 29.081(d) or (q)
- * An accelerated reading instruction program under Section 28.006(g) in proportion to the percentage of students served by the program that meet the criteria in Section 29.081(d) or (g)
- * SCE costs incurred to provide supplemental services in support of a Title I, Part A targeted assistance program. (PIC 24)
- * Services under Title I, Part A
- * Day Care Cost (PIC 11)
- * In School Suspension Program (PIC 11) Parenting Classes (PIC 11)

R 29 DISCIPLINARY ALTERNATIVE EDUCATION PROGRAM – DAEP STATE COMPENSATORY EDUCATION SUPPLEMENTAL COSTS

The supplemental costs incurred to provide services to students who are separated from the regular classroom to a disciplinary alternative education program. These costs are supplemental costs in relation to standards for base level education resource allocations and must be described in the campus improvement plan.

Program Intent Code 29 Costs to Include:	Program Intent Code 29 Costs to Exclude (with Correct Program Intent Code):
DAEP supplemental SCE costs: * English language arts, mathematics, science, history, and self-discipline * Educational and behavioral needs * Supervision * Counseling * Parental involvement * Security * Mentoring services program for students at risk of dropping out of school * Cost of a program for treatment of students who have dyslexia or a related disorder as required by Section 38.003 in proportion to the percentage of students served by the program that meet the criteria in Section 29.081(d) or (g) * An accelerated reading instruction program under Section 28.006(g) in proportion to the percentage of students served by the program that meet the criteria in Section 29.081(d) or (g)	Costs incurred relating to: * Basic services for DAEPs (PIC 28) * Nondisciplinary AEPs (Basic and supplemental costs) * AEP costs (Basic and Supplemental) * SCE costs incurred in support of Title I, Part A schoolwide campuses with 40% or greater educationally disadvantaged students (PIC 30) * SCE costs incurred to provide supplemental services in support of a Title I, Part A targeted assistance program. (PIC 24) * Title I, Part A services * Day Care Cost (PIC 11) * In School Suspension Program (PIC 11) * Parenting Classes (PIC 11)

R 30 TITLE I, PART A SCHOOLWIDE ACTIVITIES RELATED TO STATE COMPENSATORY EDUCATION (SCE) AND OTHER COSTS ON CAMPUSES WITH 40% OR MORE EDUCATIONALLY DISADVANTAGE STUDENTS

The SCE costs incurred to supplement federal awards for use on Title I, Part A schoolwide campuses with at least 40% educationally disadvantaged students (including fund code 211,) in the amount of the SCE allotment used to supplement federal awards. This program intent code is also used in the Special Revenue Fund for fiscal budgets approved in notice of grant awards (NOGA) for schoolwide federal projects benefiting Title I, Part A schoolwide campuses with at least 40% educationally disadvantaged students.

State law provides flexibility with the use of SCE funds on Title I, Part A campuses at which at least 40% of the students are educationally disadvantaged. SCE funds used to support a Title I, Part A program must be part of the campus budget and all SCE expenditures must be tracked back to the SCE fund code, and all generally accepted accounting principles must be followed. As with Title I funds, SCE funds used to upgrade the educational program must also meet the same guidelines required of NCLB in that SCE funds may only be used to incorporate instructional strategies that scientifically-based research has shown are effective with teaching low-achieving students.

SCE funds may be used on a Title I, Part A Schoolwide campus to upgrade the educational program where the actual poverty percentage of the campus is 40% or greater as long as the SCE funds allocated to the campus are supplemental to the costs of the regular education program. To determine a campus' poverty percentage, school districts will use the same auditable poverty data used for Title I, Part A for identifying Title I campuses in the NCLB Consolidated Application for Federal Funding, located on the Title I Campus Selection Schedule. The use of these funds must be described and evaluated in the schoolwide campus improvement plan.

Although activities conducted with SCE funds may be used to support the Title I program, the campus must continue to receive its fair share of state and local funds for conducting the regular education program, and the intent and purpose of the SCE Program must still be met.

Program Intent Code 30 Costs to Include:	Program Intent Code 30 Costs to Exclude (with Correct Program Intent Code):
SCE costs incurred to implement the following eight components of a Title I, Part A schoolwide program: (1) A comprehensive needs assessment of the entire school, including the needs of any migratory children in attendance. This assessment is based on information about the achievement of children in relation to the Texas state Academic Standards (TAKS). It should identify gaps between the current status of the school and its vision of where it wants to be, relative to key indicators or focus areas. Data obtained from the needs assessment provide the foundation for the goals of the comprehensive schoolwide plan (2) Schoolwide reform strategies that: provide opportunities for all children to meet the state's academic standards, particularly low- achieving children. The schoolwide plan also should address how the school will determine if student needs have been met.	SCE costs incurred relating to: * Basic and supplemental services a AEPs and DAEPs * SCE costs incurred to provide supplemental services in support Title I, Part A targeted assistance program. (PIC 24) * Day Care Cost (PIC 11) * In School Suspension Program (PIC 11) Parenting classes (PIC 11)

(3) Instruction by highly qualified teachers (refer to the NCLB Program Coordination web page for additional information:

http://www.tea.state.tx.us/nclb/)

(4) **High quality and ongoing professional development** for teachers, principals, and paraprofessionals, and if appropriate, pupil services personnel, parents, and other staff.

R31 HIGH SCHOOL ALLOTMENT (EFFECTIVE FISCAL YEAR 2009/10

This program intent code is to be used to account for the \$275 per high school student to prepare students to go on to higher education, encourage students to take advanced academic course work, increase the rigor of academic course work, align secondary and postsecondary curriculum and support promising high school completion and success initiatives in grades 6 through 12. If the district meets certain college readiness and completion rate standards, there are less restrictions on how the funds are spent – see TEC 39.234.

This amount is not paid separately, but is combined with other Foundation School Program funds. The breakdown of the amount is provided on the Summary of Finance for journal entry purposes.

See the <u>High School Allotment</u> section of the HB1 implementation page for general information and a link to TAC 61 for rules on high school allotment.

The PIC is to be used beginning in fiscal year 2009/10 with fund 199 to align with the movement to Tier I funding; however, before that time it may be coded to fund 428 to record any remaining fund balance at the end of fiscal year 2008/09.

R 32 PRE-KINDERGARTEN (EFFECTIVE FISCAL YEAR 2011/12)

This program intent code is to be used to account for the costs incurred for pre-kindergarten programs designed to develop skills necessary for success in the regular public school curriculum, including language, mathematics, and social skills

R 33 PRE-KINDERGARTEN - SPECIAL EDUCATION (EFFECTIVE FISCAL YEAR 2013/14)

This program intent code is to be used to account for the costs incurred for Special Education pre-kindergarten programs designed to develop skills necessary for success in the regular public school curriculum, including language, mathematics, and social skills

${\cal R}$ 34 PRE-KINDERGARTEN – COMPENSATORY EDUCATION (EFFECTIVE FISCAL YEAR 2013/14)

This program intent code is to be used to account for the costs incurred for Compensatory Education pre-kindergarten programs designed to develop skills necessary for success in the regular public school curriculum, including language, mathematics, and social skills

 \mathcal{R} 35 PRE-KINDERGARTEN – BILINGUAL EDUCATION (EFFECTIVE FISCAL YEAR 2013/14)

This program intent code is to be used to account for the costs incurred for Bilingual Education pre-kindergarten programs designed to develop skills necessary for success in the regular public school curriculum, including language, mathematics, and social skills

R36 EARLY EDUCATION ALLOTMENT

This program intent code is to be used to account for the costs incurred to fund programs and services designed to improve student performance in reading and mathematics in prekindergarten through third grade

R 37 DYSLEXIA

This program intent code is to be used to account for the costs incurred for each student that a school district serves who has been identified as having dyslexia or a related disorder

R 38 COLLEGE, CAREER and MILITARY READINESS

This program intent code is to be used to account for at least 55 percent of funds that must be used in grades 8 through 12 to improve college, career and military readiness outcomes

39-6X RESERVED FOR FUTURE STATE DEFINITION

These program intent codes are reserved for future state definition and are not to be used by school district

71-8X RESERVED FOR USE BY EDUCATION SERVICE CENTERS

This group of program intent codes is reserved for use by education service centers to provide special accountability in areas such as bus driver training and driver education. These codes are not to be used by school districts.

Program Intent Code 71-8X - Costs to Include:	Program Intent Code 71-8X - Costs to Exclude (with Correct Program Intent Code):
Costs incurred relating to: * Bus driver training and driver education provided by education service centers * Other services as designated by education service centers	Costs incurred relating to: Services specifically defined in other program intent codes (appropriate PIC)

9X OTHER

R 91 ATHLETICS AND RELATED ACTIVITIES

The costs incurred to provide for participation in competitive athletic activities such as football, basketball, golf, swimming, wrestling, gymnastics, baseball, tennis, track, volleyball, etc. This includes costs associated with coaching as well as sponsors for drill team, cheerleaders, pep squad or any other organized activity to support athletics. However, this does not include band.

The following overviews the Program Intent Code 91 (Athletics and Related Activities) accounting requirements: Payroll Costs: The Athletics and Related Activities Program Intent Code is mandated for payroll costs (except Expenditure Object Codes 6112 and 6144 use program intent code 99) for Function 36 (Co-curricular/Extracurricular Activities) and other functions if applicable.

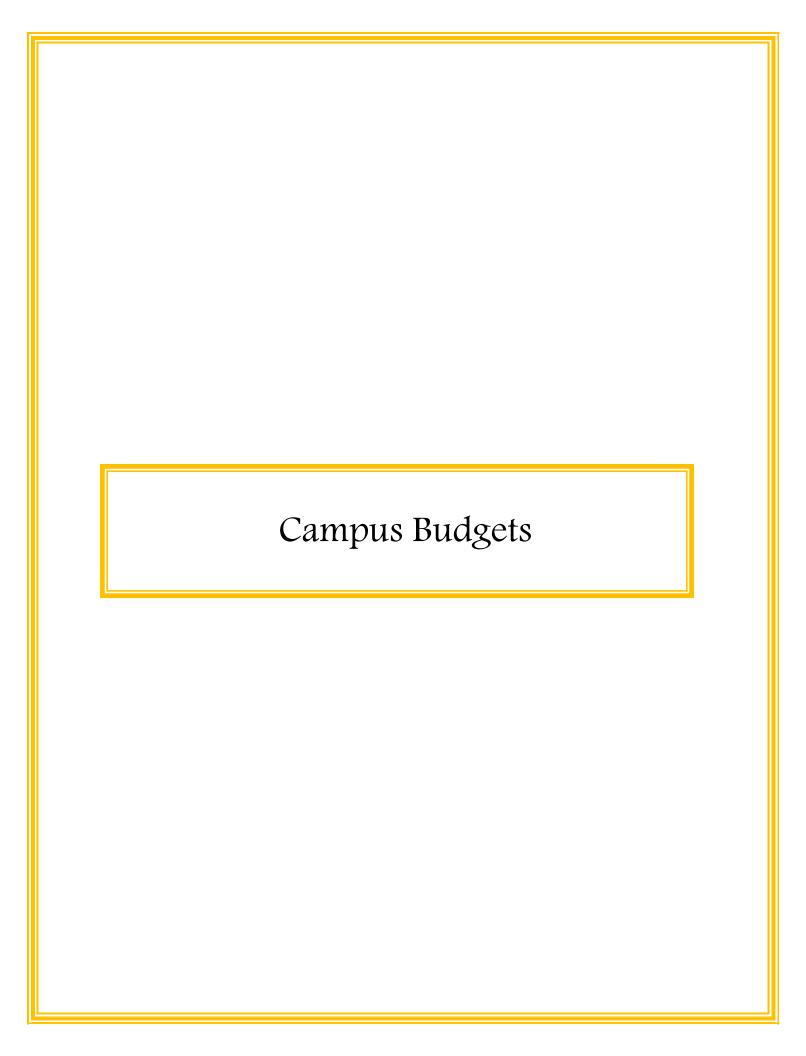
Other Costs: For the General Fund for Function 36 (Co-curricular/Extracurricular Activities) and other functions if applicable, all other expenditures are to be classified to the Athletics and Related Activities Program Intent Code when the expenditure is clearly attributable to this code. Coding of costs other than payroll to the Athletics and Related Activities Program Intent Code is optional.

Program Intent Code 91 Costs to Include:	Program Intent Code 91 Costs to Exclude (with Correct Program Intent Code):
Costs incurred relating to:	Costs incurred relating to:

R99 UNDISTRIBUTED

All charges which are not readily distributed to program intent codes are classified here. Program intent code 99 may be used when recording substitute teachers and on-behalf teacher retirement payments in all function codes. This code may be used for costs not clearly attributable to a specific program intent.

Program Intent Code 99 Costs to Include:	Program Intent Code 99 Costs to Exclude (with Correct Program Intent Code):
Costs incurred relating to: * Substitute teachers (if not allocated to specific PICs) * Teacher retirement on-behalf payment (if not allocated to specific PICs) * Additional salaries and related expenditures/expenses associated with band, UIL speech, debate, science competition, class sponsors, student organizations, social clubs (i.e., NHS, Beta club, Letterman's Club)	Costs incurred relating to: Additional salaries associated with serving as coaches, athletic directors, drill team sponsors, cheerleader sponsors, pep squad sponsors, or other organized activity to support athletics (i.e., additional days employed, reduction of class load, length of day, etc.) (PIC 91)





002 - Waco High School 2020 N. 42nd St. Waco, Texas 76710 254-776-1150

James Stewart, Principal

Grades 9-12

2019-2020 General Fund Budget			18-19	19-20		
	2013-2020 Ochiciai i uliu buuget		Budgeted Expenditures		Budgeted Expenditures	
11	Instruction	\$	8,979,682	\$	10,308,678	
12	Instructional Resources and Media Services		64,766		58,796	
13	Instructional Staff Development and Curriculum Development		10,500		17,800	
21	Instructional Leadership					
23	School Leadership		1,027,362		986,289	
31	Guidance, Counseling and Evaluation Svcs		554,064		658,551	
32	Social Work Services		1,555		1,463	
33	Health Services		82,304		83,785	
34	Student Transportation					
35	Food Services					
36	Extracurricular Activities		956,179		960,496	
41	General Administration					
51	Plant Maintenance and Operations		968,284		1,003,385	
52	Security and Monitoring Services		1,000		1,500	
53	Data Processing Services				34,391	
61	Community Services		15,500		30,000	
71	Debt Service					
81	Facilities Acquisition and Construction					
95	Payments to Juvenile Justice Alternative Education Prog.					
97	Payments to Tax Increment Fund					
	Total Appropriations	\$	12,661,196	\$	14,145,134	
2018-2	2019 Special Revenue Funds					
240	Food Service	\$	350,467	\$	369,356	
	Total Campus Appropriations	\$	13,011,663	\$	14,514,490	

Student Data: Ethnicity 2018-2019					Position Information (FTE's) 2019-2020		
	African	Asian Pac.		Native	White &		
Grade	American	Islander	Hispanic	American	<u>Other</u>		
EC						Instruction	138.32
PreK							
K						Library	1.00
2						Staff Development	
3						Stair Development	
4						Campus Administration	19.00
5						p	
6						Guidance & Counseling	9.50
7							
8	24.420/	0.450/	F0 400/		12.220/	Health Services	2.00
9 10	34.13% 32.72%	0.45% 0.55%	52.10%		13.32% 13.35%	Other Support	18.00
11	33.03%	0.55% 0.45%	53.38% 54.52%	0.45%	13.35%	Other Support	16.00
12	32.32%	0.76%	55.81%	0.25%	10.86%		
		otal Enrollme		3.20 / 0	2,053	Total Staff	187.82



003 - University High School A.J. Moore Academy

3201 S. New Road Waco, Texas 76706

254-756-1843

Ricky Edison, Principal Christine Holecek, Dean of Academies

Grades 9-12

2010 2020 Caparal Fund Rudget			18-19	19-20		
	2019-2020 General Fund Budget		Budgeted Expenditures		Budgeted Expenditures	
11	Instruction	\$	7,465,564	\$	7,928,260	
12	Instructional Resources and Media Services		66,805		67,838	
13	Instructional Staff Development and Curriculum Development		120,187		104,396	
21	Instructional Leadership					
23	School Leadership		961,465		964,773	
31	Guidance, Counseling and Evaluation Svcs		426,054		438,598	
32	Social Work Services		3,655		3,749	
33	Health Services		56,116		56,747	
34	Student Transportation					
35	Food Services					
36	Extracurricular Activities		889,809		954,939	
41	General Administration					
51	Plant Maintenance and Operations		998,328		1,029,743	
52	Security and Monitoring Services				500	
53	Data Processing Services				44,526	
61	Community Services				10,000	
71	Debt Service		25,500			
81	Facilities Acquisition and Construction					
95	Payments to Juvenile Justice Alternative Education Prog.					
97	Payments to Tax Increment Fund					
	Total Appropriations	\$	11,013,483	\$	11,604,069	
2018-2	2019 Special Revenue Funds					
240	Food Service	\$	348,863	\$	375,234	
	Total Campus Appropriations	\$	11,362,346	\$	11,979,303	

Student Data: Ethnicity 2018-2019				Position Information 2019-2020	(FTE's)		
	African	Asian Pac.		Native	White &		
Grade	American	Islander	Hispanic	American	Other_		
EC						Instruction	108.57
PreK							
K						Library	1.00
1						Chaff Davidania	
2						Staff Development	
4						Campus Administration	16.00
5						Campas Administration	10.00
6						Guidance & Counseling	6.50
7						3	
8						Health Services	1.00
9	18.26%		76.09%		5.65%		
10	18.18%	0.26%	77.66%		3.90%	Other Support	18.00
11	17.76%	0.24%	76.64%		5.35%		
12	19.44%	0.51%	72.47%		7.58%		
	T	otal Enrollmer	nt		1,652	Total Staff	151.07



004 - Challenge Academy 2015 Alexander Ave. Waco, Texas 76708 254-754-0803

Chris Rankin, Principal

Grades 3-12

	2019-2020 General Fund Budget	18	8-19	1	L9-20
	2019-2020 General i una baaget	Budgeted	Expenditures	Budgeted	d Expenditures
11	Instruction				
12	Instructional Resources and Media Services				
13	Instructional Staff Development and Curriculum Development				
21	Instructional Leadership				
23	School Leadership				
31	Guidance, Counseling and Evaluation Svcs				
32	Social Work Services				
33	Health Services				
34	Student Transportation				
35	Food Services				
36	Extracurricular Activities				
41	General Administration				
51	Plant Maintenance and Operations				
52	Security and Monitoring Services				
53	Data Processing Services				
61	Community Services				
71	Debt Service				
81	Facilities Acquisition and Construction				
95	Payments to Juvenile Justice Alternative Education Prog.		580,000		654,000
97	Payments to Tax Increment Fund				
	Total Appropriations	\$	580,000	\$	654,000
2018-2	2019 Special Revenue Funds				
240	Food Service	\$		\$	
	Total Campus Appropriations	\$	580,000	\$	654,000

		Studer	nt Data: Ethnic 2018-2019	city		Position Information (FTE's) 2019-2020		
	African	Asian Pac.		Native	White &			
Grade	American	Islander	Hispanic	American	<u>Other</u>			
EC PreK						Instruction	0.00	
K						Library	0.00	
1 2						Staff Development	0.00	
3						Stan Development	0.00	
4						Campus Administration	0.00	
5	100 000/						0.00	
6 7	100.00% 100.00%					Guidance & Counseling	0.00	
8	50.00%		50.00%			Health Services	0.00	
9	33.33%		66.67%					
10	66.67%		33.33%			Other Support	0.00	
11	50.00%				50.00%			
12	33.33%		66.67%					
Total Enrollment 1						Total Staff	0.00	



005 - GL Wiley Opportunity Center

1030 E. Live Oak Waco, Texas 76704 254-757-3829

Larryl Curtis, Principal

	2019-2020 General Fund Budget	18-19 d Expenditures	19-20 d Expenditures
11	Instruction	\$ 1,080,417	\$ 1,145,233
12	Instructional Resources and Media Services	, ,	
13	Instructional Staff Development and Curriculum Development		
21	Instructional Leadership		
23	School Leadership	422,699	436,804
31	Guidance, Counseling and Evaluation Svcs	70,861	75,492
32	Social Work Services		
33	Health Services	28,356	29,349
34	Student Transportation		
35	Food Services		
36	Extracurricular Activities		
41	General Administration		
51	Plant Maintenance and Operations	208,397	215,754
52	Security and Monitoring Services		
53	Data Processing Services		
61	Community Services		
71	Debt Service		
81	Facilities Acquisition and Construction		
95	Payments to Juvenile Justice Alternative Education Prog.		
97	Payments to Tax Increment Fund		
	Total Appropriations	\$ 1,810,730	\$ 1,902,632
2018-2	019 Special Revenue Funds	 	
240	Food Service	\$ 19,498	\$ 25,473
	Total Campus Appropriations	\$ 1,830,228	\$ 1,928,105

		Studen	it Data: Ethnic 2018-2019	Position Information (FTE's 2019-2020)		
	African	Asian Pac.		Native	White &		
Grade	American	Islander	Hispanic	American	Other		
EC						Instruction	19.00
PreK						Libunu	
K 1						Library	
2						Staff Development	
3	33.33%		66.67%			Stan Bevelopment	
4	100.00%					Campus Administration	7.00
5			100.00%				
6	50.00%		50.00%			Guidance & Counseling	1.00
7	25.00%		25.00%		50.00%	Haalth Carriera	1.00
8 9	25.00% 38.46%		75.00% 46.15%	7.69%	7.69%	Health Services	1.00
10	69.23%		30.77%	7.0970	7.0970	Other Support	4.00
11	75.00%		25.00%			Other Support	1.00
12	50.00%		50.00%				
	To	otal Enrollme	ent	Total Staff	32.00		



007 - Brazos High School 3005 Edna Waco, TX 76708 245-754-9422

Daphanie Latchison, Principal

Dropout Prevention

	2019-2020 General Fund Budget	18-19	19-20
		 d Expenditures	 d Expenditures
11	Instruction	\$ 870,713	\$ 866,534
12	Instructional Resources and Media Services		
13	Instructional Staff Development and Curriculum Development	10,320	10,320
21	Instructional Leadership		
23	School Leadership	232,099	235,705
31	Guidance, Counseling and Evaluation Svcs	65,239	130,663
32	Social Work Services		
33	Health Services		
34	Student Transportation		
35	Food Services		
36	Extracurricular Activities		
41	General Administration		
51	Plant Maintenance and Operations	58,366	59,795
52	Security and Monitoring Services		
53	Data Processing Services		
61	Community Services		55,933
71	Debt Service		
81	Facilities Acquisition and Construction		
95	Payments to Juvenile Justice Alternative Education Prog.		
97	Payments to Tax Increment Fund		
	Total Appropriations	\$ 1,236,737	\$ 1,358,950
2018-2	1019 Special Revenue Funds		
240	Food Service	\$ 18,471	\$ 18,872
	Total Campus Appropriations	\$ 1,255,208	\$ 1,377,822

			t Data:Ethnici 2018-2019	Position Information (FTE's) 2019-2020				
	African	Asian Pac.		Native	White &			
Grade	American	Islander	Hispanic	American	Other_			
EC						Instr	ruction	14.00
PreK								
K						Libra	ary	
1								
2						Staff	f Development	
3								4.00
4						Cam	pus Administration	4.00
5 6						Cuid	lance & Counceling	2.00
7						Guiu	lance & Counseling	2.00
8						Heal	th Services	
9	41.2%		47.06%		11.76%	ricai	idi Sci vices	
10	26.1%		67.39%		6.52%	Othe	er Support	2.00
11	33.9%		60.71%		5.36%	0.00		
12	40.0%		50.00%		10.00%			
Total Enrollment 223							Total Staff	22.00



043 - César Chávez Professional Development Middle School700 South 15th Street

00 South 15''' Stree Waco, Texas 76706 254-750-3736

Alonzo McAdoo, Principal

	2019-2020 General Fund Budget		18-19		19-20
	2019-2020 General Fund Budget	Budgete	d Expenditures	Budgete	ed Expenditures
11	Instruction	\$	3,695,586	\$	4,094,018
12	Instructional Resources and Media Services		57,337		56,331
13	Instructional Staff Development and Curriculum Development		83,569		78,416
21	Instructional Leadership				77,112
23	School Leadership		471,764		489,317
31	Guidance, Counseling and Evaluation Svcs		147,375		156,607
32	Social Work Services		1,255		
33	Health Services		31,368		33,857
34	Student Transportation				
35	Food Services				
36	Extracurricular Activities		76,205		77,894
41	General Administration				
51	Plant Maintenance and Operations		377,721		388,269
52	Security and Monitoring Services				
53	Data Processing Services				
61	Community Services		15,500		30,000
71	Debt Service				
81	Facilities Acquisition and Construction				
95	Payments to Juvenile Justice Alternative Education Prog.				
97	Payments to Tax Increment Fund				
	Total Appropriations	\$	4,957,680	\$	5,481,821
2018-2	2019 Special Revenue Funds				
240	Food Service	\$	138,481	\$	148,874
	Total Campus Appropriations	\$	5,096,161	\$	5,630,695
					•

			nt Data: Ethnio 2018-2019	city		Position Information (FTE's) 2019-2020	
	African	Asian Pac.		Native	White &		
Grade	American	Islander	Hispanic	American	Other		
EC PreK						Instruction	65.00
K 1						Library	2.00
2						Staff Development	1.00
4 5						Campus Administration	10.00
6 7	20.94% 19.52%	0.36% 0.34%	73.65% 75.00%		5.05% 5.14%	Guidance & Counseling	2.00
8 9	19.59%		73.65%	0.34%	6.42%	Health Services	1.00
10 11						Other Support	7.00
12							
	T	otal Enrollme	nt	Total Staff	88.00		



044 - Tennyson Middle School Atlas Academy

6100 Tennyson Dr. Waco, Texas 76710 254-772-1440

Matthew Rambo, Principal

	2019-2020 General Fund Budget		18-19	 19-20
	_	Budgete	d Expenditures	 d Expenditures
11	Instruction	\$	4,109,661	\$ 4,214,344
12	Instructional Resources and Media Services		26,825	28,714
13	Instructional Staff Development and Curriculum Development		158,165	182,324
21	Instructional Leadership			
23	School Leadership		463,226	482,719
31	Guidance, Counseling and Evaluation Svcs		136,904	144,744
32	Social Work Services			
33	Health Services		39,406	41,368
34	Student Transportation			
35	Food Services			
36	Extracurricular Activities		70,429	68,812
41	General Administration			
51	Plant Maintenance and Operations		366,484	374,127
52	Security and Monitoring Services			
53	Data Processing Services			
61	Community Services		15,500	
71	Debt Service			
81	Facilities Acquisition and Construction			
95	Payments to Juvenile Justice Alternative Education Prog.			
97	Payments to Tax Increment Fund			
	Total Appropriations	\$	5,386,600	\$ 5,537,152
2018-2	1019 Special Revenue Funds			
240	Food Service	\$	134,358	\$ 148,256
	Total Campus Appropriations	\$	5,520,958	\$ 5,685,408

		Studer	nt Data: Ethnic 2018-2019	city		Position Information (FTE's) 2019-2020	
	African	Asian Pac.		Native	White &		
Grade	American	Islander	Hispanic	American	Other		
EC						Instruction	62.00
PreK K						Library	1.00
1						Library	1.00
2						Staff Development	2.00
3							
4 5						Campus Administration	9.00
6	26.56%	0.31%	55.00%	0.31%	17.81%	Guidance & Counseling	2.00
7	27.02%	0.0270	55.79%	0.35%	16.84%	Caracines et Courissiinig	2.00
8	27.22%	1.58%	54.11%	0.32%	16.77%	Health Services	1.00
9						Oth an Communit	F 00
10 11						Other Support	5.00
12							
	T	otal Enrollme	nt		921	Total Staff	82.00



048 - Carver Middle School

1601 J. J. Flewellen Road Waco, Texas 76704 254-747-0787

Phillip Perry, Principal

	2019-2020 General Fund Budget		18-19		19-20
		Budgete	d Expenditures	Budgete	d Expenditures
11	Instruction	\$	2,399,598	\$	2,801,329
12	Instructional Resources and Media Services		27,835		40,931
13	Instructional Staff Development and Curriculum Development		125,960		78,008
21	Instructional Leadership				
23	School Leadership		485,723		521,511
31	Guidance, Counseling and Evaluation Svcs		151,719		162,343
32	Social Work Services		1,272		57,702
33	Health Services		36,907		40,065
34	Student Transportation				
35	Food Services				
36	Extracurricular Activities		62,132		22,518
41	General Administration				
51	Plant Maintenance and Operations		333,374		
52	Security and Monitoring Services		150		
53	Data Processing Services				
61	Community Services		61,515		
71	Debt Service				
81	Facilities Acquisition and Construction				
95	Payments to Juvenile Justice Alternative Education Prog.				
97	Payments to Tax Increment Fund				
	Total Appropriations	\$	3,686,185	\$	3,724,407
2018-2	2019 Special Revenue Funds				
240	Food Service	\$	116,682	\$	125,402
	Total Campus Appropriations	\$	3,802,867	\$	3,849,809

			nt Data: Ethnio 2018-2019	Position Information (FTE's) 2019-2020			
	African	Asian Pac.		Native	White &		
Grade	American	Islander	Hispanic	American	<u>Other</u>		
EC						Instruction	39.50
PreK							
K						Library	1.00
1 2						Staff Development	
3						Stan Development	
4						Campus Administration	7.00
5							
6	50.34%		45.64%		4.03%	Guidance & Counseling	2.00
7	50.00%	0.59%	44.12%		5.29%	Haalth Comisses	1.00
8 9	43.20%	0.59%	50.30%		5.92%	Health Services	1.00
10						Other Support	7.00
11							
12							
	To	otal Enrollme	nt	Total Staff	57.50		



050 - Indian Spring Middle School 500 N. University Parks Dr. Waco, Texas 76710 254-757-6200

Joseph Alexander, Principal

	2010 2020 Consul Fried Bridget		18-19		19-20
	2019-2020 General Fund Budget	Budgete	d Expenditures	Budgete	d Expenditures
11	Instruction	\$	2,781,586	\$	3,181,510
12	Instructional Resources and Media Services		59,862		75,664
13	Instructional Staff Development and Curriculum Development		135,557		163,170
21	Instructional Leadership				
23	School Leadership		472,634		500,228
31	Guidance, Counseling and Evaluation Svcs		147,114		158,573
32	Social Work Services				28,851
33	Health Services		37,354		39,620
34	Student Transportation				
35	Food Services				
36	Extracurricular Activities		64,016		20,922
41	General Administration				
51	Plant Maintenance and Operations		406,880		246,105
52	Security and Monitoring Services				
53	Data Processing Services				
61	Community Services				31,000
71	Debt Service				
81	Facilities Acquisition and Construction				
95	Payments to Juvenile Justice Alternative Education Prog.				
97	Payments to Tax Increment Fund				
	Total Appropriations	\$	4,105,003	\$	4,445,643
2018-2	1019 Special Revenue Funds				
240	Food Service	\$	117,888	\$	129,229
	Total Campus Appropriations	\$	4,222,891	\$	4,574,872

		Studen	t Data: Ethnic 2018-2019	city		Position Information (FTE's) 2019-2020		
	African	Asian Pac.		Native	White &			
Grade	American	Islander	Hispanic	American	Other			
EC						Instruction	45.50	
PreK								
K						Library	1.00	
1 2						Staff Development	1.00	
3						Stan Development	1.00	
4						Campus Administration	8.00	
5						'		
6	26.32%		66.08%		7.60%	Guidance & Counseling	2.00	
7	20.56%		70.00%		9.44%			
8	27.38%		68.45%		4.17%	Health Services	1.00	
9 10						Other Support	7.00	
11						опис зарроге	7.00	
12								
	To	otal Enrollme	nt		519	Total Staff	65.50	



101 - Alta Vista Elementary School

3637 Alta Vista Drive Waco, Texas 76706 254-660-3050

Karmen Logan, Principal

	2010 2020 Consul Fried Bridget		18-19		19-20
	2019-2020 General Fund Budget	Budgete	d Expenditures	Budgete	ed Expenditures
11	Instruction	\$	2,839,035	\$	3,277,773
12	Instructional Resources and Media Services		31,624		51,399
13	Instructional Staff Development and Curriculum Development		87,138		92,388
21	Instructional Leadership				
23	School Leadership		284,796		338,161
31	Guidance, Counseling and Evaluation Svcs		71,379		76,962
32	Social Work Services				28,851
33	Health Services		42,751		46,799
34	Student Transportation				
35	Food Services				
36	Extracurricular Activities				-
41	General Administration				
51	Plant Maintenance and Operations		177,437		111,025
52	Security and Monitoring Services				
53	Data Processing Services				
61	Community Services				36,000
71	Debt Service				
81	Facilities Acquisition and Construction				
95	Payments to Juvenile Justice Alternative Education Prog.				
97	Payments to Tax Increment Fund				
	Total Appropriations	\$	3,534,160	\$	4,059,358
2018-2	019 Special Revenue Funds				
240	Food Service	\$	81,472	\$	89,062
	Total Campus Appropriations	\$	3,615,632	\$	4,148,420

		Studer	nt Data: Ethnic 2018-2019		Position Information (FTE's) 2019-2020		
	African	Asian Pac.		Native	White &		
Grade	American	Islander	Hispanic	American	Other		
EC						Instruction	51.00
PreK	18.39%	1.15%	72.41%		8.05%		
K	23.61%	1.39%	66.67%		8.33%	Library	1.00
1	13.04%		73.91%		13.04%		
2	22.22%		61.11%		16.67%	Staff Development	
3	24.24%		65.15%		10.61%		
4	26.39%		61.11%		12.50%	Campus Administration	5.00
5	17.19%		71.88%		10.94%		
6						Guidance & Counseling	1.00
7						Haalth Camiaaa	1.00
8						Health Services	1.00
9 10						Other Support	3.00
10						Other Support	3.00
12							
12	To	otal Enrollme	ent		502	Total Staff	62.00




103 - Bell's Hill Professional Development School

2100 Ross Waco, Texas 76704 254-754-4171

Rebekah Mechell, Principal

	2010 2020 Caraval Fund Budget		18-19		19-20
	2019-2020 General Fund Budget	Budgete	d Expenditures	Budgete	ed Expenditures
11	Instruction	\$	3,570,075	\$	3,740,805
12	Instructional Resources and Media Services		28,002		29,051
13	Instructional Staff Development and Curriculum Development		18,945		1,350
21	Instructional Leadership				
23	School Leadership		246,806		354,010
31	Guidance, Counseling and Evaluation Svcs		133,339		142,025
32	Social Work Services				
33	Health Services		57,286		58,110
34	Student Transportation				
35	Food Services				
36	Extracurricular Activities				
41	General Administration				
51	Plant Maintenance and Operations		344,781		359,708
52	Security and Monitoring Services		80		100
53	Data Processing Services				
61	Community Services		15,500		30,000
71	Debt Service				
81	Facilities Acquisition and Construction				
95	Payments to Juvenile Justice Alternative Education Prog.				
97	Payments to Tax Increment Fund				
	Total Appropriations	\$	4,414,814	\$	4,715,159
2018-2	2019 Special Revenue Funds			•	
240	Food Service	\$	126,457	\$	135,722
	Total Campus Appropriations	\$	4,541,271	\$	4,850,881

			nt Data: Ethnic 2018-2019	city		Position Information (FTE's) 2019-2020		
	African	Asian Pac.		Native	White &			
Grade	American	Islander	Hispanic	American	Other			
EC	25.00%		75.00%			Instruction	69.00	
PreK	1.10%		97.80%		1.10%			
K	7.37%		90.53%	1.05%	1.05%	Library	1.00	
1	5.98%		92.31%		1.71%			
2	2.68%		92.86%		4.46%	Staff Development		
3	3.60%		92.79%	0.90%	2.70%			
4	7.89%		88.60%		3.51%	Campus Administration	7.00	
5	1.53%		96.18%		2.29%			
6						Guidance & Counseling	2.00	
7								
8						Health Services	1.00	
9								
10						Other Support	7.00	
11								
12								
	To	otal Enrollme	nt		775	Total Staff	87.00	



104 - Brook Avenue

Elementary School 720 Brook Ave. Waco, Texas 76708 254-750-3562

Julie Sapaugh, Principal

	2019-2020 General Fund Budget		18-19 d Expenditures	19-20 ed Expenditures
11	Instruction	\$	2,085,690	\$ 2,323,013
12	Instructional Resources and Media Services	•	34,815	34,966
13	Instructional Staff Development and Curriculum Development		3,800	9,000
21	Instructional Leadership			155,815
23	School Leadership		299,118	333,300
31	Guidance, Counseling and Evaluation Svcs		69,438	74,912
32	Social Work Services			100
33	Health Services		38,784	44,940
34	Student Transportation			
35	Food Services			
36	Extracurricular Activities			
41	General Administration			
51	Plant Maintenance and Operations		197,181	113,004
52	Security and Monitoring Services			
53	Data Processing Services			
61	Community Services			31,000
71	Debt Service			
81	Facilities Acquisition and Construction			
95	Payments to Juvenile Justice Alternative Education Prog.			
97	Payments to Tax Increment Fund			
	Total Appropriations	\$	2,728,826	\$ 3,120,050
2018-2	2019 Special Revenue Funds			
240	Food Service	\$	73,731	\$ 78,090
	Total Campus Appropriations	\$	2,802,557	\$ 3,198,140

			ata: Ethnicity 8-2019			Position Information (FTE's) 2019-2020		
Grade EC PreK K 1 2 3 4 5 6 7 8 9 10	African American 32.69% 35.09% 44.44% 29.17% 30.65% 36.54% 32.61%	Asian Pac. Islander 1.75%	Hispanic 63.46% 56.14% 48.15% 68.75% 66.13% 61.54% 67.39%	Native American	White & Other 3.85% 7.02% 7.41% 2.08% 3.23% 1.92%	·	elopment dministration & Counseling vices	36.00 1.00 7.00 1.00 1.00 2.00
12	T	otal Enrollme	nt	Total	Staff	48.00		



105 - Cedar Ridge Elementary School 2115 Meridian Ave. Waco, Texas 76708 254-756-1241

Helen Smith, Principal

	2010 2020 Conoral Fund Budget		18-19		19-20
	2019-2020 General Fund Budget	Budgete	d Expenditures	Budgete	ed Expenditures
11	Instruction	\$	2,609,760	\$	2,674,125
12	Instructional Resources and Media Services		25,414		26,682
13	Instructional Staff Development and Curriculum Development		60,536		70,394
21	Instructional Leadership				
23	School Leadership		247,078		264,920
31	Guidance, Counseling and Evaluation Svcs		61,535		64,753
32	Social Work Services				
33	Health Services		41,835		43,793
34	Student Transportation				
35	Food Services				
36	Extracurricular Activities				
41	General Administration				
51	Plant Maintenance and Operations		235,345		244,694
52	Security and Monitoring Services				
53	Data Processing Services				
61	Community Services		15,500		30,000
71	Debt Service				
81	Facilities Acquisition and Construction				
95	Payments to Juvenile Justice Alternative Education Prog.				
97	Payments to Tax Increment Fund				
	Total Appropriations	\$	3,297,003	\$	3,419,361
2018-2	2019 Special Revenue Funds				
240	Food Service	\$	91,635	\$	91,135
	Total Campus Appropriations	\$	3,388,638	\$	3,510,496

			nt Data: Ethnic 2018-2019	city		Position Information (FTE's) 2019-2020		
	African	Asian Pac.		Native	White &			
Grade	American	Islander	Hispanic	American	Other_			
EC						Instruction	52.00	
PreK	32.91%		60.76%		6.33%			
K	30.38%		60.76%	1.3%	7.59%	Library	1.00	
1	33.77%	1.30%	48.05%		16.88%			
2	23.81%		67.86%		8.33%	Staff Development	1.00	
3	34.72%		58.33%		6.94%			
4	28.00%		62.67%		9.33%	Campus Administration	5.00	
5	22.99%		72.41%		4.60%			
6						Guidance & Counseling	1.00	
7								
8						Health Services	1.00	
9						011 - 6 1	4.00	
10						Other Support	4.00	
11								
12	_							
	T	otal Enrollme	nt		554	Total Staff	65.00	



106 - Crestview

Elementary School 1120 New Road Waco, Texas 76710 254-776-1704

Samantha Craytor, Principal

	2019-2020 General Fund Budget		18-19 d Expenditures		19-20 d Expenditures
11	Instruction	\$	2,715,385	\$	2,695,992
12	Instructional Resources and Media Services	т	26,769	7	27,697
13	Instructional Staff Development and Curriculum Development		61,813		74,321
21	Instructional Leadership		•		,
23	School Leadership		345,046		260,371
31	Guidance, Counseling and Evaluation Svcs		61,499		65,748
32	Social Work Services		50,020		•
33	Health Services		41,223		43,182
34	Student Transportation				
35	Food Services				
36	Extracurricular Activities				
41	General Administration				
51	Plant Maintenance and Operations		240,148		246,293
52	Security and Monitoring Services				
53	Data Processing Services				
61	Community Services				
71	Debt Service				
81	Facilities Acquisition and Construction				
95	Payments to Juvenile Justice Alternative Education Prog.				
97	Payments to Tax Increment Fund				
	Total Appropriations	\$	3,541,903	\$	3,413,604
2018-2	019 Special Revenue Funds			1	
240	Food Service	\$	91,832	\$	96,613
	Total Campus Appropriations	\$	3,633,735	\$	3,510,217

		Studer	nt Data: Ethnic 2018-2019	city		Position Information (FTE's) 2019-2020		
	African	Asian Pac.		Native	White &			
Grade	American	Islander	Hispanic	American	Other_			
EC	40.00%		60.00%			Instruction		47.00
PreK	34.43%	1.64%	60.66%		3.28%			
K	25.00%		63.10%		11.90%	Library		1.00
1	25.40%		57.14%		17.46%			
2	26.58%		62.03%		11.39%	Staff Develor	pment	1.00
3	25.00%		60.23%		14.77%			
4	16.00%		73.33%		10.67%	Campus Adm	ninistration	5.00
5	27.16%		62.96%		9.88%			
6						Guidance & (Counseling	1.00
7								
8						Health Servio	ces	1.00
9						011		2.00
10						Other Suppo	ort	3.00
11 12								
12	_							
	To	otal Enrollme	nt		536	Total St	taff	59.00



107 - Dean Highland Elementary School 3300 Maple Waco, Texas 76707 254-752-3751

Thia Allen, Principal

	2019-2020 General Fund Budget		18-19		19-20
	2019-2020 General i una baaget	Budgete	d Expenditures	Budgete	ed Expenditures
11	Instruction	\$	3,419,847	\$	3,422,137
12	Instructional Resources and Media Services		36,260		37,307
13	Instructional Staff Development and Curriculum Development				
21	Instructional Leadership				
23	School Leadership		352,572		363,275
31	Guidance, Counseling and Evaluation Svcs		130,220		137,681
32	Social Work Services				
33	Health Services		55,094		55,907
34	Student Transportation				
35	Food Services				
36	Extracurricular Activities				
41	General Administration				
51	Plant Maintenance and Operations		298,611		309,275
52	Security and Monitoring Services				
53	Data Processing Services				
61	Community Services				
71	Debt Service				
81	Facilities Acquisition and Construction				
95	Payments to Juvenile Justice Alternative Education Prog.				
97	Payments to Tax Increment Fund				
	Total Appropriations	\$	4,292,604	\$	4,325,582
2018-2	1019 Special Revenue Funds	-			
240	Food Service	\$	123,597	\$	129,685
	Total Campus Appropriations	\$	4,416,201	\$	4,455,267

		Studer	nt Data: Ethnio 2018-2019	Position Information (FTE's) 2019-2020			
	African	Asian Pac.		Native	White &		
Grade	American	Islander	Hispanic	American	Other		
EC -				100.00%		Instruction	64.00
PreK	20.00%		69.41%		10.59%		
K	25.60%		61.60%	1.60%	11.20%	Library	1.00
1	30.19%		63.21%	0.94%	5.66%		
2	34.29%		56.19%		9.52%	Staff Development	
3	34.41%		50.54%	1.08%	13.98%		
4	31.13%		59.43%		9.43%	Campus Administration	7.00
5	25.47%	0.94%	66.98%		6.60%		
6						Guidance & Counseling	2.00
7							
8						Health Services	1.00
9						O.J. G	F 00
10						Other Support	5.00
11							
12							
	To	otal Enrollme	ent		727	Total Staff	80.00



109 - Hillcrest Professional Development Magnet School

4225 Pine Avenue Waco, Texas 76710 254-772-4286

Jennifer Lundquist, Principal

	2019-2020 General Fund Budget		18-19		19-20
	2019-2020 General Fund Budget	Budgete	d Expenditures	Budgete	d Expenditures
11	Instruction	\$	1,987,934	\$	2,021,370
12	Instructional Resources and Media Services		24,850		26,682
13	Instructional Staff Development and Curriculum Development		19,825		850
21	Instructional Leadership				
23	School Leadership		258,324		257,093
31	Guidance, Counseling and Evaluation Svcs		59,433		63,584
32	Social Work Services				
33	Health Services		36,377		37,788
34	Student Transportation				
35	Food Services				
36	Extracurricular Activities				
41	General Administration				
51	Plant Maintenance and Operations		177,345		188,499
52	Security and Monitoring Services				
53	Data Processing Services				
61	Community Services				
71	Debt Service				
81	Facilities Acquisition and Construction				
95	Payments to Juvenile Justice Alternative Education Prog.				
97	Payments to Tax Increment Fund				
	Total Appropriations	\$	2,564,088	\$	2,595,866
2018-2	1019 Special Revenue Funds				
240	Food Service	\$	91,015	\$	97,026
	Total Campus Appropriations	\$	2,655,103	\$	2,692,892

		Studer	nt Data: Ethnic 2018-2019	Position Information (FTE's) 2019-2020			
	African	Asian Pac.		Native	White &		
Grade	American	Islander	Hispanic	American	Other		
EC						Instruction	39.00
PreK	23.26%	2.33%	55.81%		18.60%		
K	6.15%		60.00%		33.85%	Library	1.00
1	25.00%		54.69%		20.31%		
2	16.67%		54.55%		28.79%	Staff Development	
3	20.00%		58.46%		21.54%		
4	14.71%		55.88%		29.41%	Campus Administration	5.00
5	25.71%	1.43%	47.14%		25.71%		
6						Guidance & Counseling	1.00
7							
8						Health Services	1.00
9						- · ·	
10						Other Support	3.00
11							
12							
	To	otal Enrollme	nt		441	Total Staff	50.00



110 - J. H. Hines Elementary School

301 Garrison St. Waco, Texas 76704 254-753-1362

Elijah Barefield, Principal

2019-2020 General Fund Budget 11 Instruction 12 Instructional Resources and Media Services 13 Instructional Staff Development and Curriculum Development 21 Instructional Leadership 23 School Leadership 31 Guidance, Counseling and Evaluation Svcs 32 Social Work Services 33 Health Services 34 Student Transportation 35 Food Services 36 Extracurricular Activities 41 General Administration 51 Plant Maintenance and Operations 52 Security and Monitoring Services 53 Data Processing Services 61 Community Services 71 Debt Service 81 Facilities Acquisition and Construction 95 Payments to Juvenile Justice Alternative Education Prog. 97 Payments to Tax Increment Fund Total Appropriations 2018-2019 Special Revenue Funds		18-19	19-20		
	2019-2020 General Fund Budget	Budgete	d Expenditures	Budgete	ed Expenditures
11	Instruction	\$	2,786,665	\$	3,341,394
12	Instructional Resources and Media Services		38,078		51,799
13	Instructional Staff Development and Curriculum Development		74,899		87,327
21	Instructional Leadership				
23	School Leadership		359,029		431,253
31	Guidance, Counseling and Evaluation Svcs		67,511		64,672
32	Social Work Services		78,705		139,404
33	Health Services		44,182		46,534
34	Student Transportation				
35	Food Services				
36	Extracurricular Activities		30,000		30,000
41	General Administration				
51	Plant Maintenance and Operations		306,154		187,491
52	Security and Monitoring Services				
53	Data Processing Services				
61	Community Services				31,000
71	Debt Service				
81	Facilities Acquisition and Construction				
95	Payments to Juvenile Justice Alternative Education Prog.				
97	Payments to Tax Increment Fund				
	Total Appropriations	\$	3,785,223	\$	4,410,874
2018-2	2019 Special Revenue Funds	-			
240	Food Service	\$	96,178	\$	100,336
	Total Campus Appropriations	\$	3,881,401	\$	4,511,210

		Studer	nt Data: Ethnic 2018-2019	Position Information (FTE's) 2019-2020			
	African	Asian Pac.		Native	White &		
Grade	American	Islander	Hispanic	American	Other		
EC	80.00%		20.00%			Instruction	55.00
PreK	66.67%		23.81%		9.52%		
K	75.61%		17.07%		7.32%	Library	1.00
1	71.43%		21.43%		7.14%		
2	70.27%		25.68%		4.05%	Staff Development	1.00
3	78.16%		16.09%		5.75%		
4	77.63%		15.79%		6.58%	Campus Administration	6.00
5	62.71%		27.12%		10.17%		
6						Guidance & Counseling	1.00
7							
8						Health Services	1.00
9						Oth su Course set	F 00
10						Other Support	5.00
11 12							
12	_		_		=16		
	То	otal Enrollme	nt		516	Total Staff	70.00



112 - Kendrick Elementary School

1801 Kendrick Lane Waco, Texas 76711 254-752-3316

Isabel Lozano, Principal

	2019-2020 General Fund Budget		18-19		19-20
	•	Budgete	ed Expenditures	Budgete	ed Expenditures
11	Instruction	\$	2,356,982	\$	2,514,018
12	Instructional Resources and Media Services		31,620		32,431
13	Instructional Staff Development and Curriculum Development		4,820		25,600
21	Instructional Leadership				
23	School Leadership		258,417		269,415
31	Guidance, Counseling and Evaluation Svcs		64,842		69,111
32	Social Work Services				
33	Health Services		33,920		34,737
34	Student Transportation				
35	Food Services				
36	Extracurricular Activities				
41	General Administration				
51	Plant Maintenance and Operations		203,493		212,136
52	Security and Monitoring Services				
53	Data Processing Services				
61	Community Services				
71	Debt Service				
81	Facilities Acquisition and Construction				
95	Payments to Juvenile Justice Alternative Education Prog.				
97	Payments to Tax Increment Fund				
	Total Appropriations	\$	2,954,094	\$	3,157,448
2018-2	2019 Special Revenue Funds				
240	Food Service	\$	83,640	\$	88,200
	Total Campus Appropriations	\$	3,037,734	\$	3,245,648

		Stude	ent Data: Ethn 2018-2019	Position Information (FTE's) 2019-2020			
	African	Asian Pac.	2010 2019	Native	White &	2019-2020	
Grade	American	Islander	Hispanic	American	Other		
EC						Instruction	47.00
PreK	2.50%		87.50%		10.00%		
K	11.59%	1.45%	79.71%		7.25%	Library	1.00
1	12.16%	1.35%	79.73%		6.76%		
2	12.50%		83.33%		4.17%	Staff Development	
3	8.43%	1.20%	83.13%		7.23%		
4	15.19%		78.48%		6.33%	Campus Administration	5.00
5	22.62%	1.19%	75.00%		1.19%		
6						Guidance & Counseling	1.00
7							
8						Health Services	1.00
9							
10						Other Support	4.00
11							
12							
	T	otal Enrollme	nt		501	Total Staff	59.00



116 - Mountainview Elementary School

5901 Bishop Dr. Waco, Texas 76710 254-772-2520

Melissa Pritchard, Principal

	2019-2020 General Fund Budget	18-19	19-20 Budgeted Expenditures		
	-	 ed Expenditures			
11	Instruction	\$ 1,870,840	\$	1,959,595	
12	Instructional Resources and Media Services	26,522		27,832	
13	Instructional Staff Development and Curriculum Development	26,720		9,500	
21	Instructional Leadership				
23	School Leadership	264,403		274,177	
31	Guidance, Counseling and Evaluation Svcs	59,665		63,915	
32	Social Work Services				
33	Health Services	31,393		35,190	
34	Student Transportation				
35	Food Services				
36	Extracurricular Activities				
41	General Administration				
51	Plant Maintenance and Operations	204,482		215,642	
52	Security and Monitoring Services				
53	Data Processing Services				
61	Community Services				
71	Debt Service				
81	Facilities Acquisition and Construction				
95	Payments to Juvenile Justice Alternative Education Prog.				
97	Payments to Tax Increment Fund				
	Total Appropriations	\$ 2,484,025	\$	2,585,851	
2018-2	2019 Special Revenue Funds				
240	Food Service	\$ 81,568	\$	87,121	
	Total Campus Appropriations	\$ 2,565,593	\$	2,672,972	

		Stude	ent Data: Ethni 2018-2019	Position Information (FTE's) 2019-2020			
	African	Asian Pac.		Native	White &		
Grade	American	Islander	Hispanic	American	Other		
EC						Instruction	39.00
PreK	30.77%		46.15%		23.08%		
K	19.23%		38.46%		42.31%	Library	1.00
1	19.67%	4.92%	47.54%		27.87%		
2	17.54%		45.61%		36.84%	Staff Development	
3	22.03%	3.39%	40.68%		33.90%		
4	22.92%		35.42%		41.67%	Campus Administration	5.00
5	23.73%	3.39%	38.98%		33.90%		
6						Guidance & Counseling	1.00
7							
8						Health Services	1.00
9							
10						Other Support	4.00
11							
12							
	T	otal Enrollme	nt		375	Total Staff	51.00



120 - Parkdale Professional Development School

Development School 6400 Edmond Ave. Waco, Texas 76710 254-772-2170

Marsha Henry, Principal

	2019-2020 General Fund Budget	18-19 d Expenditures	Rudaete	19-20 d Expenditures
11	Instruction	 2,840,311	\$	3,195,553
12	Instructional Resources and Media Services	\$, ,	P	
13		28,902		29,951
21	Instructional Staff Development and Curriculum Development Instructional Leadership	19,311		3,800
	•	200 622		201 620
23	School Leadership	289,632		301,639
31	Guidance, Counseling and Evaluation Svcs	63,282		131,119
32	Social Work Services	E0 103		60.102
33	Health Services	59,103		60,102
34	Student Transportation			
35	Food Services			
36	Extracurricular Activities			
41	General Administration			
51	Plant Maintenance and Operations	221,970		231,138
52	Security and Monitoring Services			
53	Data Processing Services			
61	Community Services			
71	Debt Service			
81	Facilities Acquisition and Construction			
95	Payments to Juvenile Justice Alternative Education Prog.			
97	Payments to Tax Increment Fund			
	Total Appropriations	\$ 3,522,511	\$	3,953,302
2018-2	1019 Special Revenue Funds			
240	Food Service	\$ 82,085	\$	84,962
	Total Campus Appropriations	\$ 3,604,596	\$	4,038,264

			t Data: Ethnic 2018-2019	Position Information (FTE's) 2019-2020			
	African	Asian Pac.		Native	White &		
Grade	American	Islander	Hispanic	American	Other	.	50.00
EC	40.040/		70.00%		30.00%	Instruction	60.00
PreK	43.21%		39.51%		17.28%		
K	41.84%	1.02%	43.88%		13.27%	Library	1.00
1	43.48%		37.39%		19.13%		
2	41.94%	1.08%	36.56%		20.43%	Staff Development	
3	50.88%	2.63%	39.47%		7.02%		
4	52.94%	1.47%	29.41%		16.18%	Campus Administration	6.00
5	38.89%	1.11%	35.56%		24.44%	•	
6						Guidance & Counseling	2.00
7							
8						Health Services	1.00
9							
10						Other Support	4.00
11						2000 2000	
12							
	T	otal Enrollme	nt	Total Staff	74.00		



121 - Provident Heights Professional Development School

2415 Bosque Ave. Waco, Texas 76707 254-750-3930

Debbie Sims, Principal

2019-2020 General Fund Budget			18-19	19-20		
	2019-2020 General Fund Budget	Budgete	d Expenditures	Budgeted Expenditures		
11	Instruction	\$	1,919,239	\$	2,155,427	
12	Instructional Resources and Media Services		33,857		34,908	
13	Instructional Staff Development and Curriculum Development				2,435	
21	Instructional Leadership					
23	School Leadership		267,318		275,752	
31	Guidance, Counseling and Evaluation Svcs		72,708		77,020	
32	Social Work Services					
33	Health Services		35,276		37,241	
34	Student Transportation					
35	Food Services					
36	Extracurricular Activities		400		100	
41	General Administration					
51	Plant Maintenance and Operations		200,557		208,447	
52	Security and Monitoring Services					
53	Data Processing Services					
61	Community Services		15,500			
71	Debt Service					
81	Facilities Acquisition and Construction					
95	Payments to Juvenile Justice Alternative Education Prog.					
97	Payments to Tax Increment Fund					
	Total Appropriations	\$	2,544,855	\$	2,791,330	
2018-2	019 Special Revenue Funds					
240	Food Service	\$	75,823	\$	77,471	
	Total Campus Appropriations	\$	2,620,678	\$	2,868,801	

Student Data: Ethnicity 2018-2019							Position Information (l 2019-2020	FTE's)
	African	Asian Pac.		Native	White &			
Grade	American	Islander	Hispanic	American	Other_			
EC							Instruction	42.00
PreK	20.00%		73.33%		6.67%			
K	28.81%		61.02%		10.17%		Library	1.00
1	32.73%		63.64%		3.64%			
2	24.00%		72.00%		4.00%		Staff Development	
3	30.77%		63.46%		5.77%			
4	28.57%		69.39%		2.04%		Campus Administration	5.00
5	28.07%		68.42%		3.51%			
6							Guidance & Counseling	1.00
7								
8							Health Services	1.00
9							Other Court	2.00
10							Other Support	3.00
11								
12	_							
	To	otal Enrollme	ent		367		Total Staff	53.00



127 - Lake Air Montessori Magnet School

4601 Cobbs Dr. Waco, Texas 76710 254-772-1910

Stephanie Tankersley, Principal

2019-2020 General Fund Budget			18-19 Budgeted Expenditures		19-20 d Expenditures
11	Instruction	\$	3,587,786	\$	3,832,068
12	Instructional Resources and Media Services	Ψ	29,227	Ψ	29,134
13	Instructional Staff Development and Curriculum Development		122,560		79,195
21	Instructional Leadership		122,300		75,155
23	School Leadership		352,914		361,038
31	Guidance, Counseling and Evaluation Svcs		127,763		138,243
32	Social Work Services		12,7,00		200/2 .0
33	Health Services		53,789		56,560
34	Student Transportation		55/155		/
35	Food Services				
36	Extracurricular Activities		13,395		13,457
41	General Administration		•		,
51	Plant Maintenance and Operations		300,505		314,911
52	Security and Monitoring Services		300		2,700
53	Data Processing Services				
61	Community Services				
71	Debt Service				
81	Facilities Acquisition and Construction				
95	Payments to Juvenile Justice Alternative Education Prog.				
97	Payments to Tax Increment Fund				
	Total Appropriations	\$	4,588,239	\$	4,827,306
2018-2	019 Special Revenue Funds				
240	Food Service	\$	89,076	\$	79,702
	Total Campus Appropriations	\$	4,677,315	\$	4,907,008
	Total Campus Appropriations	\$	4,677,315	\$	4,907,008

			nt Data: Ethnic 2018-2019	Position Information 2019-2020	` '		
	African	Asian Pac.		Native	White &		
Grade	American	Islander	Hispanic	American	Other_		
EC						Instruction	76.00
PreK	18.66%	1.5%	57.46%		22.39%		
K	18.60%		65.12%		16.28%	Library	1.00
1	16.22%		59.46%		24.32%		
2	13.33%		64.00%		22.67%	Staff Development	1.00
3	17.81%		61.64%	1.37%	19.18%		
4	10.98%	1.2%	60.98%		26.83%	Campus Administration	7.00
5	15.00%		61.25%		23.75%		
6	20.55%		68.49%		10.96%	Guidance & Counseling	2.00
7	17.24%		63.79%		18.97%		
8	7.50%		80.00%		12.50%	Health Services	1.00
9							
10						Other Support	6.00
11							
12							
Total Enrollment 775						Total Staff	94.00



129 - West Avenue Elementary School

1101 N. 15th St. Waco, Texas 76707 254-750-3900

John Weeks, Principal

2019-2020 General Fund Budget			18-19 d Expenditures		19-20 d Expenditures
11	Instruction	\$	1,839,954	\$	1,815,037
12	Instructional Resources and Media Services	Ψ	28,606	Ψ	29,701
13	Instructional Staff Development and Curriculum Development		2,150		1,500
21	Instructional Leadership		_,		2,000
23	School Leadership		254,746		260,466
31	Guidance, Counseling and Evaluation Svcs		62,480		66,739
32	Social Work Services		50		50
33	Health Services		39,954		41,343
34	Student Transportation				
35	Food Services				
36	Extracurricular Activities				
41	General Administration				
51	Plant Maintenance and Operations		186,284		198,366
52	Security and Monitoring Services				
53	Data Processing Services				
61	Community Services				
71	Debt Service				
81	Facilities Acquisition and Construction				
95	Payments to Juvenile Justice Alternative Education Prog.				
97	Payments to Tax Increment Fund				
	Total Appropriations	\$	2,414,224	\$	2,413,202
2018-2	2019 Special Revenue Funds	<u></u>			
240	Food Service	\$	78,794	\$	79,702
	Total Campus Appropriations	\$	2,493,018	\$	2,492,904

Student Data: Ethnicity 2018-2019						Position Inform 2019-2	` ′
	African	Asian Pac.		Native	White &		
Grade	American	Islander	Hispanic	American	Other		
EC			100.00%			Instruction	35.00
PreK	43.18%		47.73%		9.09%		
K	44.68%		48.94%		6.38%	Library	1.00
1	44.26%		47.54%		8.20%		
2	38.89%		55.56%		5.56%	Staff Development	
3	40.00%		48.89%		11.11%		
4	33.33%		64.29%		2.38%	Campus Administration	5.00
5	27.27%		70.45%		2.27%		
6						Guidance & Counseling	1.00
7							
8						Health Services	1.00
9							
10						Other Support	3.00
11							
12							
	To	otal Enrollme	nt		338	Total Staff	46.00



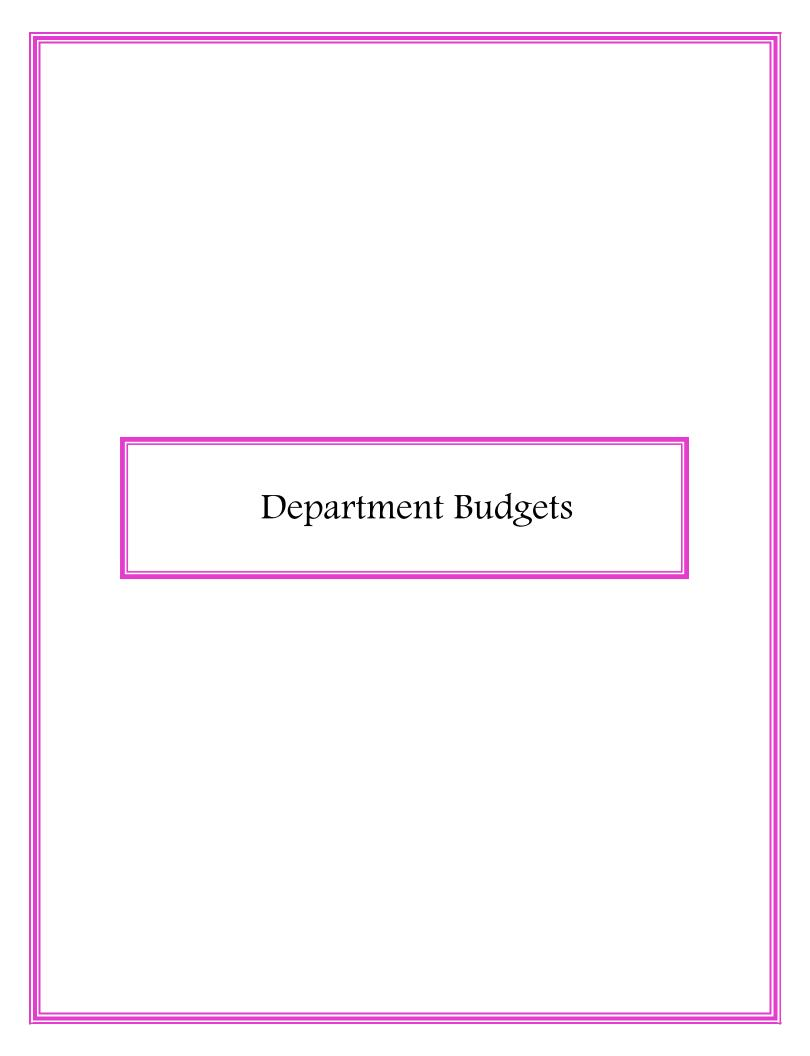
130 - South Waco Professional Development School

2104 Gurley Lane Waco, Texas 76706 254-753-6802

Twana Lee, Principal

Instruction \$ 2,493,817 \$ 2,537,292 Instructional Resources and Media Services 26,085 27,982 Instructional Staff Development & Curriculum Development 2,850 3,350 Instructional Leadership 268,403 268,525 Guidance, Counseling and Evaluation Svcs 91,644 98,901 Social Work Services 64,926 66,070 Health Services 64,926 66,070 Extracurricular Activities 62,000 Services 217,925 229,285 Extracurricular Activities 227,925 229,285 Security and Monitoring Services 321,7925 229,285 Extracurricular Activities 421,7925 229,285 Extracurricular Activities 52,700 Debt Service 53 Data Processing Services 54 Community Services 55 Deta Processing Services 55 Deta Processing Services 56 Community Services 57 Debt Service 77 Debt Service 78 Facilities Acquisition and Construction 79 Payments to Juvenile Justice Alternative Education Prog. 99 Payments to Tax Increment Fund 70 Total Appropriations \$ 3,165,650 \$ 3,231,405	2019-2020 General Fund Budget			18-19	19-20		
12 Instructional Resources and Media Services 26,085 27,982 13 Instructional Staff Development & Curriculum Development 2,850 3,350 21 Instructional Leadership 268,403 268,525 23 School Leadership 268,403 268,525 31 Guidance, Counseling and Evaluation Svcs 91,644 98,901 32 Social Work Services 64,926 66,070 33 Health Services 64,926 66,070 34 Student Transportation 54,926 66,070 35 Food Services 54 54,926 66,070 36 Extracurricular Activities 56 57 57 57 57 57 57 57 57 57 57 57 57 57 57 57 57 57 57 57 57 57 57 57 57 57 57 57 57 57 57 57 57 57 57 57 57 57 57 57 57 57 57 57 57 57 57 57 57 57 57 57 57 57		2019-2020 General Fund Budget	Budgete	Budgeted Expenditures		ed Expenditures	
13 Instructional Staff Development & Curriculum Development 2,850 3,350 21 Instructional Leadership 268,403 268,525 23 School Leadership 268,403 268,525 31 Guidance, Counseling and Evaluation Svcs 91,644 98,901 32 Social Work Services 64,926 66,070 34 Student Transportation 51 52 52 35 Food Services 52 52 52 52 52 52 52 52 52 52 52 52 52 52 52 52 52 52 52 52 52 52 52 52 52 52 52 52 52 52 52 52 52 52 52 52 52 52 52 52 52 52 52 52 52 52 52 52 52 52 52 52 52 52 52 52 52 52 52 52 52 52 52 52 52 52 52	11	Instruction	\$	2,493,817	\$	2,537,292	
21 Instructional Leadership 268,403 268,525 23 School Leadership and Evaluation Svcs 91,644 98,901 32 Social Work Services 31 Health Services 64,926 66,070 34 Student Transportation 35 Food Services 41 General Administration 41 General Administration 41 General Administration 41 51 Plant Maintenance and Operations 217,925 229,285 229,285 229,285 229,285 229,285 229,285 229,285 229,285 229,285 229,285 229,285 229,285 229,285 229,285 229,285 229,285 229,285 229,285 229,285 229,285 229,285 229,285 229,285 229,285 229,285 229,285 229,285 229,285 229,285 229,285 229,285 229,285 229,285 229,285 229,285 229,285 229,285 229,285 229,285 229,285 229,285 229,285 229,285 229,285 229,285 229,285 229,285 229,285 229,285 229,285 229,285 229,285 229,285	12	Instructional Resources and Media Services		26,085		27,982	
23 School Leadership 268,525 31 Guidance, Counseling and Evaluation Svcs 91,644 98,901 32 Social Work Services	13	Instructional Staff Development & Curriculum Development		2,850		3,350	
Guidance, Counseling and Evaluation Svcs 91,644 98,901 Social Work Services Health Services 64,926 66,070 Student Transportation Food Services Extracurricular Activities General Administration Plant Maintenance and Operations 217,925 229,285 Security and Monitoring Services Data Processing Services Community Services Debt Service Facilities Acquisition and Construction Payments to Juvenile Justice Alternative Education Prog. Payments to Tax Increment Fund Total Appropriations \$ 3,165,650 \$ 3,231,405	21	Instructional Leadership					
Social Work Services Health Services Student Transportation Food Services Extracurricular Activities General Administration Plant Maintenance and Operations Security and Monitoring Services Data Processing Services Community Services Exclitites Acquisition and Construction Payments to Juvenile Justice Alternative Education Prog. Payments to Tax Increment Fund Total Appropriations \$ 3,165,650 \$ 3,231,405	23	School Leadership		268,403		268,525	
Health Services Health Services Student Transportation Food Services Extracurricular Activities General Administration Plant Maintenance and Operations Security and Monitoring Services Data Processing Services Community Services Debt Service Facilities Acquisition and Construction Payments to Juvenile Justice Alternative Education Prog. Payments to Tax Increment Fund Total Appropriations 64,926 66,070 64,926 66,070 64,926 66,070 64,926 66,070 64,926 66,070 64,926 66,070 64,926 66,070 64,926 66,070 64,926 66,070 64,926 66,070 64,926 66,070 64,926 66,070 66,070 66,070 66,070 66,070 66,070 66,070 66,070 66,070 66,070 66,070 66,070 66,070 66,070 66,070 66,070 66,070 66,070 66,070 66,070 66,070 66,070 66,070 66,070 66,070 66,070 66,070 66,070 66,070 66,070 66,070 66,070 66,070 66,070 66,070 66,070 66,070 66,070 66,070 66,070 66,070 66,070 66,070 66,070 66,070 66,070 66,070 66,070 66,070 66,070 66,070 66,070 66,070 66,070 66,070 66,070 66,070 66,070 66,070 66,070 66,070 66,070 66,070 66,070 66,070 66,070 66,070 66,070 66,070 66,070 66,070 66,070 66,070 66,070 66,070 66,070 66,070 66,070 66,070 66,070 66,070 66,070 66,070 66,070 66,070 66,070 66,070 66,070 66,070 66,070 66,070 66,070 66,070 66,070 66,070 66,070 66,070 66,070 66,070 66,070 66,070 66,070 66,070 66,070 66,070 66,070 66,070 66,070 66,070 66,070 66,070 66,070 66,070 66,070 66,070 66,070 66,070 66,070 66,070 66,070 66,070 66,070 66,070 66,070 66,070 66,070 66,070 66,070 66,070 66,070 66,070 66,070 66,070 66,070 66,070 66,070 66,070 66,070 66,070 66,070 66,070 66,070 67,070 67,070 67,070 67,070 67,070 67,070 67,070 67,070 67,070 67,070 67,070 67,070 67,070 67,070 67,070 67,070 67,070 67,070 67,070 67,070 67,070 67,070 67,070 67,070 67,070 67,070 67,070 67,070 67,070 67,070 67,070 67,070 67,070 67,070 67,070 67,070 67,070 67,070 67,070 67,070	31	Guidance, Counseling and Evaluation Svcs		91,644		98,901	
Student Transportation Food Services Extracurricular Activities General Administration Plant Maintenance and Operations Security and Monitoring Services Data Processing Services Community Services Debt Service Facilities Acquisition and Construction Payments to Juvenile Justice Alternative Education Prog. Payments to Tax Increment Fund Total Appropriations \$ 3,165,650 \$ 3,231,405	32	Social Work Services					
Food Services Extracurricular Activities General Administration Plant Maintenance and Operations Security and Monitoring Services Data Processing Services Community Services Debt Service Facilities Acquisition and Construction Payments to Juvenile Justice Alternative Education Prog. Payments to Tax Increment Fund Total Appropriations \$ 3,165,650 \$ 3,231,405	33	Health Services		64,926		66,070	
Extracurricular Activities General Administration Plant Maintenance and Operations Security and Monitoring Services Data Processing Services Community Services Debt Service Facilities Acquisition and Construction Payments to Juvenile Justice Alternative Education Prog. Payments to Tax Increment Fund Total Appropriations \$ 3,165,650 \$ 3,231,405	34	Student Transportation					
General Administration Plant Maintenance and Operations Security and Monitoring Services Data Processing Services Community Services Debt Service Facilities Acquisition and Construction Payments to Juvenile Justice Alternative Education Prog. Payments to Tax Increment Fund Total Appropriations 217,925 229,285 229,285 229,285 229,285 229,285 229,285 229,285 229,285 229,285 229,285 229,285 229,285 229,285 229,285 229,285 229,285 229,285 229,285 229,285 229,285 229,285 229,285 229,285 229,285 229,285 229,285 229,285 229,285 229,285 229,285 229,285 229,285 229,285 229,285 229,285 229,285 229,285 229,285 229,285 229,285 229,285 229,285 229,285 229,285 229,285 229,285 229,285 229,285 229,285 229,285 229,285 229,285 229,285 229,285 229,285 229,285 229,285 229,285 229,285 229,285 229,285 229,285 229,285 229,285 229,285 229,285 229,285 229,285 229,285 229,285 229,285 229,285 229,285 229,285 229,285 229,285 229,285 229,285 229,285 229,285 229,285 229,285 229,285 229,285 229,285 229,285 229,285 229,285 229,285 229,285 229,285 229,285 229,285 229,285 229,285 229,285 229,285 229,285 229,285 229,285 229,285 229,285 229,285 229,285 229,285 229,285 229,285 229,285 229,285 229,285 229,285 229,285 229,285 229,285 229,285 229,285 229,285 229,285 229,285 229,285 229,285 229,285 229,285 229,285 229,285 229,285 229,285 229,285 229,285 229,285 229,285 229,285 229,285 229,285 229,285 229,285 229,285 229,285 229,285 229,285 229,285 229,285 229,285 229,285 229,285 229,285 229,285 229,285 229,285 229,285 229,285 229,285 229,285 229,285 229,285 229,285 229,285 229,285 229,285 229,285 229,285 229,285 229,285 229,285 229,285 229,285 229,285 229,285 229,285 229,285 229,285 229,285 229,285 229,285 229,285 229,285 229,285 229,285 229,285 229,285 229,285 229,285 229,285 229,285 229,285 229,285 229,285 229,285 229,285 229,285 229,285 229,285 229,285 229,285 229,285 229,285 229,285 229,285 229,285 229,285 229,285 229,285 229,285 229,285 229,285 229,285 229,285 229,285 229,285 229,285 229,285 229,285 229,285 229,285 229,285 229,285 229,285 229,28	35	Food Services					
Plant Maintenance and Operations 217,925 229,285 Security and Monitoring Services Data Processing Services Community Services Debt Service Facilities Acquisition and Construction Payments to Juvenile Justice Alternative Education Prog. Payments to Tax Increment Fund Total Appropriations \$ 3,165,650 \$ 3,231,405	36	Extracurricular Activities					
52 Security and Monitoring Services 53 Data Processing Services 61 Community Services 71 Debt Service 81 Facilities Acquisition and Construction 95 Payments to Juvenile Justice Alternative Education Prog. 97 Payments to Tax Increment Fund Total Appropriations \$ 3,165,650 \$ 3,231,405	41	General Administration					
Data Processing Services Community Services Debt Service Facilities Acquisition and Construction Payments to Juvenile Justice Alternative Education Prog. Payments to Tax Increment Fund Total Appropriations \$ 3,165,650 \$ 3,231,405	51	Plant Maintenance and Operations		217,925		229,285	
Community Services Debt Service Facilities Acquisition and Construction Payments to Juvenile Justice Alternative Education Prog. Payments to Tax Increment Fund Total Appropriations \$ 3,165,650 \$ 3,231,405	52	Security and Monitoring Services					
Debt Service Facilities Acquisition and Construction Payments to Juvenile Justice Alternative Education Prog. Payments to Tax Increment Fund Total Appropriations \$ 3,165,650 \$ 3,231,405	53	Data Processing Services					
Facilities Acquisition and Construction Payments to Juvenile Justice Alternative Education Prog. Payments to Tax Increment Fund Total Appropriations \$ 3,165,650 \$ 3,231,405	61	Community Services					
Payments to Juvenile Justice Alternative Education Prog. Payments to Tax Increment Fund Total Appropriations \$ 3,165,650 \$ 3,231,405	71	Debt Service					
97 Payments to Tax Increment Fund Total Appropriations \$ 3,165,650 \$ 3,231,405	81	Facilities Acquisition and Construction					
Total Appropriations \$ 3,165,650 \$ 3,231,405	95	Payments to Juvenile Justice Alternative Education Prog.					
	97	Payments to Tax Increment Fund					
2010 2010 2 11 2 5 1		Total Appropriations	\$	3,165,650	\$	3,231,405	
2018-2019 Special Revenue Funds	2018-2	019 Special Revenue Funds					
240 Food Service \$ 98,909 \$ 105,393	240	Food Service	\$	98,909	\$	105,393	
Total Campus Appropriations \$ 3,264,559 \$ 3,336,798		Total Campus Appropriations	\$	3,264,559	\$	3,336,798	

		Stude	ent Data: Ethn	Position Information (FTE's)			
2018-2019						2019-2020	
	African	Asian Pac.		Native	White &		
Grade	American	Islander	Hispanic	American	Other		
EC	20.00%		40.00%		40.00%	Instruction	48.00
PreK	53.45%	1.72%	39.66%		5.17%		
K	46.51%		41.86%		11.63%	Library	1.00
1	48.00%		40.00%		12.00%		
2	60.81%		37.84%		1.35%	Staff Development	
3	52.17%	1.45%	33.33%		13.04%		
4	55.41%		37.84%		6.76%	Campus Administration	5.00
5	44.44%	1.59%	46.03%		7.94%		
6						Guidance & Counseling	2.00
7							
8						Health Services	1.00
9							
10						Other Support	4.00
11							
12							
	To	otal Enrollme	nt		504	Total Staff	61.00



10 Superintendent											
Dr. Susan Kincannon, Superintendent of Schools											
2019-2020 General Fund Budget		udgeted ditures		Budgeted nditures							
11 Instruction											
12 Instructional Resources and Media Services											
13 Instructional Staff Development and Curriculum Development											
21 Instructional Leadership											
23 School Leadership											
31 Guidance, Counseling and Evaluation Services											
32 Social Work Services											
33 Health Services											
34 Student Transportation											
35 Food Services											
36 Extra-curricular Activities											
41 General Administration		467,726		403,485							
51 Plant Maintenance and Operations											
52 Security and Monitoring Services											
53 Data Processing Services											
61 Community Services											
71 Debt Service											
81 Facilities Acquisition and Construction											
91 Contracted Instructional Services Between Schools											
92 Purchase or Sale of WADA											
93 Payments to Fiscal Agent/Member District of Shared Services											
95 Payments to Juvenile Justice Alternative Education Program											
97 Payments to Tax Increment Fund											
99 Other Intergovernmental Charges											
Total Department Appropriations	\$	467,726	\$	403,485							

10 School Board										
Dr. Susan Kincannon, Superintendent of Schools										
2019-2020 General Fund Budget	18-19 Budgeted Expenditures	19-20 Budgeted Expenditures								
11 Instruction										
12 Instructional Resources and Media Services										
13 Instructional Staff Development and Curriculum Development										
21 Instructional Leadership										
23 School Leadership										
31 Guidance, Counseling and Evaluation Services										
32 Social Work Services										
33 Health Services										
34 Student Transportation										
35 Food Services										
36 Extra-curricular Activities										
41 General Administration	63,540	63,540								
51 Plant Maintenance and Operations										
52 Security and Monitoring Services										
53 Data Processing Services										
61 Community Services										
71 Debt Service										
81 Facilities Acquisition and Construction										
91 Contracted Instructional Services Between Schools										
92 Purchase or Sale of WADA										
93 Payments to Fiscal Agent/Member District of Shared Services										
95 Payments to Juvenile Justice Alternative Education Program										
97 Payments to Tax Increment Fund										
99 Other Intergovernmental Charges										
Total Department Appropriations	\$ 63,540	\$ 63,540								

11 Communications Of	fice								
Kyle DeBeer, Assistant Superintendent of Communications & Community Engagement									
2019-2020 General Fund Budget	18-19 Budgeted Expenditures	19-20 Bud Expendi	5						
11 Instruction									
12 Instructional Resources and Media Services									
13 Instructional Staff Development and Curriculum Development									
21 Instructional Leadership									
23 School Leadership									
31 Guidance, Counseling and Evaluation Services									
32 Social Work Services									
33 Health Services									
34 Student Transportation									
35 Food Services									
36 Extra-curricular Activities									
41 General Administration	645,169	9 6	91,622						
51 Plant Maintenance and Operations									
52 Security and Monitoring Services									
53 Data Processing Services									
61 Community Services									
71 Debt Service									
81 Facilities Acquisition and Construction									
91 Contracted Instructional Services Between Schools									
92 Purchase or Sale of WADA									
93 Payments to Fiscal Agent/Member District of Shared Services									
95 Payments to Juvenile Justice Alternative Education Program									
97 Payments to Tax Increment Fund									
99 Other Intergovernmental Charges									
Total Department Appropriations	\$ 645,169	9 \$ 6	91,622						

12 Community Resources Kyle DeBeer, Assistant Superintendent of Communications & Community Engagement 18-19 Budgeted 19-20 Budgeted 2019-2020 General Fund Budget Expenditures Expenditures 11 Instruction 12 Instructional Resources and Media Services 13 Instructional Staff Development and Curriculum Development 21 Instructional Leadership 23 School Leadership 31 Guidance, Counseling and Evaluation Services 32 Social Work Services 33 Health Services 34 Student Transportation 35 Food Services 36 Extra-curricular Activities 41 General Administration 51 Plant Maintenance and Operations 52 Security and Monitoring Services 53 Data Processing Services 61 Community Services 144,655 164,854 71 Debt Service 81 Facilities Acquisition and Construction 91 Contracted Instructional Services Between Schools 92 Purchase or Sale of WADA 93 Payments to Fiscal Agent/Member District of Shared Services 95 Payments to Juvenile Justice Alternative Education Program 97 Payments to Tax Increment Fund 99 Other Intergovernmental Charges **Total Department Appropriations** 164,854 144,655 \$ \$

13 Internal Audit			
Elizabeth Cardwell, CPA			
2019-2020 General Fund Budget	18-19 Budgeted Expenditures	19-20 Budo Expenditu	-
11 Instruction			
12 Instructional Resources and Media Services			
13 Instructional Staff Development and Curriculum Development			
21 Instructional Leadership			
23 School Leadership			
31 Guidance, Counseling and Evaluation Services			
32 Social Work Services			
33 Health Services			
34 Student Transportation			
35 Food Services			
36 Extra-curricular Activities			
41 General Administration	79,973	3 7	6,014
51 Plant Maintenance and Operations			
52 Security and Monitoring Services			
53 Data Processing Services			
61 Community Services			
71 Debt Service			
81 Facilities Acquisition and Construction			
91 Contracted Instructional Services Between Schools			
92 Purchase or Sale of WADA			
93 Payments to Fiscal Agent/Member District of Shared Services			
95 Payments to Juvenile Justice Alternative Education Program			
97 Payments to Tax Increment Fund			
99 Other Intergovernmental Charges			
Total Department Appropriations	\$ 79,973	3 \$ 7	'6,014

15 School of Improvement					
Yolanda Williams, Assistant Superintendent of School Improvement					
2019-2020 General Fund Budget	18-19 Budget Expenditure		19-20 Budgeted Expenditures		
11 Instruction					
12 Instructional Resources and Media Services					
13 Instructional Staff Development and Curriculum Development					
21 Instructional Leadership	242,	815	260,161		
23 School Leadership					
31 Guidance, Counseling and Evaluation Services					
32 Social Work Services					
33 Health Services					
34 Student Transportation					
35 Food Services					
36 Extra-curricular Activities					
41 General Administration					
51 Plant Maintenance and Operations					
52 Security and Monitoring Services					
53 Data Processing Services					
61 Community Services		-	-		
71 Debt Service					
81 Facilities Acquisition and Construction					
91 Contracted Instructional Services Between Schools					
92 Purchase or Sale of WADA					
93 Payments to Fiscal Agent/Member District of Shared Services					
95 Payments to Juvenile Justice Alternative Education Program					
97 Payments to Tax Increment Fund					
99 Other Intergovernmental Charges					
Total Department Appropriations	\$ 242,	.815 \$	260,161		

16 Secondary Progam Management				
ТВА				
2019-2020 General Fund Budget	18-19 Budgeted Expenditures	19-20 Budgeted Expenditures		
11 Instruction	3,650			
12 Instructional Resources and Media Services				
13 Instructional Staff Development and Curriculum Development		7,000		
21 Instructional Leadership		7,338		
23 School Leadership				
31 Guidance, Counseling and Evaluation Services	10,688			
32 Social Work Services				
33 Health Services				
34 Student Transportation				
35 Food Services				
36 Extra-curricular Activities				
41 General Administration				
51 Plant Maintenance and Operations				
52 Security and Monitoring Services				
53 Data Processing Services				
61 Community Services 71 Debt Service				
81 Facilities Acquisition and Construction				
91 Contracted Instructional Services Between Schools				
92 Purchase or Sale of WADA				
93 Payments to Fiscal Agent/Member District of Shared Services				
95 Payments to Tiscal Agenty Hember District of Shared Services 95 Payments to Juvenile Justice Alternative Education Program				
97 Payments to Tax Increment Fund				
99 Other Intergovernmental Charges				
Total Department Appropriations	\$ 14,338	\$ 14,338		

17 Curriculum						
Dr. Nathan (Scott) McClanahan, Assistant Superintendent of Secondary Education						
2019-2020 General Fund Budget		Budgeted enditures		0 Budgeted enditures		
11 Instruction		511,574		2,037,684		
12 Instructional Resources and Media Services		53,592		69,099		
13 Instructional Staff Development and Curriculum Development		954,562		993,328		
21 Instructional Leadership		82,374		181,447		
23 School Leadership						
31 Guidance, Counseling and Evaluation Services		19,600		21,000		
32 Social Work Services						
33 Health Services						
34 Student Transportation						
35 Food Services						
36 Extra-curricular Activities						
41 General Administration						
51 Plant Maintenance and Operations						
52 Security and Monitoring Services						
53 Data Processing Services						
61 Community Services						
71 Debt Service						
81 Facilities Acquisition and Construction						
91 Contracted Instructional Services Between Schools						
92 Purchase or Sale of WADA						
93 Payments to Fiscal Agent/Member District of Shared Services						
95 Payments to Juvenile Justice Alternative Education Program						
97 Payments to Tax Increment Fund						
99 Other Intergovernmental Charges						
Total Department Appropriations	\$	1,621,702	\$	3,302,558		

18 Staff Development TBA, Director of Professional Development 18-19 Budgeted 19-20 Budgeted 2019-2020 General Fund Budget Expenditures Expenditures 11 Instruction 12 Instructional Resources and Media Services 13 Instructional Staff Development and Curriculum Development 499,263 596,194 21 Instructional Leadership 23 School Leadership 31 Guidance, Counseling and Evaluation Services 32 Social Work Services 33 Health Services 34 Student Transportation 35 Food Services 36 Extra-curricular Activities 41 General Administration 51 Plant Maintenance and Operations 52 Security and Monitoring Services 53 Data Processing Services 61 Community Services 71 Debt Service 81 Facilities Acquisition and Construction 91 Contracted Instructional Services Between Schools 92 Purchase or Sale of WADA 93 Payments to Fiscal Agent/Member District of Shared Services 95 Payments to Juvenile Justice Alternative Education Program 97 Payments to Tax Increment Fund 99 Other Intergovernmental Charges **Total Department Appropriations** 499,263 596,194

20 Student Services and Family Engagement Dr. Robin McDurham, Chief Executive Officer Transformation Waco

Dr. Robin Picharitani, ciner Executive Officer Transformation Waco						
2019-2020 General Fund Budget	18-19 Budgeted Expenditures	19-20 Budgeted Expenditures				
11 Instruction	69,010	72,596				
12 Instructional Resources and Media Services						
13 Instructional Staff Development and Curriculum Development						
21 Instructional Leadership		129,593				
23 School Leadership						
31 Guidance, Counseling and Evaluation Services						
32 Social Work Services	175,378	161,515				
33 Health Services						
34 Student Transportation						
35 Food Services						
36 Extra-curricular Activities		12,025				
41 General Administration						
51 Plant Maintenance and Operations						
52 Security and Monitoring Services						
53 Data Processing Services						
61 Community Services						
71 Debt Service						
81 Facilities Acquisition and Construction						
91 Contracted Instructional Services Between Schools						
92 Purchase or Sale of WADA						
93 Payments to Fiscal Agent/Member District of Shared Services						
95 Payments to Juvenile Justice Alternative Education Program						
97 Payments to Tax Increment Fund						
99 Other Intergovernmental Charges						
Total Department Appropriations	\$ 244,388	\$ 375,729				

21 Advanced Academic Studies Dr. Nathan (Scott) McClanahan, Assistant Superintendent of Secondary Education 18-19 Budgeted 19-20 Budgeted 2019-2020 General Fund Budget Expenditures Expenditures 11 Instruction 1,960,075 1,053,678 12 Instructional Resources and Media Services 13 Instructional Staff Development and Curriculum Development 536,728 489,448 21 Instructional Leadership 322,879 251,235 23 School Leadership 31 Guidance, Counseling and Evaluation Services 64,323 65,974 32 Social Work Services 33 Health Services 34 Student Transportation 35 Food Services 36 Extra-curricular Activities 19,000 14,000 41 General Administration 51 Plant Maintenance and Operations 52 Security and Monitoring Services 100 53 Data Processing Services 61 Community Services 71 Debt Service 81 Facilities Acquisition and Construction

22 Career and Technology Education

Donna McKethan, Director of Career and Technology Education

2,903,105

1,874,335

91 Contracted Instructional Services Between Schools

93 Payments to Fiscal Agent/Member District of Shared Services 95 Payments to Juvenile Justice Alternative Education Program

Total Department Appropriations

92 Purchase or Sale of WADA

97 Payments to Tax Increment Fund 99 Other Intergovernmental Charges

18-19 Budgeted 19-20 Budgeted 2019-2020 General Fund Budget Expenditures Expenditures 11 Instruction 2,000 3,000 12 Instructional Resources and Media Services 13 Instructional Staff Development and Curriculum Development 21 Instructional Leadership 162,477 166,741 23 School Leadership 31 Guidance, Counseling and Evaluation Services 32 Social Work Services 33 Health Services 34 Student Transportation 170,000 180,000 35 Food Services 36 Extra-curricular Activities 15,500 41 General Administration 51 Plant Maintenance and Operations 52 Security and Monitoring Services 53 Data Processing Services 61 Community Services 71 Debt Service 81 Facilities Acquisition and Construction 91 Contracted Instructional Services Between Schools 92 Purchase or Sale of WADA 93 Payments to Fiscal Agent/Member District of Shared Services 95 Payments to Juvenile Justice Alternative Education Program 97 Payments to Tax Increment Fund 99 Other Intergovernmental Charges **Total Department Appropriations** 334,477 365,241

23 Special Education Keith Schneider, Director of Special Education Compliance 18-19 Budgeted 19-20 Budgeted 2019-2020 General Fund Budget Expenditures Expenditures 11 Instruction 1,041,911 1,585,189 12 Instructional Resources and Media Services 13 Instructional Staff Development and Curriculum Development 120,586 123,515 21 Instructional Leadership 624,965 600,813 23 School Leadership 31 Guidance, Counseling and Evaluation Services 903,444 1,024,953 32 Social Work Services 59,565 33 Health Services 34 Student Transportation 831,000 842,000 35 Food Services 36 Extra-curricular Activities 22,101 14,601 41 General Administration 51 Plant Maintenance and Operations 52 Security and Monitoring Services 253,000 260,000 53 Data Processing Services 61 Community Services 71 Debt Service 81 Facilities Acquisition and Construction 91 Contracted Instructional Services Between Schools 92 Purchase or Sale of WADA 93 Payments to Fiscal Agent/Member District of Shared Services 586,000 720,000 95 Payments to Juvenile Justice Alternative Education Program 97 Payments to Tax Increment Fund 99 Other Intergovernmental Charges

24 Accelerated Instruction Dr. Robin Wilson, Director of State and Federal Programs and Grants Management

4,442,572

5,171,071

Total Department Appropriations

2019-2020 General Fund Budget	18-19 Budg Expenditu		udgeted ditures
11 Instruction	6	4,000	136,515
12 Instructional Resources and Media Services			
13 Instructional Staff Development and Curriculum Development	15	8,000	64,450
21 Instructional Leadership	9	3,650	121,957
23 School Leadership			
31 Guidance, Counseling and Evaluation Services			
32 Social Work Services			
33 Health Services			
34 Student Transportation			
35 Food Services			
36 Extra-curricular Activities			
41 General Administration			
51 Plant Maintenance and Operations			
52 Security and Monitoring Services			
53 Data Processing Services			
61 Community Services	15	0,000	
71 Debt Service			
81 Facilities Acquisition and Construction			
91 Contracted Instructional Services Between Schools			
92 Purchase or Sale of WADA			
93 Payments to Fiscal Agent/Member District of Shared Services			
95 Payments to Juvenile Justice Alternative Education Program			
97 Payments to Tax Increment Fund			
99 Other Intergovernmental Charges			
Total Department Appropriations	\$ 46	5,650	\$ 322,922

25 Bilingual Education						
Grace Benson, Assistant Superintendent of Elementary Education						
2019-2020 General Fund Budget	18-19 Budgeted Expenditures	19-20 Budgeted Expenditures				
11 Instruction	202,822	209,539				
12 Instructional Resources and Media Services						
13 Instructional Staff Development and Curriculum Development	7,700	7,700				
21 Instructional Leadership	65,417	92,562				
23 School Leadership						
31 Guidance, Counseling and Evaluation Services	54,019	72,195				
32 Social Work Services						
33 Health Services						
34 Student Transportation						
35 Food Services						
36 Extra-curricular Activities						
41 General Administration						
51 Plant Maintenance and Operations						
52 Security and Monitoring Services						
53 Data Processing Services						
61 Community Services						
71 Debt Service						
81 Facilities Acquisition and Construction						
91 Contracted Instructional Services Between Schools						
92 Purchase or Sale of WADA						
93 Payments to Fiscal Agent/Member District of Shared Services						
95 Payments to Juvenile Justice Alternative Education Program						
97 Payments to Tax Increment Fund						
99 Other Intergovernmental Charges						
Total Department Appropriations	\$ 329,958	\$ 381,996				

26 Grant Developement						
TBA, Coordinator of Grants Management						
2019-2020 General Fund Budget		Budgeted nditures		Budgeted nditures		
11 Instruction						
12 Instructional Resources and Media Services						
13 Instructional Staff Development and Curriculum Development						
21 Instructional Leadership						
23 School Leadership						
31 Guidance, Counseling and Evaluation Services						
32 Social Work Services						
33 Health Services						
34 Student Transportation						
35 Food Services						
36 Extra-curricular Activities						
41 General Administration		230,477		148,433		
51 Plant Maintenance and Operations						
52 Security and Monitoring Services						
53 Data Processing Services						
61 Community Services 71 Debt Service						
. = = = = = ==						
81 Facilities Acquisition and Construction 91 Contracted Instructional Services Between Schools						
92 Purchase or Sale of WADA						
93 Payments to Fiscal Agent/Member District of Shared Services						
95 Payments to Tuvenile Justice Alternative Education Program						
97 Payments to Tax Increment Fund						
99 Other Intergovernmental Charges						
	\$	230,477	\$	148,433		

27 Early Childhood						
Grace Benson, Assistant Superintendent of Elementary Education						
2019-2020 General Fund Budget	18-19 Budgeted Expenditures	19-20 Budgeted Expenditures				
11 Instruction						
12 Instructional Resources and Media Services						
13 Instructional Staff Development and Curriculum Development						
21 Instructional Leadership						
23 School Leadership	2,983	20,650				
31 Guidance, Counseling and Evaluation Services						
32 Social Work Services						
33 Health Services						
34 Student Transportation						
35 Food Services						
36 Extra-curricular Activities						
41 General Administration						
51 Plant Maintenance and Operations						
52 Security and Monitoring Services						
53 Data Processing Services						
61 Community Services						
71 Debt Service						
81 Facilities Acquisition and Construction						
91 Contracted Instructional Services Between Schools						
92 Purchase or Sale of WADA						
93 Payments to Fiscal Agent/Member District of Shared Services						
95 Payments to Juvenile Justice Alternative Education Program						
97 Payments to Tax Increment Fund						
99 Other Intergovernmental Charges						
Total Department Appropriations	\$ 2,983	\$ 20,650				

30 Athletic Office					
Johnny Tusa, Director of Athletics					
2019-2020 General Fund Budget	18-19 Budg Expenditu			Budgeted nditures	
11 Instruction					
12 Instructional Resources and Media Services					
13 Instructional Staff Development and Curriculum Development					
21 Instructional Leadership					
23 School Leadership					
31 Guidance, Counseling and Evaluation Services					
32 Social Work Services					
33 Health Services					
34 Student Transportation					
35 Food Services					
36 Extra-curricular Activities	30	6,746		268,872	
41 General Administration					
51 Plant Maintenance and Operations					
52 Security and Monitoring Services					
53 Data Processing Services					
61 Community Services					
71 Debt Service					
81 Facilities Acquisition and Construction					
91 Contracted Instructional Services Between Schools					
92 Purchase or Sale of WADA					
93 Payments to Fiscal Agent/Member District of Shared Services					
95 Payments to Juvenile Justice Alternative Education Program					
97 Payments to Tax Increment Fund					
99 Other Intergovernmental Charges					
Total Department Appropriations	\$ 30	6,746	\$	268,872	

31 Athletic Complex Operations Johnny Tusa, Director of Athletics					
2019-2020 General Fund Budget	18-19 Budgeted Expenditures	19-20 Budgeted Expenditures			
11 Instruction	•	•			
12 Instructional Resources and Media Services					
13 Instructional Staff Development and Curriculum Development					
21 Instructional Leadership					
23 School Leadership					
31 Guidance, Counseling and Evaluation Services					
32 Social Work Services					
33 Health Services					
34 Student Transportation					
35 Food Services					
36 Extra-curricular Activities	511,31	3 514,409			
41 General Administration					
51 Plant Maintenance and Operations	90,30	0 416,091			
52 Security and Monitoring Services	25,00	0 28,000			
53 Data Processing Services					
61 Community Services					
71 Debt Service					
81 Facilities Acquisition and Construction					
91 Contracted Instructional Services Between Schools					
92 Purchase or Sale of WADA					
93 Payments to Fiscal Agent/Member District of Shared Services					
95 Payments to Juvenile Justice Alternative Education Program					
97 Payments to Tax Increment Fund					
99 Other Intergovernmental Charges					
Total Department Appropriations	\$ 626,61	3 \$ 958,500			

32 Athletics						
Johnny Tusa, Director of Athletics						
2019-2020 General Fund Budget	18-19 Budgeted Expenditures	19-20 Budgeted Expenditures				
11 Instruction						
12 Instructional Resources and Media Services						
13 Instructional Staff Development and Curriculum Development						
21 Instructional Leadership						
23 School Leadership						
31 Guidance, Counseling and Evaluation Services						
32 Social Work Services						
33 Health Services						
34 Student Transportation						
35 Food Services						
36 Extra-curricular Activities	496,083	494,389				
41 General Administration						
51 Plant Maintenance and Operations	21,620	24,924				
52 Security and Monitoring Services						
53 Data Processing Services						
61 Community Services						
71 Debt Service						
81 Facilities Acquisition and Construction						
91 Contracted Instructional Services Between Schools						
92 Purchase or Sale of WADA						
93 Payments to Fiscal Agent/Member District of Shared Services						
95 Payments to Juvenile Justice Alternative Education Program						
97 Payments to Tax Increment Fund						
99 Other Intergovernmental Charges						
Total Department Appropriations	\$ 517,703	\$ 519,313				

33 Community/Family Outreach Kim Ellis, Supervisor - Community Outreach for Homeless Students 18-19 Budgeted 19-20 Budgeted 2019-2020 General Fund Budget Expenditures Expenditures 11 Instruction 12 Instructional Resources and Media Services 13 Instructional Staff Development and Curriculum Development 21 Instructional Leadership 23 School Leadership 31 Guidance, Counseling and Evaluation Services 32 Social Work Services 33 Health Services 34 Student Transportation 35 Food Services 36 Extra-curricular Activities 41 General Administration 51 Plant Maintenance and Operations 52 Security and Monitoring Services 53 Data Processing Services 100,000 100,000 61 Community Services 71 Debt Service 81 Facilities Acquisition and Construction 91 Contracted Instructional Services Between Schools 92 Purchase or Sale of WADA 93 Payments to Fiscal Agent/Member District of Shared Services 95 Payments to Juvenile Justice Alternative Education Program 97 Payments to Tax Increment Fund 99 Other Intergovernmental Charges

100,000

100,000

35 Fine Arts							
Larry Carpenter, Director Fine Arts							
2019-2020 General Fund Budget	18-19 Budgeted Expenditures	19-20 Budgeted Expenditures					
11 Instruction	313,554	266,774					
12 Instructional Resources and Media Services							
13 Instructional Staff Development and Curriculum Development	11,375	17,175					
21 Instructional Leadership	160,012	174,815					
23 School Leadership							
31 Guidance, Counseling and Evaluation Services							
32 Social Work Services							
33 Health Services							
34 Student Transportation							
35 Food Services							
36 Extra-curricular Activities	553,701	496,635					
41 General Administration							
51 Plant Maintenance and Operations	400	250					
52 Security and Monitoring Services	400	450					
53 Data Processing Services							
61 Community Services							
71 Debt Service							
81 Facilities Acquisition and Construction							
91 Contracted Instructional Services Between Schools							
92 Purchase or Sale of WADA							
93 Payments to Fiscal Agent/Member District of Shared Services							
95 Payments to Juvenile Justice Alternative Education Program							
97 Payments to Tax Increment Fund							
99 Other Intergovernmental Charges							
Total Department Appropriations	\$ 1,039,442	\$ 956,099					

38 Student Management							
Israel Carrera, Assistant Superintendent of Operations							
2019-2020 General Fund Budget	18-19 Budgeted Expenditures	19-20 Budgeted Expenditures					
11 Instruction							
12 Instructional Resources and Media Services							
13 Instructional Staff Development and Curriculum Development							
21 Instructional Leadership	139,981	143,905					
23 School Leadership							
31 Guidance, Counseling and Evaluation Services							
32 Social Work Services	32,436	32,486					
33 Health Services							
34 Student Transportation							
35 Food Services							
36 Extra-curricular Activities							
41 General Administration							
51 Plant Maintenance and Operations							
52 Security and Monitoring Services							
53 Data Processing Services							
61 Community Services							
71 Debt Service							
81 Facilities Acquisition and Construction							
91 Contracted Instructional Services Between Schools							
92 Purchase or Sale of WADA							
93 Payments to Fiscal Agent/Member District of Shared Services							
95 Payments to Juvenile Justice Alternative Education Program							
97 Payments to Tax Increment Fund							
99 Other Intergovernmental Charges							
Total Department Appropriations	\$ 172,417	\$ 176,391					

40 Business and Financial Services							
Sheryl Davis, CPA, Assistant Superintendent of Finance							
2019-2020 General Fund Budget	18-19 Budgete Expenditures	19-20 Budgeted Expenditures					
11 Instruction							
12 Instructional Resources and Media Services							
13 Instructional Staff Development and Curriculum Development							
21 Instructional Leadership							
23 School Leadership							
31 Guidance, Counseling and Evaluation Services							
32 Social Work Services							
33 Health Services							
34 Student Transportation							
35 Food Services							
36 Extra-curricular Activities							
41 General Administration	501,	145	59,679				
51 Plant Maintenance and Operations							
52 Security and Monitoring Services							
53 Data Processing Services							
61 Community Services							
71 Debt Service							
81 Facilities Acquisition and Construction							
91 Contracted Instructional Services Between Schools							
92 Purchase or Sale of WADA							
93 Payments to Fiscal Agent/Member District of Shared Services							
95 Payments to Juvenile Justice Alternative Education Program							
97 Payments to Tax Increment Fund							
99 Other Intergovernmental Charges							
Total Department Appropriations	\$ 501,	145 \$	5 59,679				

41 Copy Center							
Kyle DeBeer, Assistant Superintendent of Communications & Community Engagement							
2019-2020 General Fund Budget	18-19 Budgeted Expenditures	19-20 Budgeted Expenditures					
11 Instruction							
12 Instructional Resources and Media Services							
13 Instructional Staff Development and Curriculum Development							
21 Instructional Leadership							
23 School Leadership							
31 Guidance, Counseling and Evaluation Services							
32 Social Work Services							
33 Health Services							
34 Student Transportation							
35 Food Services							
36 Extra-curricular Activities							
41 General Administration	74,833	70,522					
51 Plant Maintenance and Operations							
52 Security and Monitoring Services							
53 Data Processing Services							
61 Community Services							
71 Debt Service							
81 Facilities Acquisition and Construction							
91 Contracted Instructional Services Between Schools							
92 Purchase or Sale of WADA							
93 Payments to Fiscal Agent/Member District of Shared Services							
95 Payments to Juvenile Justice Alternative Education Program							
97 Payments to Tax Increment Fund							
99 Other Intergovernmental Charges							
Total Department Appropriations	\$ 74,833	\$ \$ 70,522					

42 Finance							
David Cartwright, Director of Budget & Payroll							
2019-2020 General Fund Budget		Budgeted nditures		Budgeted enditures			
11 Instruction							
12 Instructional Resources and Media Services							
13 Instructional Staff Development and Curriculum Development							
21 Instructional Leadership							
23 School Leadership							
31 Guidance, Counseling and Evaluation Services							
32 Social Work Services							
33 Health Services							
34 Student Transportation							
35 Food Services							
36 Extra-curricular Activities							
41 General Administration		339,824		367,302			
51 Plant Maintenance and Operations							
52 Security and Monitoring Services							
53 Data Processing Services							
61 Community Services							
71 Debt Service							
81 Facilities Acquisition and Construction							
91 Contracted Instructional Services Between Schools							
92 Purchase or Sale of WADA							
93 Payments to Fiscal Agent/Member District of Shared Services							
95 Payments to Juvenile Justice Alternative Education Program							
97 Payments to Tax Increment Fund							
99 Other Intergovernmental Charges							
Total Department Appropriations	\$	339,824	\$	367,302			

43 Purchasing			
Sherry Smith, Director of Busin	ess Services		
2019-2020 General Fund Budget	18-19 Bu Expend	-	Budgeted enditures
11 Instruction			
12 Instructional Resources and Media Services			
13 Instructional Staff Development and Curriculum Development			
21 Instructional Leadership			
23 School Leadership			
31 Guidance, Counseling and Evaluation Services			
32 Social Work Services			
33 Health Services			
34 Student Transportation			
35 Food Services			
36 Extra-curricular Activities			
41 General Administration		502,240	531,932
51 Plant Maintenance and Operations			
52 Security and Monitoring Services			
53 Data Processing Services			
61 Community Services			
71 Debt Service			
81 Facilities Acquisition and Construction			
91 Contracted Instructional Services Between Schools			
92 Purchase or Sale of WADA			
93 Payments to Fiscal Agent/Member District of Shared Services			
95 Payments to Juvenile Justice Alternative Education Program			
97 Payments to Tax Increment Fund			
99 Other Intergovernmental Charges			
Total Department Appropriations	\$	502,240	\$ 531,932

44 Warehouse				
Israel Carrera, Assistant Superintendent	of Opera	tions		
2019-2020 General Fund Budget		Budgeted nditures		Budgeted Inditures
11 Instruction				
12 Instructional Resources and Media Services				
13 Instructional Staff Development and Curriculum Development				
21 Instructional Leadership				
23 School Leadership				
31 Guidance, Counseling and Evaluation Services				
32 Social Work Services				
33 Health Services				
34 Student Transportation				
35 Food Services				
36 Extra-curricular Activities				
41 General Administration				
51 Plant Maintenance and Operations		401,267		427,950
52 Security and Monitoring Services				
53 Data Processing Services				
61 Community Services				
71 Debt Service				
81 Facilities Acquisition and Construction				
91 Contracted Instructional Services Between Schools				
92 Purchase or Sale of WADA				
93 Payments to Fiscal Agent/Member District of Shared Services				
95 Payments to Juvenile Justice Alternative Education Program				
97 Payments to Tax Increment Fund				
99 Other Intergovernmental Charges				
Total Department Appropriations	\$	401,267	\$	427,950

46 Human Resourc	`AC	
		and an mont
Elaine Botello, Assistant Superintendent of Human Reso	ources and Leadership L	evelopment
2019-2020 General Fund Budget	18-19 Budgeted Expenditures	19-20 Budgeted Expenditures
11 Instruction		
12 Instructional Resources and Media Services		
13 Instructional Staff Development and Curriculum Development	13,500	10,000
21 Instructional Leadership		
23 School Leadership		
31 Guidance, Counseling and Evaluation Services		
32 Social Work Services		
33 Health Services		
34 Student Transportation		
35 Food Services		
36 Extra-curricular Activities		
41 General Administration	899,816	933,851
51 Plant Maintenance and Operations		
52 Security and Monitoring Services		
53 Data Processing Services		
61 Community Services		
71 Debt Service		
81 Facilities Acquisition and Construction		
91 Contracted Instructional Services Between Schools		
92 Purchase or Sale of WADA		
93 Payments to Fiscal Agent/Member District of Shared Services		
95 Payments to Juvenile Justice Alternative Education Program		
97 Payments to Tax Increment Fund		
99 Other Intergovernmental Charges		

913,316

8,000

18-19 Budgeted

943,851

19-20 Budgeted

2020 2020 Concide Faile Badget	Expenditures	Expenditures
11 Instruction		
12 Instructional Resources and Media Services		
13 Instructional Staff Development and Curriculum Development		
21 Instructional Leadership		
23 School Leadership		
31 Guidance, Counseling and Evaluation Services		
32 Social Work Services		
33 Health Services		
34 Student Transportation		
35 Food Services		
36 Extra-curricular Activities	8,000	8,000
41 General Administration		
51 Plant Maintenance and Operations		
52 Security and Monitoring Services		
53 Data Processing Services		
61 Community Services		
71 Debt Service		
81 Facilities Acquisition and Construction		
91 Contracted Instructional Services Between Schools		

47 Risk Management
Sue Pfleging, Director of Human Resources Employment Services and Recruitment

Total Department Appropriations

2019-2020 General Fund Budget

93 Payments to Fiscal Agent/Member District of Shared Services 95 Payments to Juvenile Justice Alternative Education Program

Total Department Appropriations

92 Purchase or Sale of WADA

97 Payments to Tax Increment Fund 99 Other Intergovernmental Charges

8,000

50 Facilities & Mainten	ance			
Rolando Gomez, Director Facilities & Maintenance				
2019-2020 General Fund Budget		Budgeted Inditures		Budgeted enditures
11 Instruction				
12 Instructional Resources and Media Services				
13 Instructional Staff Development and Curriculum Development				
21 Instructional Leadership				
23 School Leadership				
31 Guidance, Counseling and Evaluation Services				
32 Social Work Services				
33 Health Services				
34 Student Transportation				
35 Food Services				
36 Extra-curricular Activities				
41 General Administration				
51 Plant Maintenance and Operations		417,806		421,652
52 Security and Monitoring Services				
53 Data Processing Services				
61 Community Services				
71 Debt Service				
81 Facilities Acquisition and Construction				
91 Contracted Instructional Services Between Schools				
92 Purchase or Sale of WADA				
93 Payments to Fiscal Agent/Member District of Shared Services				
95 Payments to Juvenile Justice Alternative Education Program				
97 Payments to Tax Increment Fund				
99 Other Intergovernmental Charges				
Total Department Appropriations	\$	417,806	\$	421,652

51 Building Maintenance Services	
Rolando Gomez, Director Facilities & Maintenance	
10.10 D	10.20 0

2019-2020 General Fund Budget	18-19 Budge Expenditur		Budgeted enditures
11 Instruction			
12 Instructional Resources and Media Services			
13 Instructional Staff Development and Curriculum Development			
21 Instructional Leadership			
23 School Leadership			
31 Guidance, Counseling and Evaluation Services			
32 Social Work Services			
33 Health Services			
34 Student Transportation			
35 Food Services			
36 Extra-curricular Activities			
41 General Administration			
51 Plant Maintenance and Operations	3,465	5,065	
52 Security and Monitoring Services			
53 Data Processing Services			
61 Community Services			
71 Debt Service			
81 Facilities Acquisition and Construction			
91 Contracted Instructional Services Between Schools			
92 Purchase or Sale of WADA			
93 Payments to Fiscal Agent/Member District of Shared Services			
95 Payments to Juvenile Justice Alternative Education Program			
97 Payments to Tax Increment Fund			
99 Other Intergovernmental Charges			
Total Department Appropriations	\$ 3,465	5,065 \$	-

52 Custodial Servi	ces			
Rolando Gomez, Director Facilities & Maintenance				
2019-2020 General Fund Budget	18-19 Bud Expendit	_) Budgeted enditures
11 Instruction				
12 Instructional Resources and Media Services				
13 Instructional Staff Development and Curriculum Development				
21 Instructional Leadership				
23 School Leadership				
31 Guidance, Counseling and Evaluation Services				
32 Social Work Services				
33 Health Services				
34 Student Transportation				
35 Food Services				
36 Extra-curricular Activities				
41 General Administration				
51 Plant Maintenance and Operations	9	19,788		934,209
52 Security and Monitoring Services				
53 Data Processing Services				
61 Community Services				
71 Debt Service				
81 Facilities Acquisition and Construction				
91 Contracted Instructional Services Between Schools				
92 Purchase or Sale of WADA				
93 Payments to Fiscal Agent/Member District of Shared Services				
95 Payments to Juvenile Justice Alternative Education Program				
97 Payments to Tax Increment Fund				
99 Other Intergovernmental Charges				
Total Department Appropriations	\$ 9	19,788	\$	934,209

53 Environmental Management Services		
Rolando Gomez, Director Facilities & Maintenance		

Rolando Gomez, Director Facilities &	Mannenanc	Æ	
2019-2020 General Fund Budget	18-19 Bu Expend	5	Budgeted nditures
11 Instruction			
12 Instructional Resources and Media Services			
13 Instructional Staff Development and Curriculum Development			
21 Instructional Leadership			
23 School Leadership			
31 Guidance, Counseling and Evaluation Services			
32 Social Work Services			
33 Health Services			
34 Student Transportation			
35 Food Services			
36 Extra-curricular Activities			
41 General Administration			
51 Plant Maintenance and Operations		442,111	451,397
52 Security and Monitoring Services			
53 Data Processing Services			
61 Community Services			
71 Debt Service			
81 Facilities Acquisition and Construction			
91 Contracted Instructional Services Between Schools			
92 Purchase or Sale of WADA			
93 Payments to Fiscal Agent/Member District of Shared Services			
95 Payments to Juvenile Justice Alternative Education Program			
97 Payments to Tax Increment Fund			
99 Other Intergovernmental Charges			
Total Department Appropriations	\$	442,111	\$ 451,397

54 Grounds Maintenance				
Rolando Gomez, Director Facilities & Maintenance				
2019-2020 General Fund Budget		9 Budgeted penditures		20 Budgeted openditures
11 Instruction				
12 Instructional Resources and Media Services				
13 Instructional Staff Development and Curriculum Development				
21 Instructional Leadership				
23 School Leadership				
31 Guidance, Counseling and Evaluation Services				
32 Social Work Services				
33 Health Services				
34 Student Transportation				
35 Food Services				
36 Extra-curricular Activities				
41 General Administration				
51 Plant Maintenance and Operations		1,167,313		1,162,230
52 Security and Monitoring Services				
53 Data Processing Services				
61 Community Services				
71 Debt Service				
81 Facilities Acquisition and Construction				
91 Contracted Instructional Services Between Schools				
92 Purchase or Sale of WADA				
93 Payments to Fiscal Agent/Member District of Shared Services				
95 Payments to Juvenile Justice Alternative Education Program				
97 Payments to Tax Increment Fund				
99 Other Intergovernmental Charges				
Total Department Appropriations	\$	1,167,313	\$	1,162,230

55 Projects	Management Services
-------------	----------------------------

Rolando Gomez, Director Facilitie	s & Maintenance	
2019-2020 General Fund Budget	18-19 Budgeted Expenditures	19-20 Budgeted Expenditures
11 Instruction		
12 Instructional Resources and Media Services		
13 Instructional Staff Development and Curriculum Development		
21 Instructional Leadership		
23 School Leadership		
31 Guidance, Counseling and Evaluation Services		
32 Social Work Services		
33 Health Services		
34 Student Transportation		
35 Food Services		
36 Extra-curricular Activities		
41 General Administration		
51 Plant Maintenance and Operations		
52 Security and Monitoring Services		
53 Data Processing Services		
61 Community Services		
71 Debt Service		
81 Facilities Acquisition and Construction		
91 Contracted Instructional Services Between Schools		
92 Purchase or Sale of WADA		
93 Payments to Fiscal Agent/Member District of Shared Services		
95 Payments to Juvenile Justice Alternative Education Program		
97 Payments to Tax Increment Fund		
99 Other Intergovernmental Charges		
Total Department Appropriations	\$ -	\$ -

60 Operations				
Israel Carrera, Assistant Superintendent of Operations				
2019-2020 General Fund Budget	18-19 Budgeted Expenditures	19-20 Budgeted Expenditures		
11 Instruction	18,700	5,200		
12 Instructional Resources and Media Services				
13 Instructional Staff Development and Curriculum Development				
21 Instructional Leadership	64,903	66,747		
23 School Leadership				
31 Guidance, Counseling and Evaluation Services				
32 Social Work Services				
33 Health Services				
34 Student Transportation				
35 Food Services				
36 Extra-curricular Activities				
41 General Administration	183,896	139,736		
51 Plant Maintenance and Operations	214,892	231,452		
52 Security and Monitoring Services				
53 Data Processing Services				
61 Community Services				
71 Debt Service				
81 Facilities Acquisition and Construction				
91 Contracted Instructional Services Between Schools				
92 Purchase or Sale of WADA				
93 Payments to Fiscal Agent/Member District of Shared Services				
95 Payments to Juvenile Justice Alternative Education Program				
97 Payments to Tax Increment Fund				
99 Other Intergovernmental Charges				
Total Department Appropriations	\$ 482,391	\$ 443,135		

62 Counseling & Pupil Se	rvices	
Patrick Uptmore, Director of PEIMS, Attendan	ce and Data Analytics	i
2019-2020 General Fund Budget	18-19 Budgeted Expenditures	19-20 Budgeted Expenditures
11 Instruction		
12 Instructional Resources and Media Services		
13 Instructional Staff Development and Curriculum Development		
21 Instructional Leadership		
23 School Leadership		
31 Guidance, Counseling and Evaluation Services	114,114	66,086
32 Social Work Services	-	318,816
33 Health Services		
34 Student Transportation		
35 Food Services		
36 Extra-curricular Activities		
41 General Administration	83,723	267,035
51 Plant Maintenance and Operations		
52 Security and Monitoring Services		
53 Data Processing Services	148,143	39,393
61 Community Services		
71 Debt Service		
81 Facilities Acquisition and Construction		
91 Contracted Instructional Services Between Schools		
92 Purchase or Sale of WADA		
93 Payments to Fiscal Agent/Member District of Shared Services		
95 Payments to Juvenile Justice Alternative Education Program		
97 Payments to Tax Increment Fund		
99 Other Intergovernmental Charges		
Total Department Appropriations	\$ 345,980	\$ 691,330

63 Health Services	S		
Dr. Robin McDurham, Chief Executive Office	r Transformat	tion Waco	
2019-2020 General Fund Budget	18-19 Bu Expend	-	Budgeted nditures
11 Instruction			
12 Instructional Resources and Media Services			
13 Instructional Staff Development and Curriculum Development			
21 Instructional Leadership			
23 School Leadership			
31 Guidance, Counseling and Evaluation Services			
32 Social Work Services			
33 Health Services		99,655	106,872
34 Student Transportation			
35 Food Services			
36 Extra-curricular Activities			
41 General Administration			
51 Plant Maintenance and Operations			
52 Security and Monitoring Services			
53 Data Processing Services			
61 Community Services			
71 Debt Service			
81 Facilities Acquisition and Construction			
91 Contracted Instructional Services Between Schools			
92 Purchase or Sale of WADA			
93 Payments to Fiscal Agent/Member District of Shared Services			
95 Payments to Juvenile Justice Alternative Education Program			
97 Payments to Tax Increment Fund			
99 Other Intergovernmental Charges			
Total Department Appropriations	\$	99,655	\$ 106,872

Israel Carrera, Assistant Superintend	ent of Operations	
2019-2020 General Fund Budget	18-19 Budgeted Expenditures	19-20 Budgeted Expenditures
11 Instruction		
12 Instructional Resources and Media Services		
13 Instructional Staff Development and Curriculum Development		
21 Instructional Leadership		
23 School Leadership		
31 Guidance, Counseling and Evaluation Services		
32 Social Work Services		
33 Health Services		
34 Student Transportation	2,127,736	2,577,145
35 Food Services		
36 Extra-curricular Activities		
41 General Administration		
51 Plant Maintenance and Operations		
52 Security and Monitoring Services		
53 Data Processing Services		
61 Community Services		
71 Debt Service		
81 Facilities Acquisition and Construction		
91 Contracted Instructional Services Between Schools		
92 Purchase or Sale of WADA		
93 Payments to Fiscal Agent/Member District of Shared Services		
95 Payments to Juvenile Justice Alternative Education Program		
97 Payments to Tax Increment Fund		
99 Other Intergovernmental Charges		

Total Department Appropriations

66 Student Transportation

2,577,145

2,127,736

68 Police Department		
David Williams, Chief of Poli		
2019-2020 General Fund Budget	9 Budgeted penditures	0 Budgeted penditures
11 Instruction		
12 Instructional Resources and Media Services		
13 Instructional Staff Development and Curriculum Development		
21 Instructional Leadership		
23 School Leadership		
31 Guidance, Counseling and Evaluation Services		
32 Social Work Services		
33 Health Services		
34 Student Transportation		
35 Food Services		
36 Extra-curricular Activities		
41 General Administration		
51 Plant Maintenance and Operations		
52 Security and Monitoring Services	1,531,127	1,842,878
53 Data Processing Services		
61 Community Services		
71 Debt Service		
81 Facilities Acquisition and Construction		
91 Contracted Instructional Services Between Schools		
92 Purchase or Sale of WADA		
93 Payments to Fiscal Agent/Member District of Shared Services		
95 Payments to Juvenile Justice Alternative Education Program		
97 Payments to Tax Increment Fund		
99 Other Intergovernmental Charges		
Total Department Appropriations	\$ 1,531,127	\$ 1,842,878

Clifford Reece, Director Child Nutrition

Clifford Reece, Director Child N	lutrition		
2019-2020 General Fund Budget		9 Budgeted penditures	20 Budgeted penditures
11 Instruction			
12 Instructional Resources and Media Services			
13 Instructional Staff Development and Curriculum Development			
21 Instructional Leadership			
23 School Leadership			
31 Guidance, Counseling and Evaluation Services			
32 Social Work Services			
33 Health Services			
34 Student Transportation			
35 Food Services		10,051,770	11,084,556
36 Extra-curricular Activities			
41 General Administration			
51 Plant Maintenance and Operations			
52 Security and Monitoring Services			
53 Data Processing Services			
61 Community Services			
71 Debt Service			
81 Facilities Acquisition and Construction			
91 Contracted Instructional Services Between Schools			
92 Purchase or Sale of WADA			
93 Payments to Fiscal Agent/Member District of Shared Services			
95 Payments to Juvenile Justice Alternative Education Program			
97 Payments to Tax Increment Fund			
99 Other Intergovernmental Charges			
Total Department Appropriations	\$	10,051,770	\$ 11,084,556

75 Technology		
Darvis Griffin, Assistant Superintendent of Te	chnology and Innov	ation
2019-2020 General Fund Budget	18-19 Budgeted Expenditures	19-20 Budgeted Expenditures
11 Instruction		
12 Instructional Resources and Media Services		
13 Instructional Staff Development and Curriculum Development		
21 Instructional Leadership		
23 School Leadership		
31 Guidance, Counseling and Evaluation Services		
32 Social Work Services		
33 Health Services		
34 Student Transportation		
35 Food Services		
36 Extra-curricular Activities		
41 General Administration		95,087
51 Plant Maintenance and Operations		102,216
52 Security and Monitoring Services	115,00	0 115,000
53 Data Processing Services	2,255,00	8 2,451,995
61 Community Services		
71 Debt Service		
81 Facilities Acquisition and Construction		
91 Contracted Instructional Services Between Schools		
92 Purchase or Sale of WADA		
93 Payments to Fiscal Agent/Member District of Shared Services		
95 Payments to Juvenile Justice Alternative Education Program		
97 Payments to Tax Increment Fund		
99 Other Intergovernmental Charges		
Total Department Appropriations	\$ 2,598,32	4 \$ 2,764,298

80 Operating Management Dr. Robin McDurham, Chief Executive Officer Transformation Waco

Dir Robin Medurially Chief Excedite Officer	Transformation water	
2019-2020 General Fund Budget	18-19 Budgeted Expenditures	19-20 Budgeted Expenditures
11 Instruction		
12 Instructional Resources and Media Services		
13 Instructional Staff Development and Curriculum Development		
21 Instructional Leadership	596,501	149,650
23 School Leadership		
31 Guidance, Counseling and Evaluation Services		
32 Social Work Services	315,840	11,500
33 Health Services		
34 Student Transportation		
35 Food Services		
36 Extra-curricular Activities		
41 General Administration		
51 Plant Maintenance and Operations		
52 Security and Monitoring Services		
53 Data Processing Services		
61 Community Services		
71 Debt Service		
81 Facilities Acquisition and Construction		
91 Contracted Instructional Services Between Schools		
92 Purchase or Sale of WADA		
93 Payments to Fiscal Agent/Member District of Shared Services		
95 Payments to Juvenile Justice Alternative Education Program		
97 Payments to Tax Increment Fund		
99 Other Intergovernmental Charges		
Total Department Appropriations	\$ 912,341	\$ 161,150

98 Continegency Funds Sheryl Davis, CPA, Assistant Superintendent of Finance 18-19 Budgeted 19-20 Budgeted 2019-2020 General Fund Budget Expenditures Expenditures 11 Instruction 268,521 71,289 12 Instructional Resources and Media Services 76,000 112,250 13 Instructional Staff Development and Curriculum Development 33,000 38,000 21 Instructional Leadership 17,000 92,038 23 School Leadership 20,000 31 Guidance, Counseling and Evaluation Services 10,000 455,840 32 Social Work Services 105,000 31,729 33 Health Services 7,000 2,400 34 Student Transportation 15,000 719,000 35 Food Services 36 Extra-curricular Activities 96,500 499,910 41 General Administration 88,000 50,000 51 Plant Maintenance and Operations 320,000 2,995,959 52 Security and Monitoring Services 77,000 925,951 53 Data Processing Services 20,000 2,118,387 61 Community Services 7,500 7,000 71 Debt Service 81 Facilities Acquisition and Construction 91 Contracted Instructional Services Between Schools 92 Purchase or Sale of WADA 93 Payments to Fiscal Agent/Member District of Shared Services 95 Payments to Juvenile Justice Alternative Education Program 97 Payments to Tax Increment Fund 99 Other Intergovernmental Charges

2,598,324

8,119,753

Total Department Appropriations

Debt Service Fund			
Sheryl Davis, CPA, Assistant Superintend	lent o	f Finance	
2019-2020 General Fund Budget		-19 Budgeted xpenditures	-20 Budgeted xpenditures
11 Instruction			
12 Instructional Resources and Media Services			
13 Instructional Staff Development and Curriculum Development			
21 Instructional Leadership			
23 School Leadership			
31 Guidance, Counseling and Evaluation Services			
32 Social Work Services			
33 Health Services			
34 Student Transportation			
35 Food Services			
36 Extra-curricular Activities			
41 General Administration			
51 Plant Maintenance and Operations			
52 Security and Monitoring Services			
53 Data Processing Services			
61 Community Services			
71 Debt Service		13,504,400	14,340,063
81 Facilities Acquisition and Construction			
91 Contracted Instructional Services Between Schools			
92 Purchase or Sale of WADA			
93 Payments to Fiscal Agent/Member District of Shared Services			
95 Payments to Juvenile Justice Alternative Education Program			
97 Payments to Tax Increment Fund		1,189,090	1,173,006
99 Other Intergovernmental Charges			
Total Department Appropriations	\$	14,693,490	\$ 15,513,069

99 Districtwide Costs						
Sheryl Davis, CPA, Assistant Superintendent of Finance						
2019-2020 General Fund Budget	18-19 Bud Expendit	_		20 Budgeted openditures		
11 Instruction	3,4	61,195		3,543,889		
12 Instructional Resources and Media Services		33,357		35,604		
13 Instructional Staff Development and Curriculum Development	1	51,938		143,675		
21 Instructional Leadership		93,243		113,649		
23 School Leadership	4	02,470		380,143		
31 Guidance, Counseling and Evaluation Services	1	83,305		237,796		
32 Social Work Services		35,356		30,823		
33 Health Services		50,297		52,554		
34 Student Transportation						
35 Food Services						
36 Extra-curricular Activities		76,204		91,898		
41 General Administration		41,109		982,957		
51 Plant Maintenance and Operations		08,754		1,332,301		
52 Security and Monitoring Services		79,474		90,601		
53 Data Processing Services		99,856		101,128		
61 Community Services		23,364		26,177		
71 Debt Service	3	55,913		355,913		
81 Facilities Acquisition and Construction						
91 Contracted Instructional Services Between Schools						
92 Purchase or Sale of WADA						
93 Payments to Fiscal Agent/Member District of Shared Services	_					
95 Payments to Juvenile Justice Alternative Education Program		80,000		654,000		
97 Payments to Tax Increment Fund		56,241		7,719,299		
99 Other Intergovernmental Charges	8	17,600		876,200		
Total Department Appropriations	\$ 15,0	49,676	\$	16,768,607		
99 Tax Cos						
Sheryl Davis, CPA, Assistant Super	rintendent of Finan	ce				
2019-2020 General Fund Budget	18-19 Bud Expendit	_		20 Budgeted openditures		
11 Instruction						
12 Instructional Resources and Media Services						
13 Instructional Staff Development and Curriculum Development						
21 Instructional Leadership						
23 School Leadership						
31 Guidance, Counseling and Evaluation Services						
32 Social Work Services						
33 Health Services						
33 Health Services 34 Student Transportation						
33 Health Services 34 Student Transportation 35 Food Services						
33 Health Services 34 Student Transportation 35 Food Services 36 Extra-curricular Activities	_	FC 400		162.651		
33 Health Services 34 Student Transportation 35 Food Services 36 Extra-curricular Activities 41 General Administration	1	56,400		162,651		
33 Health Services 34 Student Transportation 35 Food Services 36 Extra-curricular Activities 41 General Administration 51 Plant Maintenance and Operations	1	56,400		162,651		
33 Health Services 34 Student Transportation 35 Food Services 36 Extra-curricular Activities 41 General Administration 51 Plant Maintenance and Operations 52 Security and Monitoring Services	1	56,400		162,651		
33 Health Services 34 Student Transportation 35 Food Services 36 Extra-curricular Activities 41 General Administration 51 Plant Maintenance and Operations 52 Security and Monitoring Services 53 Data Processing Services	1	56,400		162,651		
33 Health Services 34 Student Transportation 35 Food Services 36 Extra-curricular Activities 41 General Administration 51 Plant Maintenance and Operations 52 Security and Monitoring Services 53 Data Processing Services 61 Community Services	1	56,400		162,651		
33 Health Services 34 Student Transportation 35 Food Services 36 Extra-curricular Activities 41 General Administration 51 Plant Maintenance and Operations 52 Security and Monitoring Services 53 Data Processing Services 61 Community Services 71 Debt Service	1	56,400		162,651		
33 Health Services 34 Student Transportation 35 Food Services 36 Extra-curricular Activities 41 General Administration 51 Plant Maintenance and Operations 52 Security and Monitoring Services 53 Data Processing Services 61 Community Services 71 Debt Service 81 Facilities Acquisition and Construction	1	56,400		162,651		
33 Health Services 34 Student Transportation 35 Food Services 36 Extra-curricular Activities 41 General Administration 51 Plant Maintenance and Operations 52 Security and Monitoring Services 53 Data Processing Services 61 Community Services 71 Debt Service 81 Facilities Acquisition and Construction 91 Contracted Instructional Services Between Schools	1	56,400		162,651		
33 Health Services 34 Student Transportation 35 Food Services 36 Extra-curricular Activities 41 General Administration 51 Plant Maintenance and Operations 52 Security and Monitoring Services 53 Data Processing Services 61 Community Services 71 Debt Service 81 Facilities Acquisition and Construction 91 Contracted Instructional Services Between Schools 92 Purchase or Sale of WADA	1	56,400		162,651		
33 Health Services 34 Student Transportation 35 Food Services 36 Extra-curricular Activities 41 General Administration 51 Plant Maintenance and Operations 52 Security and Monitoring Services 53 Data Processing Services 61 Community Services 71 Debt Service 81 Facilities Acquisition and Construction 91 Contracted Instructional Services Between Schools 92 Purchase or Sale of WADA 93 Payments to Fiscal Agent/Member District of Shared Services	1	56,400		162,651		
33 Health Services 34 Student Transportation 35 Food Services 36 Extra-curricular Activities 41 General Administration 51 Plant Maintenance and Operations 52 Security and Monitoring Services 53 Data Processing Services 61 Community Services 71 Debt Service 81 Facilities Acquisition and Construction 91 Contracted Instructional Services Between Schools 92 Purchase or Sale of WADA 93 Payments to Fiscal Agent/Member District of Shared Services 95 Payments to Juvenile Justice Alternative Education Program	1	56,400		162,651		
33 Health Services 34 Student Transportation 35 Food Services 36 Extra-curricular Activities 41 General Administration 51 Plant Maintenance and Operations 52 Security and Monitoring Services 53 Data Processing Services 61 Community Services 71 Debt Service 81 Facilities Acquisition and Construction 91 Contracted Instructional Services Between Schools 92 Purchase or Sale of WADA 93 Payments to Fiscal Agent/Member District of Shared Services 95 Payments to Juvenile Justice Alternative Education Program 97 Payments to Tax Increment Fund	1	56,400		162,651		
33 Health Services 34 Student Transportation 35 Food Services 36 Extra-curricular Activities 41 General Administration 51 Plant Maintenance and Operations 52 Security and Monitoring Services 53 Data Processing Services 61 Community Services 71 Debt Service 81 Facilities Acquisition and Construction 91 Contracted Instructional Services Between Schools 92 Purchase or Sale of WADA	1	56,400				
33 Health Services 34 Student Transportation 35 Food Services 36 Extra-curricular Activities 41 General Administration 51 Plant Maintenance and Operations 52 Security and Monitoring Services 53 Data Processing Services 61 Community Services 71 Debt Service 81 Facilities Acquisition and Construction 91 Contracted Instructional Services Between Schools 92 Purchase or Sale of WADA 93 Payments to Fiscal Agent/Member District of Shared Services 95 Payments to Juvenile Justice Alternative Education Program 97 Payments to Tax Increment Fund		56,400	\$	162,651 162,651		

24 Summer School Dr. Robin Wilson, Director of State and Federal Programs and Grants Management 19-20 Budgeted 18-19 Budgeted 2019-2020 General Fund Budget Expenditures Expenditures 11 Instruction 110,000 132,500 12 Instructional Resources and Media Services 13 Instructional Staff Development and Curriculum Development 21 Instructional Leadership 23 School Leadership 3,000 31 Guidance, Counseling and Evaluation Services 32 Social Work Services 33 Health Services 34 Student Transportation 35 Food Services 36 Extra-curricular Activities 41 General Administration 51 Plant Maintenance and Operations 52 Security and Monitoring Services 53 Data Processing Services 61 Community Services 71 Debt Service 81 Facilities Acquisition and Construction 91 Contracted Instructional Services Between Schools 92 Purchase or Sale of WADA 93 Payments to Fiscal Agent/Member District of Shared Services 95 Payments to Juvenile Justice Alternative Education Program 97 Payments to Tax Increment Fund 99 Other Intergovernmental Charges 113,000 132,500

McLennan County Challenge Academy				
Chris Rankin				
2019-2020 General Fund Budget	18-19 Budgeted Expenditures	19-20 Budgeted Expenditures		
11 Instruction	525,986	566,838		
12 Instructional Resources and Media Services				
13 Instructional Staff Development and Curriculum Development 21 Instructional Leadership	100	100		
23 School Leadership	193,218	208,093		
31 Guidance, Counseling and Evaluation Services	63,288	69,224		
32 Social Work Services				
33 Health Services		50		
34 Student Transportation				
35 Food Services				
36 Extra-curricular Activities				
41 General Administration				
51 Plant Maintenance and Operations	2,600	2,860		
52 Security and Monitoring Services				
53 Data Processing Services				
61 Community Services				
71 Debt Service				
81 Facilities Acquisition and Construction				
91 Contracted Instructional Services Between Schools				
92 Purchase or Sale of WADA				
93 Payments to Fiscal Agent/Member District of Shared Services	92,054	95,940		
95 Payments to Juvenile Justice Alternative Education Program				
97 Payments to Tax Increment Fund				
99 Other Intergovernmental Charges				
Total Department Appropriations	\$ 877,246	\$ 943,105		

Regional Day School for the Deaf					
Ben Saage					
2019-2020 General Fund Budget	18-19 Budgeted Expenditures		Budgeted nditures		
11 Instruction	941,019	:	1,269,495		
12 Instructional Resources and Media Services					
13 Instructional Staff Development and Curriculum Development	5,254		5,250		
21 Instructional Leadership	61,635		61,464		
23 School Leadership					
31 Guidance, Counseling and Evaluation Services					
32 Social Work Services					
33 Health Services					
34 Student Transportation					
35 Food Services					
36 Extra-curricular Activities					
41 General Administration					
51 Plant Maintenance and Operations					
52 Security and Monitoring Services					
53 Data Processing Services					
61 Community Services					
71 Debt Service					
81 Facilities Acquisition and Construction					
91 Contracted Instructional Services Between Schools					
92 Purchase or Sale of WADA					
93 Payments to Fiscal Agent/Member District of Shared Services	20,000		25,000		
95 Payments to Juvenile Justice Alternative Education Program					
97 Payments to Tax Increment Fund					
99 Other Intergovernmental Charges					
Total Department Appropriations	\$ 1,027,908	\$:	1,361,209		

Greater Waco Advanced Health Care Academy					
Kandace Beckham, Dean - GWAHCA					
2019-2020 General Fund Budget	18-19 Budgeted Expenditures	19-20 Budgeted Expenditures			
11 Instruction	612,800	986,928			
12 Instructional Resources and Media Services					
13 Instructional Staff Development and Curriculum Development	11,000	9,000			
21 Instructional Leadership	147,673	140,891			
23 School Leadership					
31 Guidance, Counseling and Evaluation Services	71,936	117,082			
32 Social Work Services					
33 Health Services					
34 Student Transportation					
35 Food Services					
36 Extra-curricular Activities					
41 General Administration					
51 Plant Maintenance and Operations	97,056	36,305			
52 Security and Monitoring Services					
53 Data Processing Services					
61 Community Services					
71 Debt Service					
81 Facilities Acquisition and Construction					
91 Contracted Instructional Services Between Schools					
92 Purchase or Sale of WADA					
93 Payments to Fiscal Agent/Member District of Shared Services					
95 Payments to Juvenile Justice Alternative Education Program					
97 Payments to Tax Increment Fund					
99 Other Intergovernmental Charges					
Total Department Appropriations	\$ 940,465	\$ 1,290,206			

Greater Waco Advanced Manufacturing Academy
Ronald "Dale" McCall, Dean-GWAMA

,		
2019-2020 General Fund Budget	18-19 Budgeted Expenditures	19-20 Budgeted Expenditures
11 Instruction	861,341	902,659
12 Instructional Resources and Media Services		
13 Instructional Staff Development and Curriculum Development	6,700	5,000
21 Instructional Leadership	145,025	152,520
23 School Leadership		
31 Guidance, Counseling and Evaluation Services	70,436	127,280
32 Social Work Services		
33 Health Services		
34 Student Transportation		
35 Food Services		
36 Extra-curricular Activities		
41 General Administration		
51 Plant Maintenance and Operations	99,168	104,061
52 Security and Monitoring Services		
53 Data Processing Services		
61 Community Services		
71 Debt Service		
81 Facilities Acquisition and Construction		
91 Contracted Instructional Services Between Schools		
92 Purchase or Sale of WADA		
93 Payments to Fiscal Agent/Member District of Shared Services		
95 Payments to Juvenile Justice Alternative Education Program		
97 Payments to Tax Increment Fund		
99 Other Intergovernmental Charges		
Total Department Appropriations	\$ 1,182,670	\$ 1,291,520