Basic Financial Statements, Required Supplementary Information, Supplementary Information and Federal Awards Information for the Year Ended June 30, 2018 and Independent Auditors' Reports

Table of Contents Year Ended June 30, 2018

	<u>Page</u>
Independent Auditors' Report.	1
Management's Discussion and Analysis	4
Basic Financial Statements:	
Government-wide Financial Statements:	
Statement of Net Position	12
Statement of Activities	13
Fund Financial Statements:	
Balance Sheet—Governmental Funds	14
Reconciliation of the Balance Sheet—Governmental Funds to the Government-wide Statement of Net Position	15
Statement of Revenues, Expenditures, and Changes in Fund Balances (Deficit)—Governmental Funds	16
Reconciliation of the Statement of Revenues, Expenditures, and Changes in Fund Balances (Deficit)—Governmental Funds to the Government-wide Statement of Activities	17
Statement of Net Position—Fiduciary Funds	18
Statement of Changes in Net Position—Fiduciary Funds	19
Notes to the Financial Statements	20
Required Supplementary Information:	
Schedule of the District's Proportionate Share of the Net Pension Liability (Asset)—Teachers' Retirement System	47
Schedule of the District's Contributions—Teachers' Retirement System	48
Schedule of the District's Proportionate Share of the Net Pension Liability— Employees' Retirement System	40
Employees Remement System	(continued)

Table of Contents

Year Ended June 30, 2018

	(concluded)
	Page
Schedule of the District's Contributions—Employees' Retirement System	50
Schedule of Changes in the District's Total OPEB Liability and Related Ratios	51
Schedule of Revenues, Expenditures, and Changes in Fund Balance— Budget (Non-GAAP Basis) and Actual—General Fund	52
Notes to the Required Supplementary Information	54
Supplementary Information:	
Schedule of Change from Adopted Budget to Final Budget and the Real Property Tax Limit—General Fund	55
Schedule of Capital Project Expenditures	56
Net Investment in Capital Assets	57
Federal Awards Information:	
Schedule of Expenditures of Federal Awards	58
Notes to the Schedule of Expenditures of Federal Awards	59
Independent Auditors' Report on Internal Control Over Financial Reporting and on Compliance and Other Matters Based on an Audit of Financial Statements Performed in Accordance with Government Auditing Standards	60
Independent Auditors' Report on Compliance for Each Major Federal Program and Report on Internal Control Over Compliance in Accordance with the Uniform Guidance	62
Schedule of Findings and Questioned Costs	64
Summary Schedule of Prior Audit Findings and Corrective Action Plan	66

Drescher & Malecki LLP

3083 William Street, Suite 5 Buffalo, New York 14227 Telephone: 716.565.2299

Fax: 716.565.2201



Certified Public Accountants

INDEPENDENT AUDITORS' REPORT

The Board of Education North Tonawanda City School District, New York

Report on the Financial Statements

We have audited the accompanying financial statements of the governmental activities, each major fund, and the aggregate remaining fund information of the North Tonawanda City School District, New York (the "District"), as of and for the year ended June 30, 2018, and the related notes to the financial statements, which collectively comprise the District's basic financial statements as listed in the table of contents.

Management's Responsibility for the Financial Statements

The District's management is responsible for the preparation and fair presentation of these financial statements in accordance with accounting principles generally accepted in the United States of America; this includes the design, implementation, and maintenance of internal control relevant to the preparation and fair presentation of financial statements that are free from material misstatement, whether due to fraud or error.

Auditor's Responsibility

Our responsibility is to express opinions on these financial statements based on our audit. We conducted our audit in accordance with auditing standards generally accepted in the United States of America and the standards applicable to financial audits contained in *Government Auditing Standards*, issued by the Comptroller General of the United States. Those standards require that we plan and perform the audit to obtain reasonable assurance about whether the financial statements are free of material misstatement.

An audit involves performing procedures to obtain audit evidence about the amounts and disclosures in the financial statements. The procedures selected depend on the auditor's judgment, including the assessment of the risks of material misstatement of the financial statements, whether due to fraud or error. In making those risk assessments, the auditor considers internal control relevant to the entity's preparation and fair presentation of the financial statements in order to design audit procedures that are appropriate in the circumstances, but not for the purpose of expressing an opinion on the effectiveness of the entity's internal control. Accordingly, we express no such opinion. An audit also includes evaluating the appropriateness of accounting policies used and the reasonableness of significant accounting estimates made by management, as well as evaluating the overall presentation of the financial statements.

We believe that the audit evidence we have obtained is sufficient and appropriate to provide a basis for our audit opinions.

Opinions

In our opinion, the financial statements referred to above present fairly, in all material respects, the respective financial position of the governmental activities, each major fund, and the aggregate remaining fund information of the District, as of June 30, 2018, and the respective changes in financial position thereof for the year then ended in accordance with accounting principles generally accepted in the United States of America.

Other Matters

Required Supplementary Information

Accounting principles generally accepted in the United States of America require that the Management's Discussion and Analysis and other Required Supplementary Information, as listed in the table of contents, be presented to supplement the basic financial statements. Such information, although not a part of the basic financial statements, is required by the Governmental Accounting Standards Board, who considers it to be an essential part of financial reporting for placing the basic financial statements in an appropriate operational, economic, or historical context. We have applied certain limited procedures to the required supplementary information in accordance with auditing standards generally accepted in the United States of America, which consisted of inquiries of management about the methods of preparing the information and comparing the information for consistency with management's responses to our inquiries, the basic financial statements, and other knowledge we obtained during our audit of the basic financial statements. We do not express an opinion or provide any assurance on the information because the limited procedures do not provide us with sufficient evidence to express an opinion or provide any assurance.

Other Information

Our audit was conducted for the purpose of forming opinions on the financial statements that collectively comprise the District's basic financial statements. The Supplementary Information, as listed in the table of contents, and the Schedule of Expenditures of Federal Awards, as required by the audit requirements of Title 2 U.S. Code of Federal Regulations (CFR) Part 200, *Uniform Administrative Requirements, Cost Principles, and Audit Requirements for Federal Awards* ("Uniform Guidance"), are presented for purposes of additional analysis and are not a required part of the basic financial statements.

The Supplementary Information, as listed in the table of contents, and the Schedule of Expenditures of Federal Awards are the responsibility of management and were derived from and relate directly to the underlying accounting and other records used to prepare the basic financial statements. Such information has been subjected to the auditing procedures applied in the audit of the basic financial statements and certain additional procedures, including comparing and reconciling such information directly to the underlying accounting and other records used to prepare the basic financial statements or to the basic financial statements themselves, and other additional procedures in accordance with auditing standards generally accepted in the United States of America. In our opinion, the Supplementary Information, as listed in the table of contents, and Schedule of Expenditures of Federal Awards are fairly stated in all material respects in relation to the basic financial statements as a whole.

Other Reporting Required by Government Auditing Standards

In accordance with *Government Auditing Standards*, we have also issued our report dated October 3, 2018 on our consideration of the District's internal control over financial reporting and on our tests of its compliance with certain provisions of laws, regulations, contracts and grant agreements, and other matters. The purpose of that report is solely to describe the scope of our testing of internal control over financial reporting and compliance and the results of that testing, and not to provide an opinion on the effectiveness of the District's internal control over financial reporting or on compliance. That report is an integral part of an audit performed in accordance with *Government Auditing Standards* in considering the District's internal control over financial reporting and compliance.

Drescher & Malecki LLP

October 3, 2018

Management's Discussion and Analysis Year Ended June 30, 2018

As management of the North Tonawanda City School District (the "District"), we offer readers of the District's financial statements this narrative overview and analysis of the financial activities of the District for the fiscal year ended June 30, 2018. This document should be read in conjunction with the additional information that we have furnished in the District's financial statements, which follow this narrative.

Financial Highlights

- The assets and deferred outflows of resources of the District exceeded its liabilities and deferred inflows of resources at the close of the most recent fiscal year by \$45,222,897 (net position). This consists of \$31,567,000 net investment in capital assets, \$6,301,433 restricted for specific purposes and unrestricted net position of \$7,354,464.
- The District's net position increased by \$2,629,579 during the year ended June 30, 2018
- At the close of the current fiscal year, the District's governmental funds reported a combined ending fund balance of \$10,336,793, a decrease of \$21,283,467 in comparison with the prior year's fund balance of \$31,620,260 primarily due to planned capital projects activity. Excluding the Capital Projects Fund, the District's governmental funds combined ending fund balances totaled \$17,447,439, an increase of \$2,518,095 from the prior year. Approximately 29.4 percent of the \$17,447,439, or \$5,133,505, is available for spending at the District's discretion (unassigned fund balance).
- At the end of the current fiscal year, *unassigned fund balance* for the General Fund was \$5,133,505, or approximately 7.6 percent of total General Fund expenditures and transfers out. This total amount is *available for spending* at the District's discretion and constitutes approximately 30.2 percent of the General Fund's total fund balance of \$16,999,887.
- The District's total bonded indebtedness decreased \$2,585,000 as a result of scheduled principal payments.

Overview of the Financial Statements

The discussion and analysis provided here are intended to serve as an introduction to the District's basic financial statements. The District's basic financial statements comprise of three components: 1) government-wide financial statements, 2) fund financial statements, and 3) notes to the financial statements. This report also includes supplementary information intended to furnish additional detail to support the basic financial statements themselves.

Government-wide financial statements—The government-wide financial statements are designed to provide readers with a broad overview of the District's finances, in a manner similar to a private-sector business.

The *statement of net position* presents financial information on all of the District's assets, liabilities, and deferred inflows/outflows of resources, with the difference reported as *net position*. Over time, increases or decreases in net position may serve as a useful indicator of whether the financial position of the District is improving or deteriorating.

The *statement of activities* presents information showing how the District's net position changed during the most recent fiscal year. All changes in net position are reported as soon as the underlying event giving rise to the change occurs, *regardless of the timing of related cash flows*. Thus, revenues and expenses are reported for some items that will only result in cash flows in future fiscal periods (e.g., earned but unused vacation leave).

Both of the government-wide financial statements distinguish functions of the District that are principally supported by taxes and intergovernmental revenues (*governmental activities*) from other functions that are intended to recover all or a significant portion of their costs through user fees and charges (*business-type activities*). The governmental activities of the District include general support, instruction, pupil transportation, school food service, and interest and other fiscal charges. The District does not engage in any business-type activities.

The government-wide financial statements can be found on pages 12 and 13 of this report.

Fund financial statements—A *fund* is a grouping of related accounts that is used to maintain control over resources that have been segregated for specific activities or objectives. The District, like other state and local governments, uses fund accounting to ensure and demonstrate compliance with finance-related legal requirements. All of the funds of the District can be divided into two categories: governmental funds and fiduciary funds.

Governmental funds—Governmental funds are used to account for essentially the same functions reported as governmental activities in the government-wide financial statements. However, unlike the government-wide financial statements, governmental fund financial statements focus on near-term inflows and outflows of spendable resources, as well as on balances of spendable resources available at the end of the fiscal year. Such information may be useful in evaluating a government's near-term financing requirements.

Because the focus of governmental funds is narrower than that of the government-wide financial statements, it is useful to compare the information presented for *governmental funds* with similar information presented for *governmental activities* in the government-wide financial statements. By doing so, readers may better understand the long-term impact of the government's near-term financing decisions. Both the governmental funds' balance sheet and the governmental funds' statement of revenues, expenditures, and changes in fund balances provide a reconciliation to facilitate this comparison between *governmental funds* and *governmental activities*.

The District maintains five individual governmental funds. Information is presented separately in the governmental fund balance sheet and in the governmental fund statement of revenues, expenditures, and changes in fund balances for the General Fund, Special Aid Fund, School Lunch Fund, and Capital Projects Fund, all of which are considered to be major funds.

The basic governmental fund financial statements can be found on pages 14-17 of this report.

Fiduciary funds—Fiduciary funds are used to account for resources held for the benefit of parties outside the District. Fiduciary funds are *not* reflected in the government-wide financial statements because the resources of those funds are *not* available to support the District's own programs. The District is responsible for ensuring that the assets reported in these funds are used for their intended

purpose. The District maintains two fiduciary funds, the Private Purpose Trust Fund and the Agency Fund.

The fiduciary fund financial statements can be found on pages 18-19 of this report.

Notes to the financial statements—The notes provide additional information that is essential to a full understanding of the data provided in the government-wide and fund financial statements. The notes to the financial statements can be found on pages 20-46 of this report.

Other information—In addition to the basic financial statements and accompanying notes, this report also presents *required supplementary information* concerning the District's net pension liability/(asset), the changes in the District's total other postemployment benefits (OPEB) obligation, and the District's budgetary comparison for the General Fund. Required Supplementary Information and related notes to the required supplementary information can be found on pages 47-54 of this report.

Other supplementary information is presented immediately following the Required Supplementary Information in the Supplementary Information section of this report on pages 55-57.

The Federal Awards Information section presents the District's Schedule of Expenditures of Federal Awards. This section can be found on pages 58-66 of this report.

Government-wide Financial Analysis

As noted earlier, net position over time may serve as useful indicator of a government's financial position. In the case of the District, assets and deferred outflows of resources exceeded liabilities and deferred inflows of resources by \$45,222,897 at June 30, 2018, as compared to \$42,593,318 at the close of the fiscal year ended June 30, 2017.

Table 1, shown below, presents a condensed statement of net position compared to the prior year.

Table 1—Condensed Statements of Net Position

	June 30,				
	2018	2017			
Current assets	\$ 36,976,545	\$ 37,513,856			
Noncurrent assets	83,601,683	61,552,336			
Total assets	120,578,228	99,066,192			
Deferred outflows of resources	20,698,310	21,057,043			
Current liabilities	26,733,316	5,717,180			
Noncurrent liabilities	63,395,847	70,208,873			
Total liabilities	90,129,163	75,926,053			
Deferred inflows of resources	5,924,478	1,603,864			
Net position:					
Net investment in capital assets	31,567,000	31,342,912			
Restricted	6,301,433	5,169,275			
Unrestricted	7,354,464	6,081,131			
Total net position	\$ 45,222,897	\$ 42,593,318			

The largest portion of the Districts' net position, \$31,567,000 reflects its investment in capital assets (e.g. land, buildings, improvements and equipment), less any related outstanding debt used to acquire those assets. The District uses these capital assets to provide a variety of services to students. Accordingly, these assets are not available for future spending. Although the District's investment in capital assets is reported net of related debt, it should be noted that the resources to repay this debt must be provided from other sources, since the capital assets themselves cannot be used to liquidate these liabilities.

An additional portion of the District's net position, \$6,301,433, represents resources that are subject to external restrictions on how they may be used. Any remaining portion of the District's net position would represent resources that are unrestricted and may be used to meet the District's ongoing obligations to citizens and creditors. Unrestricted net position of \$7,354,464 represents resources that may be used to meet the District's ongoing operations.

Table 2, shown below, presents the changes in net position for the years ended June 30, 2018 and June 30, 2017.

Table 2—Condensed Statements of Changes in Net Position

	Year Ended June 30,				
		2018		2017	
Program revenues:					
Charges for services	\$	541,754	\$	507,553	
Operating grants and contributions		4,641,338		4,438,384	
General revenues		69,253,464		67,851,826	
Total revenues		74,436,556	_	72,797,763	
Program expenses:		71,806,977		70,019,349	
Change in net position		2,629,579		2,778,414	
Net position—beginning		42,593,318		39,814,904	
Net position—ending	\$	45,222,897	\$	42,593,318	

Overall revenues increased by 2.3 percent from the prior year, due primarily to increases in miscellaneous revenues related to a refund of prior years' BOCES expenses. Total expenses increased 2.6 percent from the year ended June 30, 2017, primarily from increases in instruction costs related to programs for children with handicapping conditions.

A summary of sources of revenues for the years ended June 30, 2018 and June 30, 2017 is presented in Table 3 below.

Table 3—Summary of Sources of Revenues

	Year Ended June 30,					Increase/(Decrease)			
		2018 2017			Dollars	Percent (%)			
Charges for services	\$	541,754	\$	507,553	\$	34,201	6.7		
Operating grants and contributions		4,641,338		4,438,384		202,954	4.6		
Real property taxes and other tax items		28,413,054		28,149,079		263,975	0.9		
Use of money and property		570,887		541,094		29,793	5.5		
Sale of property and compensation for loss		12,545		20,113		(7,568)	(37.6)		
Miscellaneous		2,021,427		1,135,414		886,013	78.0		
State aid—unrestricted		38,235,551		38,006,126		229,425	0.6		
Total revenues	\$	74,436,556	\$	72,797,763	\$	1,638,793	2.3		

The most significant sources of revenue for the year ended June 30, 2018 are unrestricted state aid of \$38,235,551, or 51.4 percent of total revenues, real property taxes and items of \$28,413,054, or 38.2 percent of total revenues, and operating grants and contributions of \$4,641,338, or 6.2 percent of total revenues. Similarly, for the year ended June 30, 2017, the largest revenues were unrestricted state aid of \$38,006,126, or 52.2 percent of total revenues, real property taxes and items of \$28,149,079, or 38.7 percent of total revenues, and operating grants and contributions of \$4,438,384, or 6.1 percent of total revenues.

A summary of program expenses for the years ended June 30, 2018 and June 30, 2017 is presented below in Table 4:

Table 4—Summary of Program Expenses

	Year Ended June 30,			Increase/(Decrease)			
	2018 2017		Dollars		Percent (%)		
General support	\$	8,254,564	\$	8,106,839	\$	147,725	1.8
Instruction		58,075,184		56,864,324		1,210,860	2.1
Pupil transportation		3,213,508		3,020,961		192,547	6.4
School food service		1,256,486		1,289,409		(32,923)	(2.6)
Interest and other fiscal charges		1,007,235		737,816		269,419	36.5
Total program expenses	\$	71,806,977	\$	70,019,349	\$	1,787,628	2.6

The District's most significant expense items for the year ended June 30, 2018 were instruction of \$58,075,184, or 80.9 percent of total expenses, general support of \$8,254,564, or 11.5 percent of total expenses, and pupil transportation of \$3,213,508, or 4.5 percent of total expenses. Similarly, for the year ended June 30, 2017, significant expense items were instruction of \$56,864,324, or 81.2 percent of total expenses, general support of \$8,106,839, or 11.6 percent of total expenses, and pupil transportation of \$3,020,961, or 4.3 percent of total expenses.

Financial Analysis of Governmental Funds

As noted earlier, the District uses fund accounting to ensure and demonstrate compliance with finance-related legal requirements.

Governmental funds—The focus of the District's governmental funds is to provide information on nearterm inflows, outflows and balances of spendable resources. Such information is useful in assessing the District's financing requirements. In particular, unassigned fund balance may serve as a useful measure of a government's net resources available for discretionary use as they represent the portion of fund balance which has not yet been limited to use for a particular purpose by an external party, the District itself, or a group or individual that has been delegated authority to assign resources for particular purposes by the Board of Education.

At June 30, 2018, the District's governmental funds reported combined ending fund balances of \$10,336,793, a decrease of \$21,283,467 from the prior year fund balance of \$31,620,260. Excluding the Capital Projects Fund fund balance deficit of \$7,110,646, the District's governmental funds combined ending fund balances totaled \$17,447,439. Approximately 29.4 percent of this amount, \$5,133,505, constitutes *unassigned fund balance*, which is available for spending at the District's discretion. The remainder of fund balance is either *nonspendable*, *restricted*, *or assigned*, to indicate that it is 1) not in spendable form, \$108,676, 2) restricted for particular purposes, \$6,301,433, or 3) assigned for particular purposes, \$5,903,825.

The General Fund is the chief operating fund of the District. At the end of the current fiscal year, unassigned fund balance of the General Fund was \$5,133,505, while total fund balance increased to \$16,999,887 from \$14,481,792 at June 30, 2017. As a measure of the General Fund's liquidity, it may be useful to compare both unassigned fund balance and total fund balance to total fund expenditures and transfers out. Unassigned fund balance represents 7.6 percent of total General Fund expenditures and transfers out, while total fund balance represents 25.3 percent of that same amount.

The total fund balance of the District's General Fund increased by \$2,518,095 during the current fiscal year. During the annual budget process, the District anticipated utilizing \$5,348,113 of fund balance (this included funds appropriated from fund balance, \$5,107,385 and the re-appropriation of prior year's encumbrances, \$240,728). As a result of spending less than anticipated the District's fund balance ended \$7,866,208 higher than anticipated.

The Special Aid Fund maintains funds that are received by the State and Federal governments. Total revenues were \$3,330,619 and comprised of state, federal and local sources. Expenditures and transfers out totaled \$3,478,233 and were used toward the instruction and transportation of students. The difference between revenues and expenditures was subsidized by a transfer in from the General Fund.

The School Lunch Fund fund balance is \$447,552 as of June 30, 2018, of which \$9,664 represents inventory and is considered nonspendable. The District may use the remaining portion, \$437,888, for ongoing school lunch operations and to continue to update the school lunch facilities and equipment.

Due to expansive capital outlay, supported primarily by both short-term and long-term debt during the year ended June 30, 2018, the Capital Projects Fund reported a fund balance deficit of \$7,110,646, as compared to a fund balance of \$16,690,916 at the close of the previous year. This deficit is anticipated to be remedied with the conversion of the short-term debt to long-term debt.

General Fund Budgetary Highlights

The District's General Fund budget generally contains budget amendments during the year. The budget is allowed to be amended upward (increased) for prior year's encumbrances since the funds were allocated under the previous year's budget, and the District has appropriately assigned an equal amount of fund balance at year-end for this purpose. A summary of revisions from adopted budget to final budget is presented below in Table 5:

Table 5—General Fund Budget

Adopted budget, 2017-2018	\$ 73,491,613
Add: Prior year's encumbrances	240,728
Original budget, 2017-2018	73,732,341
Budget revisions	
Final budget, 2017-2018	\$ 73,732,341

More detailed information regarding the District's General Fund budget is presented in the Schedule of Revenues, Expenditures, and Changes in Fund Balance—Budget (Non-GAAP Basis) and Actual—General Fund within the Required Supplementary Information section of this report.

Capital Assets and Debt Administration

Capital assets—The District's investment in capital assets for its governmental activities as of June 30, 2018, amounted to \$82,368,383 (net of accumulated depreciation). This investment in capital assets includes land, construction in progress, buildings, land improvements, furniture and equipment and vehicles. All depreciable capital assets were depreciated from acquisition date to the end of the current year, as outlined in the District's capital asset policy.

Capital assets, net of depreciation for the governmental activities at the years ended June 30, 2018 and June 30, 2017 are presented in Table 6 below.

Table 6—Summary of Capital Assets (Net of Accumulated Depreciation)

	June 30,					
	2018			2017		
Land	\$	246,107	\$	246,107		
Construction in progress		28,169,863		4,368,301		
Buildings		52,915,423		55,610,238		
Land improvements		310,714		361,819		
Furniture and equipment		660,493		848,284		
Vehicles		65,783		117,587		
Total	\$	82,368,383	\$	61,552,336		

Additional information on the District's capital assets can be found in Note 4 to the financial statements.

Long-term liabilities—At June 30, 2018, the District had total long-term liabilities outstanding of \$63,395,847, as compared to \$70,208,873 in the prior year. Of the total long-term liabilities outstanding at June 30, 2018, \$40,433,626 represents serial bonds issued by the District.

A summary of the District's long-term liabilities at June 30, 2018 and June 30, 2017 is presented in Table 7 below.

Table 7—Summary of Long-Term Liabilities

	June 30,				
	2018	2017			
Serial bonds	\$ 40,433,626	\$ 43,018,626			
Premiums on serial bonds	2,932,249	3,351,559			
Capital leases	324,862	530,155			
Compensated absences	2,953,140	3,822,412			
Net pension liability	591,444	3,366,699			
OPEB obligation	16,160,526	16,119,422			
Total	\$ 63,395,847	\$ 70,208,873			

Additional information on the District's long-term liabilities can be found in Note 10 to the financial statements.

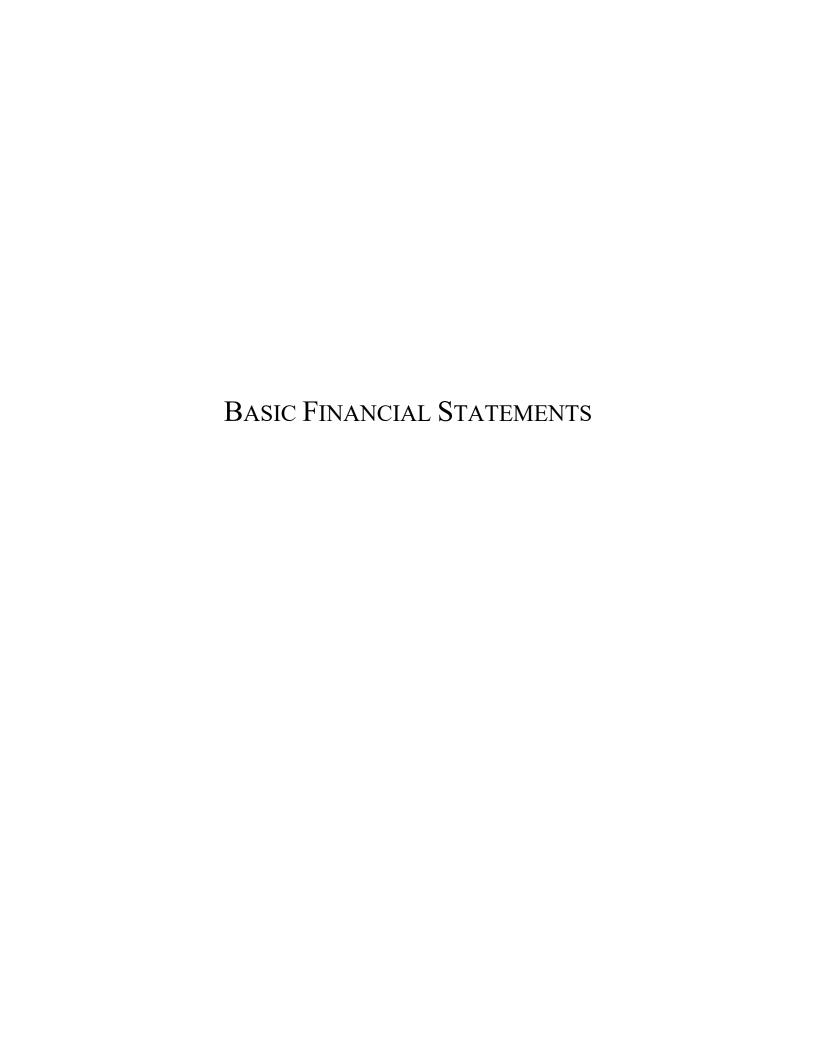
Economic Factors and Next Year's Budget and Rates

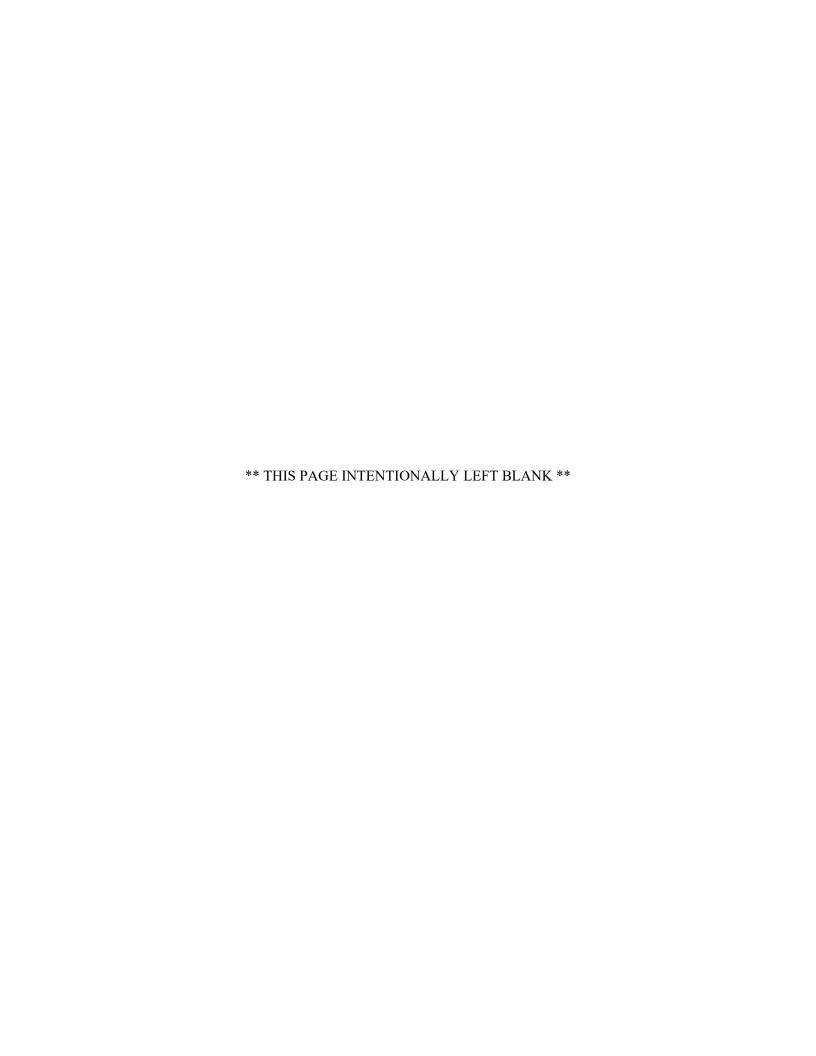
The unemployment rate, not seasonally adjusted, for the region at June 30, 2018 was 4.4 percent. This compares to New York State's average unemployment rate of 4.5 percent. These factors are considered in preparing the District's budget.

During the current fiscal year, the District appropriated \$5,050,000 of the General Fund's unassigned fund balance for spending in the District's 2018-2019 fiscal year budget. The 2018-2019 adopted budget appropriations total of \$77,887,449 is an approximate increase of 6.0 percent as compared to \$73,491,613 in 2017-2018. The District's total budgeted tax levy in 2018-2019 is \$28,601,055, which is an approximate increase of 2.0 percent as compared to \$28,046,677 levied during the 2017-2018 year.

Request for Information

This financial report is designed to provide a general overview of the District's finances for all those with an interest in the District's finances. Questions concerning any of the information provided in this report or requests for additional financial information should be addressed Alan Getter, Assistant Superintendent of Administrative Services, North Tonawanda City School District, 176 Walck Road, North Tonawanda, New York 14120.





NORTH TONAWANDA CITY SCHOOL DISTRICT, NEW YORK Statement of Net Position

June 30, 2018

	Primary Government
	Governmental Activities
ASSETS	
Cash and cash equivalents	\$ 11,780,317
Restricted cash and cash equivalents	19,710,840
Receivables	1,089,539
Intergovernmental receivables	4,286,325
Due from Agency	848
Inventories	9,664
Cash value of life insurance	99,012
Noncurrent net pension asset	1,233,300
Capital assets not being depreciated	28,415,970
Capital assets, net of accumulated depreciation	53,952,413
Total assets	120,578,228
DEFERRED OUTFLOWS OF RESOURCES	
Deferred outflows—relating to pension plans	18,706,697
Deferred outflows—relating to OPEB	1,991,613
Total deferred outflows of resources	20,698,310
LIABILITIES	
Accounts payable	3,078,148
Accrued liabilities	1,831,821
Due to other governments	11,533
Due to retirement systems	2,890,290
Bond anticipation notes payable	18,787,374
Unearned revenue	134,150
Noncurrent liabilities:	
Due within one year	5,279,294
Due within more than one year	58,116,553
Total liabilities	90,129,163
DEFERRED INFLOWS OF RESOURCES	
Deferred inflows—relating to pension plans	5,491,294
Deferred inflows—relating to OPEB	433,184
Total deferred inflows of resources	5,924,478
NET POSITION	
Net investment in capital assets	31,567,000
Restricted:	
Debt service	3,338,478
Workers' compensation	1,113,484
Unemployment insurance	156,700
Retirement contribution	422,005
Insurance	1,166,221
Employee benefits	104,545
Unrestricted	7,354,464
Total net position	\$ 45,222,897

NORTH TONAWANDA CITY SCHOOL DISTRICT, NEW YORK Statement of Activities

Year Ended June 30, 2018

			Program	Reve		an	expense) Revenu ad Changes in Net Position Primary
Functions/Programs	Expenses		narges for Services	G	Operating rants and ontributions		Sovernment overnmental Activities
Governmental activities: General support Instruction Pupil transportation School food service Interest and other fiscal charges Total primary government	\$ 8,254,564 58,075,184 3,213,508 1,256,486 1,007,235 71,806,977	\$	223,880 - 317,874 - 541,754	\$ <u>\$</u>	3,673,482 - 967,856 - 4,641,338	\$	(8,254,564) (54,177,822) (3,213,508) 29,244 (1,007,235) (66,623,885)
		Real p Use of Sale of Misce State s Tota	f money and p	proper d com estrict enues	pensation for los	SS	28,413,054 570,887 12,545 2,021,427 38,235,551 69,253,464 2,629,579
		Net pos	ition—beginn ition—ending	ing, a	s restated	\$	42,593,318 45,222,897

NORTH TONAWANDA CITY SCHOOL DISTRICT, NEW YORK Balance Sheet—Governmental Funds

June 30, 2018

	General	Special Aid	School Lunch	Capital Projects	Total Governmental Funds
ASSETS					
Cash and cash equivalents	\$ 10,829,312	\$ 218,452	\$ 732,553	\$ -	\$ 11,780,317
Restricted cash and cash equivalents	6,422,742	3,112	9,729	13,275,257	19,710,840
Receivables	1,089,153	-	386	-	1,089,539
Intergovernmental receivables	2,145,397	2,103,854	37,074	-	4,286,325
Due from other funds	2,211,665	-	78,162	-	2,289,827
Inventories	-	-	9,664	-	9,664
Cash value of life insurance	99,012				99,012
Total assets	\$ 22,797,281	\$ 2,325,418	\$ 867,568	\$ 13,275,257	\$ 39,265,524
LIABILITIES					
Accounts payable	\$ 1,038,601	\$ 31,051	\$ 410,287	\$ 1,598,209	\$ 3,078,148
Accrued liabilities	1,139,948	2,596	-	-	1,142,544
Due to other funds	-	2,288,659	_	320	2,288,979
Due to other governments	11,533	-	-	-	11,533
Due to retirement systems	2,890,290	-	-	-	2,890,290
Bond anticipation notes payable	-	-	-	18,787,374	18,787,374
Unearned revenue	121,309	3,112	9,729		134,150
Total liabilities	5,201,681	2,325,418	420,016	20,385,903	28,333,018
DEFERRED INFLOWS OF RESOURCES					
Unavailable revenue—property taxes	595,713	-	_	-	595,713
Total deferred inflows of resources	595,713	-			595,713
FUND BALANCES (DEFICIT)					
Nonspendable	99,012	-	9,664	-	108,676
Restricted	6,301,433	-	_	-	6,301,433
Assigned	5,465,937	_	437,888	-	5,903,825
Unassigned	5,133,505	_	-	(7,110,646)	(1,977,141)
Total fund balances	16,999,887		447,552	(7,110,646)	10,336,793
Total liabilities, deferred inflows of					
resources and fund balances (deficit)	\$ 22,797,281	\$ 2,325,418	\$ 867,568	\$ 13,275,257	\$ 39,265,524

Reconciliation of the Balance Sheet—Governmental Funds to the Government-wide Statement of Position June 30, 2018

Amounts reported for governmental activities in the statement of net position (page 12) are different because:

Amounts reported for governmental activities in the statement of net position (page 12) are	different bec	ause	e:
Total fund balances—governmental funds (page 14)		\$	10,336,793
Net pension assets are not current financial resources and, therefore, are not repo	orted in the		1,233,300
Capital assets used in governmental activities are not financial resources and, theref reported in the funds. The cost of the assets is \$140,538,030 and the accumulated is \$58,169,647.			82,368,383
Real property taxes not collected within 60 days of year-end, therefore, are deferred resources on the fund statements, but are recognized as revenues on the accrual be government-wide statements.			595,713
Deferred outflows and inflows of resources related to pensions are applicable to fur and, therefore, are not reported in the fund statements:	ture periods		
Deferred outflows relating to employer contributions Solution Deferred outflows relating to experience, changes in	2,796,558		
i B	15,910,139 (5,491,294)		13,215,403
Deferred outflows and inflows of resources related to OPEB are applicable to fut and, therefore, are not reported in the fund statements:	ture periods		
Deferred outflows relating to experience Deferred inflows relating to changes of assumptions	1,991,613 (433,184)		1,558,429
Net accrued interest expense for serial bonds and capital leases is not reported statements.	in the fund		(689,277)
Long-term liabilities are not due and payable in the current period and, therefore reported in the fund statements. The effects of these items are:	ore, are not		(00),211)
Serial bonds \$ (4	0,433,626)		
	(2,932,249)		
Capital leases	(324,862)		
•	(2,953,140)		
Net pension liability	(591,444)	,	(62 205 947)
OPEB obligation (1	6,160,526)	((63,395,847)
Net position of governmental activities		\$	45,222,897

Statement of Revenues, Expenditures, and Changes in Fund Balances (Deficit)—Governmental Funds Year Ended June 30, 2018

	General	Special Aid	School Lunch	Capital Projects	Total Governmental Funds
REVENUES					
Real property taxes and other tax items	\$ 28,363,757	\$ -	\$ -	\$ -	\$ 28,363,757
Charges for services	223,880	-	-	-	223,880
Use of money and property	570,757	-	130	-	570,887
Sale of property and					
compensation for loss	12,545	-	-	-	12,545
Miscellaneous	1,780,415	26,084	-	214,928	2,021,427
State sources	38,235,551	1,005,960	29,355	-	39,270,866
Federal sources	368,947	2,298,575	938,501	-	3,606,023
Sales - food service			317,874		317,874
Total revenues	69,555,852	3,330,619	1,285,860	214,928	74,387,259
EXPENDITURES					
Current:					
General support	6,309,794	-	-	-	6,309,794
Instruction	40,927,596	3,465,098	-	-	44,392,694
Pupil transportation	2,498,982	-	-	-	2,498,982
Employee benefits	13,527,817	-	-	-	13,527,817
Debt service:					
Principal	2,790,293	-	-	-	2,790,293
Interest and other fiscal charges	1,107,268	-	-	-	1,107,268
Cost of sales (school lunch)	-	-	1,242,316	-	1,242,316
Capital outlay				23,801,562	23,801,562
Total expenditures	67,161,750	3,465,098	1,242,316	23,801,562	95,670,726
Excess (deficiency) of revenues					
over expenditures	2,394,102	(134,479)	43,544	(23,586,634)	(21,283,467)
OTHER FINANCING SOURCES (USES)					
Transfers in	274,748	147,614	3,141	_	425,503
Transfers out	(150,755)	(13,135)	(46,685)	(214,928)	(425,503)
Total other financing sources (uses)	123,993	134,479	(43,544)	(214,928)	-
Net change in fund balances	2,518,095		-	(23,801,562)	(21,283,467)
Fund balances—beginning	14,481,792	-	447,552	16,690,916	31,620,260
Fund balances (deficit)—ending	\$ 16,999,887	\$ -	\$ 447,552	\$ (7,110,646)	\$ 10,336,793
, ,					

Reconciliation of the Statement of Revenues, Expenditures, and Changes in Fund Balances (Deficit)—Governmental Funds to the Government-wide Statement of Activities Year Ended June 30, 2018

Amounts reported for governmental activities in the statement of activities (page 13) are different because:

Net change in fund balances (deficit)—total governmental funds (page 16) \$ (21,283,467) Governmental funds report capital outlays as expenditures. However, in the statement of activities the cost of these assets is allocated over their estimated useful lives and reported as depreciation expense. This is the amount by which depreciation expense exceeded capital outlays in the current period. Capital asset additions, net 23,823,505 Loss on disposals (25,836)Depreciation expense (2,981,622)20,816,047 Governmental funds recognize real property taxes only if collected within 60 days after the end of the fiscal year; however, the government-wide statements recognize revenue on a full accrual basis. 49,297 Net differences between pension contributions recognized on the fund financial statements and the government-wide financial statements are as follows: District pension contributions 3,822,234 (4,442,203)Cost of benefits earned net of employee contributions (619,969)Deferred outflows and inflows of resources relating to OPEB result from actuarial changes in the census, changes in medical premiums that are different than expected healthcare cost trend rates, and changes in assumptions and other inputs. These amounts are shown net of current year amortization.

Deferred inflows—relating to OPEB 57,957 In the statement of activities, interest expense is recognized as it accrues, regardless of when it (319,277)

(108,780)

(50,823)

is paid.

Deferred outflows—relating to OPEB

The issuance of long-term debt provides current financial resources to governmental funds, while the repayment of the principal of long-term debt consumes the current financial resources of governmental funds. Neither transaction, however, has any effect on net position. Also, governmental funds report the effect of premiums, discounts, and similar items when debt is first issued, whereas these amounts are deferred and amortized in the statement of activities. Additionally, in the statement of activities, certain operating expenses are measured by the amounts earned during the year. In the governmental funds, however, expenditures for these items are measured by the amount of financial resources used (essentially, the amounts actually paid). The net effect of these differences in the treatment of long-term debt and the related items is as follows:

Repayment of serial bonds	\$ 2,585,000	
Amortization of bond premiums on serial bonds	419,310	
Payment of capital leases	205,293	
Change in compensated absences	869,272	
Change in other postemployment benefits obligation	 (41,104)	 4,037,771
f governmental activities		\$ 2,629,579

Change in net position of governmental activities

NORTH TONAWANDA CITY SCHOOL DISTRICT, NEW YORK Statement of Net Position—Fiduciary Funds June 30, 2018

	Private Purpose Trust Fund		Agency Fund		
ASSETS					
Restricted cash and cash equivalents	\$	67,275	\$	543,973	
Total assets		67,275	\$	543,973	
LIABILITIES					
Other agency liabilities		-	\$	459,914	
Due to other funds		-		848	
Extraclassroom activity funds				83,211	
Total liabilities			\$	543,973	
NET POSITION					
Restricted for scholarships	\$	67,275			

NORTH TONAWANDA CITY SCHOOL DISTRICT, NEW YORK Statement of Changes in Net Position—Fiduciary Funds

Year Ended June 30, 2018

	Private Purpose Trust Fund
ADDITIONS	
Gifts and contributions	\$ 9,575
Investment earnings	22
Total additions	9,597
DEDUCTIONS	
Scholarships and awards	19,279
Total deductions	19,279
Change in net position	(9,682)
Net position—beginning	76,957
Net position—ending	<u>\$ 67,275</u>



Notes to the Financial Statements Year Ended June 30, 2018

1. SUMMARY OF SIGNIFICANT ACCOUNTING POLICIES

The basic financial statements of North Tonawanda City School District, New York (the "District") have been prepared in conformity with accounting principles generally accepted in the United States of America as applied to governmental units. The Governmental Accounting Standards Board ("GASB") is the accepted standard setting body for establishing governmental accounting and financial reporting principles. The more significant of the District's accounting policies are described below.

Description of Government-wide Financial Statements

The government-wide financial statements (i.e., statement of net position and the statement of activities) report information on all of the nonfiduciary activities of the District. All fiduciary activities are reported only in the fund financial statements. *Governmental activities*, which normally are supported by taxes, intergovernmental revenues and other nonexchange transactions, are reported separately from *business-type activities*, which rely to a significant extent on fees and charges to external customers for support. Likewise, the primary government is reported separately from certain legally separate component units for which the primary government is financially accountable. The District reports no business-type activities or component units.

Reporting Entity

The District is governed by the Education Law and other laws of the State of New York. The governing body is the Board of Education. The scope of activities included within the accompanying financial statements are those transactions which comprise District operations, and are governed by, or significantly influenced by, the Board of Education.

Essentially, the primary function of the District is to provide education for pupils. Support services such as transportation of pupils, food service, administration, finance, and plant maintenance are also included.

The financial reporting entity includes all funds, functions and organizations over which the District officials exercise oversight responsibility. Oversight responsibility is determined on the basis of financial interdependency, selection of governing authority, designation of management, ability to significantly influence operations and accountability for fiscal matters.

Extraclassroom Activity Funds—The Extraclassroom Activity Funds of the District represent funds of the students of the District. The Board of Education exercises general oversight of these funds. The Extraclassroom Activity Funds are independent of the District with respect to its financial transactions and the designation of student management. Separate audited financial statements (cash basis) of the Extraclassroom Activity Funds can be found at the District's business office. The District accounts for assets held as an agent for various student organizations in an agency fund.

Joint Venture—The District is one of 13 participating school districts in the Orleans-Niagara Board of Cooperative Education Services ("BOCES"). Formed under Section 1950 of Education Law, a BOCES is a voluntary cooperative association of school districts in a geographic area that shares planning, services, and programs, and also provides educational and support activities. There is no

authority or process by which the District can terminate its status as a component of BOCES. All BOCES property is held by the BOCES Board as a corporation under Section 1950(6) of Education Law.

The component school district boards elect the members of the BOCES governing body. There are no equity interests and no single participant controls the financial or operating policies. In addition, BOCES Boards are considered municipal corporations to permit them to contract with other municipalities on a cooperative basis under Section 119-n(a) of General Municipal Law.

The BOCES budget is comprised of separate spending plans for administrative, program, and capital costs. Each component school district shares in administrative and capital costs determined by its enrollment. Participating districts are charged a service fee for programs in which students participate, and for other shared contracted administrative services. Participating districts may also issue debt on behalf of BOCES. As of June 30, 2018, there was no debt issued by the District on behalf of BOCES.

During the year ended June 30, 2018, the District was billed \$11,368,987 for BOCES administrative and program costs and recognized \$2,252,024 in revenue as a refund from prior years' expenditures paid to BOCES. Audited financial statements are available from the Orleans-Niagara BOCES' administrative offices.

Basis of Presentation - Government-wide Financial Statements

While separate government-wide and fund financial statements are presented, they are interrelated. The governmental activities column incorporates data from governmental funds. Separate financial statements are provided for governmental funds and fiduciary funds, even though the latter are excluded from the government-wide financial statements.

As a general rule, the effect of interfund activity has been eliminated from the government-wide financial statements. Exceptions to this general rule are payments and charges between the District's various functions. Elimination of these charges would distort the direct costs and program revenues reported for the various functions concerned.

Basis of Presentation – Fund Financial Statements

The fund financial statements provide information about the District's funds. Separate statements for each fund category—governmental and fiduciary—are presented. The emphasis of fund financial statements is on major governmental funds, each displayed in a separate column All of the District's funds are considered major funds.

The District reports the following major governmental funds:

- General Fund—The General Fund constitutes the primary operating fund of the District and includes all operations not required to be recorded in other funds. The principal source of revenue for the General Fund is real property taxes and state sources.
- Special Aid Fund—The Special Aid Fund is used to account for special operating projects or programs supported in whole, or in part, with federal and state grants.
- School Lunch Fund—The School Lunch Fund is used to account for transactions of the District's food service operations.

• Capital Projects Fund—The Capital Projects Fund is used to account for financial resources to be used for the acquisition, construction or renovation of major capital facilities or equipment.

Additionally, the District reports the following fund type:

Fiduciary Funds—These funds are used to account for assets held by the District in a trustee capacity or as an agent for individuals, private organizations and/or other governmental units. Trust funds account for resources received and disbursements made in accordance with trust agreements or applicable legislative enactments for each particular fund. Fiduciary Funds include a *Private Purpose Trust Fund* and an *Agency Fund*.

- Private Purpose Trust Fund—The Private Purpose Trust Fund is used to account for assets held by the District for scholarships.
- Agency Fund—The Agency Fund is used to account for assets held by the District
 as an agent for individuals, private organizations, various student groups and clubs
 and/or other governmental units. Included within the Agency Fund are the
 extraclassroom activity funds of the District, which represents funds of the students
 of the District. The Board of Education exercises general oversight of these funds.

During the course of operations the District has activity between funds for various purposes. Any residual balances outstanding at year-end are reported as due from/to other funds and advances to/from other funds. While these balances are reported in the fund financial statements, certain eliminations are made in the preparation of the government-wide financial statements. Balances between the funds included in governmental activities are eliminated so that only the net amount is included as internal balances in the governmental activities column.

Further, certain activity occurs during the year involving transfers of resources between funds. In the fund financial statements these amounts are reported at gross amounts as transfers in/out. While reported in the fund financial statements, certain eliminations are made in the preparation of the government-wide financial statements. Transfers between the funds included in governmental activities are eliminated so that only the net amount is included as transfers in the governmental activities column.

Measurement Focus and Basis of Accounting

The accounting and financial reporting treatment is determined by the applicable measurement focus and basis of accounting. Measurement focus indicates the type of resources being measured such as current financial resources or economic resources. The basis of accounting indicates the timing of transactions or events for recognition in the financial statements.

The government-wide financial statements are reported using the *economic resources measurement* focus and the accrual basis of accounting. Revenues are recorded when earned and expenses are recorded when a liability is incurred, regardless of the timing of related cash flows. Property taxes are recognized as revenue in the year for which they are levied. Grants and similar items are recognized as revenue as soon as all eligibility requirements imposed by the provider have been met.

The governmental fund financial statements are reported using the *current financial resources* measurement focus and the modified accrual basis of accounting. Revenues are recognized as soon as they are both measurable and available. Revenues are generally considered to be available when they are collectible within the current period or soon enough thereafter to pay liabilities of the current

period. For this purpose, the District considers most revenues to be available if they are collected within 60 days of the end of the current fiscal period. Expenditures generally are recorded when a liability is incurred, as under accrual accounting. However, debt service expenditures, as well as expenditures related to compensated absences and claims and judgments, are recorded only when payment is due. General capital asset acquisitions are reported as expenditures in governmental funds. Issuance of long-term debt and acquisitions under capital leases are reported as other financing sources.

Property taxes, non-property taxes, charges for services provided, and state and federal aid associated with the current fiscal period are all considered susceptible to accrual and so have been recognized as revenues of the current fiscal period. Entitlements are recorded as revenues when all eligibility requirements are met and the amount is received during the period or within the period of availability (within 60 days of year-end). Expenditure driven grants are recognized as revenue when the qualifying expenditures have been incurred and all other eligibility requirements are met and amount is received during the period of availability (within 60 days of year-end). All other revenue items are considered to be measurable and available only when cash is received by the District.

The Private Purpose Trust Fund is reported using the *economic resources measurement focus* and the *accrual basis of accounting*. The Agency Fund has no measurement focus, but utilizes the *accrual basis of accounting* for reporting its assets and liabilities.

Assets, Liabilities, Deferred Outflows/Inflows of Resources, and Net Position/Fund Balance

Cash, Cash Equivalents and Investments—The District's cash and cash equivalents consist of cash on hand, demand deposits, time deposits and short-term, highly liquid investments with original maturities of three months or less from the date of acquisition. New York State law governs the District's investment policies. Permissible investments include obligations of the United States Treasury, United States Agencies, repurchase agreements and obligations of New York State or its localities. The District had no investments at June 30, 2018; however, it is the District's policy to report investments at fair value when applicable.

Restricted Cash and Cash Equivalents—Restricted cash and cash equivalents represents amounts to support fund balance restrictions, unspent proceeds of debt, unearned revenues, and amounts held on behalf of others.

Receivables—Receivables are shown net of an allowance for uncollectible accounts, when applicable. No allowance or uncollectible accounts has been provided since it is believed that such allowance would not be material.

Inventories—Inventories of food and/or supplies in the School Lunch Fund are recorded at cost on a first-in, first-out basis or, in the case of surplus food, at stated value which approximates market. Purchases of inventory items in other funds are recorded as expenditures at the time of purchase, and year-end balances are not maintained.

Cash Value of Life Insurance—An asset representing a life insurance contract is measured at the amount that could be realized under the insurance contract as of the date of the financial statements, which is the amount reported by the insurance entity as the cash surrender value. However, since the assets are placed in trust and the District is entitled to receive back only the amount of premiums paid, an allowance offsets the asset to represent the difference between cash surrender value and premiums paid by the District. In the governmental funds, a corresponding amount of fund balance is recorded

as nonspendable to indicate the funds are not available expendable resources. The District reported \$99,012 within cash value of life insurance as of June 30, 2018.

Capital Assets—Capital assets, which include land, construction in progress, land improvements, buildings and improvements, furniture and equipment, and vehicles, are reported in the government-wide financial statements. Capital assets are defined by the District as assets with an initial individual cost of more than an established threshold (\$5,000) for the type of asset and an estimated useful life in excess of eight years.

Such assets are recorded at historical cost or estimated historical cost. The reported value excludes normal maintenance and repairs, which are essentially amounts spent in relation to capital assets that do not increase the capacity or efficiency of the item or increase its estimated useful life. Donated capital assets are recorded at estimated fair market value of the item at the date of its donation. Major outlays for capital assets and improvements are capitalized as projects are completed.

Land and construction in progress are not depreciated. The other property, plant, and equipment of the primary government are depreciated using the straight-line method over the following estimated useful lives:

	Capitalization	Estimated		
	Threshold	Useful Life (Years)		
Buildings	\$5,000	50		
Land improvements	5,000	20		
Furniture, equipment and vehicles	5,000	8-20		

The *capital outlays* character classification is employed only for expenditures reported in the Capital Projects Fund. Routine capital expenditures in the General Fund and other governmental funds are included in the appropriate functional category (for example, the purchase of a new school bus included as part of *expenditures—pupil transportation*). The amount reported as *capital outlays* in the Capital Projects Fund will also include non-capitalized, project-related costs (for example, furnishings).

Deferred Outflows/Inflows of Resources—In addition to assets, the statement of financial position will sometimes report a separate section for deferred outflows of resources. This separate financial statement element, deferred outflows of resources, represents a consumption of net position that applies to a future period(s) and so will not be recognized as an outflow of resources (expense/expenditure) until then. At June 30, 2018, the District has two items that qualify for reporting in this category. The first item is related to pensions reported in the government-wide financial statements. This represents the effect of the net change in the District's proportion of the collective net pension liability, and the difference during the measurement period between the District's contributions, its proportionate share of total contribution to the pension systems not included in pension expense, and any contributions to the pension systems subsequent to the measurement date. The second item is related to OPEB reported in the government-wide financial statements and represents the effects of the change in the District's proportion of the collective net OPEB liability and difference during the measurement period between certain of the employer's contributions and its proportionate share of the total of certain contributions from employers included in the collective net OPEB liability.

In addition to liabilities, the statement of financial position will sometimes report a separate section for deferred inflows of resources. This separate financial statement element, deferred inflows of

resources, represents an acquisition of net position that applies to a future period(s) and so will not be recognized as an inflow of resources (revenue) until that time. At June 30, 2018, the District has three items that qualify for reporting in this category. The first item arises only under the modified accrual basis of accounting. Accordingly, the item, unavailable revenue, is reported only in the governmental fund balance sheet. The governmental funds report unavailable revenue from property taxes that remain uncollected after 60 days after year-end. These amounts are deferred and recognized as an inflow of resources in the period that the amounts become available. The second item represents the effect of the net change in the District's proportion of the collective net pension liability and the difference during the measurement periods between the District's contributions, and its proportionate share of total contributions to the pension systems not included in pension expense and is reported on the government-wide financial statements. Finally, the third item represents the effects of the change in the District's proportion of the collective net OPEB liability and difference during the measurement period between certain of the employer's contributions and its proportionate share of the total of certain contributions from employers included in the collective net OPEB liability reported on the government-wide financial statements.

Net Position Flow Assumptions—Sometimes the District will fund outlays for a particular purpose from both restricted (e.g., restricted bond or grant proceeds) and unrestricted resources. In order to calculate the amounts to report as restricted-net position and unrestricted-net position in the government-wide financial statements, a flow assumption must be made about the order in which the resources are considered to be applied. It is the District's policy to consider restricted-net position to have been depleted before unrestricted-net position is applied.

Fund Balance Flow Assumptions—Sometimes the District will fund outlays for a particular purpose from both restricted and unrestricted resources (the total of committed, assigned, and unassigned fund balance). In order to calculate the amounts to report as restricted, committed, assigned, and unassigned fund balance in the governmental fund financial statements, a flow assumption must be made about the order in which the resources are considered to be applied. It is the District's policy to consider restricted fund balance to have been depleted before using any of the components of unrestricted fund balance. Further, when the components of unrestricted fund balance can be used for the same purpose, committed fund balance is depleted first, followed by assigned fund balance. Unassigned fund balance is applied last.

Fund Balance Policies—Fund balance of governmental funds is reported in various categories based on the nature of any limitations requiring the use of resources for specific purposes. The District itself can establish limitations on the use of resources through either a commitment (committed fund balance) or an assignment (assigned fund balance).

The committed fund balance classification includes amounts that can be used only for the specific purposes determined by a formal action of the District's highest level of decision-making authority. The Board Education is the highest level of decision-making authority for the District that can, by adoption of an ordinance prior to the end of the fiscal year, commit fund balance. Once adopted, the limitation imposed by the ordinance remains in place until a similar action is taken (the adoption of another ordinance) to remove or revise the limitation.

Amounts in the assigned fund balance classification are intended to be used by the District for specific purposes, but do not meet the criteria to be classified as committed. The Board of Education has by resolution authorized both the Assistant Superintendent of Administrative Services and the Superintendent to assign fund balance. The Board may also assign fund balance, as it does when appropriating fund balance to cover a gap between estimated revenues and appropriations in the subsequent year's appropriated budget. Unlike commitments, assignments generally only exist

temporarily. In other words, an additional action does not normally have to be taken for the removal of an assignment. Conversely, as discussed above, an additional action is essential to either remove or revise a commitment.

Revenues and Expenses/Expenditures

Program Revenues—Amounts reported as program revenues include 1) charges to customers or applicants who purchase, use, or directly benefit from goods, services, or privileges provided by a given function or segment and 2) grants and contributions that are restricted to meeting the operational or capital requirements of a particular function or segment. All taxes, including those dedicated for specific purposes, and other internally dedicated resources are reported as general revenues rather than as program revenues.

Property Taxes—Real property taxes are levied annually by the Board of Education no later than September 1 and become a lien on September 1 each year. Taxes are collected during the period of September 1 to October 31 each year. The City of North Tonawanda, New York (the "City"), in which the District is located, enforces uncollected real property taxes. An amount representing all uncollected real property taxes must be transmitted by the City to the District within two years from the return of unpaid taxes to the City. Real property taxes receivable expected to be collected within 60 days of year-end, less similar amounts collected during this period in the preceding year, are recognized as revenue. Otherwise, deferred inflows of resources offset real property taxes receivable within the fund financial statements.

Unearned Revenue—Certain revenues have not met the revenue recognition criteria for government-wide or fund financial purposes. At June 30, 2018, the District reported \$121,309, \$3,112 and \$9,729 of unearned revenues in the General Fund, Special Aid Fund and School Lunch Fund, respectively. The District received tuition payments and monies for the purchase of school lunches in advance but has not performed the services and therefore recognizes a liability.

Compensated Absences—The District labor agreements and District rules and regulations provide for sick leave, vacations, and other miscellaneous paid absences. Upon retirement, certain eligible employees qualify for paid hospitalization insurance premiums and/or payment for fractional values of unused sick leave. These payments are budgeted annually without accrual.

Pensions—The District is mandated by New York State law to participate in the New York State Teachers' Retirement System ("TRS") and the New York State Local Employees' Retirement System ("ERS"). For purposes of measuring the net pension liability (asset), deferred outflows of resources and deferred inflows of resources related to pensions, and pension expense, information about the fiduciary net position of the defined benefit pension plans, and changes thereof, have been determined on the same basis as they are reported by the respective defined benefit pension plans. For this purpose, benefit payments (including refunds of employee contributions) are recognized when due and payable in accordance with benefit terms. Investments are reported at fair value. More information regarding pensions is included in Note 6.

Other Postemployment Benefits—In addition to providing pension benefits, the District provides health insurance coverage for certain retired employees, as disclosed in Note 7.

Other

Estimates—The preparation of the financial statements in conformity with accounting principles generally accepted in the United States of America requires management to make estimates and assumptions that affect the reported amounts of revenues, expenditures, assets, liabilities, deferred outflows/inflows of resources, and disclosure of contingent assets and liabilities at the date of the financial statements during the reported period. Actual results could differ from those estimates.

Adoption of New Accounting Pronouncements—During the year ended June 30, 2018, the District implemented GASB Statement No. 81, Irrevocable Split-Interest Agreements, No. 82, Pension Issues-an amendment of GASB Statements No. 67, No. 68, and No. 73, No. 85, Omnibus 2017, and No. 86, Certain Debt Extinguishment Issues. GASB Statement No. 81 improves accounting for financial reporting for irrevocable split-interest agreements by providing recognition and measurement guidance for the situation in which a government is a beneficiary. GASB Statement No. 82 addresses the issues raised during implementation of Statements No. 67, Financial Reporting for Pension Plans, No. 68, Accounting and Financial Reporting for Pensions, and No. 73, Accounting and Financial Reporting for Pensions and Related Assets That Are Not within the Scope of GASB 68, and Amendments to Certain Provisions of GASB Statements 67 and 68. GASB Statement No. 85 addresses practice issues that have been identified during implementation and application of certain GASB Statements. GASB Statement No. 86 improves consistency in accounting and financial reporting for in-substance defeasance of debt by providing guidance for transactions in which cash and other monetary assets acquired with only existing resources—resources other than the proceeds of refunding debt—are placed in an irrevocable trust for the sole purpose of extinguishing debt. This Statement also improves accounting and financial reporting for prepaid insurance on debt that is extinguished and notes to financial statements for debt that is defeased in substance. GASB Statements No. 81, 82, 85, and 86 did not have a material impact on the District's financial position or results from operations.

Future Impacts of Accounting Pronouncements—The District has not completed the process of evaluating the impact that will result from adopting GASB Statement No. 83, Certain Asset Retirement Obligations, and No. 88, Certain Disclosures Related to Debt, including Direct Borrowing and Direct Payments, effective for the year ending June 30, 2019; No. 84, Fiduciary Activities and No. 90, Majority Equity Interests—an amendment of GASB Statements No. 14 and No. 61, effective for the year ending June 30, 2020; No. 87, Leases, and No. 89, Accounting for Interest Cost Incurred before the End of a Construction Period, effective for the year ending June 30, 2021. The District is, therefore, unable to disclose the impact that adopting GASB Statements No. 83, 84, 87, 88, 89, and 90 will have on its financial position and results of operations when such statements are adopted.

Deficit Fund Balance—The Capital Projects Fund has a deficit fund balance at June 30, 2018 totaling \$7,110,646. The primary reason for the deficit in this case is that the District issued bond anticipation notes ("BANs"), which do not qualify for treatment as a long-term liability. Accordingly, the BANs are reported as a fund liability in the Capital Projects Fund balance sheet (rather than an inflow on the statement of revenues, expenses, and fund balances.) When the cash from the BANs is spent, expenditures are reported and fund balance is reduced. Since the BANs are the main source of resources for the fund, the result is an overall fund deficit. This deficit will be eliminated as resources are obtained (e.g., from revenues, long-term debt issuances, and transfers in) to make the scheduled debt service principal and interest payments on the BANs or retire the BANs.

2. CASH, CASH EQUIVALENTS AND INVESTMENTS

The District's investment policies are governed by State statutes. District monies must be deposited in FDIC-insured commercial banks or trust companies located within New York State. The District's Treasurer is authorized to use demand accounts and certificates of deposit. Permissible investments include obligations of the U.S. Treasury and U.S. Agencies, repurchase agreements, and obligations of New York State or its localities.

Collateral is required for demand deposits, time deposits and certificates of deposit at 100 percent of all deposits not covered by Federal deposit insurance. The District has entered into custodial agreements with the various banks which hold their deposits. These agreements authorize the obligations that may be pledged as collateral. Obligations that may be pledged as collateral are outlined in Chapter 623 of the laws of the State of New York. Cash and cash equivalents reported by the District at June 30, 2018 are as follows:

	G	overnmental	Fiduciary	
		Funds	Funds	Total
Petty cash (uncollateralized)	\$	100	\$ -	\$ 100
Deposits		31,491,057	611,248	 32,102,305
Total	\$	31,491,157	\$ 611,248	\$ 32,102,405

Deposits—All deposits are carried at fair value, and are classified by custodial credit risk at June 30, 2018 as follows:

	1	Bank Balance	 Carrying Amount
FDIC insured	\$	777,299	\$ 785,957
Uninsured:			
Collateral held by pledging bank's			
agent in the District's name	3	33,239,126	 31,316,348
Total	\$ 3	34,016,425	\$ 32,102,305

Custodial Credit Risk—Deposits—Custodial credit risk is the risk that in the event of a bank failure, the District's deposits may not be returned to it. As noted above, by State statute all deposits in excess of FDIC insurance coverage must be collateralized. At June 30, 2018, the District's deposits were either FDIC insured or collateralized with securities held by the pledging bank's agent in the District's name.

Restricted Cash and Cash Equivalents—The District reports unspent proceeds of debt, amounts to support restricted fund balances, unearned revenues, and amounts held on behalf of others as restricted cash and cash equivalents. At June 30, 2018, the District reported \$19,710,840 of restricted cash within its governmental funds and \$611,248 within its fiduciary funds.

Investments—The District had no investments at June 30, 2018.

Interest Rate Risk—In accordance with its investment policy, the District manages exposures by limiting investments to low risk type investments governed by New York State statutes.

3. RECEIVABLES

Major revenues accrued by the District at June 30, 2018 consisted of the following:

Receivables—Primarily represents out-of-District tuition receivable, commissions, other reimbursements and amounts due from BOCES. The District reported \$446,029 and \$386 of those receivables in the General Fund and School Lunch Fund, respectively, at June 30, 2018. In addition to this, the District also recorded amounts for taxes receivable; representing amounts due from District taxpayers that remain unpaid. The District reported \$643,124 of taxes receivable in the General Fund at June 30, 2018.

Intergovernmental Receivables—Represent amounts due from other units of government, such as Federal, New York State and other local governments. Intergovernmental receivables at June 30, 2018 are as follows:

General Fund:		
New York State - Medicaid	\$ 31,110	
New York State - BOCES Aid	1,013,411	
New York State - Excess Cost Aid	1,100,876	\$ 2,145,397
Special Aid Fund:		
Federal - Title I	610,513	
Federal - IDEA Part B, Section 619	39,103	
Federal - IDEA Part B, Section 611	762,347	
Federal - Title IIA	114,371	
Federal - Title IIIA	3,906	
New York State	573,614	2,103,854
School Lunch Fund:		
New York State - Breakfast and Lunch Program		37,074
Total governmental funds		\$ 4,286,325

4. CAPITAL ASSETS

Capital asset activity for governmental activities for the year ended June 30, 2018 was as follows:

	Balance	-		Balance
	7/1/2017	Increases	Decreases	6/30/2018
Capital assets, not being depreciated:				
Land	\$ 246,107	\$ -	\$ -	\$ 246,107
Construction in progress	4,368,301	23,801,562		28,169,863
Total capital assets, not being depreciated	4,614,408	23,801,562		28,415,970
Capital assets, being depreciated:				
Buildings	103,769,825	-	-	103,769,825
Land improvements	3,862,768	_	-	3,862,768
Furniture and equipment	3,242,077	21,943	25,836	3,238,184
Vehicles	1,251,283			1,251,283
Total capital assets, being depreciated	112,125,953	21,943	25,836	112,122,060
Less accumulated depreciation for:				
Buildings	48,159,587	2,694,815	-	50,854,402
Land improvements	3,500,949	51,105	-	3,552,054
Furniture and equipment	2,393,793	183,898	-	2,577,691
Vehicles	1,133,696	51,804		1,185,500
Total accumulated depreciation	55,188,025	2,981,622		58,169,647
Total capital assets, being depreciated, net	56,937,928	(2,959,679)	(25,836)	53,952,413
Governmental activities capital assets, net	\$ 61,552,336	\$ 20,841,883	\$ (25,836)	\$ 82,368,383

Depreciation expense was charged to the functions and programs of governmental activities as follows:

Governmental activities:	
General support	\$ 333,175
Instruction	2,547,788
Pupil transportation	86,489
School lunch	14,170
Total	\$ 2,981,622

5. ACCRUED LIABILITIES

Accrued liabilities reported by governmental funds at June 30, 2018, were as follows:

					Total
	General	Sp	ecial Aid	Go	overnmental
	 Fund		Fund		Funds
Salary and employee benefits	\$ 219,901	\$	2,596	\$	222,497
Workers' compensation	651,000		-		651,000
Out-of-district tuition	21,047		-		21,047
Retirement incentive	 248,000				248,000
Total accrued liabilities	\$ 1,139,948	\$	2,596	\$	1,142,544

6. PENSION OBLIGATIONS

The District participates in the New York State Teachers' Retirement System ("TRS") and the New York State and Local Employees' Retirement System ("ERS") (the "Systems"). These cost-sharing multiple-employer public employee retirement systems compute contribution requirements based on the New York State Retirement and Social Security Law ("NYSRSSL").

Plan Descriptions and Benefits Provided

Teachers' Retirement System—This is a cost-sharing multiple-employer retirement system. TRS provides retirement benefits as well as, death and disability benefits to plan members and beneficiaries as authorized by the Education Law and the Retirement and Social Security Law of the State of New York. TRS is governed by a 10 member Board of Trustees. TRS benefits are established under New York State Law. Membership is mandatory and automatic for all full-time teachers, teaching assistants, guidance counselors and administrators employed in New York Public Schools and BOCES who elected to participate in TRS. Once a public employer elects to participate in TRS, the election is irrevocable. The New York State Constitution provides that pension membership is a contractual relationship and plan benefits cannot be diminished or impaired. Benefits can be changed for future members only by enactment of a State statute. Additional information regarding TRS, may be obtained by writing to the New York State Teachers' Retirement System, 10 Corporate Woods Drive, Albany, NY 12211-2395 or by referring to the NYSTRS Comprehensive Annual Financial report which can be found on TRS's website at www.nystrs.org.

Employees' Retirement System—This is a cost-sharing multiple-employer retirement system. ERS provides retirement benefits as well as death and disability benefits. The net position of ERS is held in the New York State Common Retirement Fund (the "Fund"), which was established to hold all net assets and record changes in plan net position allocated to ERS. The Comptroller of the State of New York serves as the trustee of the Fund and is the administrative head of ERS. ERS benefits are established under the provisions of the New York State Retirement and Social Security Law ("RSSL"). Once a public employer elects to participate in ERS, the election is irrevocable. The New York State Constitution provides that pension membership is a contractual relationship and plan benefits cannot be diminished or impaired. Benefits can be changed for future members only by enactment of a State statute. The District also participates in the Public Employees' Group Life Insurance Plan ("GLIP"), which provides death benefits in the form of life insurance. ERS is included in the State's financial report as a pension trust fund. That report, including information with regard to benefits provided, may be found at www.osc.state.ny.us/retire/publications/index.php or obtained by writing to the New York State and Local Retirement System, 110 State Street, Albany, NY 12244.

The Systems are noncontributory except for employees who joined after July 27, 1976, who contribute three percent (3%) of their salary for the first ten years of membership, and employees who joined on or after January 1, 2010 who generally contribute 3.0 to 3.5 percent of their salary for their entire length of service. In addition, employee contribution rates under ERS tier VI vary based on a sliding salary scale. For TRS, contribution rates are established annually by the New York State Teachers' Retirement Board pursuant to Article 11 of the Education law. For ERS, the Comptroller annually certifies the actuarially determined rates expressly used in computing the employers' contributions based on salaries paid during the Systems' fiscal year ending March 31.

Pension Liabilities/(Assets), Pension Expense, and Deferred Outflows of Resources and Deferred Inflows of Resources Related to Pensions—The net pension liability/(asset) was measured as of June 30, 2017 for TRS and March 31, 2018 for ERS. The total pension liability/(asset) used to calculate the net pension liability/(asset) was determined by actuarial valuations as of June 30, 2016 and April 1, 2017, respectively, with update procedures used to roll forward the total pension liability/(asset) to the measurement dates. The District's proportion of the net pension liability/(asset) was based on a projection of the District's long-term share of contributions to the Systems relative to the projected contributions of all participating members, actuarially determined. This information was provided by the TRS and ERS Systems in reports provided to the District.

	TRS	ERS
Measurement date	June 30, 2017	March 31, 2018
Net pension liability/(asset)	\$ (1,233,300)	\$ 591,444
District's portion of the Plan's total		
Net pension liability/(asset)	(0.162255%)	0.0183255%

For the year ended June 30, 2018, the District recognized pension expenses of \$3,160,310 and \$826,962 for TRS and ERS, respectively. At June 30, 2018 the District reported deferred outflows of resources and deferred inflows of resources related to pensions from the sources below:

	D	eferred Outflo	ws o	f Resources	D	eferred Inflov	vs of	Resources
		TRS		ERS		TRS		ERS
Differences between expected and								
actual experiences	\$	1,014,703	\$	210,949	\$	480,849	\$	174,320
Changes in assumptions		12,549,064		392,176		-		-
Net difference between projected and								
actual earnings on pension plan investments		-		859,026		2,904,777		1,695,630
Changes in proportion and differences								
between the District's contributions and								
proportionate share of contributions		581,620		302,601		219,693		16,025
District contributions subsequent								
to the measurement date		2,548,661		247,897				
Total	\$	16,694,048	\$	2,012,649	\$	3,605,319	\$	1,885,975

District contributions subsequent to the measurement date will be recognized as a reduction of the net pension liability in the year ending June 30, 2019. Other amounts reported as deferred outflows of resources and deferred inflows of resources related to pensions will be recognized in pension expense as seen on the following page.

Year Ending June 30,	TRS	ERS
2019	\$ 345,048	\$ 238,547
2020	3,379,746	175,283
2021	2,435,563	(375,686)
2022	649,468	(159,367)
2023	2,428,650	-
Thereafter	1,301,593	-

Actuarial Assumptions—The total pension liability/(asset) as of the measurement date was determined by using an actuarial valuation as noted in the table below, with update procedures used to roll forward the total pension liability/(asset) to the measurement date. The actuarial valuations used the following actuarial assumptions:

	TRS	ERS
Measurement date	June 30, 2017	March 31, 2018
Actuarial valuation date	June 30, 2016	April 1, 2017
Interest rate	7.25%	7.00%
Salary scale	1.90%-4.72%	3.80%
Decrement tables	July 1, 2009 -	April 1, 2010 -
	June 30, 2014	March 31, 2015
Inflation rates	2.5%	2.5%

For TRS, annuitant mortality rates are based on July 1, 2009 – June 30, 2014 System experience with adjustments for mortality improvements based on Society of Actuaries Scale MP2014, applied on a generational basis. For ERS, annuitant mortality rates are based on April 1, 2010 – March 31, 2015 System's experience with adjustments for mortality improvements based on Society of Actuaries' Scale MP-2014.

For TRS, the actuarial assumptions used in the June 30, 2016 valuation are based on the results of an actuarial experience study for the period July 1, 2009 – June 30, 2014. For ERS, the actuarial assumptions used in the April 1, 2017 valuation are based on the results of an actuarial experience study for the period April 1, 2010 – March 31, 2015.

The long-term rate of return on pension plan investments was determined using a building block method in which best estimate ranges of expected future real rates of return (expected returns net of investment expense and inflation) are developed for each major asset class. These ranges are combined to produce the long-term expected rate of return by weighting the expected future real rates of return by each the target asset allocation percentage and by adding expected inflation. Best estimates of the arithmetic real rates of return for each major asset class included in the target asset allocation are summarized on the following page.

_	TRS	ERS	TRS	ERS
	Target Alloc	eation	•	n Expected e of Return
Measurement date			June 30, 2017	March 31, 2018
Asset class:				
Domestic equities	35.0 %	36.0 %	5.9 %	4.6 %
International equities	18.0	14.0	7.4	6.4
Private equity	8.0	10.0	9.0	7.5
Real estate	11.0	10.0	4.3	5.6
Absolute return strategies	0.0	2.0	0.0	3.8
Domestic fixed income securities	16.0	0.0	1.6	0.0
Global fixed income securities	2.0	0.0	1.3	0.0
High-yield fixed income securities	1.0	0.0	3.9	0.0
Opportunistic portfolio	0.0	3.0	0.0	5.7
Real assets	0.0	3.0	0.0	5.3
Bonds and mortgages	8.0	17.0	2.8	1.3
Short-term	1.0	1.0	0.6	0.0
Inflation-indexed bonds	0.0	4.0	0.0	1.3
Total	100 %	100 %		

Discount Rate—The discount rate used to calculate the total pension liability was 7.25% for TRS and 7.0% for ERS. The projection of cash flows used to determine the discount rate assumes that contributions from plan members will be made at the current contribution rates and that contributions from employers will be made at statutorily required rates, actuarially. Based upon the assumptions, the Systems' fiduciary net position was projected to be available to make all projected future benefit payments of current plan members. Therefore the long term expected rate of return on pension plan investments was applied to all periods of projected benefit payments to determine the total pension liability/(asset).

Sensitivity of the Proportionate Share of the Net Pension Liability/(Asset) to the Discount Rate Assumption—The chart below presents the District's proportionate share of the net pension liability/(asset) calculated using the discount rate of 7.25% for TRS and 7.0% for ERS, as well as what the District's proportionate share of the net pension liability/(asset) would be if it were calculated using a discount rate that is one percentage-point lower (6.25% for TRS and 6.0% for ERS) or one percentage-point higher (8.25% for TRS and 8.0% for ERS) than the current assumption.

	1%	Current	1%
	Decrease	Assumption	Increase
TRS	(6.25%)	(7.25%)	(8.25%)
Employer's proportionate share			
of the net pension liability/(asset)	\$ 21,246,099	\$ (1,233,300)	\$ (20,058,681)
	1%	Current	1%
	1% Decrease	Current Assumption	1% Increase
ERS	-,,	0 0011 0111	

Pension Plan Fiduciary Net Position—The components of the current-year net pension liability of the employers as of the respective valuation dates, were as follows:

	(Dollar in Thousands)							
	TRS	ERS						
Valuation date	June 30, 2016	April 1, 2017						
Employers' total pension liability	\$ 114,708,261	\$ 183,400,590						
Plan fiduciary net position	115,468,360	180,173,145						
Employers' net pension liability	\$ (760,099)	\$ 3,227,445						
System fiduciary net position as a								
percentage of total pension liability	100.7%	98.2%						

Payables to the Pension Plan—For TRS, employer and employee contributions for the fiscal year ended June 30, 2018 are paid to the System in September, October and November 2018 through a state aid intercept. Accrued retirement contributions as of June 30, 2018 represent employee and employer contributions for the fiscal year ended June 30, 2018 based on paid TRS wages multiplied by the employer's contribution rate, by tier and employee contributions for the fiscal year as reported to the TRS. Accrued retirement contributions as of June 30, 2018 amounted to \$2,642,393.

For ERS, employer contributions are paid annually based on the System's fiscal year which ends on March 31st. Accrued retirement contributions as of June 30, 2018 represent the projected employer contribution for the period of April 1, 2018 through June 30, 2018 based on paid ERS wages multiplied by the employer's contribution rate, by tier. Accrued retirement contributions as of June 30, 2018 amounted to \$247,897.

7. OTHER POSTEMPLOYMENT BENEFITS ("OPEB") OBLIGATION

Plan Description—In addition to pension benefits, the District pays for a portion of eligible retirees' health insurance, depending on the type of health plan provided in accordance with the provisions of various employment contracts. The benefit level, employee contributions and employer contributions are governed by the District's contractual agreements.

Employees Covered by Benefit Terms—At June 30, 2018, the following employees were covered by the benefit terms:

Inactive employees or beneficiaries currently receiving benefit payments	231
Active employees	367
Total	598

Under GASB Statement No. 75, the total OPEB liability represents the sum of expected future benefit payments which may be attributed to past service (or "earned"), discounted to the end of the fiscal year using the current discount rate. The total OPEB liability is analogous to the Unfunded Actuarial Accrued Liability ("AAL") under GASB Statement No. 45.

Total OPEB Liability

The District's total OPEB liability of \$16,160,526 was measured as of June 30, 2018, and was determined by an interim actuarial valuation as of that date.

Actuarial Methods and Assumptions—Calculations are based on the types of benefits provided under the terms of the substantive plan (the plan as understood by the employer and the plan members) at the time of the valuation and on the pattern of cost sharing between the employee and plan members. Calculations reflect a long-term perspective, so methods and assumptions used include techniques that are designed to reduce short-term volatility.

In the June 30, 2018 interim actuarial valuation, the entry age normal method, over a level percent of pay was used. The single discount rate changed from 3.35% to 3.80% effective July 1, 2017, and 3.61% effective June 30, 2018. The salary scale remained at 3.31%. The 2015 New York State Teachers' Retirement System rates were used for mortality rates and retirement rates. In order to estimate the change in the cost of healthcare, the actuaries initial healthcare cost trend rate used is 6.2%, while the ultimate healthcare cost trend rate is 4.17%. Mortality rates were updated to rates based on the 2015 NYSTRS mortality rates.

The actuarial assumptions used in the June 20, 2018 valuation were based on the results of an actuarial experience study for the period July 1, 2017 thru June 30, 2018.

Changes in the Total OPEB Liability—The following table presents the changes to the total OPEB liability during the fiscal year, by source:

]	Total OPEB Liability
Balances at June 30, 2017	\$	16,119,422
Changes for the year:		
Service cost		228,953
Interest		584,217
Changes of assumptions		206,793
Differences between expected and actual experience		(4,621)
Benefit payments		(974,238)
Net changes		41,104
Balances at June 30, 2018	\$	16,160,526

Sensitivity of the Total OPEB Liability to the Change in the Discount Rate and Healthcare Cost Trend Rate—The discount rate assumption can have an impact on the net OPEB liability. The following table presents the effect of a 1% change in the discount rate assumption would have on the net OPEB liability:

	1%	Current	1%
	Decrease	Discount Rate	Increase
	(2.61%)	(3.61%)	(4.61%)
Net OPEB liability	\$ 17,704,862	\$ 16,160,526	\$ 14,829,423

Additionally, healthcare costs can be subject to considerable volatility over time. The following table presents the effect on the net OPEB liability of a 1% change in the initial (6.2%) and ultimate (4.17%) healthcare cost trend rates.

				Healthcare				
		1%		Cost Trend		1%		
		Decrease		Rates	Increase			
	(5.	2% / 3.17%)	(6	.2% / 4.17%)	(7.	2% / 5.17%)		
Net OPEB liability	\$	14,366,327	\$	16,160,526	\$	18,343,218		

Funding Policy—Authorization for the District to pay a portion of retiree health insurance premiums was enacted through various union contracts, which were ratified by the District's Board of Education. The District recognizes the cost of providing these benefits by expensing the annual insurance premiums when invoiced by the health insurance provider. District governmental funds contributed \$974,238 for the fiscal year ended June 30, 2018. The District's contributions to the OPEB plan are based on negotiated contracts with six bargaining units, as discussed in Note 14. Any amendments to the employer's contributions are subject to the collective bargaining agreements.

OPEB Expense and Deferred Outflows of Resources and Deferred Inflows of Resources Related to OPEB—The District reports deferred outflows of resources and deferred inflows of resources due to differences during the measurement period between certain of the employer's contributions and its proportionate share of the total of certain contributions from employers included in the collective net OPEB liability are required to be determined. The following table presents the District's deferred outflows and inflows of resources at June 30, 2018.

	Deferred	Deferred
	Outflows	Inflows
	of Resources	of Resources
Differences between expected and actual experience	\$ 1,837,844	\$ 3,436
Changes of assumptions	153,769	429,748
Total	\$ 1,991,613	\$ 433,184

The amounts reported as deferred outflows of resources and deferred inflows of resources related to OPEB will be recognized in OPEB expense as follows:

Year Endir	ng June 30,
2019	\$ 252,995
2020	252,995
2021	247,811
2022	201,156
2023	201,156
Thereafter	402,316

8. RISK MANAGEMENT

The District is exposed to various risks of losses related to torts; theft of, damage to, and destruction of assets, vehicle liability, injuries to employees, health insurance, unemployment insurance, and natural disasters. These risks are covered by commercial insurance purchased from independent third parties. The District purchases insurance for: general liability, property, crime, earthquake and flood. The general liability insurance is limited to \$1 million per occurrence and a \$3 million aggregate. The District also carries an umbrella policy with a \$15,000,000 coverage limit per occurrence. There have not been any significant changes in any type of insurance coverage from the prior year, nor have there been any settlements which have exceeded insurance coverage in the past three fiscal years. At June 30, 2018, \$1,113,484 of the General Fund's fund balance was restricted for workers' compensation for purposes of funding the District's future claim liabilities. At June 30, 2018, management believes that there are no material outstanding liabilities for workers' compensation.

Medical Self-Insurance—During the year ended June 30, 2018, the District participated in a Administrative Services Agreement with Independent Health. As part of the agreement, Independent Health prepares forms, provides access to Independent Health's Networks Providers and processes claims for a fee per covered person per month. The responsibility of insuring claims however, lies with the District.

In order to insure against larger than expected health care losses associated with the self-insurance plan, the District has entered into a Stop Loss Agreement negotiated through Independent Health. This agreement includes a "specific deductible" for each covered person of \$150,000 per year. This will cover the individual up to an unlimited lifetime maximum specific benefit. Above this dollar amount the District will not be liable for the claim. In return, the District pays premiums to Independent Health for the stop loss insurance. The plans coverage extends to both medical and prescription claims.

9. SHORT-TERM DEBT

Liabilities for bond anticipation notes ("BANs") are generally accounted for in the Capital Projects Fund. Principal payments on BANs must be made annually. State law requires that BANs issued for capital purposes be converted to long-term obligations within five years after the original issue date. A summary of the District's short-term debt for the fiscal year ended June 30, 2018 follows:

	Interest	Maturity	Ba	alance				Balance
Description	Rate	Date	7/1	/2017	Issued	Rec	leemed	6/30/2018
Capital Projects Fund:								
Various capital projects	2.20%	8/24/2018	\$		\$ 18,787,374	\$		\$18,787,374
Total			\$	-	\$ 18,787,374	\$	-	\$ 18,787,374

10. LONG-TERM LIABILITIES

In the government-wide financial statements long-term debt and other long-term obligations are reported as noncurrent liabilities in the statement of net position.

In the fund financial statements, governmental funds recognize bond premiums and discounts during the current period. The face amount of debt issued is reported as other financing sources. Premiums received on debt issuances are reported as other financing sources, while discounts on debt issuances are reported as other financing uses. Further, the unmatured principal of general long-term debt does not require current appropriation and expenditure of governmental fund financial resources.

The District's outstanding long-term liabilities include serial bonds, capital leases, compensated absences, net pension liability and other postemployment benefits ("OPEB") obligation. The serial bonds of the District are secured by its general credit and revenue raising powers, as per State statute.

A summary of changes in the District's long-term liabilities at June 30, 2018 follows:

	Balance					Balance	Г	ue Within
	7/1/2017	Additions	F	Reductions	6/30/2018			One Year
Serial bonds	\$ 43,018,626	\$ -	\$	2,585,000	\$	40,433,626	\$	3,878,626
Premiums on serial bonds	 3,351,559	 		419,310		2,932,249		419,310
Bonds payable	46,370,185	-		3,004,310		43,365,875		4,297,936
Capital leases	530,155	-		205,293		324,862		214,254
Compensated absences*	3,822,412	-		869,272		2,953,140		767,104
Net pension liability*	3,366,699	-		2,775,255		591,444		-
OPEB obligation	16,119,422	 1,019,963		978,859		16,160,526		
Total	\$ 70,208,873	\$ 1,019,963	\$	7,832,989	\$	63,395,847	\$	5,279,294

(*Reductions to compensated absences and net pension liability are shown net of additions,)

Serial Bonds—The District issues general obligation bonds to provide funds for the acquisition, construction and renovation of major capital facilities. Serial bonds have been issued for governmental activities. General obligation bonds are direct obligations and pledge the full faith and credit of the government. These bonds generally are issued as serial bonds with equal amounts of principal maturing each year with maturities that range from 10 to 15 years.

A summary of additions and payments for the year ended June 30, 2018 is presented below:

		Interest	Year of	Balance					Balance
Description	Original Issue	Rate (%)	Issue/Maturity	 7/1/2017		dditions]	Payments	 6/30/2018
2015 serial bonds	\$ 9,160,000	4.00%	2015 - 2025	\$ 7,500,000	\$	-	\$	880,000	\$ 6,620,000
2016 serial bonds	19,065,000	2.00-5.00%	2016 - 2026	17,830,000		-		1,705,000	16,125,000
2017 QZAB bonds	17,688,626	n/a	2017 - 2032	 17,688,626					 17,688,626
				\$ 43,018,626	\$	-	\$	2,585,000	\$ 40,433,626

Amortization of Bond Premium—On September 17, 2014, the District issued serial bonds totaling \$9,160,000 and received a bond premium of \$1,077,532. The premium is being amortized on a straight-line basis over the life of the bonds, which mature on September 15, 2024. On September 16, 2015, the District issued serial bonds totaling \$19,065,000 and received a bond premium of \$3,115,573. The premiums are being amortized on a straight-line basis over the life of the bonds, which mature on September 1, 2025. The total unamortized premiums as of June 30, 2018 totaled \$2,932,249.

Capital Leases—The District has entered into lease agreements as lessee for the financing of energy performance improvements and co-generation. These lease agreements qualify as capital leases for accounting purposes and, therefore, has been recorded at the present value of the future minimum lease payments as of the inception date.

The future minimum lease obligations and the net present value of these minimum lease payments as of June 30, 2018, are as follows:

	Go	Governmental					
Year Ending June 30,	Α	Activities					
2019	\$	224,786					
2020		112,393					
Total minimum lease payment		337,179					
Less: amounts representing imputed interest costs		12,317					
Present value of minimum lease payments	\$	324,862					

Compensated Absences—As described in Note 1, the District records the value of compensated absences. The annual budgets of the operating funds provide funding for these benefits as they become payable. The value recorded in the government-wide financial statements at June 30, 2018, for governmental activities is \$2,953,140. Management estimates that \$767,104 is due within one year.

Net Pension Liability—The District reported a liability, \$591,444, for its proportionate share of the net pension liability for Employees' Retirement System. Refer to Note 6 for additional information related to the District's net pension liability.

OPEB Obligation—As explained in Note 7, the District provides health insurance coverage for certain retirees. The District's annual postemployment benefit ("OPEB") cost is measured as the portion of the present value of projected benefit payments to be provided to current active and inactive employees that is attributed to those employees' past periods of service (total OPEB liability), less the amount of the OPEB plan's fiduciary net position. The estimated long-term OPEB obligation is estimated to be \$16,160,526 at June 30, 2018.

The following is a maturity schedule of the District's indebtedness:

									Net			
Year Ending	Serial	Pı	remiums on		Capital	C	ompensated		Pension	(OPEB	
June 30,	 Bonds	S	erial Bonds		Leases	Absences			Liability	Obligation		 Total
2019	\$ 3,878,626	\$	419,310	\$ 5	214,254	\$	767,104	\$	-	\$	-	\$ 5,279,294
2020	3,980,000		419,310		110,608		-		-		-	4,509,918
2021	4,135,000		419,310		-		-		-		-	4,554,310
2022	4,275,000		419,310		-		-		-		-	4,694,310
2023	4,415,000		419,310		-		-		-		-	4,834,310
2024-2028	14,440,000		835,699		-		-		-		-	15,275,699
2029-thereafter	 5,310,000						2,186,036	_	591,444	16	,160,526	 24,248,006
Total	\$ 40,433,626	\$	2,932,249	\$ 5	324,862	\$	2,953,140	\$	591,444	\$ 16	,160,526	\$ 63,395,847

Interest requirements on serial bonds payable are as follows:

Year Ending		
June 30,]	nterest
2019	\$	990,700
2020		876,225
2021		751,600
2022		615,875
2023		469,400
2024-2028		492,400
Total	\$ 4	,196,200

11. NET POSITION AND FUND BALANCE

The government-wide financial statements utilize a net position presentation. Net position is categorized as net investment in capital assets, restricted and unrestricted.

- Net Investment in Capital Assets—This category groups all capital assets, including infrastructure, into one component of net position. Accumulated depreciation and the outstanding balances of debt that are attributable to the acquisition, construction or improvement of these assets reduce the balance in this category.
- **Restricted Net Position**—This category represents external restrictions imposed by creditors, grantors, contributors, or laws and regulations of other governments and restrictions imposed by law through constitutional provisions or enabling legislation.
- *Unrestricted Net Position*—This category represents net position of the District not restricted for any project or other purpose.

In the fund financial statements, nonspendable amounts represent net current financial resources that cannot be spent because they are either not in spendable form or legally or contractually required to be maintained intact. Nonspendable fund balance maintained by the District at June 30, 2018 includes:

- Cash Value of Life Insurance—Represents cash value of life insurance. This balance is nonspendable as the cash does not represent an available resource. The balance at June 30, 2018 was \$99,012.
- *Inventories*—Representing the portion of fund balance, \$9,664, composed of inventory. This balance is nonspendable as the inventory does not represent an available resource.

In the fund financial statements, restricted fund balances are amounts constrained to specific purposes (such as grants, bondholders, and higher levels of government) through constitutional provisions or by enabling legislation. Restricted fund balance maintained by the District at June 30, 2018 includes:

General
 Fund
\$ 3,338,478
1,113,484
156,700
422,005
1,166,221
 104,545
\$ 6,301,433
\$

- **Debt Service**—According to General Municipal Law Section 6-l, the mandatory reserve for debt service must be established for the purpose of retiring the outstanding obligations upon the sale of District property or capital improvement that was financed by obligations that remain outstanding at the time of sale. The funding of the reserve is from the proceeds of the sale of District property and unspent debt proceeds and premiums.
- Workers' Compensation—According to General Municipal Law Section 6-j, this restriction must be used to pay for compensation benefits and other expenses authorized by Article 2 of the Workers' Compensation Law, and for payment of expenses of administering this self-insurance program. The reserve may be established by Board action, and is funded by budgetary appropriations and such other funds as may be legally appropriated. Within sixty days after the end of the fiscal year, excess amounts may either be transferred to another reserve or the excess applied to the appropriations of the next succeeding fiscal year's budget.
- Unemployment Insurance—According to General Municipal Law Section 6-m, this restriction must be used to pay the cost of reimbursement to the State Unemployment Insurance Fund for payments made to claimants where the employer has elected to use the benefit reimbursement method. The restriction may be established by Board action and is funded by budgetary appropriations and such other funds as may be legally appropriated. Within sixty days after the end of any fiscal year, excess amounts may either be transferred to another reserve or the excess applied to the appropriations of the next succeeding fiscal year's budget. If the District elects to convert to tax (contribution) basis, excess resources in the fund over the sum sufficient to pay pending claims may be transferred to any other reserve fund.
- Retirement Contribution—According to General Municipal Law Section 6-r, this restriction must be used to pay "retirement contributions," which are defined as all or any portion of the amount payable to the ERS, pursuant to Sections 17 or 317 of the NYSSRL. The restriction may be established by Board resolution; there are no referendum requirements to create the funds or expend money from the funds. The Board may authorize the transfer of the moneys to a reserve fund established pursuant to Sections 6c-g of the GML or Section 3651 of Education Law.

- Liability and Casualty—According to Education Law Sections 1709[8-c] and 1950[4][cc], this restriction must be used to establish and maintain a program of reserves to cover property loss or liability claims. The creation of a property loss reserve requires resolution of the governing board; there are no referendum requirements to create the funds or expend money from the funds.
- Employee Benefit Accrued Liabilities—According to General Municipal Law Section 6-p, this restriction must be used for the payment of accrued employee benefit due an employee upon termination of the employee's service. This reserve may be established by a majority vote of the Board, and is funded by budgetary appropriations and such other reserves and funds that may be legally appropriated.

In the fund financial statements, commitments are amounts that are subject to a purpose constraint imposed by a formal action of the District's highest level of decision-making authority. As of June 30, 2018, the District has no committed fund balance.

In the fund financial statements, assignments are not legally required segregations but are segregated for a specific purpose by the District at June 30, 2018 and include:

	General			School	
	Fund			ınch Fund	 Total
Subsequent year's expenditures	\$	5,050,000	\$	-	\$ 5,050,000
Encumbrances		415,937		92,037	507,974
Specific use				345,851	345,851
Total	\$	5,465,937	\$	437,888	\$ 5,903,825

- Assigned to Subsequent Year's Expenditures—Represents available fund balance being appropriated to meet expenditure requirements in the 2018-2019 fiscal year.
- Assigned to Encumbrances—Represents amounts related to unperformed (executory) contracts for goods and services.
- Assigned to Specific Use—Represents fund balance within the special revenue fund that is assigned for a specific purpose. The assignments' purpose relates to each fund's operations and represent remaining amounts within funds that are not committed or restricted.

If the District must use funds for emergency expenditures the Board of Education shall authorize the Assistant Superintendent of Administrative Services to expend funds first from fund classified under GASB as nonspendable (if funds become available) then restricted funds. The use of committed and assigned funds as classified by GASB will occur after the exhaustion of available restricted funds. Finally, if no other fund balances are available, the District will use unassigned fund balance.

12. INTERFUND BALANCES AND ACTIVITY

Interfund receivables and payables are short-term in nature and exist because of temporary advances or payments made on behalf of other funds. The composition of interfund balances as of June 30, 2018 is as follows:

	Interfund					
	Receivables	Payables				
Governmental funds:						
General Fund	\$ 2,211,665	\$ -				
Special Aid Fund	-	2,288,659				
School Lunch Fund	78,162	-				
Capital Projects Fund		320				
Total governmental funds	2,289,827	2,288,979				
Fiduciary Funds:						
Agency Fund		848				
Total	\$ 2,289,827	\$ 2,289,827				

The outstanding balances between funds result from payments made on behalf of other funds or temporary advances. All of these balances are expected to be collected/paid within the subsequent year.

The District made the following transfers during the year ended June 30, 2018:

Turnefour	General		Special		School	Т-4-1
Transfers out:	 Fund	Aid Fund		Lu	nch Fund	 Total
General Fund	\$ -	\$	3,141	\$	147,614	\$ 150,755
Special Aid Fund	46,685		-		-	46,685
School Lunch Fund	13,135		-		-	13,135
Capital Projects Fund	 214,928					214,928
Total	\$ 274,748	\$	3,141	\$	147,614	\$ 425,503

Transfers are used primarily to finance certain special aid and school lunch programs and to close out capital projects with accumulated interest.

13. AGENCY FUNDS

The Agency Fund exists for temporary deposit funds. The following is a summary of changes in assets and liabilities for the fiscal year ended June 30, 2017:

	Balance 7/1/2017		Increases	Decreases	Balance /30/2018
ASSETS					
Restricted cash and cash equivalents	\$	495,568	\$ 36,682,577	\$ 36,634,172	\$ 543,973
Due from other funds		7,098	 35,963,204	 35,970,302	_
Total assets	\$	502,666	\$ 72,645,781	\$ 72,604,474	\$ 543,973
LIABILITIES					
Other agency liabilities	\$	422,561	\$ 1,816,757	\$ 1,779,404	\$ 459,914
Due to other funds		-	2,742	1,894	848
Extraclassroom activity funds		80,105	 261,963	 258,857	 83,211
Total liabilities	\$	502,666	\$ 2,081,462	\$ 2,040,155	\$ 543,973

14. LABOR CONTRACTS

District employees are represented by six bargaining units, with the balance of employees governed by Board of Education rules and regulations. The North Tonawanda Substitutes Teachers Association and the CSEA Custodial and Maintenance Unit #7686 – Local 872 are negotiated through June 30, 2018; the CSEA School Bus Drivers, Substitute School Bus Drivers, and School Bus Attendants – Local 872 and the North Tonawanda United Teachers are negotiated through June 30, 2019; and the North Tonawanda School Administrators Association is negotiated through June 30, 2020. The CSEA Clerical, Nursing and Teacher Aide Unit #7686 – Local 872 is negotiated through June 30, 2022.

15. COMMITMENTS

Encumbrances—Encumbrances are commitments related to unperformed (executory) contracts for goods or services (i.e., purchase orders, contracts, and commitments). Encumbrance accounting is utilized to the extent necessary to assure effective budgetary control and accountability and to facilitate effective cash planning and control. While all appropriations and encumbrances lapse at year end, valid outstanding encumbrances (those for which performance under the executory contract is expended in the next year) are re-appropriated and become part of the subsequent year's budget pursuant to state regulations. The District considers encumbrances significant if they are in excess of \$10,000. As of June 30, 2018, the significant encumbrances of the District's General Fund are shown below:

	P	Amount				
Purpose	En	cumbered				
NYS unemployment insurance Professional services	\$	63,822 230,988				

16. TAX ABATEMENTS

The District is subject to tax abatements granted by the City of North Tonawanda ("CNT") and the Niagara County Industrial Development Agency ("NCIDA"). These programs have the stated purpose of increasing business activity and employment in the region. Economic development agreements are entered into by the CNT and NCIDA and include the abatement of state, county, local and school district taxes, in addition to other assistance. In the case of the District, the abatements have resulted in reductions of property taxes, which the District administers as a temporary reduction in the assessed value of the property involved. The abatement agreements stipulate a percentage reduction of property taxes, which can be as much as 100 percent. Under the agreements entered into by the CNT and the NCIDA, the District collected \$213,702 during the 2017-2018 fiscal year in payments in lieu of taxes ("PILOT"), these collections were made in lieu of \$290,717 in property taxes.

17. CONTINGENCIES

Litigation—Various legal actions are pending against the District. The outcome of these matters is not presently determinable, but in the opinion of management, the ultimate liability will not have a material adverse effect on the financial condition or results of operation of the District.

Grants—In the normal course of operations, the District receives grant funds from various Federal and State agencies. These grant programs are subject to audit by agents of the granting authority, the purpose of which is to ensure compliance with conditions precedent to the granting of funds. Any disallowed expenditures resulting from such audits could become a liability of the governmental funds. While the amount of expenditures, if any, which may be disallowed cannot be determined at this time, management expects any amounts to be immaterial.

Other—The District is involved in litigation in the ordinary course of its operations. The District believes that its ultimate liability, if any, in connection with these matters will not have a material effect on the District's financial condition or results of operations.

18. SUBSEQUENT EVENTS

Management has evaluated subsequent events through October 3, 2018, which is the date the financial statements are available for issuance, and have determined there are no subsequent events that require disclosure under generally accepted accounting principles.

* * * * *



REQUIRED SUPPLEMENTARY INFORMATION



NORTH TONAWANDA CITY SCHOOL DISTRICT, NEW YORK

Schedule of the District's Proportionate Share of the Net Pension Liability (Asset)—Teachers' Retirement System Last Five Fiscal Years*

	Year Ended June 30,								
	2018	2017	2016	2015	2014				
Measurement date	June 30, 2017	June 30, 2016	June 30, 2015	June 30, 2014	June 30, 2013				
District's proportion of the net pension liability (asset)	0.162255%	0.171633%	0.167170%	0.167281%	0.169281%				
District's proportionate share of the net pension liability (asset)	\$ (1,233,300)	\$ 1,838,260	<u>\$ (17,363,609)</u>	\$ (18,634,064)	<u>\$ (1,114,299)</u>				
District's covered payroll	\$ 26,193,144	\$ 26,931,069	\$ 25,477,447	\$ 24,710,014	\$ 24,796,031				
District's proportionate share of the net pension liability (asset) as a percentage of its covered payroll	(4.7%)	6.8%	(68.2%)	(75.4%)	(4.5%)				
Plan fiduciary net position as a percentage of the total pension liability (asset)	100.7%	99.0%	110.5%	111.5%	100.7%				

^{*}Information prior to the year ended June 30, 2014 is not available.

NORTH TONAWANDA CITY SCHOOL DISTRICT, NEW YORK Schedule of the District's Contributions—

Schedule of the District's Contributions— Teachers' Retirement System Last Five Fiscal Years*

	Year Ended June 30,								
	2018	2017	2016	2015	2014				
Contractually required contribution	\$ 3,013,456	\$ 3,511,869	\$ 4,401,987	\$ 4,015,377	\$ 3,025,099				
Contribution in relation to the contractually required contribution	(3,013,456)	(3,511,869)	(4,401,987)	(4,015,377)	(3,025,099)				
Contribution deficiency (excess)	\$ -	\$ -	\$ -	\$ -	\$ -				
District's covered payroll	26,591,121	26,193,144	\$ 26,931,069	\$ 25,477,447	\$ 24,710,014				
Contributions as a percentage of covered payroll	11.3%	13.4%	16.3%	15.8%	12.2%				

^{*}Information prior to the year ended June 30, 2014 is not available.

NORTH TONAWANDA CITY SCHOOL DISTRICT, NEW YORK Schedule of the District's Proportionate Share of the Net Pension Liability—Employees' Retirement System Last Five Fiscal Years*

	Year Ended June 30,									
		2018	2017		2016		2015		2014	
Measurement date	Maı	rch 31, 2018	M	arch 31, 2017	M	arch 31, 2016	Ma	arch 31, 2015	Ma	arch 31, 2014
District's proportion of the net pension liability	C).0183255%		0.0162665%		0.0168878%		0.0169674%		0.0169674%
District's proportionate share of the net pension liability	\$	591,444	\$	1,528,439	\$	2,710,543	\$	573,201	\$	766,734
District's covered payroll	\$	5,551,126	\$	5,475,661	\$	4,841,399	\$	5,065,175	\$	5,087,885
District's proportionate share of the net pension liability as a percentage of its covered payroll		10.7%		27.9%		56.0%		11.3%		15.1%
Plan fiduciary net position as a percentage of the total pension liability		98.2%		94.7%		90.7%		97.9%		97.2%

^{*}Information prior to the year ended June 30, 2014 is not available.

NORTH TONAWANDA CITY SCHOOL DISTRICT, NEW YORK

Schedule of the District's Contributions— Employees' Retirement System Last Five Fiscal Years*

	Year Ended June 30,							
		2018		2017		2016	2015	2014
Contractually required contribution	\$	808,778	\$	742,180	\$	866,199	\$ 987,331	\$ 1,165,954
Contribution in relation to the contractually required contribution		(808,778)		(742,180)		(866,199)	 (987,331)	 (1,165,954)
Contribution deficiency (excess)	\$		\$		\$		\$ 	\$
District's covered payroll	\$	5,634,882	\$	5,344,668	\$	5,040,800	\$ 5,005,282	\$ 5,124,516
Contributions as a percentage of covered payroll		14.4%		13.9%		17.2%	19.7%	22.8%

^{*}Information prior to the year ended June 30, 2014 is not available.



NORTH TONAWANDA CITY SCHOOL DISTRICT, NEW YORK Schedule of Changes in the District's Total OPEB Liability and Related Ratios Year Ended June 30, 2018*

	Year Ended June 30,		
	2018		2017
Total OPEB Liability			
Service cost	\$ 228,953	\$	212,285
Interest	584,217		463,814
Differences between expected and actual experience	(4,621)		2,362,942
Changes of assumptions	206,793		(552,534)
Benefit payments	 (974,238)		(873,928)
Net changes in total OPEB liability	 41,104		1,612,579
Total OPEB liability—beginning	 16,119,422		14,506,843
Total OPEB liability—ending	\$ 16,160,526	\$	16,119,422
Plan fiduciary net position			
Contributions—employer	974,238		873,928
Benefit payments	(974,238)		(873,928)
Net change in plan fiduciary net position	-		-
Plan fiduciary net position—beginning	 		
Plan fiduciary net position—ending	\$ 	\$	
District's net OPEB liability—ending	\$ 16,160,526	\$	16,119,422
Plan's fiduciary net position as a percentage of the total OPEB liability	0.0%		0.0%
Covered payroll	\$ 3,791,477	\$	3,670,000
District's net OPEB liability as a percentage of covered payroll	426.2%		439.2%

The notes to the required supplementary information are an integral part of this schedule.

^{*}Information prior to the year ended June 30, 2017 is not available.

NORTH TONAWANDA CITY SCHOOL DISTRICT, NEW YORK Schedule of Revenues, Expenditures, and Changes in Fund Balance—Budget (Non-GAAP Basis) and Actual—General Fund Year Ended June 30, 2018

	Budgeted	Amounts	Actual	Variance with	
	Original Final		Amounts	Final Budget	
REVENUES					
Local sources:					
Real property taxes and other tax items	\$ 28,316,677	\$ 28,316,677	\$ 28,363,757	\$ 47,080	
Charges for services	162,420	162,420	223,880	61,460	
Use of money and property	510,974	510,974	570,757	59,783	
Sale of property and compensation for loss	2,636	2,636	12,545	9,909	
Miscellaneous	516,412	516,412	1,780,415	1,264,003	
State sources:					
Basic formula	22,546,514	22,546,514	21,919,382	(627,132)	
Excess cost	7,312,839	7,312,839	7,177,695	(135,144)	
Lottery	4,783,526	4,783,526	4,661,836	(121,690)	
VLT lottery	1,429,968	1,429,968	1,364,863	(65,105)	
BOCES	1,780,035	1,780,035	2,252,024	471,989	
Tuition for students with disabilities	-	-	130,072	130,072	
Textbooks	228,049	228,049	229,214	1,165	
Computer software	124,353	124,353	122,156	(2,197)	
Library loan program	23,425	23,425	23,269	(156)	
State aid - rail infrastructure	-	-	64,780	64,780	
State medicaid assistance	-	-	290,260	290,260	
Federal sources:					
Medicaid assistance	330,000	330,000	368,947	38,947	
Total revenues	68,067,828	68,067,828	69,555,852	1,488,024	
OTHER FINANCING SOURCES					
Transfers in	316,400	316,400	274,748	(41,652)	
Total other financing sources	316,400	316,400	274,748	(41,652)	
Total revenues and other					
financing sources	\$ 68,384,228	\$ 68,384,228	\$ 69,830,600	\$ 1,446,372	

(continued)

NORTH TONAWANDA CITY SCHOOL DISTRICT, NEW YORK

Schedule of Revenues, Expenditures, and Changes in Fund Balance— Budget (Non-GAAP Basis) and Actual—General Fund Year Ended June 30, 2018

(concluded)

	Budgeted Amounts		Actual		Variance with	
	Original	Final	Amounts	Encumbrances	Final Budget	
EXPENDITURES						
General support:						
Board of Education	\$ 72,815	\$ 92,189	\$ 91,338	\$ -	\$ 851	
Central administration	248,046	252,766	252,719	47	-	
Finance	434,289	514,670	443,255	-	71,415	
Staff	431,677	551,925	342,149	-	209,776	
Central services	6,416,905	6,349,158	4,468,677	243,560	1,636,921	
Special items	840,230	817,230	711,656	7,500	98,074	
Instruction:						
Instruction, administration						
and improvement	1,848,426	1,841,523	1,783,129	-	58,394	
Teaching—regular school	19,350,931	19,387,444	19,265,288	48,654	73,502	
Programs for children with						
handicapping conditions	13,324,483	13,869,096	13,853,287	12,849	2,960	
Occupational education	1,558,495	1,563,895	1,563,895	-	-	
Teaching—special schools	63,883	4,722	4,722	-	-	
Instructional media	1,148,992	1,712,981	1,662,274	34,650	16,057	
Pupil services	2,919,973	2,950,031	2,795,001	4,855	150,175	
Pupil transportation	2,595,911	2,584,910	2,498,982	-	85,928	
Employee benefits	18,454,724	17,191,485	13,527,817	63,822	3,599,846	
Debt service	3,897,561	3,897,561	3,897,561			
Total expenditures/encumbrances	73,607,341	73,581,586	67,161,750	415,937	6,003,899	
OTHER FINANCING USES						
Transfers out	125,000	150,755	150,755			
Total expenditures/encumbrances						
and other financing uses	73,732,341	73,732,341	67,312,505	415,937	6,003,899	
Net change in fund balance*	(5,348,113)	(5,348,113)	2,518,095			
Fund balance—beginning	14,481,792	14,481,792	14,481,792			
Fund balance—ending	\$ 9,133,679	\$ 9,133,679	\$ 16,999,887			

^{*}The net change in fund balance was included as an appropriation (i.e., spenddown) of fund balance and re-appropriation of prior year encumbrances.

The notes to the required supplementary information are an integral part of this schedule.

NORTH TONAWANDA CITY SCHOOL DISTRICT, NEW YORK

Notes to the Required Supplementary Information Year Ended June 30, 2018

1. OPEB LIABILITY

Changes of Assumptions—Changes of assumptions reflect the effects of changes in the long-term bond rate, the mortality rate, and the healthcare cost trend rate. The long-term bond rate is based on the Fidelity Municipal Go AA 20-Year Bond rate as of the measurement date, which decreased from 3.80% to 3.61% at June 30, 2018. Mortality rates were updated to rates based on the 2015 NYSTRS mortality rates using Mortality Improvement Scale MP-2017 for retirees and surviving spouses. Finally, the healthcare cost trend rate increased from 5.3% at June 30, 2017 to 6.2% at June 30, 2018.

2. BUDGETARY INFORMATION

Budgetary Basis of Accounting—An annual budget is adopted on a basis consistent with generally accepted accounting principles in the United States of America for the General Fund. The Capital Projects Fund is appropriated on a project-length basis. No formal annual budget is adopted for the Special Aid Fund or School Lunch Fund. Appropriation limits, where applicable, for the Special Aid Fund are maintained based on individual grants and donations accepted by the Board of Education. The periods of such grants may vary from the District's fiscal year. A budget is maintained for the School Lunch Fund as a management tool for internal control purposes.

The appropriated budget is prepared by fund, function, and department. The District's department heads may make transfers of appropriations within a department. Transfers of appropriations between departments require the approval of the Board. The legal level of budgetary control (i.e., the level at which expenditures may not legally exceed appropriations) is the departmental level.

Appropriations in all budgeted funds lapse at the end of the fiscal year even if they have related encumbrances. Encumbrances are commitments related to unperformed (executory) contracts for goods or services (i.e., purchase orders, contracts, and commitments). Encumbrance accounting is utilized to the extent necessary to assure effective budgetary control and accountability and to facilitate effective cash planning and control. While all appropriations and encumbrances lapse at year end, valid outstanding encumbrances (those for which performance under the executory contract is expended in the next year) are re-appropriated and become part of the subsequent year's budget pursuant to state regulations.



Schedule of Change from Adopted Budget to Final Budget And the Real Property Tax Limit—General Fund Year Ended June 30, 2018

Changes from Adopted Budget to Final Budget				
Adopted budget, 2017-2018			\$	73,491,613
Add: Prior year's encumbrances			_	240,728
Original budget				73,732,341
Budget revisions				<u>-</u>
Final budget, 2017-2018			\$	73,732,341
Section 1318 of Real Property Tax Law Limit Calculation				
2018-19 voter-approved expenditure budget	\$	77,887,449		
Maximum allowed (4% of 2018-2019 budget)			\$	3,115,498
General Fund Fund Balance Subject to Section 1318 of Real Property Tax Law*	:			
Unrestricted fund balance:				
Assigned fund balance	\$	5,465,937		
Unassigned fund balance		5,133,505		
Total unrestricted fund balance				10,599,442
Less:				
Appropriated fund balance	\$	5,050,000		
Encumbrances included in assigned fund balance		415,937		
Total adjustments			_	5,465,937
General Fund Fund Balance Subject to Section 1318 of Real Property Tax	x I	Law	\$	5,133,505
Actual percentage				6.59%

^{*} Per Office of the State Comptroller's "Fund Balance Reporting and Governmental Fund Type Definitions", updated April 2011 (originally issued November 2010), the portion of General Fund fund balance subject to Section 1318 of the Real Property Tax Law is: unrestricted fund balance (i.e., the total of the committed, assigned, and unassigned classifications), minus appropriated fund balance, amounts reserved for insurance recovery, amounts reserved for tax reduction, and encumbrances inluded in committed and assigned fund balance.

NORTH TONAWANDA CITY SCHOOL DISTRICT, NEW YORK Schedule of Capital Project Expenditures Year Ended June 30, 2018

	S.E.D.	Original	Revised	E	xpenditures to D	ate	_
Project Title	Project No.	Approp- riation	Approp- riation	Prior Years	Current Year	Total	Unexpended Balance
Unallocated 2016 serial bond	N/A	\$ 3,861,210	\$ 2,583,365	\$ 1,963,454	\$ 619,911	\$ 2,583,365	\$ -
Spruce School	011-010	459,375	239,862	11,314	171,419	182,733	57,129
Ohio School	014-012	553,171	36,568	-	31,350	31,350	5,218
Meadow Complex	015-016	30,325,493	32,152,264	1,819,170	19,718,816	21,537,986	10,614,278
Concession Stand	024-001	514,458	1,037,261	402,037	268,231	670,268	366,993
Press Box	025-001	55,308	96,322	-	82,080	82,080	14,242
NT Former Middle School (4-6)	016-015	4,080,985	3,704,358	172,325	2,909,755	3,082,080	622,278
Totals		\$ 39,850,000	\$ 39,850,000	\$ 4,368,300	\$ 23,801,562	\$ 28,169,862	\$ 11,680,138

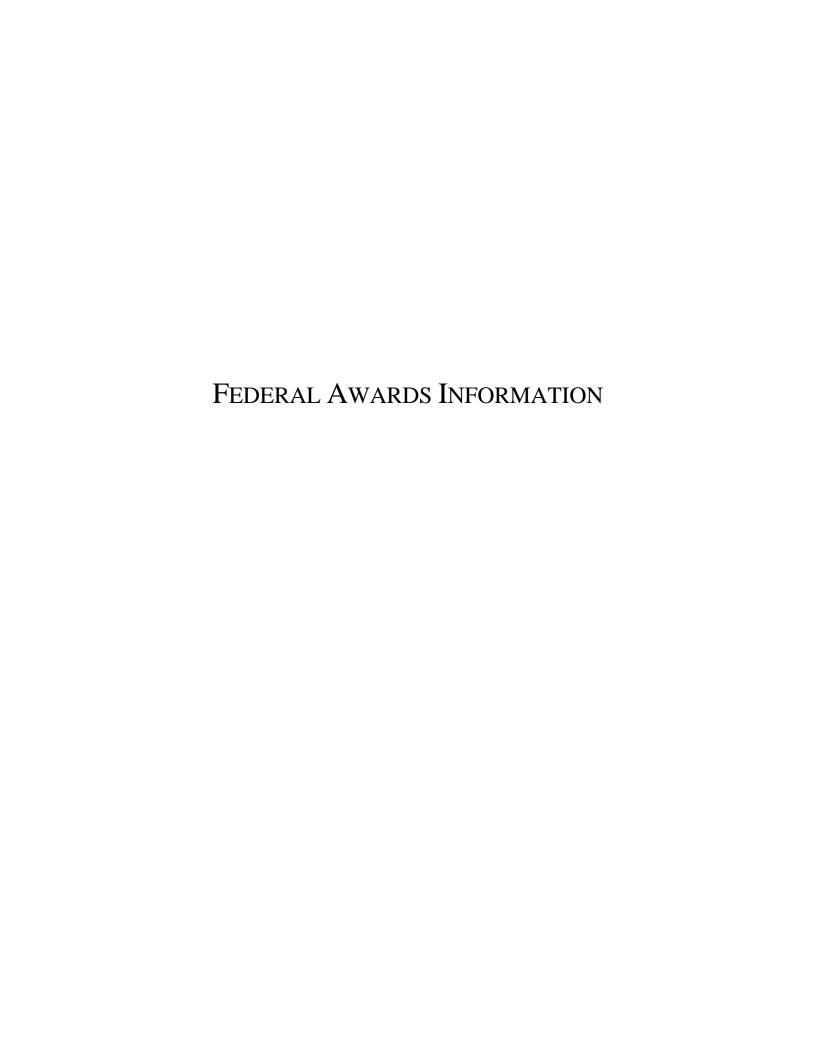
NORTH TONAWANDA CITY SCHOOL DISTRICT, NEW YORK Net Investment in Capital Assets Year Ended June 30, 2018

Capital assets, net of accumulated depreciation		\$ 82,368,383
Add: Unspent debt proceeds		11,676,728
Deduct: Serial bonds Premiums on serial bonds	\$ (40,433,626) (2,932,249)	
Bond anticipation notes payable Capital leases	(18,787,374) (324,862)	 (62,478,111)

Net investment in capital assets

\$ 31,567,000





Schedule of Expenditures of Federal Awards Year Ended June 30, 2018

Federal Grantor/Pass-Through Grantor Program or Cluster Title (1a)	Federal CFDA Number (1b)	Pass-Through Entity's Identifying Number (1c)	Passed- Through to Subrecipients	Federal Expenditures (1d)
U.S. DEPARTMENT OF AGRICULTURE:				
Passed through New York State Department of Agriculture.	•			
Child Nutrition Cluster:	10.552	/-	¢	¢ 174.025
National School Breakfast Program National School Lunch Program	10.553 10.555	n/a n/a	\$ -	\$ 174,035 764,466
Total Child Nutrition Cluster	10.555	11/ a		
	DE			938,501
TOTAL U.S. DEPARTMENT OF AGRICULTU	KŁ			938,501
U.S. DEPARTMENT OF EDUCATION:				
Passed through New York State Department of Education:				
Special Education Cluster:				
Special Education - Grants to States	84.027	0032-18-0611	-	967,469
Special Education - Preschool Grants	84.173	0033-18-0611		50,604
Total Special Education Cluster				1,018,073
Title I Grants to Local Educational Agencies				
Title I Grants to Local Educational Agencies	84.010	0021-17-1970	-	66,680
Title I Grants to Local Educational Agencies	84.010	0021-18-1970		782,884
Total Title I Grants to Local Educational Agencies				849,564
Fund for the Improvement of Education	84.215	S215E150186		256,439
English Language Acquisition State Grants	84.365	0149-17-1970	-	6,502
English Language Acquisition State Grants	84.365	0149-18-1970		7,227
Total Improving Teacher Quality - State Grants				13,729
Improving Teacher Quality - State Grants	84.367	0147-17-1970	-	15,384
Improving Teacher Quality - State Grants	84.367	0147-18-1970		145,386
Total Improving Teacher Quality - State Grants				160,770
TOTAL U.S. DEPARTMENT OF EDUCATION	-			2,298,575
TOTAL EXPENDITURES OF FEDERAL AW	ARDS (1e)		\$ -	\$ 3,237,076

The notes to the schedule of expenditures of federal awards are an integral part of this schedule.



Notes to the Schedule of Expenditures of Federal Awards Year Ended June 30, 2018

1. BASIS OF PRESENTATION

The accompanying schedule of expenditures of federal awards (the "Schedule") includes the federal grant activity of the North Tonawanda City School District, New York (the "District") under programs of federal government for the year ended June 30, 2017. The information in this Schedule is presented in accordance with the Title 2 U.S. Code of Federal Regulations ("CFR") Part 200, Uniform Administrative Requirements, Cost Principles, and Audit Requirements for Federal Awards ("Uniform Guidance"). Because the Schedule presents only a selected portion of the operations of the District, it is not intended to and does not present the financial position, changes in net position or cash flows of the District. The following notes were identified on the Schedule:

- (a) Includes all federal award programs of the North Tonawanda City School District, New York.
- (b) Source: Catalog of Federal Domestic Assistance.
- (c) Pass-through entity identifying numbers are presented where available.
- (d) Prepared under accounting principles generally accepted in the United States of America and includes all federal award programs.
- (e) Total federal expenditures for the District's 2017-2018 fiscal year is reconciled to Federal sources as reported in the basic financial statements as follows:

Balance per schedule of expenditures of federal awards	\$ 3,237,076
Medicaid reimbursement	 368,947
Total Federal sources per financial statements	\$ 3,606,023

2. SUMMARY OF SIGNIFICANT ACCOUNTING POLICIES

Expenditures reported on the Schedule are reported on the modified accrual basis of accounting. Such expenditures are recognized following the cost principles contained in the Uniform Guidance, wherein certain types of expenditures are not allowable or are limited as to reimbursement. Passthrough entity identifying numbers are presented where available. The District has not elected to use the 10 percent de minimis indirect cost rate as allowed under the Uniform Guidance.

3. NON-MONETARY FEDERAL PROGRAM

The District is the recipient of a federal award program that does not result in cash receipts or disbursements termed a "non-monetary program." During the year ended June 30, 2018, the District used \$114,774 worth of commodities.



Drescher & Malecki LLP

3083 William Street, Suite 5 Buffalo, New York 14227 Telephone: 716.565.2299

Fax: 716.565.2201

Drescher & Malecki

Certified Public Accountants

INDEPENDENT AUDITORS' REPORT ON INTERNAL CONTROL OVER FINANCIAL REPORTING AND ON COMPLIANCE AND OTHER MATTERS BASED ON AN AUDIT OF FINANCIAL STATEMENTS PERFORMED IN ACCORDANCE WITH GOVERNMENT AUDITING STANDARDS

The Board of Education North Tonawanda City School District, New York:

We have audited, in accordance with the auditing standards generally accepted in the United States of America and the standards applicable to financial audits contained in *Government Auditing Standards* issued by the Comptroller General of the United States, the financial statements of the governmental activities, each major fund, and the aggregate remaining fund information of the North Tonawanda City School District, New York (the "District") as of and for the year ended June 30, 2018, and the related notes to the financial statements, which collectively comprise the District's basic financial statements, and have issued our report thereon dated October 3, 2018.

Internal Control Over Financial Reporting

In planning and performing our audit of the financial statements, we considered the District's internal control over financial reporting ("internal control") to determine the audit procedures that are appropriate in the circumstances for the purpose of expressing our opinions on the financial statements, but not for the purpose of expressing an opinion on the effectiveness of the District's internal control. Accordingly, we do not express an opinion on the effectiveness of the District's internal control.

A *deficiency in internal control* exists when the design or operation of a control does not allow management or employees, in the normal course of performing their assigned functions, to prevent, or detect and correct misstatements on a timely basis. A *material weakness* is a deficiency, or a combination of deficiencies, in internal control, such that there is a reasonable possibility that a material misstatement of the entity's financial statements will not be prevented, or detected and corrected on a timely basis. A *significant deficiency* is a deficiency, or a combination of deficiencies, in internal control that is less severe than a material weakness, yet important enough to merit attention by those charged with governance.

Our consideration of internal control over financial reporting was for the limited purpose described in the first paragraph of this section and was not designed to identify all deficiencies in internal control over financial reporting that might be material weaknesses or significant deficiencies. Given these limitations, during our audit we did not identify any deficiencies in internal control over financial reporting that we consider to be material weaknesses. However, material weaknesses may exist that have not been identified.

Compliance and Other Matters

As part of obtaining reasonable assurance about whether the District's financial statements are free from material misstatement, we performed tests of its compliance with certain provisions of laws, regulations, contracts, and grant agreements, noncompliance with which could have a direct and material effect on the determination of financial statement amounts. However, providing an opinion on compliance with those provisions was not an objective of our audit and, accordingly, we do not express such an opinion. The results of our tests disclosed a significant deficiency in compliance or other matter that is required to be reported under *Government Auditing Standards*, and which is described in the accompanying schedule of findings and questioned costs as item 2018-001.

The District's Response to Findings

The District's response to the finding identified in our audit is described in the accompanying schedule of findings and questioned costs. The District's response was not subjected to the auditing procedures applied in the audit of the financial statements and, accordingly, we express no opinion on it.

Purpose of this Report

The purpose of this report is solely to describe the scope of our testing of internal control and compliance and the results of that testing, and not to provide an opinion on the effectiveness of the entity's internal control or on compliance. This report is an integral part of an audit performed in accordance with *Government Auditing Standards* in considering the entity's internal control and compliance. Accordingly, this communication is not suitable for any other purpose.

Drescher & Malecki LLP

October 3, 2018

Drescher & Malecki LLP

3083 William Street, Suite 5 Buffalo, New York 14227 Telephone: 716.565.2299

Fax: 716.565.2201



Certified Public Accountants

INDEPENDENT AUDITORS' REPORT ON COMPLIANCE FOR EACH MAJOR FEDERAL PROGRAM AND REPORT ON INTERNAL CONTROL OVER COMPLIANCE IN ACCORDANCE WITH THE UNIFORM GUIDANCE

The Board of Education North Tonawanda City School District, New York:

Report on Compliance for Each Major Federal Program

We have audited the North Tonawanda City School District, New York's (the "District") compliance with the types of compliance requirements described in the U.S. *Office of Management and Budget (OMB) Compliance Supplement* that could have a direct and material effect on each of the District's major federal programs for the year ended June 30, 2018. The District's major federal programs are identified in the summary of auditors' results section of the accompanying schedule of findings and questioned costs.

Management's Responsibility

The District's management is responsible for compliance with federal statutes, regulations, and the terms and conditions of its federal awards applicable to its federal programs.

Auditor's Responsibility

Our responsibility is to express an opinion on compliance for each of the District's major federal programs based on our audit of the types of compliance requirements referred to above. We conducted our audit of compliance in accordance with auditing standards generally accepted in the United States of America; the standards applicable to financial audits contained in *Government Auditing Standards*, issued by the Comptroller General of the United States; and the audit requirements of Title 2 U.S. Code of Federal Regulations (CFR) Part 200, *Uniform Administrative Requirements, Cost Principles, and Audit Requirements for Federal Awards* ("Uniform Guidance"). Those standards and the Uniform Guidance require that we plan and perform the audit to obtain reasonable assurance about whether noncompliance with the types of compliance requirements referred to above that could have a direct and material effect on a major federal program occurred. An audit includes examining, on a test basis, evidence about the District's compliance with those requirements and performing such other procedures as we considered necessary in the circumstances.

We believe that our audit provides a reasonable basis for our opinion on compliance for each major federal program. However, our audit does not provide a legal determination of the District's compliance.

Opinion on Each Major Federal Program

In our opinion, the District complied, in all material respects, with the types of compliance requirements referred to above that could have a direct and material effect on each of its major federal programs for the year ended June 30, 2018.

Report on Internal Control Over Compliance

Management of the District is responsible for establishing and maintaining effective internal control over compliance with the types of compliance requirements referred to above. In planning and performing our audit of compliance, we considered the District's internal control over compliance with the types of requirements that could have a direct and material effect on each major federal program to determine the auditing procedures that are appropriate in the circumstances for the purpose of expressing an opinion on compliance for each major federal program and to test and report on internal control over compliance in accordance with the Uniform Guidance, but not for the purpose of expressing an opinion on the effectiveness of internal control over compliance. Accordingly, we do not express an opinion on the effectiveness of the District's internal control over compliance.

A deficiency in internal control over compliance exists when the design or operation of a control over compliance does not allow management or employees, in the normal course of performing their assigned functions, to prevent, or detect and correct noncompliance with a type of compliance requirement of a federal program on a timely basis. A material weakness in internal control over compliance is a deficiency, or combination of deficiencies in internal control over compliance, such that there is a reasonable possibility that material noncompliance with a type of compliance requirement of a federal program will not be prevented, or detected and corrected on a timely basis. A significant deficiency in internal control over compliance is a deficiency, or a combination of deficiencies, in internal control over compliance with a type of compliance requirement of a federal program that is less severe than a material weakness in internal control over compliance, yet important enough to merit attention by those charged with governance.

Our consideration of internal control over compliance was for the limited purpose described in the first paragraph of this section and was not designed to identify all deficiencies in internal control over compliance that might be material weaknesses or significant deficiencies. We did not identify any deficiencies in internal control over compliance that we consider to be material weaknesses. However, material weaknesses may exist that have not been identified.

The purpose of this report on internal control over compliance is solely to describe the scope of our testing of internal control over compliance and the results of that testing based on the requirements of the Uniform Guidance. Accordingly, this report is not suitable for any other purpose.

Drescher & Malechi LLP

October 3, 2018

NORTH TONAWANDA CITY SCHOOL DISTRICT, NEW YORK Schedule of Findings and Questioned Costs

Year Ended June 30, 2018

Section I. SUMMARY OF AUDITORS' RESULTS

Financial Statements:			
Type of report the auditor issued:		Unmodified	
Internal control over financial reporting:			
Material weakness(es) identified?	Yes	✓ No	
Significant deficiency(ies) identified?	Yes	✓ None reported	
Noncompliance material to the financial statements noted?	Yes	✓ No	
Federal Awards:			
Internal control over major federal programs:			
Material weakness(es) identified?	Yes	No	
Significant deficiency(ies) identified?	Yes	✓ None reported	
Type of auditor's report issued on compliance for major federal programs:		Unmodified	
Any audit findings disclosed that are required to be reported in accordance with 2 CFR 200.516(a)?	Yes	∨ No	
Identification of major federal programs:			
CFDA Number(s)	Name of Federal I	Program or Cluster	
84.027 84.173	Special Education Cluster: Special Education - Grants to States Special Education - Preschool Grants		
Dollar threshold used to distinguish between Type A and Type B progra	ams?	\$ 750,000	
Auditee qualified as low-risk auditee?	✓ Yes	No	

Section II. FINANCIAL STATEMENT FINDINGS

We consider the following deficiency to be a significant deficiency in compliance.

Finding 2018-001—Excess Fund Balance

Criteria—Real Property Tax Law §1318 limits the amount of unexpended surplus funds a school district can retain to no more than 4 percent of the next year's budgetary appropriations. Funds properly retained under other sections of law (i.e., reserve funds established pursuant to Education Law or GML) are excluded from the 4 percent limitation. Under GASB Statement No. 54 fund balance classifications, the 4 percent limitation is interpreted to be applied to unrestricted fund balance (i.e., the total of the committed, assigned, and unassigned classifications), minus appropriated fund balance, amounts reserved for insurance recovery, amounts reserved for tax reduction, and encumbrances included in committed and assigned fund balance.

Condition and Context—Available fund balance in the District's General Fund exceeded 4 percent of the subsequent year's budgeted appropriations.

Cause—The District's unrestricted General Fund fund balance minus appropriated fund balance and amounts assigned for encumbrances is in excess of the 4 percent limitation.

Effect or Potential Effect—The District is not in compliance with New York State Real Property Tax Law §1318, which is subject to criticism from New York State and potential further repercussions.

Recommendation—We suggest that the District consider the establishment of certain restricted fund balance or increasing current restrictions.

View of Responsible Officials and Corrective Action Plan—The District and Board of Education will develop a long-term strategic financial plan to ensure the continued financial stability of the District. This plan will include the recommendation for the establishment of a reserve(s) to address excess fund balance.

Section III. FEDERAL AWARD FINDINGS AND QUESTIONED COSTS

No findings noted.

Summary Schedule of Prior Audit Findings and Corrective Action Plan Year Ended June 30, 2018

(Follow-up of June 30, 2017 Findings)

Finding 2017-001—Excess Fund Balance

Criteria—Real Property Tax Law §1318 limits the amount of unexpended surplus funds a school district can retain to no more than 4 percent of the next year's budgetary appropriations. Funds properly retained under other sections of law (i.e., reserve funds established pursuant to Education Law or GML) are excluded from the 4 percent limitation. Under GASB Statement No. 54 fund balance classifications, the 4 percent limitation is interpreted to be applied to unrestricted fund balance (i.e., the total of the committed, assigned, and unassigned classifications), minus appropriated fund balance, amounts reserved for insurance recovery, amounts reserved for tax reduction, and encumbrances included in committed and assigned fund balance.

Condition and Context—Available fund balance in the District's General Fund exceeded 4 percent of the subsequent year's budgeted appropriations.

Cause—The District's unrestricted General Fund fund balance minus appropriated fund balance and amounts assigned for encumbrances is in excess of the 4 percent limitation.

Effect or Potential Effect—The District is not in compliance with New York State Real Property Tax Law §1318, which is subject to criticism from New York State and potential further repercussions.

Recommendation—We suggest that the District consider the establishment of certain restricted fund balance or increasing current restrictions.

View of Responsible Officials and Corrective Action Plan—The District has developed a plan for the use of excess funds. The Board of Education adopted a teacher retirement incentive which is planned to be funded through the assignment of fund balance.

Current Status—See Finding 2018-001 within the Schedule of Findings and Questioned Costs for current status.

