

How to Access

Dallas ISD

Attendance for Credit

Warning Letters





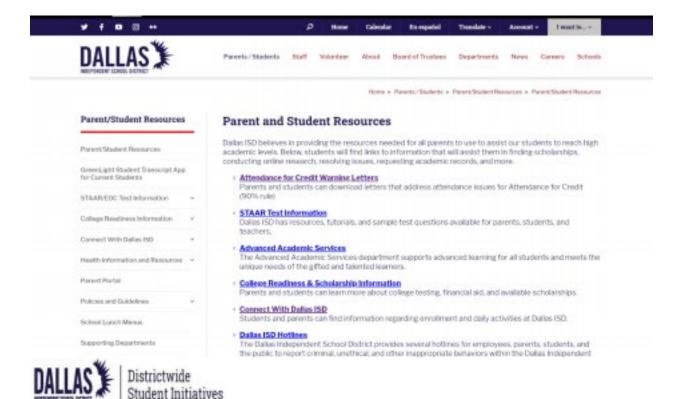
HOW TO ACCESS ATTENDANCE FOR CREDIT WARNING

LETTERS

- 1. Access the Dallas Independent School District's website and
- (a) Click the Parent/Students tab. Move cursor down to Parent/Student Resources

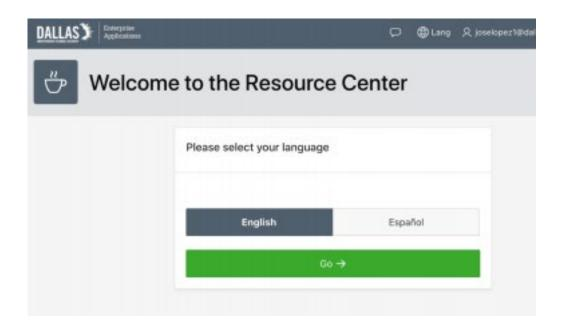


- (b) Click Parent/Student Resources.
- 2. Under the heading **Parent and Student Resources** look for Attendance for Credit Warning Letters. **Click** the link.

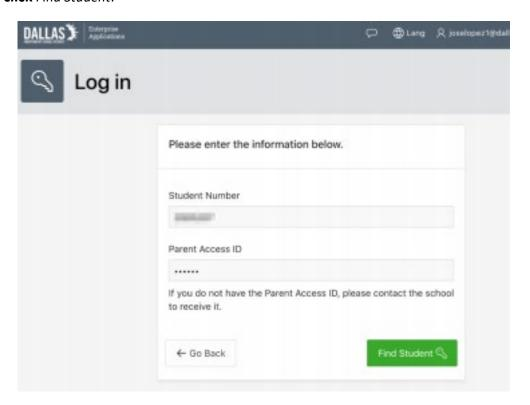




3. Log in to the Resource Center by first selecting the preferred language and then **clicking** Go.



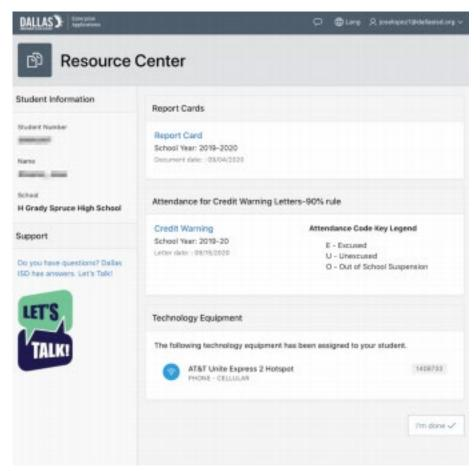
4. Enter the Student ID Number and the Parent Access ID (same as Parent Portal Access ID). Then **click** *Find Student*.







5. If the student has a Warning Letter, it will appear under Attendance for Credit Warning Letters – 90% Rule. **Click** *Credit Warning* to download the letter.



6. **Click** I'm done or close the window when complete.

Please contact your student's campus if you have problems with accessing the Warning Letter or for questions regarding the contents of the letter.

