

# **Aylen Junior High**

Family Survey Spring 2024



Report created by Panorama Education





#### Summary


Topic Description	Results	Comparison	
<b>Barriers to Engagement</b> Factors that can create challenges for families to interact with or become involved with their child's school. Survey-takers responded to the question, "How big of a problem are the following issues for becoming involved with your child's current school?"	80% 0 since last survey	80%	Puyallup School District
Readiness for Learning	44% <b>5</b> since last survey	54%	Puyallup School District
<b>School Climate</b> Perceptions of the overall social and learning climate of the school.	49% • 23 since last survey	60%	Puyallup School District
School Fit Families' perceptions of how well a school matches their child's developmental needs.	52% • 15 since last survey	61%	Puyallup School District
<b>School Safety</b> Perceptions of student physical and psychological safety at school.	48% • 15 since last survey	65%	Puyallup School District

47 responses

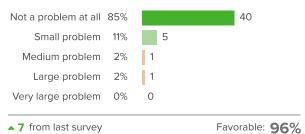




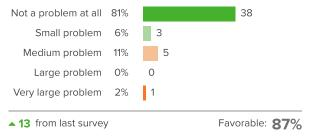
#### **Barriers to Engagement**



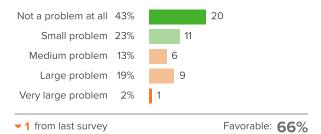
Q.1: How big of a problem is the following issue for becoming involved with your child's current school: Childcare needs?



Q.2: How big of a problem is the following issue for becoming involved with your child's current school: Transportation-related challenges?



Q.4: How big of a problem is the following issue for becoming involved with your child's current school: The school provides little information about involvement opportunities?



Q.3: How big of a problem is the following issue for becoming involved with your child's current school: How busy your schedule is?

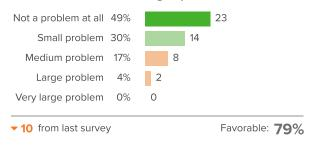


3 from last survey

Favorable: 47%

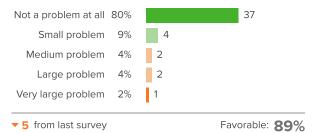


Q.5: How big of a problem is the following issue for becoming involved with your child's current school: The school is not welcoming to parents?

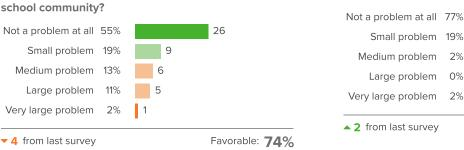


Q.7: How big of a problem is the following issue for

becoming involved with your child's current school: You do not feel a sense of belonging with your child's Q.6: How big of a problem is the following issue for becoming involved with your child's current school: The school does not communicate well with people from your culture?



Q.8: How big of a problem is the following issue for becoming involved with your child's current school: Negative memories of your own school experience?



 Small problem
 19%
 9

 Medium problem
 2%
 1

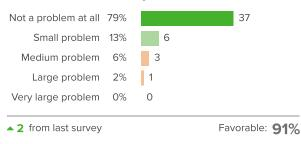
 Large problem
 0%
 0

 Very large problem
 2%
 1

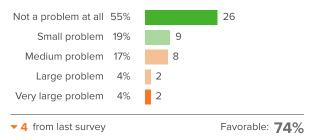
 A 2 from last survey
 Favorable:
 96%

36

Q.9: How big of a problem is the following issue for becoming involved with your child's current school: Your child does not want you to contact the school?



Q.10: How big of a problem is the following issue for becoming involved with your child's current school: You worry that adults at the school will treat your child differently if you raise a concern?

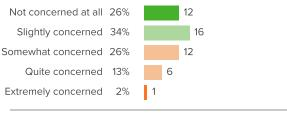




### **Readiness for Learning**



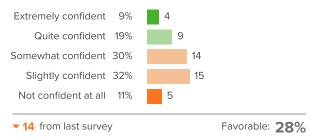
Q.1: How concerned are you about your child's emotional well-being this school year?



4 from last survey

Favorable: 60%

Q.2: How confident are you that your child's school is supporting them socially and emotionally?

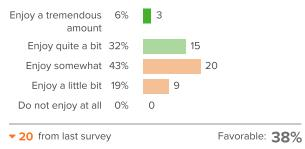




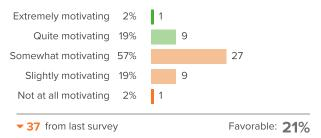
#### **School Climate**



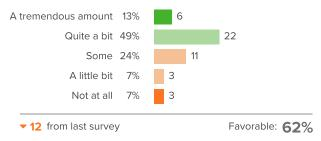
Q.1: To what extent do you think that children enjoy going to your child's school?



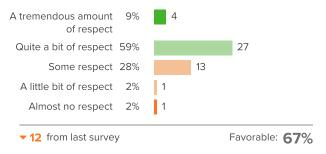
 $\ensuremath{\mathbb{Q}}.2$  : How motivating are the classroom lessons at your child's school?



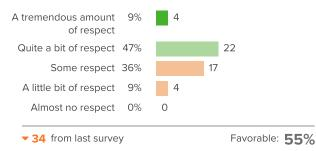
Q.3: How much does the school value the diversity of children's backgrounds?



Q.4: Overall, how much respect do you think the children at your child's school have for the staff?



Q.5: Overall, how much respect do you think the teachers at your child's school have for the children?





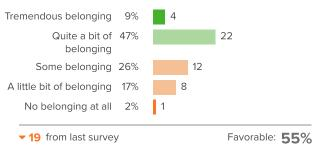


#### **School Fit**

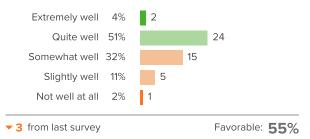


How did people respond?

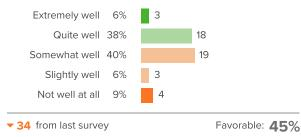
Q.1: How much of a sense of belonging does your child feel at his/her school?



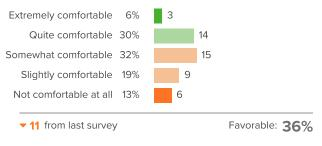
### Q.2: How well do you feel your child's school is preparing him/her for his/her next academic year?



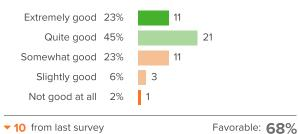
Q.3: At your child's school, how well does the overall approach to discipline work for your child?



 $\ensuremath{\mathbb{Q}}\xspace.4$  : How comfortable is your child in asking for help from school adults?



Q.5: Given your child's cultural background, how good a fit is his/her school?





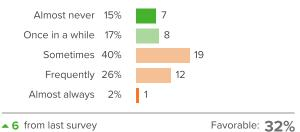


### **School Safety**

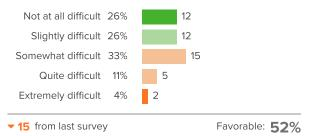


How did people respond?

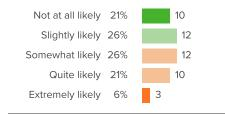
Q.1: How often do you worry about violence at your child's school?



Q.2: If a student is bullied at your child's school, how difficult is it for him/her to get help from an adult?



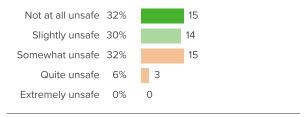
Q.3: How likely is it that someone from your child's school will bully him/her online?



• 29 from last survey

Favorable: 47%

## Q.4: Overall, how unsafe does your child feel at school?



22 from last survey

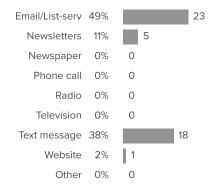
Favorable: 62%

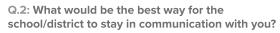


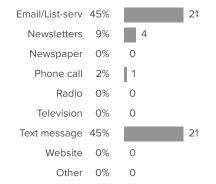
#### **Background Questions**

How did people respond?

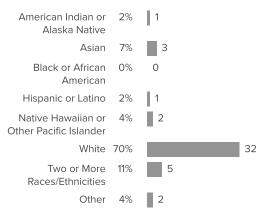
Q.1: Of the following, which source do you use the most to get information about the school/district?







#### Q.3: What is your race or ethnicity?



Q.4: What grade is your child in?

Pre-Kindergarten	0%	0	
Kindergarten	0%	0	
1st grade	0%	0	
2nd grade	0%	0	
3rd grade	0%	0	
4th grade	0%	0	
5th grade	0%	0	
6th grade	0%	0	
7th grade	30%		14
8th grade	40%		19
9th grade	30%		14
10th grade	0%	0	
11th grade	0%	0	
12th grade	0%	0	



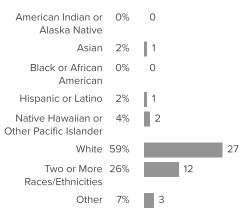


#### Q.5: What is your relationship to your child?

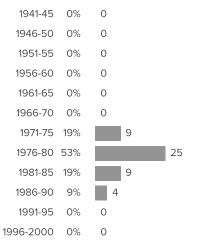
Mother	89%		42
Father	9%	4	
Step-mother	0%	0	
Step-father	0%	0	
Grandmother	0%	0	
Grandfather	0%	0	
Aunt	0%	0	
Uncle	0%	0	
Guardian	0%	0	
Other	2%	1	

Q.7: In which year were you born?

#### Q.6: What is your child's race or ethnicity?



Q.8: Please indicate the primary language spoken in your childhood home. (Please indicate only one).



Chinese	0%	0	
English	98%		46
French	0%	0	
German	0%	0	
Italian	0%	0	
Korean	0%	0	
Russian	0%	0	
Spanish	0%	0	
Tagalog	0%	0	
Vietnamese	0%	0	
Other/multiple languages	2%	1	

#### Page 9 of 9 | This report was created on Thursday, May 23, 2024