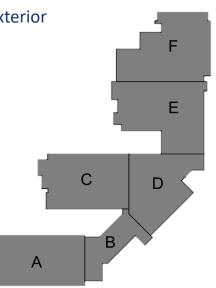


#### Completed Work:

- Start Storm Drain Installation and Layout North of Gym Area F
- Prep Main Islands to Grade and prep Mow Strips at Back of Curb and Gutter
- Fire Sprinkler Rough Ins at Area C 2<sup>nd</sup> Floor
- > Start Blackout Ceiling Area A 2<sup>nd</sup> Floor. Prime Classrooms Area A 2<sup>nd</sup> Floor following Drywall
- Continue Setting Bar Joists and Decking at Second Floor/Low Roof Area F beside Gym Lobby Corridor as well as A Frames and bracing at High Roof of Area E/Gym Lobby Entrance
- Continue Roof Insulation, Cover Board and Membrane Roofing at Main Roof of Area D
- Continue Exterior Framing at Stage South Walls ahead of Panels and Area E Cafeteria Walls into Area C Exterior
- > Terrazzo Floor Prep at Middle Corridors of A 1st Floor, First Hallway Near Completion

#### Upcoming Work/Look Ahead:

- Continue Structural Steel and Decking at Gym Entrance Lobby. High Roof and Low Roof
- Continue Brick Veneer at Area C and Area A, Then move to exterior Area B
- Start ACM Panels at Area E Cafeteria Side, then move to Area C and A
- Start Stone and Brick Veneer at Area B
- Continue Terrazzo Area A First Floor
- Continue Membrane Roofing at Flat Roof of Area D then move to Strom Shelter/Area E
- Continue Hanging Sheetrock at Area C 1st Floor
- Continue Blackout Ceilings and Priming Classrooms Area A 2<sup>nd</sup> Floor






#### Area A – Brick Continues






### Area A – Interior Drywall Finishing Continues






Area A – Terrazzo in Corridor






### Area B – Admin Stud Walls Complete





### Area B – Roofing Continues






### Area C – Brick Continuing





### Area C – Furring for Metal Panels Continue





#### Area C – Tile Continues in the Restrooms

