# **EOL Family Guide**

(bit.ly/EOLFGUIDE)

# **Table of Contents**

### **Basics**

<u>Useful Resources</u> <u>Course Access</u> <u>Contacts</u>

### How-To

Edison: View Assignments, Grades, and Course Content

eDynamic/Accelerate-Ed: View Assignments, Grades and Course Content
SchoolsPLP: View Assignments, Grades and Course Content

# **Basics**

#### **Useful Resources**

EOL Website
EOL Handbook
Student Getting Started Document
Student Mass Emails
Hotspot Setup

# **Edison resources**

- Student Help Page with lots of overviews and tip sheets
- Student Portal Overview
- Parent Portal Overview
- <u>Student Course Navigation Tips</u>

### Parent/Guardian Access

- During the traditional school year, Powerschool grades will be updated on Tuesdays, and we send out weekly automated emails/texts to keep parents in the loop about grades, but for more detailed information, read on!
- <u>Parent Access to Powerschool</u>: Describes how to <u>create an account</u> and <u>update student</u> information
- Parent Access to <u>Genius</u>(Edison, eDynamic, or Accelerate-Ed): you probably received an
  email with directions to create a parent account. You may need to search your spam folder
  for "CAIU" or "CAOLA." If you can't find it, please email <u>william\_swinsburg@elanco.org</u>
  (grades 7-9) or <u>zachary\_fulmer@elanco.org</u> (grades 10-12). You can view grades with <u>these</u>



- <u>directions</u>. If you cannot get into eDynamic, log into Genius first, then click <u>this</u> direct sign-on link for eDynamic
- Aristotle Activity reports: Parents will have the opportunity through PowerSchool to sign up for daily student history reports via email. Contact <a href="mailto:adam\_geiman@elanco.org">adam\_geiman@elanco.org</a> if you are not receiving them.

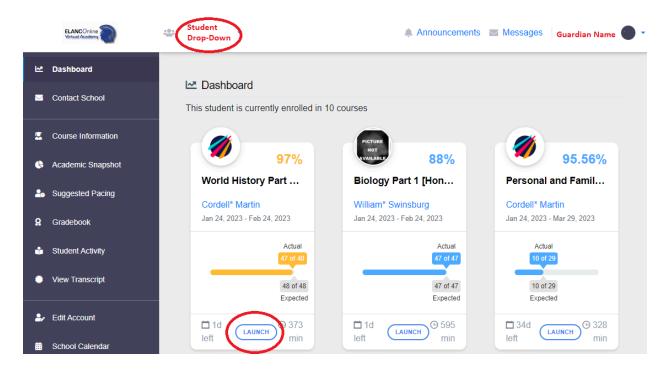
# **Contacts**

- K-6 Lead Teacher: <u>Lisa Zimmerman</u> (generally in LMC office) **484-558-0468**
- 7-9 Lead Teacher: Bill Swinsburg (generally in LMC office) 717-354-1550 Ext. 2044
- 10-12 Lead Teacher: Zach Fulmer (generally in LMC office) 717-354-1550 Ext 2047

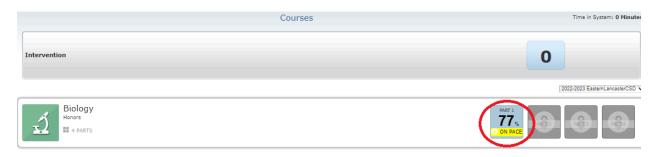
# How To

# Edison: View Assignments, Grades, and Course Content (full tutorial)

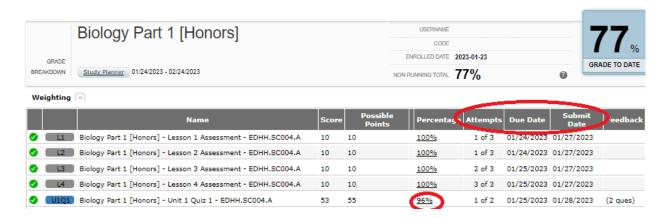
If you or your learner log into your <u>Genius</u> account, you should be able to hit the launch button for a course to get into the specific platform (Edison or eDynamic):



- \*Grades in Genius: Genius syncs with providers nightly, so we recommend continuing on to the provider itself (Edison/eDynamic/Accelerate-Ed) for accurate grades.
- \*Actual vs. Expected Assignments Pacing bar: Please ignore this bar, because auto-filled zeroes currently count as completed assignments in this calculation
- \*Minutes Report: Clicking "Student Activity" on the left side of the page will tell you how many minutes the learners has spent in each class per day.
  - **Edison**: If you click on the **overall grade** (blue square) on the right, you should be able to see the assignment list.
  - Please ignore the pacing description (ON PACE/BEHIND/AHEAD); auto-filled zeros for missing assignments are currently counted as completed assignments in this banner.



• Each row is a different assignment, and there are columns for grade, attempts, due date, and submit date.



#### **Edison Grade Breakdown Screen**

- In the Percentage column, **E=excused**, **O=override**
- If you click on a percentage, you can see individual question feedback.
   Overall assessment feedback, if applicable, would appear as a separate link in the feedback column.
- An **exclamation point (!)** means that there is an open-ended assignment submitted that needs to be graded by the teacher

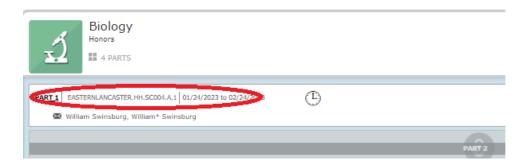
When assignments are not completed by their due date, Edison uses a <u>system-approved</u> <u>attempt</u> to auto-fill zeros for missing assignments. This accurately communicates the missing status, but still allows students to go back and complete those assignments.

### Missing, Past-Due assignments:

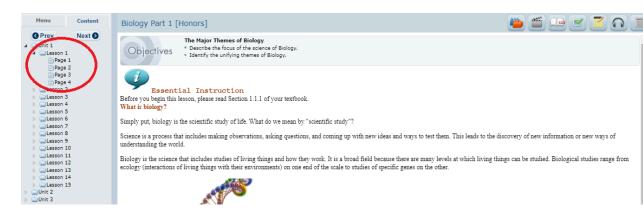
Missing assignments show up as 0% with "Attempts 1 of \_" with a submission date of 1 day after the due date. If you click on the 0% and see a pop-up says "There are no viewable attempts," you can confirm that it was not completed by the student. Learners can still use the course map/globe icon to navigate back to make up those older assignments to complete them.

### **Course Content:**

 From the main Edison landing page, click on the name of the course to expand the parts, then click the part you are interested in seeing.

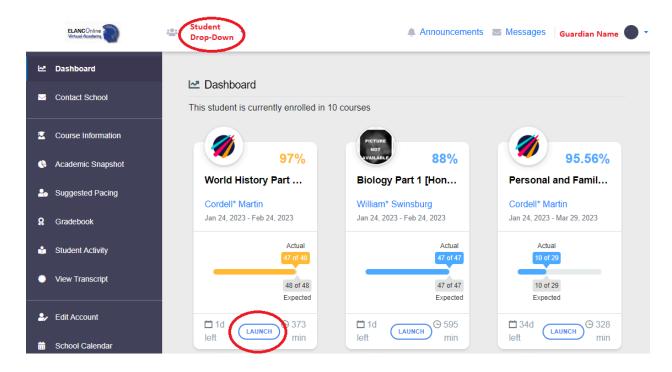


Open the unit, lesson, and page you want to view

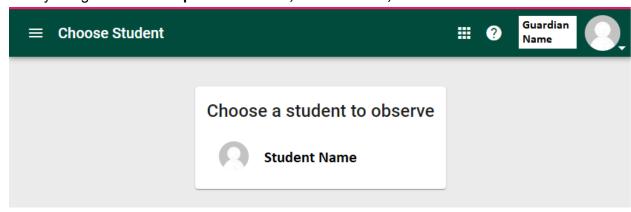


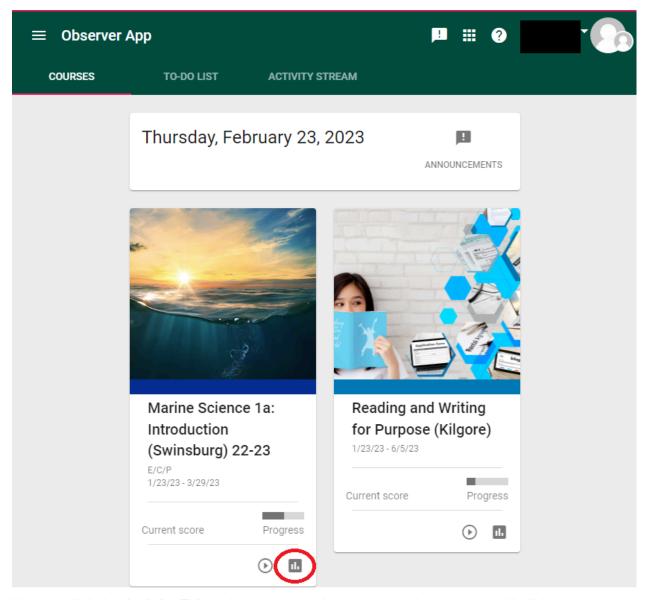
# eDynamic/Accelerate-Ed: View Assignments, Grades, and Course Content (full tutorial)

If you or your learner log into your <u>Genius</u> account, you should be able to hit the launch button for a course to get into the specific platform (Edison or eDynamic):

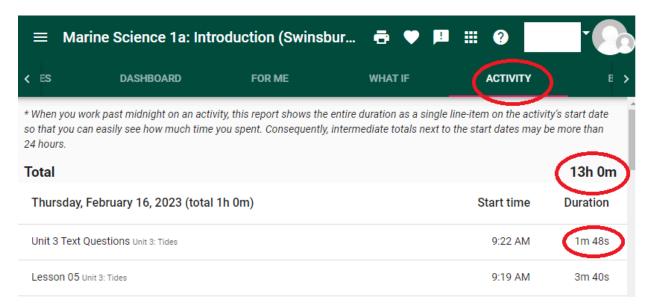


- \*Grades in Genius: Genius syncs with providers nightly, so we recommend continuing on to the provider itself (Edison/eDynamic/Accelerate-Ed) for accurate grades.
- \*Actual vs. Expected Assignments Pacing bar: Please ignore this bar, because auto-filled zeroes currently count as completed assignments in this calculation
- \*Minutes Report: Clicking "Student Activity" on the left side of the page will tell you how many minutes the learners has spent in each class per day.
  - eDynamic/Accelerate-Ed: Click on the student's name to observe, then click the bar chart to see assignment names, due dates, submission dates, and score. You can click on any assignment to see question details, submissions, and feedback.





 You can click the Activity Tab at the top to see time spent on the course and individual assignments

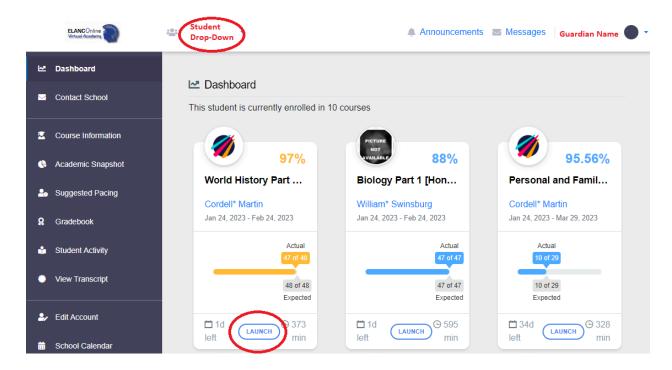


### **Course Content:**

• You can also click on the **activities icon** instead of the bar chart to see all the course activities.

# SchoolsPLP: View Assignments, Grades and Course Content (full tutorial)

If you or your learner log into your <u>SchoolsPLP Genius</u> account, you should be able to hit the launch button for a course to get into SchoolsPLP:



- \*Grades in Genius: Genius syncs with providers nightly, so we recommend continuing on to the provider itself (Edison/eDynamic/Accelerate-Ed) for accurate grades.
- \*Actual vs. Expected Assignments Pacing bar: Please ignore this bar, because auto-filled zeroes currently count as completed assignments in this calculation
- \*Minutes Report: Clicking "Student Activity" on the left side of the page will tell you how many minutes the learners has spent in each class per day.