Academics Division Update

Charles Carroll, Chief Academic Officer
Khechara Bradford, Assistant Superintendent of Curriculum & Instruction
February 14, 2017



Curriculum Conversations

Teachers' responses included a desire for more...

Collaborative
Opportunities
with Colleagues

Online Resources

Flexibility, Choices & Options

Aligned Assessments

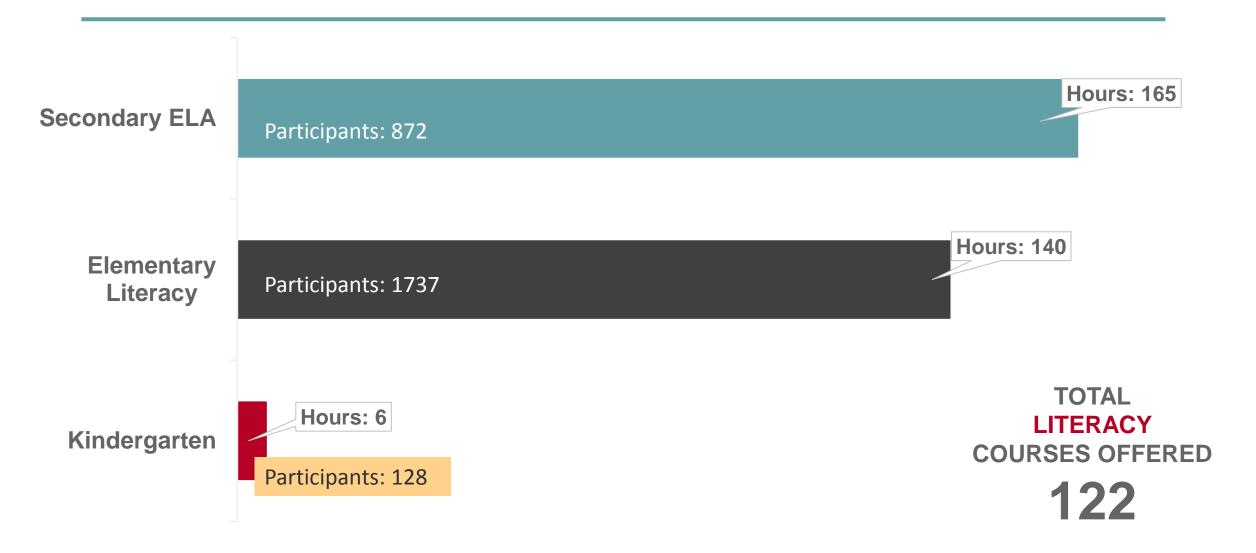
Online Spaces to Share Resources

Differentiation Resources

Teachers talked; we listened.

LITERACY Continuing Professional Education (CPE) Hours

August-Present



Literacy Initiatives

100% of all Fort Worth third graders will read on-level by 2025

- Literacy Conference
- Task Force
- 100x25 FWTX
- Achieve 3000







Ft Worth Independent School District

Implementation Highlights Report

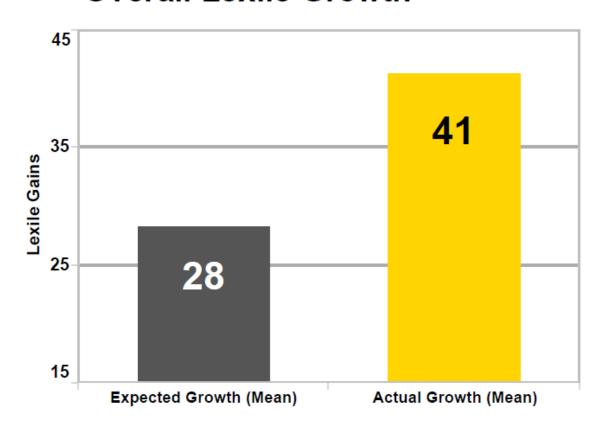
Evaluation Period	9/14/2016 - 1/4/2017
Number of Schools	81
Number of Active Users	27,775

Ft Worth Independent School District

Implementation Highlights Report

Evaluation Period	9/9/2016 - 1/4/2017
Number of Schools	48
Number of Active Users	38,668

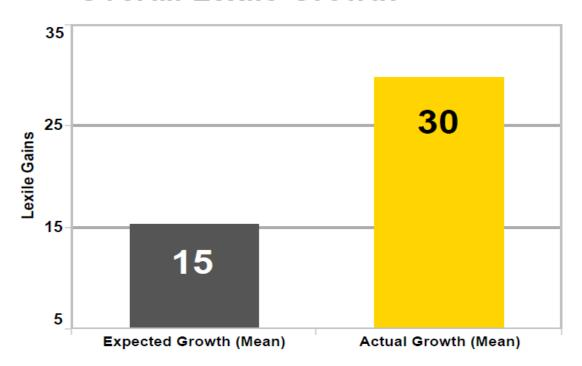
Overall Lexile Growth



Nearly 1.5X expected reading growth

On average, Achieve3000 students in Ft Worth Independent School District exceeded their expected Lexile growth by 13 points.

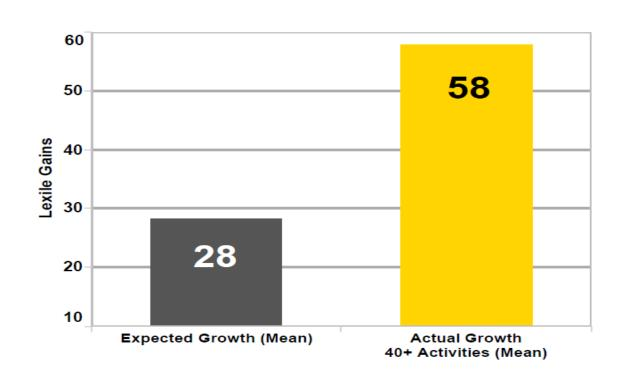
Overall Lexile Growth



2X expected reading growth

On average, Achieve3000 students in Ft Worth Independent School District exceeded their expected Lexile growth by 15 points.

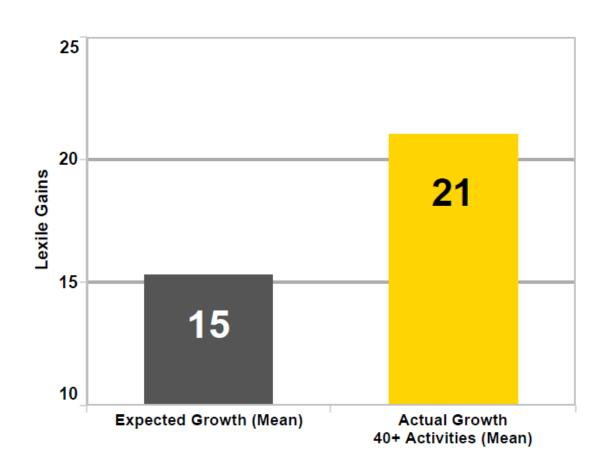
Lexile Gains Related to Frequency of Program Use for Ft Worth Independent School District Students



More than 2X expected reading growth

for students completing at least 40 activities

Students completing at least 40 activities exceeded the expected Lexile growth by an average of 30 points.

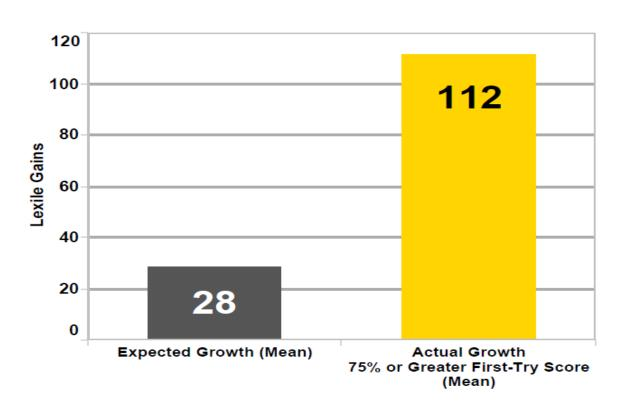


Nearly 1.5X expected reading growth

for students completing at least 40 activities

Students completing at least 40 activities exceeded the expected Lexile growth by an average of 6 points.

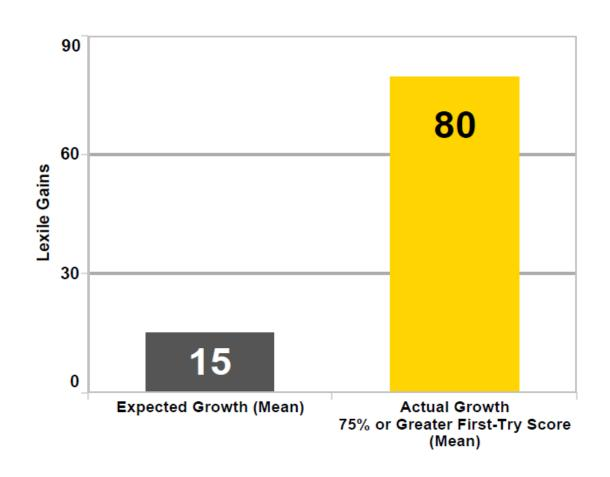
Lexile Gains Related to Quality of Program Use for Ft Worth Independent School District Students



4X expected reading growth

for students working within their instructional zone

Students scoring within their instructional zone (75% or greater) exceeded the expected Lexile growth by an average of 84 points.

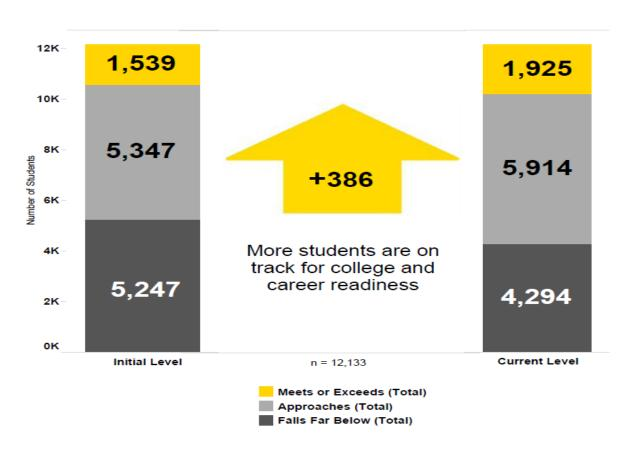


Nearly 5.5X expected reading growth

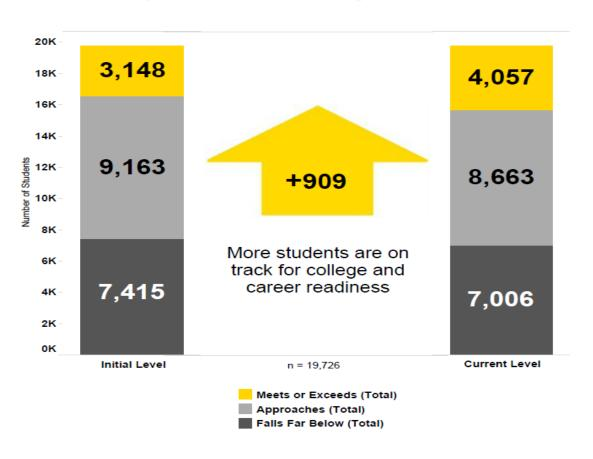
for students working within their instructional zone

Students scoring within their instructional zone (75% or greater) **exceeded the expected Lexile growth by an average of 65 points**.

Are my students on track for college and career readiness?



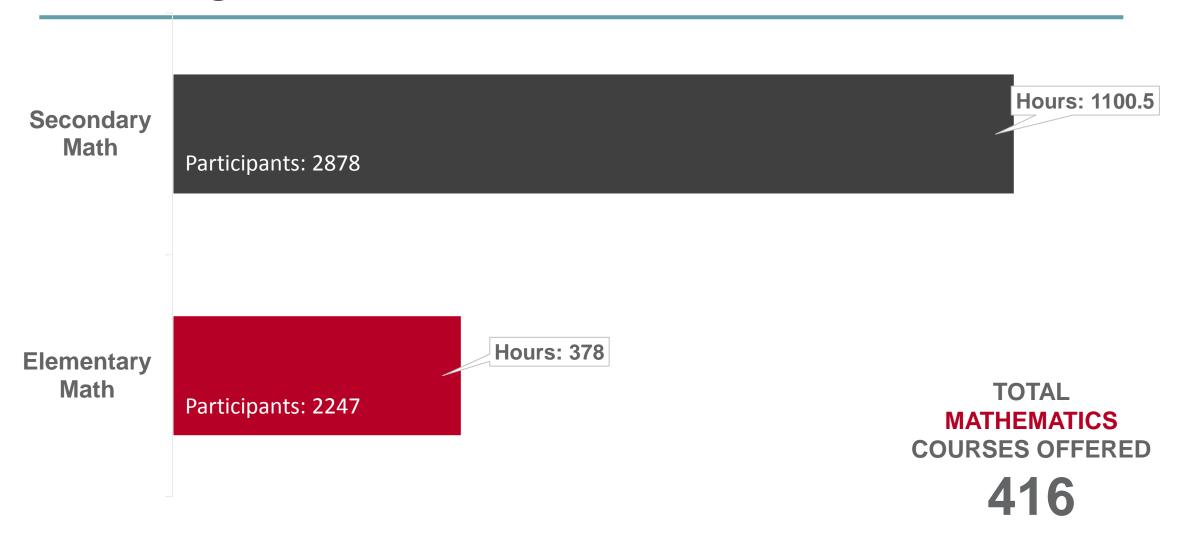
Are my students on track for college and career readiness?



MATHEMATICS

Continuing Professional Education (CPE) Hours

August-Present



Mathematics Initiatives

- e-Courses
- Task Force
- District Math Plan
- Monthly Principal Leadership Sessions



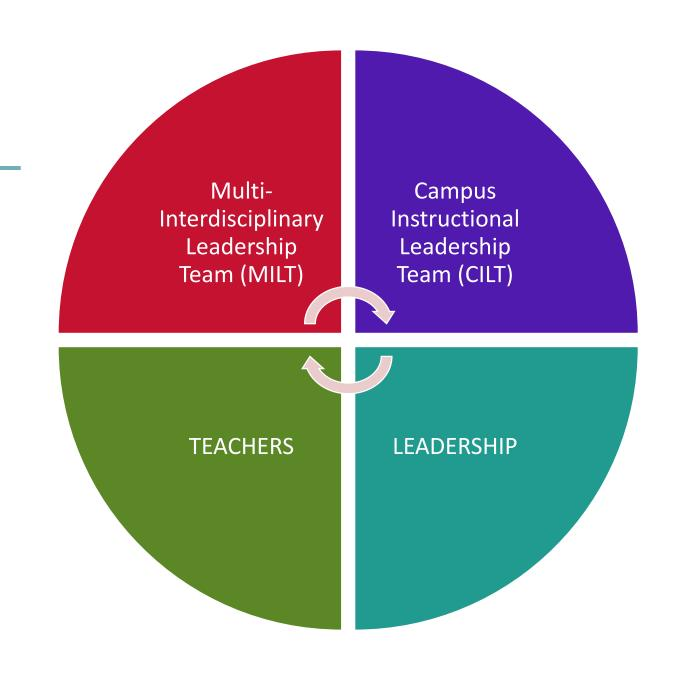
Professional Learning Communities

Professional learning that increases educator effectiveness and results for all students occurs within learning communities committed to continuous improvement, collective responsibility, and goal alignment.



Flexible Support Model

- Job-Embedded Professional Learning
 - PLCs
 - Content Support
 - Coaching
 - Data Analysis
 - Lesson Design/Cycle
 - Modeling
- Systems Development
- Systems Monitoring





Follow us on Facebook and Twitter @FortWorth_ISD