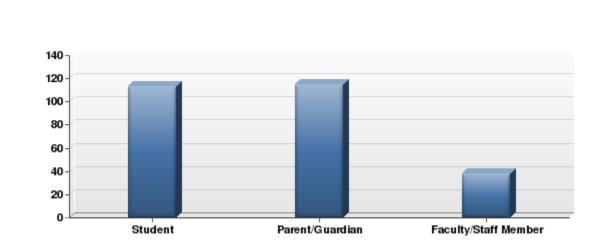
### Initial Report: Third Annual Lakeview FLY Survey Results

### Last Modified: 06/11/2012

Filter By: Lakeview

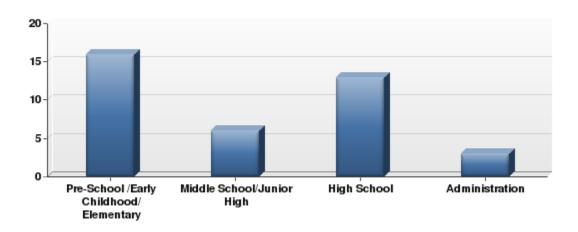


\_. (Select One)

1. I am

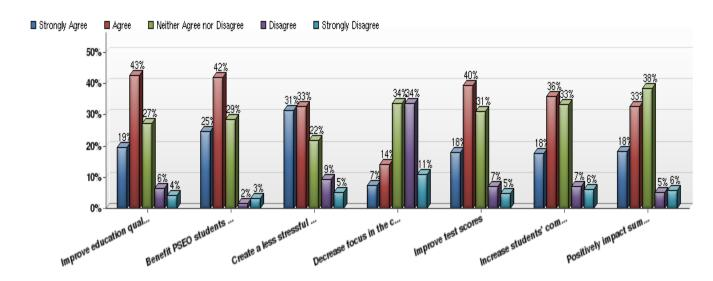
#	Answer	Response	%
1	Student	113	42%
2	Parent/Guardian	115	43%
3	Faculty/Staff Member	38	14%
	Total	266	100%

## 2. I work with students at the \_\_\_\_\_ level. (Select One)



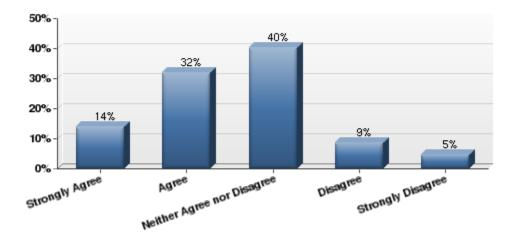
#	Answer	Response	%
1	Pre-School /Early Childhood/ Elementary	16	42%
2	Middle School/Junior High	6	16%
3	High School	13	34%
4	Administration	3	8%
	Total	38	100%

3. Please state your level of agreement on the following statements regarding the flexible learning year. I feel that the flexible learning year will...



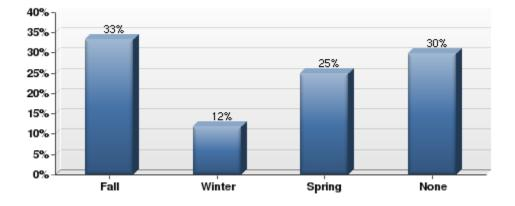
#	Question	Strongly Agree	Agree	Neither Agree nor Disagree	Disagree	Strongly Disagree	Responses	Mean
1	Improve education quality	51	112	71	17	11	262	3.67
2	Benefit PSEO students and students in college prep classes because of similar scheduling to colleges	65	110	75	4	8	262	3.84
3	Create a less stressful Christmas Break	81	84	56	24	13	258	3.76
4	Decrease focus in the classroom	19	36	86	86	28	255	2.73
5	Improve test scores	46	102	80	18	12	258	3.59
6	Increase students' comfort level with testing	46	93	86	18	16	259	3.52
7	Positively impact summer jobs	48	85	100	13	15	261	3.53

## 4. I feel that the flexible learning year positively impacts student extracurricular activities. Indicate your level of agreement.



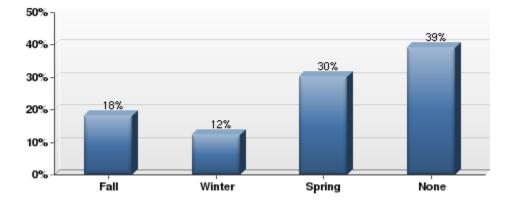
#	Answer	Response	%
1	Strongly Agree	37	14%
2	Agree	84	32%
3	Neither Agree nor Disagree	106	40%
4	Disagree	23	9%
5	Strongly Disagree	12	5%
	Total	262	100%

## 5. Most positively affected: (Select One)



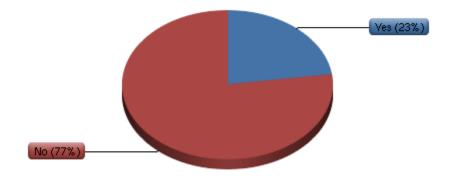
#	Answer	Response	%
1	Fall	88	33%
2	Winter	31	12%
3	Spring	66	25%
4	None	79	30%
	Total	264	100%

## 6. Most negatively affected: (Select One)



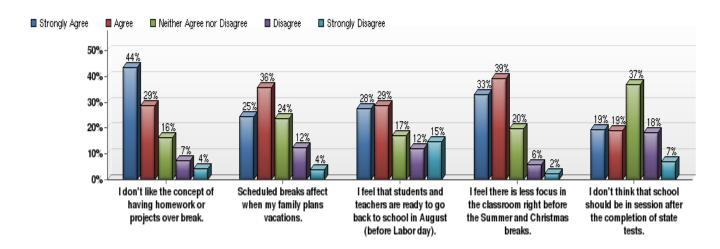
#	Answer	Response	%
1	Fall	48	18%
2	Winter	32	12%
3	Spring	79	30%
4	None	103	39%
	Total	262	100%

## 7. I participate in or attend the State Fair annually.



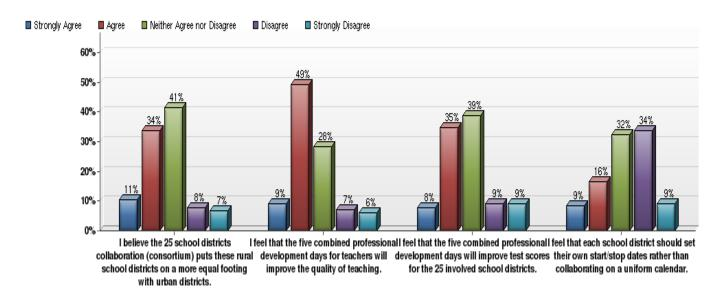
#	Answer	Response	%
1	Yes	60	23%
2	No	203	77%
	Total	263	100%

## 8. Please state your level of agreement on the following statements regarding breaks and vacations.



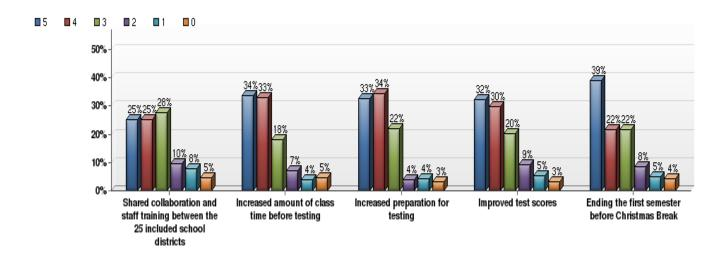
#	Question	Strongly Agree	Agree	Neither Agree nor Disagree	Disagree	Strongly Disagree	Responses	Mean
1	I don't like the concept of having homework or projects over break.	115	76	43	19	11	264	4.00
2	Scheduled breaks affect when my family plans vacations.	64	93	62	32	10	261	3.65
3	I feel that students and teachers are ready to go back to school in August (before Labor day).	72	75	45	31	38	261	3.43
4	I feel there is less focus in the classroom right before the Summer and Christmas breaks.	86	102	51	15	6	260	3.95
5	I don't think that school should be in session after the completion of state tests.	50	49	96	47	18	260	3.25

## 9. Please state your level of agreement on the following statements regarding the collaboration of the 25 school districts (Consortium).



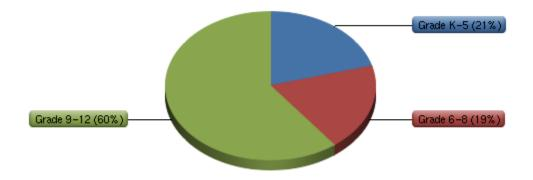
#	Question	Strongly Agree	Agree	Neither Agree nor Disagree	Disagree	Strongly Disagree	Responses	Mean
1	I believe the 25 school districts collaboration (consortium) puts these rural school districts on a more equal footing with urban districts.	16	51	63	12	10	152	3.34
2	I feel that the five combined professional development days for teachers will improve the quality of teaching.	14	75	43	11	9	152	3.49
3	I feel that the five combined professional development days will improve test scores for the 25 involved school districts.	12	53	59	14	14	152	3.23
4	I feel that each school district should set their own start/stop dates rather than collaborating on a uniform calendar.	13	25	49	51	14	152	2.82

10. Please rank the benefits of the Flexible-Learning Year initiative on a scale of 1 to 5. (1 meaning least beneficial and 5 meaning most beneficial. 0 indicates it is not a benefit at all.)



#	Question	5	4	3	2	1	0	Responses	Mean
1	Shared collaboration and staff training between the 25 included school districts	66	66	72	25	20	12	261	3.37
2	Increased amount of class time before testing	88	86	47	19	10	12	262	3.71
3	Increased preparation for testing	85	89	57	10	11	8	260	3.78
4	Improved test scores	84	77	53	24	14	8	260	3.65
5	Ending the first semester before Christmas Break	101	56	56	22	13	11	259	3.68

## 11. My grade level for the 2011/2012 school year is \_\_\_\_\_. (Select One)



#	Answer	Response	%
1	Grade K-5	23	21%
2	Grade 6-8	21	19%
3	Grade 9-12	67	60%
	Total	111	100%

12. I attend school in the \_\_\_\_\_ school district. (Select One)

#	Answer	Response	%
1	Adrian	0	0%
2	Brewster	0	0%
3	Canby	0	0%
4	Comfrey	0	0%
5	Edgerton	0	0%
6	Hendricks	0	0%
7	Hills-Beaver Creek	0	0%
8	Ivanhoe	0	0%
9	Jackson County Central	0	0%
10	Lakeview	113	100%
11	Luverne	0	0%
12	Lynd	0	0%
13	Marshall	0	0%
14	Millroy	0	0%
15	Minneota	0	0%
16	Mountain Lake	0	0%
17	Redwood Area	0	0%
18	Round Lake	0	0%
19	RTR	0	0%
20	Sleepy Eye	0	0%
21	Springfield	0	0%
22	Tracy Area	0	0%
23	Westbrook- Walnut Grove	0	0%
24	Windom	0	0%
25	Worthington	0	0%
	Total	113	100%

# 13. My student(s) primarily attend school in the \_\_\_\_\_ school district. (Select One)

#	Answer	Response	%
1	Adrian	0	0%
2	Brewster	0	0%
3	Canby	0	0%
4	Comfrey	0	0%
5	Edgerton	0	0%
6	Hendricks	0	0%
7	Hills-Beaver Creek	0	0%
8	Ivanhoe	0	0%
9	Jackson County Central	0	0%
10	Lakeview	115	100%
11	Luverne	0	0%
12	Lynd	0	0%
13	Marshall	0	0%
14	Milroy	0	0%
15	Minneota	0	0%
16	Mountain Lake	0	0%
17	Redwood Area	0	0%
18	Round Lake	0	0%
19	RTR	0	0%
20	Sleepy Eye	0	0%
21	Springfield	0	0%
22	Tracy Area	0	0%
23	Westbrook- Walnut Grove	0	0%
24	Windom	0	0%
25	Worthington	0	0%
	Total	115	100%

## 14. My primary employment is in the \_\_\_\_\_ school district. (Select

## One)

#	Answer	Response	%
1	Adrian	0	0%
2	Brewster	0	0%
3	Canby	0	0%
4	Comfrey	0	0%
5	Edgerton	0	0%
6	Hendricks	0	0%
7	Hills-Beaver Creek	0	0%
8	Ivanhoe	0	0%
9	Jackson County Central	0	0%
10	Lakeview	38	100%
11	Luverne	0	0%
12	Lynd	0	0%
13	Marshall	0	0%
14	Milroy	0	0%
15	Minneota	0	0%
16	Mountain Lake	0	0%
17	Redwood Area	0	0%
18	Round Lake	0	0%
19	RTR	0	0%
20	Sleepy Eye	0	0%
21	Springfield	0	0%
22	Tracy Area	0	0%
23	Westbrook- Walnut Grove	0	0%
24	Windom	0	0%
25	Worthington	0	0%
26	l work in 2 or more districts.	0	0%
	Total	38	100%