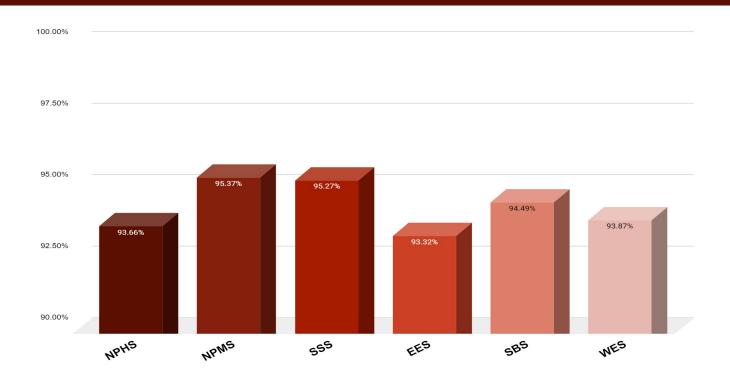
Our Data Informed Mindset The Starting Line For 2023-2024 Instruction

July 19, 2023





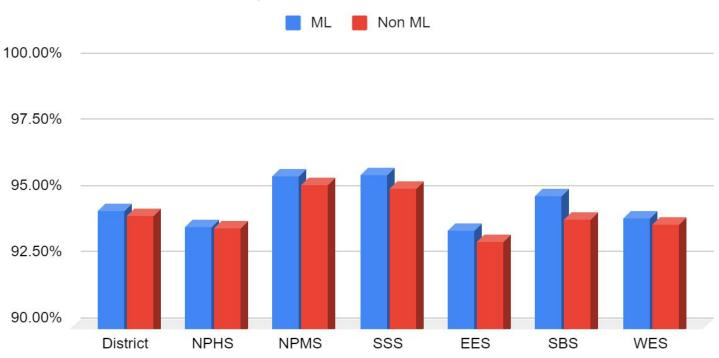
Attendance Rates by School





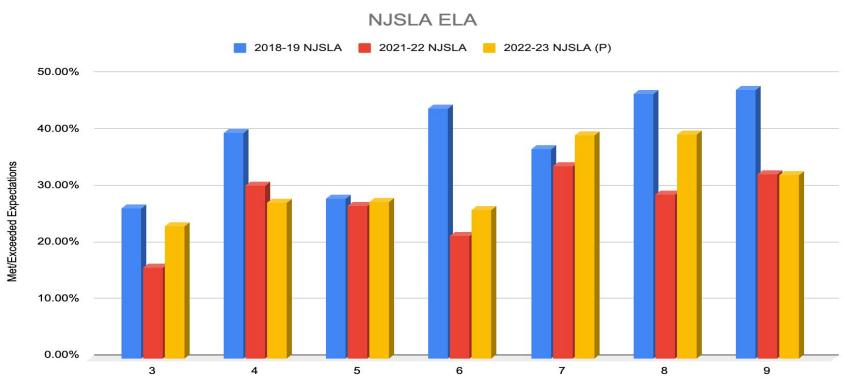
Attendance Rates by ML

ML compared to Non ML Students





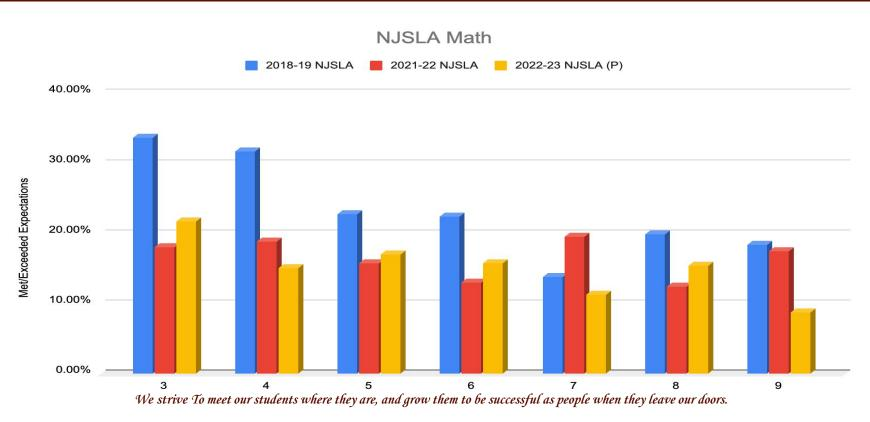
NJSLA **ELA** *Highlights*



We strive To meet our students where they are, and grow them to be successful as people when they leave our doors.



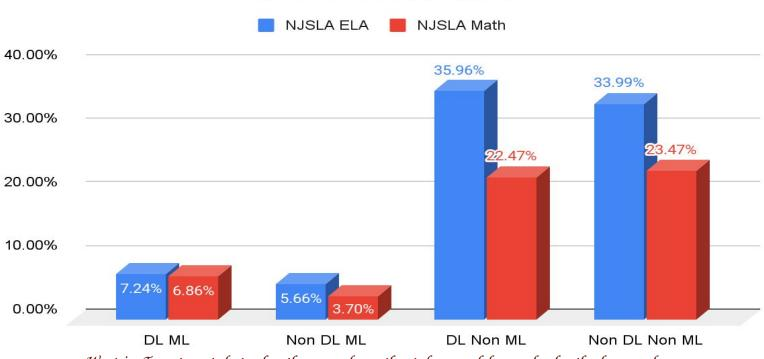
NJSLA **Math** *Highlights*





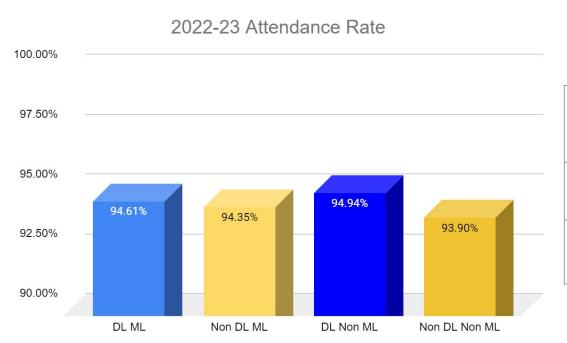
Dual Language Multi Language Learners Highlights







Dual Language Immersion Data: Attendance

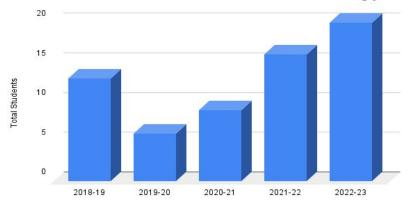


| | Multilingual Learners (ML) | Non-ML |
|----------------------|----------------------------------|--------|
| Dual Language | 94.61% | 94.94% |
| Non-Dual Language | 94.35% | 93.90% |

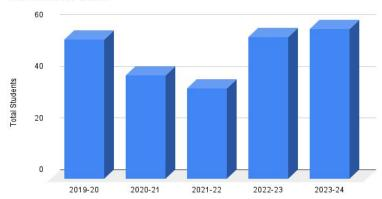


High School Concert Band Enrollment





HS Concert Band



100% retention rate again projected for the incoming Grade 9 class



Performing Arts Program Growth













Concurrent Enrollment

| RVCC Course Name | 2022-2023 Enrollment |
|-----------------------------------|----------------------|
| English Composition I and II | 13 |
| Precalculus I and II | 19 |
| Calculus I | 9 |
| Statistics I and II | 7 |
| Infants and Toddlers | 6 |
| Modern Dance I | 6 |
| Quantitative Reasoning | 10 |
| French Conversation & Composition | 5 |

North Plainfield High Students earn college credits while attending High School

To learn more about the Concurrent Enrollment Program, Please attend our virtual meeting on Wednesday, May 10 at 6:30pm

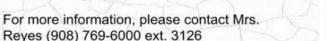
For Student, Parents & Families

Hosted by: Raritan Valley Community College, Early College Program

Virtual Meeting Zoom link:



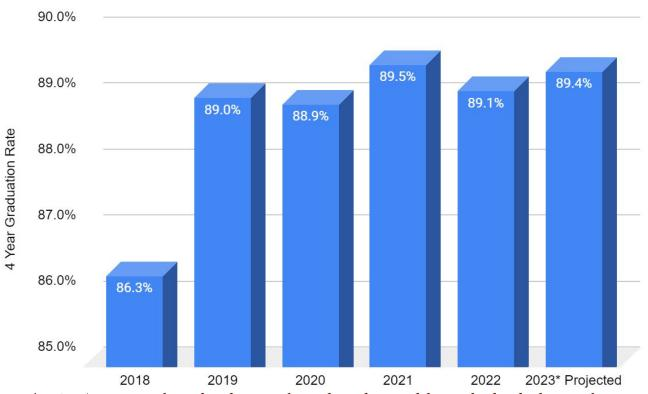








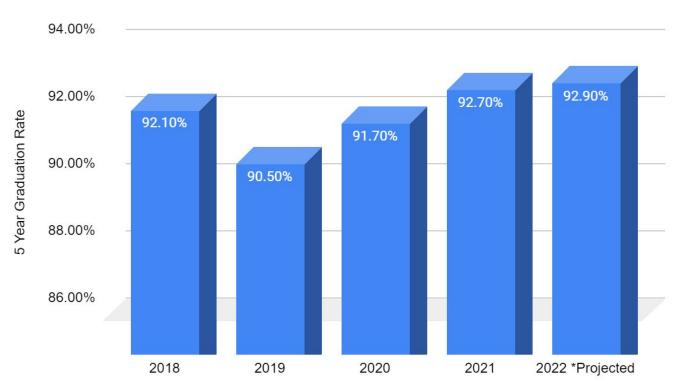
4 Year Graduation Rate



We strive To meet our students where they are, and grow them to be successful as people when they leave our doors.



5 Year Graduation Rate





Staff Demographics

- - 15% DECREASE - -

Spanish Speaking Student and Faculty Gap



| | % Spanish Speaking Staff | % Spanish Speaking Students | Difference | Change |
|-------|--------------------------|-----------------------------|------------|----------|
| 19-20 | 15.1% | 47.9% | 32.8% | Baseline |
| 22-23 | 22.9% | 50.7% | 27.8% | -15.2% |

Some Results...

15.2%

3-year gap decrease between Spanish speaking students and staff

Increased

substitute fill rates (Swing has filled <u>84%</u> of requests made)

92%

of staff have rated professional learning as conducive to their professional growth

87%

of new teachers offered employment have been retained <u>since 2019</u>





August Data Reporting & Next Steps



NJGPA Results

LinkIt Form A-C Results

District Goals for 2023-24