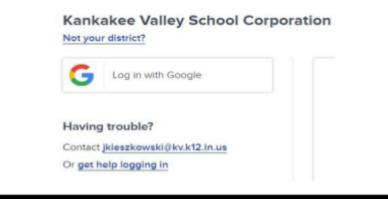
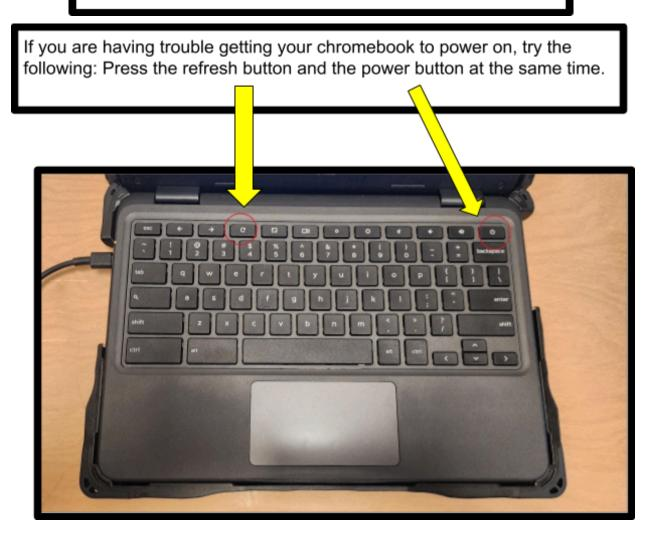
Go to the KV website at <u>https://www.kv.k12.in.us/</u>. Once there click SCHOOLS on the top right-hand side of the page, choose Kankakee Valley High School. You can also get directly to the Kankakee Valley High School website by going to <u>https://kvhs.kv.k12.in.us/</u>.

K	KANKAKEE VA CORPORATION	LLEY SCHOOL 1	Parents • Studen	tts * Staff * Quick Links *	۹	DISTRICT	SCHOOLS ,
	Food Services	Library-Media Center	New Students	Nurse's Corner			
K							



When accessing Schoology you must either go through the website or to <u>https://kv.schoology.com/home</u>. Login with Google.





It is best practice to keep your Chromebook up to date. Please follow the below steps to update your device:

- 1. Click the time in the lower right hand corner and then select the gear icon
- 2. Select "About Chrome OS" on the left hand side of the page the last item in the list
- 3. Select the "Check For Updates" button
- 4. Once finished downloading select the "Restart" button to reboot your device and apply the update

Updating your device can help with common issues and make sure it is up to date for testing!

If you plug in your charger and no light comes on, try the same fix while your charger is plugged in. Refresh and power button at the same time.



If you have forgotten your Google email or password you can find that information in Family Access. Go to the <u>Kankakee Valley</u> <u>School Website</u>, Parent Tab, then click on <u>Family Access Login</u>. Once you login you will click Online Forms on the left hand side. You will see the Student Password, click that and it will bring up the Username and Password.

Inline Registration	Step 1. Student Password (Require	ed)		1. Student Password	
Inline Forms	Kankakee Valley High School		View Put Scree	2. Compressioner assessor	
across	2			Previous Step Next Step	
radebook	Student Password Open	Fill Out Form			
ttendance	Phone Security PIN Open	Phone Security PIN Open SLOut Form		Close and Finish Later	
tudent info	New this year, each family must provide a PIN to identify themselves to the school district.		ssword with others, including siblings. I policy, and will result in disciplinary		
ood Service	Please use this form to create your PIN code. You can also use this for if you need to change your security PIN should it become compromised. Setting your PIN code for one child sets the PIN for all of your				
chedule					
iscipline	Children. Please click on next to view this information	w.			
ee lanagement	Emergency/Early Dismissal Open	Fill Out Form			
	Legal Custody Open Fill Out Form				

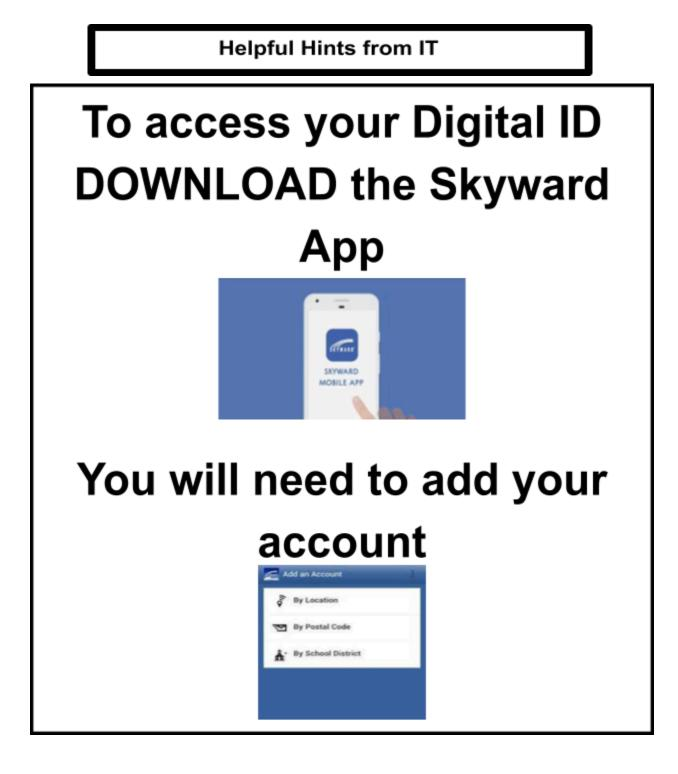
STUDENT ACCESS

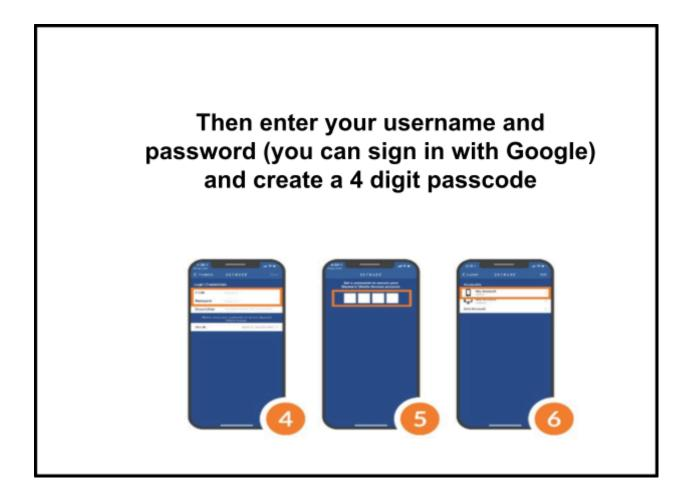
Below is the password for your child.

Please make sure your child knows their password before school starts.

Please make sure your child does not share this password with others, including siblings. Sharing passwords with others is violation of school policy, and will result in disciplinary action.

Username:	
Password:	Kv@





If you still need assistance reach out to the IT Dept. 219-956-3143 Ext: 2300