BOND ACCOUNTABILITY COMMITTEE

BOND PROJECTSTATUS REPORT

Reporting Package for BAC



August 2023

TABLE OF CONTENTS

Project Reports

| Tony Vandenberg Swimming Pool | | | | | 5 |
|---|----------------------------------|---------|------|-------|--------------------|
| Dave Kruger Lake Oswego High School - Phase 2: Outdoor CTE Lakeridge High School - Phase 2: Outdoor CTE Lake Oswego High School Science Labs Lakeridge High School Science Labs | | | | | 7 8 18 19 |
| Daniel Camacho Lakeridge Middle School Athletic Field Facility Palisades Elementary Renovations Playground & Garden Upgrades | | | | | 10 24 25 |
| Gabe Acosta Lake Oswego Middle School Replacement Uplands Elementary School Modular Classroom Modular | rs | | | | 21 22 |
| Diana Kessler Districtwide Flooring River Grove Elementary School Replacement | | | | | 27 28 |
| Program Cost Summary Project Report – By Cost Type Budget Transfers – Current Period | 11 (201) 12 (201) 15 (201) | 7 Bond) | & 30 | (2021 | Bond) |

The following reports are included in this package:

- Project Status Reports
- Program Cost Summary
- Project Report By Cost Type
- Budget Transfers Current Period

Financial data is real-time and includes transactions posted to e-Builder through August 31, 2023.

BOND ACCOUNTABILITY COMMITTEE

BOND PROJECTSTATUS REPORT



Inside the outdoor classoom at LHS...

2017 Capital Bond Program Projects

Swimming Pool
Lake Oswego High School: Phase II
Lakeridge High School: Phase II
LMS Athletic Field Facility

August 2023

Tony Vandenberg *Exectutive Director of Project Management*





Swimming Pool

Project Status Report

2017 Funding Swimming Pool

Project Manager Tony Vandenberg

Project CoordinatorBeth Starr

Repair or replace aging and under-sized pool and facility.

Status at a Glance:

| Status Item | As | Caution | Requires |
|--------------|---------|---------|------------|
| | Planned | | Resolution |
| Budget | X | | |
| Schedule | | X | |
| Stakeholders | X | | |
| Equity | X | | |
| | | | |

Legend:

| - | |
|---|------------------------------------|
| | Moving along well, no significant |
| ı | concerns at this time. |
| | Resolution may impact cost or |
| Į | schedule. |
| | Requires attention and resolution. |

Planning, Design, and Construction Schedule:

| | Start | Finish |
|-------------------|-------------|-------------|
| Initial Planning | 10/2018 | 4/2020 |
| Planning & Design | 9/2019 | Summer 2022 |
| Construction | Winter 2023 | 9/2024 |

Status Summary:

- The contractor continues with footings and floor slabs. Framing materials are being delivered and framing will begin in early September
- District and City are working with the cell tower operator to coordinate relocation of conduits at the overlook access
- The overall schedule is indicating a delay; however, the contractor has not yet submitted a claim for additional time and continues to try to make up time

Project Manager's Notes:

Schedule remains in caution.

Design Team:

Scott Edwards & Associates

Construction Team:

Triplett Wellman, Inc.

Dave KrugerSenior Project Manager





LOHS Outdoor CTE LHS School Outdoor CTE

Project Status Reports

2017 Funding Lake Oswego High School: Phase 2 Outdoor CTE

Project Manager
Dave Kruger

Project Coordinator Jamie Harwood

Creation of Outdoor Learning Spaces.

Status at a Glance:

| Status Item | As | Caution | Requires |
|--------------|---------|---------|------------|
| | Planned | | Resolution |
| Budget | X | | |
| Schedule | X | | |
| Stakeholders | X | | |
| Equity | X | | |

Legend:

| Moving along well, no significant concerns at this time. |
|--|
| Resolution may impact cost or schedule. |
| Requires attention and resolution. |

Design and Construction Schedule: Outdoor CTE (Phase II)

| | Start | Finish |
|--------------|--------|--------|
| Design | 2/2020 | 8/2022 |
| Construction | 3/2023 | 8/2023 |

Status Summary:

- Mechanical, electrical, and plumbing for greenhouse have been installed
- Outdoor classroom is complete with cabinet, white board, TV monitor, and benches installed
- Landscaping is finished and irrigation has been installed; additional landscape area has been installed at east end of project
- Raised bed planter boxes have been installed and garden areas are being installed
- Solar flower has been installed and turned on to rotate with the sun
- Solar flower concrete pedestal has been completed with stone finished and anti-graffiti coating installed
- Clean-up has been completed and all asphalt and curbs have been installed
- · Handrails and guardrails are being installed

Project Manager's Notes:

- Two electric vehicle car charging stations have been installed
- Substantial completion is scheduled for September 1, 2023
- Punch lists have been provided and are being resolved
- Final inspections are ongoing

Design Team:

IBI Group

Construction Team:

First Cascade Corporation

2017 FundingLakeridge High School: Phase 2 Outdoor CTE

Project Manager
Dave Kruger

Project Coordinator Jamie Harwood

Creation of Outdoor Learning Spaces.

Status at a Glance:

| Status Item | As | Caution | Requires |
|--------------|---------|---------|------------|
| | Planned | | Resolution |
| Budget | X | | |
| Schedule | X | | |
| Stakeholders | X | | |
| Equity | X | | |

Legend:

| Moving along well, no significant concerns at this time. |
|--|
| Resolution may impact cost or |
| schedule. |
| Requires attention and resolution. |

Design and Construction Schedule:

| | Start | Finish |
|--------------|---------|--------|
| Design | 2/2020 | 8/2022 |
| Construction | 11/2022 | 6/2023 |

Status Summary:

- Greenhouse structure is installed and mechanical, electrical, and plumbing has been completed
- Landscaping has been planted and irrigation has been installed; additional landscape area has been installed at east end of project
- Solar flower has been installed and turned on to rotate with the sun

Project Manager's Notes:

- Substantial Completion August 18, 2023
- Punch lists have been provided and are being resolved
- A divider wall is being installed in Classroom D27, adjacent to the library, creating Classroom D27B. Final inspections are being completed



Design Team:

IBI Group

Construction Team:

2KG Contractors, Inc.

Daniel CamachoSenior Project Manager





Lakeridge Middle School Athletic Field Facility

Project Status Report

2017 FundingLakeridge Middle School Athletic Field Facility

Project Manager Daniel Camacho

Project Coordinator Jamie Harwood

Creation of state of the art sports fields and running track.

Status at a Glance:

| Status Item | As | Caution | Requires |
|--------------|---------|---------|------------|
| | Planned | | Resolution |
| Budget | X | | |
| Schedule | X | | |
| Stakeholders | X | | |
| Equity | X | | |

Legend:

| Moving along well, no significant concerns at this time. |
|--|
| Resolution may impact cost or schedule. |
| Requires attention and resolution. |

Design and Construction Schedule:

| | Start | Finish |
|--------------|--------|---------|
| Design | 6/2021 | 10/2022 |
| Construction | 2/2023 | 9/2023 |

Status Summary:

- Construction began in February 2023 and continues as scheduled
- Current site activity includes:
 - Installation of field turf has been completed
 - Installation of track surfaces has been completed
 - Seeding of grassy areas is in progress
 - Track surface striping to follow seeding
- Substantial completion September 22, 2023



Design Team:Cameron McCarthy

Construction Team:

Benchmark Contracting

Program Cost Summary 2017 Capital Bond Program

LOSD 2021

Building our future, together

| Project Name | Original Budget | Approved Budget Changes | Current Budget | Current Committ- ments | Actuals Approved | Estimate at Completion | Forecasted Over/(Under) |
|---|--------------------|----------------------------|-------------------|------------------------------|---------------------|---------------------------|----------------------------|
| Forest Hills Elementary | 5,240,832 | (1,821,271) | 3,419,561 | 3,419,561 | 3,419,561 | 3,419,561 | 0 |
| Hallinan Elementary | 8,720,072 | 4,375,276 | 13,095,348 | 13,095,348 | 13,095,348 | 13,095,348 | 0 |
| Lake Grove Elementary | 4,904,808 | (1,513,520) | 3,391,288 | 3,391,288 | 3,391,288 | 3,391,288 | 0 |
| Lake Oswego High | 5,691,271 | (3,112,674) | 2,578,597 | 2,578,597 | 2,549,581 | 2,578,597 | 0 |
| Lake Oswego High: Phase 2 | 0 | 5,804,797 | 5,804,797 | 5,711,912 | 5,367,358 | 5,804,797 | 0 |
| Lake Oswego Jr. High | 6,144,499 | 715,328 | 6,859,827 | 6,859,827 | 6,859,827 | 6,859,827 | 0 |
| Lakeridge High | 6,041,656 | (1,613,271) | 4,428,385 | 4,428,385 | 4,400,442 | 4,428,385 | 0 |
| Lakeridge High: Phase 2 | 0 | 8,417,337 | 8,417,337 | 8,328,602 | 8,043,286 | 8,417,337 | 0 |
| Lakeridge Middle School (inc. Photovoltaic Solar Array) | 82,270,000 | 3,746,570 | 86,016,570 | 86,010,586 | 86,010,586 | 86,016,570 | 0 |
| Lakeridge Middle School Athletic Field Facility | 0 | 5,000,000 | 5,000,000 | 4,948,177 | 4,520,389 | 5,000,000 | 0 |
| Oak Creek Elementary | 16,127,218 | (2,434,945) | 13,692,273 | 13,692,273 | 13,692,273 | 13,692,273 | 0 |
| Program Costs | 9,000,000 | (2,184,656) | 6,815,344 | 6,038,303 | 6,038,303 | 6,339,404 | (475,941) |
| River Grove Elementary | 3,088,862 | 893,069 | 3,981,931 | 3,981,931 | 3,981,931 | 3,981,931 | 0 |
| Safety & Security Improvements (includes sec. vestibules) | 3,837,732 | (874,756) | 2,962,976 | 2,962,976 | 2,892,099 | 2,962,976 | 0 |
| Swimming Pool | 7,000,000 | 9,250,000 | 16,250,000 | 4,799,768 | 4,799,768 | 16,250,000 | 0 |
| Tech Bldg at 2477 Country Club Road | 2,273,968 | (2,269,437) | 4,531 | 4,531 | 4,531 | 4,531 | 0 |
| Technology Infrastructure | 12,845,000 | 1,588,130 | 14,433,130 | 14,433,130 | 14,419,981 | 14,433,130 | 0 |
| Uplands Elementary | 3,921,996 | 4,238,378 | 8,160,374 | 8,160,374 | 8,160,374 | 8,160,374 | 0 |
| Westridge Elementary | 9,892,086 | 4,187,799 | 14,079,885 | 14,079,885 | 14,079,885 | 14,079,885 | 0 |
| Westridge Brick Replacement | 0 | 107,848 | 107,848 | 107,848 | 76,840 | 107,848 | 0 |
| Grand Totals | 187,000,000 | 32,500,000 | 219,500,000 | 207,033,299 | 205,803,648 | 219,024,059 | (475,941) |

Project Report By Cost Type 2017 Capital Bond Program



| Project Name | Original Budget | Approved Budget Changes | Current Budget | Current Committments | Actuals Approved |
|---|-----------------|----------------------------|-------------------|-------------------------|---------------------|
| Forest Hills Elementary | 5,240,832 | (1,821,271) | 3,419,561 | 3,419,561 | 3,419,561 |
| Hallinan Elementary | 8,720,072 | 4,375,276 | 13,095,348 | 13,095,348 | 13,095,348 |
| Lake Grove Elementary | 4,904,808 | (1,513,520) | 3,391,288 | 3,391,288 | 3,391,288 |
| Lake Oswego High: Phase I | 5,691,271 | (3,112,674) | 2,578,597 | 2,578,597 | 2,549,581 |
| Lake Oswego High: Phase II | 0 | 5,804,797 | 5,804,797 | 5,711,912 | 5,367,358 |
| Cost Type with Description: 10 - Construction | 0 | 5,418,627 | 5,418,627 | 5,418,627 | 5,084,840 |
| Cost Type with Description: 20 - Project Contingencies | 0 | 32,857 | 32,857 | 0 | 0 |
| Cost Type with Description: 30 - Professional Services | 0 | 82,053 | 82,053 | 71,016 | 60,249 |
| Cost Type with Description: 40 - Owner's Costs | 0 | 271,260 | 271,260 | 222,269 | 222,269 |
| Lake Oswego Jr. High | 6,144,499 | 715,328 | 6,859,827 | 6,859,827 | 6,859,827 |
| Lakeridge High: Phase I | 6,041,656 | (1,613,271) | 4,428,385 | 4,428,385 | 4,400,442 |
| Lakeridge High: Phase II | 0 | 8,417,337 | 8,417,337 | 8,328,602 | 8,043,286 |
| Cost Type with Description: 10 - Construction | 0 | 7,902,170 | 7,902,170 | 7,902,170 | 7,629,259 |
| Cost Type with Description: 20 - Project Contingencies | 0 | 60,851 | 60,851 | 0 | 0 |
| Cost Type with Description: 30 - Professional Services | 0 | 110,681 | 110,681 | 84,295 | 71,890 |
| Cost Type with Description: 40 - Owner's Costs | 0 | 343,636 | 343,636 | 342,137 | 342,137 |

continued..

Project Report By Cost Type 2017 Capital Bond Program



Building our future, together

| Project Name | Original Budget | Approved Budget Changes | Current Budget | Current Committments | Actuals Approved |
|--|-----------------|----------------------------|-------------------|-------------------------|---------------------|
| Lakeridge Middle School (inc. Photovoltaic Solar Array) | 82,270,000 | 3,746,570 | 86,016,570 | 86,010,586 | 86,010,586 |
| Lakeridge Middle School Athletic Field Facility | 0 | 5,000,000 | 5,000,000 | 4,948,177 | 4,520,389 |
| Cost Type with Description: 10 - Construction | 0 | 3,950,079 | 3,950,079 | 3,950,079 | 3,583,304 |
| Cost Type with Description: 20 - Project Contingencies | 0 | 48,775 | 48,775 | 0 | 0 |
| Cost Type with Description: 30 - Professional Services | 0 | 432,156 | 432,156 | 432,156 | 371,143 |
| Cost Type with Description: 40 - Owner's Costs | 0 | 568,990 | 568,990 | 565,942 | 565,942 |
| Oak Creek Elementary | 16,127,218 | (2,434,945) | 13,692,273 | 13,692,273 | 13,692,273 |
| Program Costs | 9,000,000 | (2,184,656) | 6,815,344 | 6,038,303 | 6,038,303 |
| Cost Type with Description: 20 - Project Contingencies | 1,635,921 | (1,159,981) | 475,941 | 0 | 0 |
| Cost Type with Description: 30 - Professional Services | 1,319,856 | (393,363) | 926,493 | 854,478 | 832,081 |
| Cost Type with Description: 40 - Owner's Costs | 6,044,223 | (631,312) | 5,412,911 | 5,183,825 | 5,206,222 |
| River Grove Elementary | 3,088,862 | 893,069 | 3,981,931 | 3,981,931 | 3,981,931 |
| Safety & Security (inc. Secure Vestibules) | 3,837,732 | (874,756) | 2,962,976 | 2,962,976 | 2,892,099 |
| Swimming Pool | 7,000,000 | 9,250,000 | 16,250,000 | 4,799,768 | 4,799,768 |
| Cost Type with Description: 10 - Construction | 4,682,274 | 11,191,476 | 15,873,750 | 4,423,517 | 4,423,517 |
| Cost Type with Description: 20 - Project Contingencies | 702,341 | (702,341) | 0 | 0 | 0 |
| Cost Type with Description: 30 - Professional Services | 907,846 | (547,019) | 360,827 | 360,827 | 360,827 |
| Cost Type with Description: 40 - Owner's Costs | 707,539 | (692,115) | 15,424 | 15,424 | 15,424 |

continued...

Project Report By Cost Type 2017 Capital Bond Program



| Project Name | Original Budget | Approved Budget Changes | Current Budget | Current Committments | Actuals Approved |
|---------------------------------------|-----------------|----------------------------|-------------------|-------------------------|---------------------|
| Tech Bldg. / 2477 Country Club Rd. | 2,273,968 | (2,269,437) | 4,531 | 4,531 | 4,531 |
| Technology Infrastructure | 12,845,000 | 1,588,130 | 14,433,130 | 14,433,130 | 14,419,981 |
| Uplands Elementary | 3,921,996 | 4,238,378 | 8,160,374 | 8,160,374 | 8,160,374 |
| Westridge Elementary | 9,892,086 | 4,187,799 | 14,079,885 | 14,079,885 | 14,079,885 |
| Westridge Brick Replacement | 0 | 107,848 | 107,848 | 107,848 | 76,840 |
| | | | | | |
| Grand Totals | 187,000,000 | 32,500,000 | 219,500,000 | 207,033,299 | 205,803,648 |

Budget Transfers Current Period 2017 Capital Bond Program




| Project | Description | Transfer Amount | Current Budget | Estimate at Completion | Forecasted Over/ (Under) |
|-------------------|--|--------------------|-------------------|---------------------------|--------------------------------|
| Program Costs | Transfer to Safety & Security to fund perimeter fencing at LMS T&F | (70,212) | 6,815,344 | 6,339,404 | (475,941) |
| Safety & Security | Transfer from Program Costs to fund perimeter fencing at LMS T&F | 70,212 | 1,173,952 | 1,173,952 | 0 |

BOND ACCOUNTABILITY COMMITTEE

BOND PROJECTSTATUS REPORT

Reporting Package for BAC



Palisades Renovations





2021 Capital Bond Program Projects

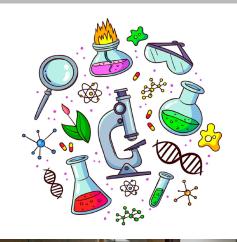
Districtwide Flooring
Lake Oswego High School Science Labs
Lakeridge High School Science Labs
Lake Oswego Middle School Replacement
Palisades Elementary Renovations
Playground & Garden Upgrades
River Grove Elementary School Replacement
Uplands Elementary School Classroom Modulars


August 2023


Dave KrugerSenior Project Manager











Lake Oswego High School Science Labs Lakeridge High School Science Labs

Project Status Report

2021 FundingLake Oswego High School Science Labs

Project Manager
Dave Kruger

Project CoordinatorTBD

Renovation of Science Rooms at Lake Oswego High School

Status at a Glance:

| Status Item | As Planned | Caution | Requires Resolution |
|--------------|---------------|---------|------------------------|
| Budget | X | | |
| Schedule | X | | |
| Stakeholders | X | | |
| Equity | X | | |

Legend:

| Moving along well, no significant concerns at this time. |
|--|
| Resolution may impact cost or schedule. |
| Requires attention and resolution. |

Design and Construction Schedule:

| | Start | Finish |
|--------------|--------|---------|
| Design | 5/2023 | 12/2023 |
| Construction | 6/2024 | 8/2024 |

Status Summary:

• There have been two meetings with LOSD administration, Bond Department, and Arcadis IBI Group. More meetings are being scheduled to define design direction and scope

Project Manager's Notes:

- The renovation projects at both high schools are planned to bid to GCs in the early spring of 2024; construction scheduled for summer of 2024
- A possible phasing may take place with work scheduled for completion over two summers

Design Team:

Arcadis | IBI Group

Construction Team:

TBD

2021 FundingLakeridge High School Science Labs

Project ManagerDave Kruger

Project CoordinatorTBD

Renovation of Science Rooms at Lakeridge High School

Status at a Glance:

| Status Item | As | Caution | Requires |
|--------------|---------|---------|------------|
| | Planned | | Resolution |
| Budget | X | | |
| Schedule | X | | |
| Stakeholders | X | | |
| Equity | X | | |

Legend:

| Moving along well, no significant concerns at this time. |
|--|
| Resolution may impact cost or schedule. |
| Requires attention and resolution. |

Design and Construction Schedule:

| | Start | Finish |
|--------------|--------|---------|
| Design | 5/2023 | 12/2023 |
| Construction | 6/2024 | 8/2024 |

Status Summary:

• There have been two meetings with LOSD administration, Bond Department, and Arcadis IBI Group. More meetings are being scheduled to define design direction and scope

Project Manager's Notes:

- The renovation projects at both high schools are planned to bid to GCs in the early spring of 2024; construction scheduled for summer of 2024
- A possible phasing may take place with work scheduled for completion over two summers

Design Team:

Arcadis | IBI Group

Construction Team:

TBD

Gabe AcostaSenior Project Manager





Lake Oswego Middle School Uplands Elementary School Classroom Modulars

Project Status Report

2021 Funding Lake Oswego Middle School Replacement Project

Project ManagerGabe Acosta

Project Coordinator Jamie Harwood

Replacement of buildings and site redevelopment of the Lake Oswego Middle School campus.

Status at a Glance:

| Status Item | As Planned | Caution | Requires Resolution |
|--------------|---------------|---------|------------------------|
| Budget | | X | |
| Schedule | X | | |
| Stakeholders | X | | |
| Equity | X | | |

Legend:

| Moving along well, no significant concerns at this time. |
|--|
| Resolution may impact cost or schedule. |
| Requires attention and resolution. |

Design and Construction Schedule:

| | Start | Finish |
|--------------|--------|-------------|
| Design | 2/2022 | Summer 2023 |
| Construction | 6/2024 | 8/2026 |

Status Summary:

- Design continues and is currently in the construction documents phase
- Design team is working towards bid set documents and including deductive alternates
- Documents have been submitted to the City for permitting and coordination continues for a smooth permit review
- The Select List of General Contractors (bidders) has been established and the team anticipates bidding on the project this fall
- Hazardous materials report is complete, and the abatement scope will also bid in the fall

Project Manager's Notes:

- Team has incorporated lessons learned from past projects to improve permitting process
- Alternates will be included in the bidding documents to achieve the target construction budget and to obtain competitive pricing
- Design and permit phases are on schedule and will allow for early procurement of materials and equipment

Design Team:
BRIC Architecture **Construction Team**:
TBD

2021 FundingUplands Elementary School Classroom Modulars

Project ManagerGabe Acosta

Project Coordinator Jamie Harwood

Installation of modular classroom facilities around Uplands Elementary School to house Lake Oswego Junior High School students during demolition of Lake Oswego Junior High and construction of Lake Oswego Middle School.

Status at a Glance:

| Status Item | As Planned | Caution | Requires Resolution |
|--------------|---------------|---------|------------------------|
| Budget | X | | |
| Schedule | X | | |
| Stakeholders | X | | |
| Equity | X | | |

Legend:

| Moving along well, no significant |
|------------------------------------|
| concerns at this time. |
| Resolution may impact cost or |
| schedule. |
| Requires attention and resolution. |

Design and Construction Schedule:

| | Start | Finish |
|--------------|--------|--------|
| Design | 4/2022 | 4/2023 |
| Construction | 6/2023 | 9/2023 |

Status Summary:

- Scope includes site work, asphalt bus loop around the building, and placement of six modular buildings, including a makerspace for the River Grove students
- General Contractor has completed most of the work and has begun demobilization from the site
- Landscaping and punchlist activities will continue through early September
- *Modern Building Systems* has placed all the modular buildings ahead of schedule and is beginning the installation of the prefabricated ramps and stairs

Project Manager's Notes:

• General Contractor and *Modern Building Systems* are ahead of schedule. Makerspace module is on schedule to open for River Grove staff and students this year

Design Team:

BRIC Architecture

Construction Team:

Par-Tech Construction, Inc.

Daniel CamachoSenior Project Manager





Palisades Elementary Renovations Playground & Garden Upgrades

Project Status Reports

2021 FundingPalisades Elementary Renovations

Project Manager Daniel Camacho

Project Coordinator Jamie Harwood

Deferred maintenance renovation with Safety & Security, STEM/STEAM space, and Seismic Upgrades.

Status at a Glance:

| Status Item | As Planned | Caution | Requires Resolution |
|--------------|---------------|---------|------------------------|
| Budget | X | | |
| Schedule | | X | |
| Stakeholders | X | | |
| Equity | X | | |

Legend:

| Moving along well, no significant concerns at this time. |
|--|
| Resolution may impact cost or schedule. |
| Requires attention and resolution. |

Design and Construction Schedule:

| | Start | Finish |
|--------------|--------|---------|
| Design | 7/2022 | 10/2022 |
| Permitting | 9/2022 | 1/2023 |
| Construction | 6/2023 | 8/2023 |

Status Summary:

Recently completed tasks include:

- gym/physical education office: seismic upgrades, wall painting, clean-up, gym office carpet installed
- classroom #31: carpet, paint, clean-up
- hallway: seismic upgrades by gym wall, painting, clean-up
- new transformer and switchgear
- kitchen: new flooring, walk-in cooler & freezer, kitchen hood installed

Current site activity includes:

- mechanical equipment start-up
- electrical: connections to new equipment and installation of new panels
- installation of future chiller lines
- kitchen equipment installation
- re-roofing

Phase 2 renovations scheduled for summer of 2024

Design Team:

Soderstrom Architects

Construction Team:

2KG Contractors, Inc.

Project Manager Daniel Camacho

Project CoordinatorTBD

2021 FundingPlayground & Garden Upgrades

Upgrading playgrounds and gardens for accessibility, innovation, and sustainability.

Status at a Glance:

| Status Item | As Planned | Caution | Requires Resolution |
|--------------|---------------|---------|------------------------|
| Budget | X | | |
| Schedule | X | | |
| Stakeholders | X | | |
| Equity | X | | |

Legend:

| Moving along well, no significant concerns at this time. |
|--|
| Resolution may impact cost or schedule. |
| Requires attention and resolution. |

Design and Construction Schedule:

| | Start | Finish |
|--------------|--------|--------|
| Design | 4/2022 | 1/2023 |
| Construction | 6/2023 | 8/2023 |

Status Summary:

- Native garden at Palisades Elementary
 - majority of work has been completed
 - planting is the only pending work and is dependent on cooler weather
 - estimated completion date is October 20, 2023
- Garden beds at Palisades Elementary
 - gravel pad and bed installation has been completed
 - irrigation connection is pending
 - end of August 2023 completion
- Playground equipment at Palisades Elementary
 - playground installation has been completed





Reporting Status Period: August 2023

Design Team: TBD

Construction Team:

Grasstains, LLC

Diana Kessler Senior Project Manager





Districtwide Flooring River Grove Elementary School Replacement

Project Status Report

2021 FundingDistrictwide Flooring

Project Manager
Diana Kessler
Project Coordinator
Jamie Harwood

Districtwide replacement of flooring in specific areas of school buildings.

Status at a Glance:

| Status Item | As | Caution | Requires |
|--------------|---------|---------|------------|
| | Planned | | Resolution |
| Budget | X | | |
| Schedule | X | | |
| Stakeholders | X | | |
| Equity | X | | |

Legend:


| Moving along well, no significant concerns at this time. |
|--|
| Resolution may impact cost or schedule. |
| Requires attention and resolution. |

Construction Schedule:

| | Start | Finish |
|--------------|-------|--------|
| Design | 3/23 | 3/23 |
| Construction | 6/23 | 8/23 |

Status Summary:

- Westridge Elementary School: new carpet, vinyl flooring, and base installation has been completed in all areas
- Hallinan Elementary School: new carpet, vinyl flooring, and base installation has been completed in all areas
- Lake Grove corridor carpet and base installation has been completed





Construction Team: Thomas Kay Flooring

2021 FundingRiver Grove Elementary School Replacement

Project Manager
Diana Kessler
Project Coordinator
Beth Starr

Replacement of building and site redevelopment of the River Grove Elementary School.

Status at a Glance:

| Status Item | As Planned | Caution | Requires Resolution |
|--------------|---------------|---------|------------------------|
| Budget | 1 milled | X | 110501411011 |
| Schedule | | X | |
| Stakeholders | X | | |
| Equity | X | | |

Legend:

| Moving along well, no significant concerns at this time. |
|--|
| Resolution may impact cost or schedule. |
| Requires attention and resolution. |

Design and Construction Schedule:

| | Start | Finish |
|--------------|-----------|---------|
| Design | 9/2021 | 1/2022 |
| Permitting | 6/2022 | 12/2022 |
| Construction | 11/1/2022 | 1/2024 |

Status Summary:

- Phase 2: Building Construction Project continues:
 - second floor roof framing ongoing in sector c
 - main entry stair steel frame has been installed
 - exterior building below-grade masonry ongoing
 - exterior building sill flashing ongoing
 - exterior window weather barrier installation ongoing
 - roofing ongoing in sectors a, b, & c
 - electrical and plumbing installation continues on 1st & 2nd floors in sectors a, b, & c
 - mechanical ductwork ongoing in sectors a, b, & c
 - fire sprinkler line installation ongoing in sectors a, b, & c
 - drywall installation ongoing in sectors a & b
 - walls continue to be framed and set in sector d
 - second floor joist installation ongoing in sector c
 - structural steel continues
 - off-site water line installation ongoing

Project Manager's Notes:

Project is continuing as scheduled.

Design Team:


Arcadis | IBI Group

Construction Team:

Building Package - Triplett Wellman, Inc.

Food Service Equipment Package Project:

Smith and Greene Company



Program Cost Summary 2021 Capital Bond Program

LOSD 2021

Building our future, together

| Project Name | Original Budget | Approved Budget Changes | Current Budget | Current Committ- ments | Actuals Approved | Estimate at Completion | Forecasted Over/(Under) |
|--|--------------------|-------------------------------|-------------------|------------------------------|---------------------|---------------------------|----------------------------|
| 2021 Program | 7,000,000 | 0 | 7,000,000 | 3,028,765 | 2,845,156 | 7,000,000 | 0 |
| IA - IMPROVE ACCESSIBILITY | 2,859,000 | (300,000) | 2,559,000 | 0 | 0 | 2,559,000 | 0 |
| IA - Playground & Garden Upgrades | 0 | 300,000 | 300,000 | 144,899 | 118,319 | 300,000 | 0 |
| LOMS - LAKE OSWEGO MIDDLE SCHOOL | 88,775,000 | 0 | 88,775,000 | 8,109,706 | 5,671,142 | 88,775,000 | 0 |
| MC - MODERNIZE CLASSROOMS | 9,403,000 | (7,973,236) | 1,429,764 | 0 | 0 | 1,429,764 | 0 |
| MC - LOHS Science Labs | 0 | 4,000,000 | 4,000,000 | 18,157 | 4,619 | 4,000,000 | 0 |
| MC - LHS Science Labs | 0 | 4,000,000 | 4,000,000 | 18,157 | 4,619 | 4,000,000 | 0 |
| MC - Technology Infrastructure | 0 | 3,573,236 | 3,573,236 | 2,876,039 | 2,809,934 | 3,573,236 | 0 |
| PCR - PRIORITY CAPITAL REPAIRS | 12,321,000 | (3,800,000) | 8,521,000 | 27,500 | 9,731 | 8,521,000 | 0 |
| PCR - Districtwide Flooring | 0 | 800,000 | 800,000 | 585,175 | 581,638 | 800,000 | 0 |
| PCR - Palisades Elementary Renovation | 8,560,000 | 400,000 | 8,960,000 | 6,046,250 | 3,446,005 | 8,960,000 | 0 |
| PCR - Uplands Modulars | 0 | 3,000,000 | 3,000,000 | 2,846,927 | 1,554,353 | 3,000,000 | 0 |
| RG - RIVER GROVE ELEMENTARY REPLACEMENT | 48,230,000 | 4,000,000 | 52,230,000 | 49,643,812 | 22,574,242 | 52,230,000 | 0 |
| SS - SAFE & SECURE CAMPUSES | 2,852,000 | 0 | 2,852,000 | 269,809 | 200,055 | 2,852,000 | 0 |
| Grand Totals | 180,000,000 | 8,000,000 | 188,000,000 | 73,615,195 | 39,819,814 | 188,000,000 | 0 |

KEY: 2021 FUNDING "BUCKETS"

IA: Improve Accessibility

LOMS: Lake Oswego Middle School

MC: Modernize Classrooms

PCR: Priority Capital Repairs

RG: River Grove Elementary Replacement

SS: Safe & Secure Campuses

Project Report By Cost Type 2021 Capital Bond Program

LOSD 2021

Building our future, together

| Project Name | Original Budget | Approved Budget Changes | Current Budget | Current Committments | Actuals Approved |
|---|-----------------|----------------------------|-------------------|-------------------------|---------------------|
| 2021 Program | 7,000,000 | 0 | 7,000,000 | 3,028,765 | 2,845,156 |
| Cost Type with Description: 20 - Project Contingencies | 803,250 | (86,924) | 716,326 | 0 | 0 |
| Cost Type with Description: 30 - Professional Services | 161,700 | 0 | 161,700 | 37,306 | 35,756 |
| Cost Type with Description: 40 - Owner's Costs | 6,035,050 | 86,924 | 6,121,974 | 2,991,459 | 2,809,400 |
| IA - Improve Accessibility | 2,859,000 | (300,000) | 2,559,000 | 0 | 0 |
| Cost Type with Description: 10 - Construction | 2,400,000 | 0 | 2,400,000 | 0 | 0 |
| Cost Type with Description: 20 - Project Contingencies | 459,000 | (300,000) | 159,000 | 0 | 0 |
| Cost Type with Description: 30 - Professional Services | 0 | 0 | 0 | 0 | 0 |
| Cost Type with Description: 40 - Owner's Costs | 0 | 0 | 0 | 0 | 0 |
| IA - Playground & Garden Upgrades | 0 | 300,000 | 300,000 | 144,899 | 118,319 |
| Cost Type with Description: 10 - Construction | 0 | 84,433 | 84,433 | 84,433 | 57,853 |
| Cost Type with Description: 20 - Project Contingencies | 0 | 155,101 | 155,101 | 0 | 0 |
| Cost Type with Description: 30 - Professional Services | 0 | 3,750 | 3,750 | 3,750 | 3,750 |
| Cost Type with Description: 40 - Owner's Costs | 0 | 56,716 | 56,716 | 56,716 | 56,716 |
| LOMS - Lake Oswego Middle School | 88,775,000 | 0 | 88,775,000 | 8,109,706 | 5,671,142 |
| Cost Type with Description: 10 - Construction | 70,199,680 | 0 | 70,199,680 | 27,880 | 27,880 |
| Cost Type with Description: 20 - Project Contingencies | 6,715,877 | (187,712) | 6,528,166 | 0 | 0 |
| Cost Type with Description: 30 - Professional Services | 7,997,313 | 179,025 | 8,176,338 | 7,584,144 | 5,274,007 |
| Cost Type with Description: 40 - Owner's Costs | 3,862,130 | 8,687 | 3,870,817 | 497,682 | 369,255 |

Project Report By Cost Type 2021 Capital Bond Program



Building our future, together

| Project Name | Original Budget | Approved Budget Changes | Current Budget | Current Committments | Actuals Approved |
|---|-----------------|----------------------------|-------------------|-------------------------|---------------------|
| MC - Modernize Classroom | 9,403,000 | (7,973,236) | 1,429,764 | 0 | 0 |
| Cost Type with Description: 10 - Construction | 7,600,000 | (6,170,236) 1,429,764 0 | | 0 | |
| Cost Type with Description: 20 - Project Contingencies | 1,803,000 | (1,803,000) | 0 | 0 | 0 |
| Cost Type with Description: 30 - Professional Services | 0 | 0 | 0 | 0 | 0 |
| Cost Type with Description: 40 - Owner's Costs | 0 | 0 | 0 | 0 | 0 |
| MC - LOHS Science Labs | 0 | 4,000,000 | 4,000,000 | 18,157 | 4,619 |
| Cost Type with Description: 10 - Construction | 0 | 0 | 0 | 0 | 0 |
| Cost Type with Description: 20 - Project Contingencies | 0 | 3,981,737 | 3,981,737 | 0 | 0 |
| Cost Type with Description: 30 - Professional Services | 0 | 18,050 | 18,050 | 18,050 | 4,513 |
| Cost Type with Description: 40 - Owner's Costs | 0 | 213 | 213 | 107 | 107 |
| MC - LHS Science Labs | 0 | 4,000,000 | 4,000,000 | 18,157 | 4,619 |
| Cost Type with Description: 10 - Construction | 0 | 0 | 0 | 0 | 0 |
| Cost Type with Description: 20 - Project Contingencies | 0 | 3,981,843 | 3,981,843 | 0 | 0 |
| Cost Type with Description: 30 - Professional Services | 0 | 18,050 | 18,050 | 18,050 | 4,513 |
| Cost Type with Description: 40 - Owner's Costs | 0 | 107 | 107 | 107 | 107 |
| MC - Technology Infrastructure | 0 | 3,573,236 | 3,573,236 | 2,876,039 | 2,809,934 |
| Cost Type with Description: 10 - Construction | 0 | 250,000 | 250,000 | 22,925 | 22,925 |
| Cost Type with Description: 20 - Project Contingencies | 0 | 470,122 | 470,122 | 0 | 0 |

continued...

Project Report By Cost Type 2021 Capital Bond Program

LOSD 2021

Building our future, together

| Project Name | Original Budget | Approved Budget Changes | Current Budget | Current Committments | Actuals Approved |
|---|-----------------|----------------------------|-------------------|-------------------------|---------------------|
| MC - Technology Infrastructure continued | | | | | |
| Cost Type with Description: 30 - Professional Services | 0 | 0 | 0 | 0 | 0 |
| Cost Type with Description: 40 - Owner's Costs | 0 | 2,853,114 | 2,853,114 | 2,853,114 | 2,787,009 |
| PCR - Priority Capital Repairs | 12,321,000 | (3,800,000) | 8,521,000 | 27,500 | 9,731 |
| Cost Type with Description: 10 - Construction | 10,400,000 | (1,906,500) | 8,493,500 | 0 | 0 |
| Cost Type with Description: 20 - Project Contingencies | 1,921,000 | (1,921,000) | 0 | 0 | 0 |
| Cost Type with Description: 30 - Professional Services | 0 | 27,500 | 27,500 | 27,500 | 9,731 |
| Cost Type with Description: 40 - Owner's Costs | 0 | 0 | 0 | 0 | 0 |
| PCR - Districtwide Flooring | 0 | 800,000 | 800,000 | 585,175 | 581,638 |
| Cost Type with Description: 10 - Construction | 0 | 531,584 | 531,584 | 531,584 | 528,047 |
| Cost Type with Description: 20 - Project Contingencies | 0 | 203,080 | 203,080 | 0 | 0 |
| Cost Type with Description: 30 - Professional Services | 0 | 5,222 | 5,222 | 5,168 | 5,168 |
| Cost Type with Description: 40 - Owner's Costs | 0 | 60,115 | 60,115 | 48,423 | 48,423 |
| PCR - Palisades Elementary Renovation | 8,560,000 | 400,000 | 8,960,000 | 6,046,250 | 3,446,005 |
| Cost Type with Description: 10 - Construction | 6,700,000 | 15,500 | 6,715,500 | 4,635,509 | 2,535,368 |
| Cost Type with Description: 20 - Project Contingencies | 458,132 | (163,065) | 295,068 | 0 | 0 |
| Cost Type with Description: 30 - Professional Services | 1,152,340 | 29,817 | 1,182,157 | 733,089 | 653,921 |
| Cost Type with Description: 40 - Owner's Costs | 249,528 | 517,747 | 767,275 | 677,652 | 256,716 |

Project Report By Cost Type 2021 Capital Bond Program



Building our future, together

| Project Name | Original Budget | Approved Budget Changes | Current Budget | Current Committments | Actuals Approved |
|---|-----------------|----------------------------|-------------------|-------------------------|---------------------|
| PCR - Uplands Modulars | 0 | 3,000,000 | 3,000,000 | 2,846,927 | 1,554,353 |
| Cost Type with Description: 10 - Construction | 0 | 2,832,124 | 2,832,124 | 2,832,124 | 1,551,201 |
| Cost Type with Description: 20 - Project Contingencies | 0 | 153,073 | 153,073 | 0 | 0 |
| Cost Type with Description: 30 - Professional Services | 0 | 9,583 | 9,583 | 9,583 | 3,153 |
| Cost Type with Description: 40 - Owner's Costs | 0 | 5,220 | 5,220 | 5,220 | 0 |
| RG - River Grove Elementary Replacement | 48,230,000 | 4,000,000 | 52,230,000 | 49,643,812 | 22,574,242 |
| Cost Type with Description: 10 - Construction | 39,000,000 | 4,248,722 | 43,248,722 | 43,248,722 | 17,390,296 |
| Cost Type with Description: 20 - Project Contingencies | 2,579,739 | (880,053) | 1,699,686 | 0 | 0 |
| Cost Type with Description: 30 - Professional Services | 4,581,550 | 130,822 | 4,712,372 | 4,606,739 | 3,815,776 |
| Cost Type with Description: 40 - Owner's Costs | 2,068,711 | 500,508 | 2,569,219 | 1,788,351 | 1,368,170 |
| SS - Safe & Secure Campuses | 2,852,000 | 0 | 2,852,000 | 269,809 | 200,055 |
| Cost Type with Description: 10 - Construction | 2,340,000 | 0 | 2,340,000 | 175,753 | 157,448 |
| Cost Type with Description: 20 - Project Contingencies | 512,000 | (96,480) | 415,520 | 0 | 0 |
| Cost Type with Description: 30 - Professional Services | 0 | 30 | 30 | 30 | 30 |
| Cost Type with Description: 40 - Owner's Costs | 0 | 96,450 | 96,450 | 94,026 | 42,577 |
| Grand Totals | 180,000,000 | 8,000,000 | 188,000,000 | 73,615,195 | 39,819,814 |

Budget Transfers Current Period 2021 Capital Bond Program



| Project | Description | Transfer Amount | Current Budget | Estimate at Completion | Forecasted Over/ (Under) |
|---------|-----------------|--------------------|-------------------|---------------------------|--------------------------------|
| | NO TRANSACTIONS | | | | |