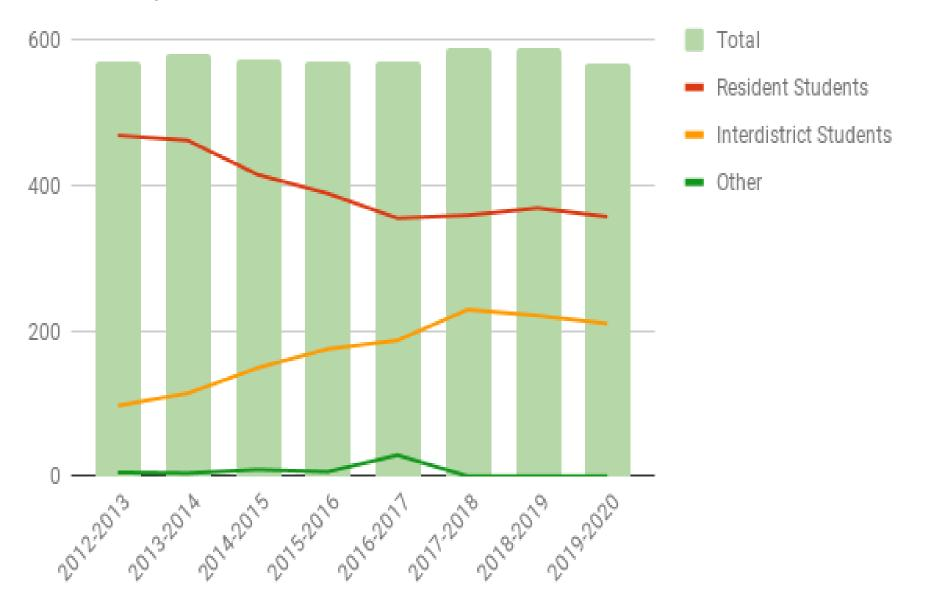
San Pasqual Union School Enrollment Trends

Governing Board Presentation
Mark Burroughs, Superintendent
February 11, 2020

SAN PASQUAL UNION ENROLLMENT TRENDS

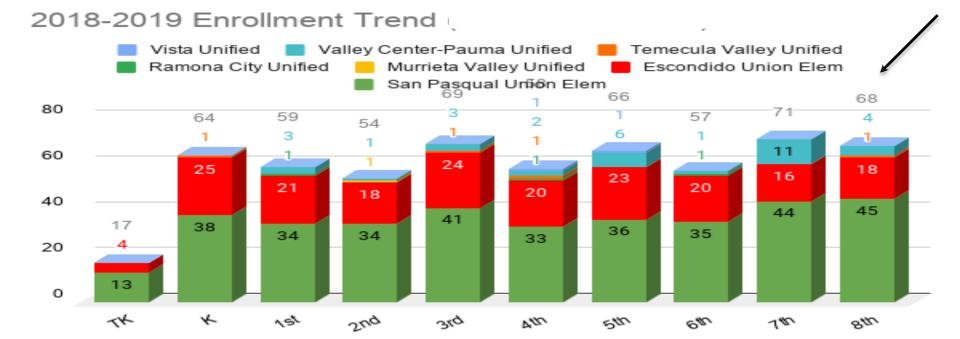
School Year	Total	Resident Students	IDT Students	Other	% IDT
2012-2013	571	469	97	5	16.99%
2013-2014	580	462	114	4	19.66%
2014-2015	573	415	149	9	26.00%
2015-2016	570	389	175	6	30.70%
2016-2017	571	355	187	29	32.75%
2017-2018	588	359	229	0	38.95%
2018-2019	590	369	221	0	37.46%
2019-2020	567	-23 357	-12 210	-11 0	37.04%

San Pasqual Union Interdistrict Trend

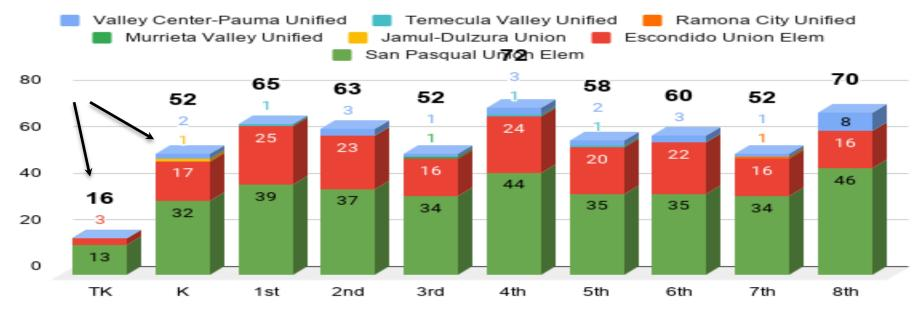


Why Declining Enrollment?

- *Aging Residency
- *Less IDTs
- * Charter Schools







Take-Aways

- * Down 23 kids from 18/19
 - * 17 due to small Kinder #s
- * LCFF Funding per ADA
 - * \$8,168
- * Net Effect:
 - * -\$18**7,**864

Considerations

- * Property Development
- * Programs
 - * Full Day Kindergarten
 - * Online Learning
 - * Acceleration
 - * Enrichment

Questions?

