
# Learning to Read

A Primer | Part One



IN THE UNITED STATES, we aim to be a society in which everyone can read and understand text at a college-entry level or above.

We consider schools that are not on track to achieve this goal to be failing their students.



Literacy in the U.S. was likely similar, though in 1776, 20 percent of colonists read (or at least purchased) Thomas Paine's *Common Sense*—not a straightforward text.

Today, only 57 percent of adults can perform moderately challenging literacy activities, such as understanding the last sentence.<sup>1</sup>

### COMMON SENSE;

ADDRESSED TO THE

#### INHABITANTS

O F

### AMERICA,

On the following interesting

#### S U B J E C T S.

- I. Of the Origin and Design of Government in general, with concise Remarks on the English Constitution.
- II. Of Monarchy and Hereditary Succession.
- III. Thoughts on the present State of American Affairs.
- IV. Of the prefent Ability of America, with some miscellaneous Reflections.

Man knows no Master save creating HEAVEN, Or those whom choice and common good ordain

Тномзок.

 $<sup>^{\</sup>scriptscriptstyle 1}$  National Assessment of Adult Literacy (2003)

For school-aged children, the U.S. manages only the middle of the pack in international comparisons of reading.<sup>2</sup>

And 31 percent of U.S. fourth-graders are below even a basic level.<sup>3</sup>

Below Level 5 level 2 and above OECD average 18 Singapore 11 Canada Finland 11 New Zealand 14 Korea, Republic of 13 France 12 Norway 12 Germany Hong Kong (China) 12 11 Australia Estonia 11 Netherlands 11 B-S-J-G (China) 11 13 11 Japan 10 Ireland 11 Sweden 10 **United States** 10 Belgium 9 9 Israel United Kingdom 9 Slovenia Poland 14 Luxembourg Czech Republic Switzerland Portugal Austria Chinese Taipei Macau (China) 16 Russian Federation Iceland Denmark Croatia Italy Malta Spain Lithuania Latvia Hungary 4 0% 50% 75% 25% 100%

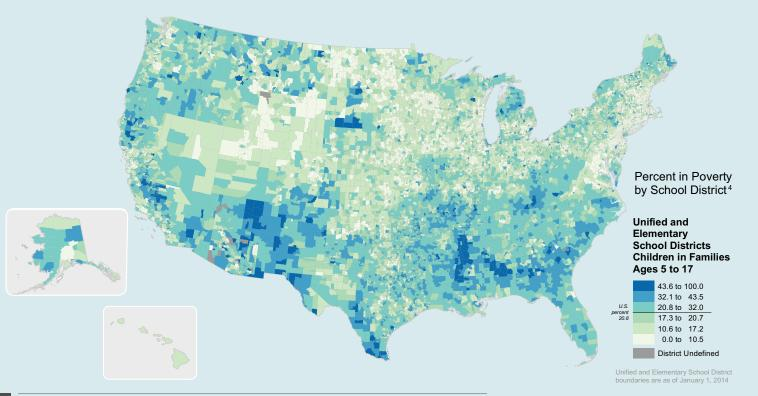
<sup>15-</sup>year-olds performing at PISA reading levels 5 and above and below level 2, 2015

 $<sup>^{\</sup>rm 2}\,$  Programme for International Student Assessment (2015)

<sup>&</sup>lt;sup>3</sup> National Center for Education Statistics (2015)

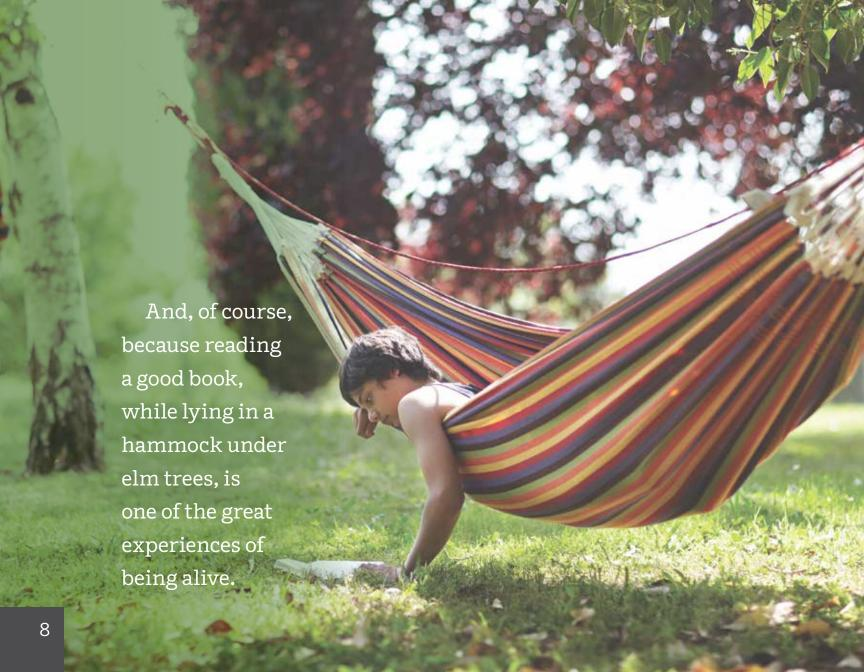
It is true that the U.S. has more poverty than most of those other countries, and that drags the averages down. (If Massachusetts were its own country, it would do quite well.)

But if that is an excuse, it doesn't feel like a very happy one.





Why have we set ourselves such a challenging goal? Because we believe that reading is essential to playing a full role as a citizen. Because it is a source of self-improvement—in knowledge of the world and in understanding the human condition.





IN 1986, TWO RESEARCHERS who connected through the University of Texas, Philip Gough and Bill Tunmer, proposed an easy way to understand the complex combination of skills that result in reading.

They called it the Simple View of Reading.<sup>5</sup>

<sup>&</sup>lt;sup>5</sup> Gough & Tunmer (1986)

The Simple View of Reading answers the question: When you are presented with a passage of text, how do you get meaning from it? It says you need to do two things:


- (1) You need to convert written words into speech.
- (2) You need to understand that speech.

If written words were pictures, like emoji, one for each spoken word, children would need to learn 50,000 different pictures. Instead, alphabetic writing tells you the sounds that each word is made of. There are just 44 different sounds in English.



Of course, you don't actually have to speak when you read—though most people did until relatively recently.

In antiquity, reading without making a sound was considered a neat trick. Saint Augustine thought it strange enough to include as an anecdote in his *Confessions*.



The Simple View points out that if you can't decode the symbols in a sentence, you can't read it, even if you know the language in which it's written.

Here is an English sentence rewritten in a made-up system, with the code beneath it. Try decoding it. By the way, it is written right to left.

## . ロマド ロンキ ノキタ X27

/a/	4	at	/f/	P	fat	/n/	5	net	/t/	×	tag
/b/	9	bat	/g/	7	got	/o/	0	odd	/u/	Y	up
/k/	J	cat	/h/	Ħ	hat	/p/	フ	pat	/v/	1	vet
/d/	۵	dog	/i/	4	it	/r/	4	rat	/w/	丰	wet
/e/	7	end	/1/	6	let	/s/	W	sat	/z/	工	zen
			/m/	ソ	mat				/th/	8	thin



If you can't decode, you can't read. That's point #1 of the Simple View. But decoding isn't enough on its own.
Try reading this:


"England's openers labored
34 balls before scoring their first
boundary as Strauss cracked two
fours through the leg side. Cook
made a patient start before motoring
past his skipper."

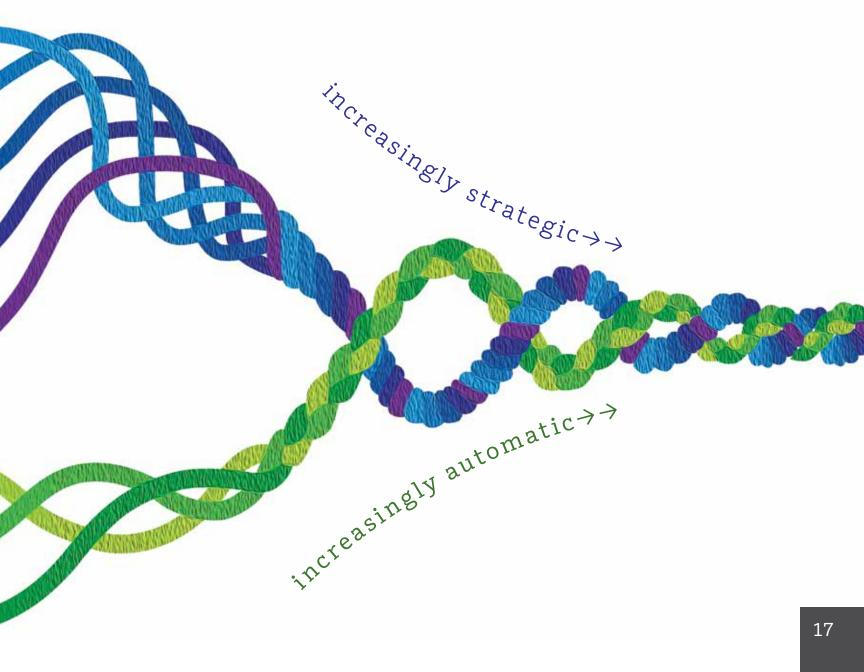
You know the code, but you also need the vocabulary and background knowledge—in this case, cricket knowledge. That's point #2 (and it's especially important for English Language Learners).



That means the best way to help students begin to read for themselves is to get decoding started.<sup>6</sup>


So it's important to teach children that words are made up of sounds (the technical term is *phonemes*), and then teach them what sounds the letters stand for. Unfortunately, the English system of writing does not make this easy. Let's see why.





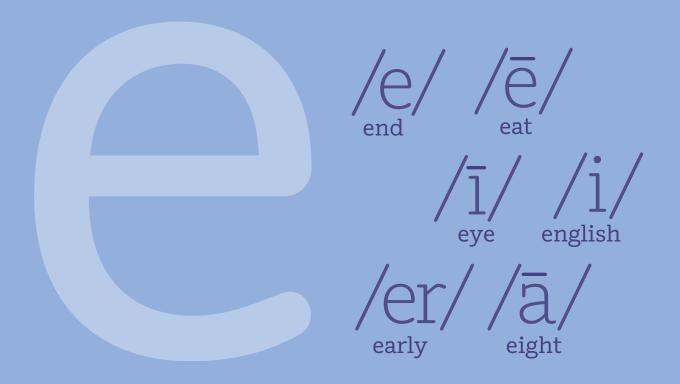
In Spanish, the symbol p always stands for the /p/ sound as in palabra (word).

In English, when you see a word beginning with p, it could represent the p sound, but it could also represent p as in p to p or it could be silent as in p to p as in p to p to p as in p to p as p and p as p



Some letters are even more unpredictable. Try this:

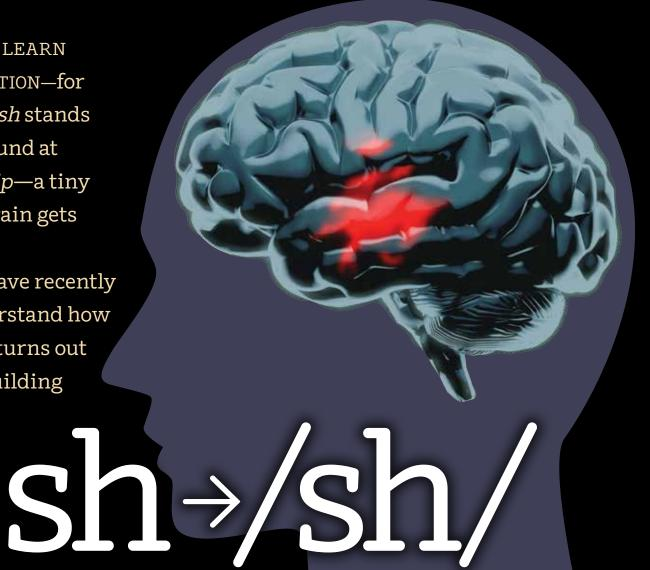
A mystery word begins with the letter *e*. What sound does the word begin with? Come up with three before turning the page.



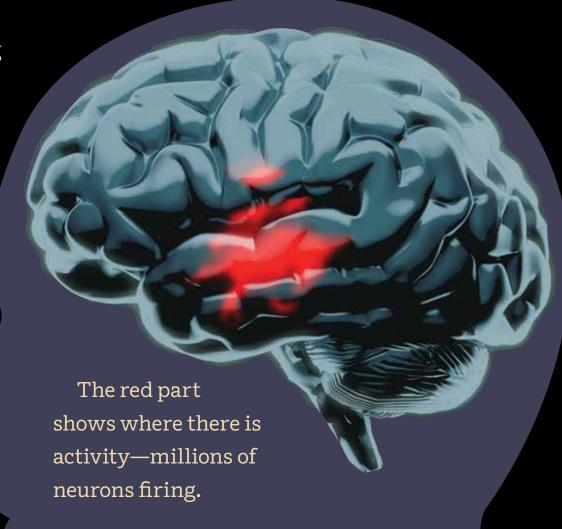
There are (at least) six possibilities. So kids can't just learn that *e* makes the /e/ sound in *end*— though that's a good start. They have to learn each specific pattern. There are hundreds of them. Finnish has 29.

EACH TIME YOU LEARN
A NEW CONNECTION—for example, that *sh* stands for the /sh/ sound at the start of *ship*—a tiny part of your brain gets rewired.

Scientists have recently begun to understand how that works. It turns out it's a lot like building a muscle.

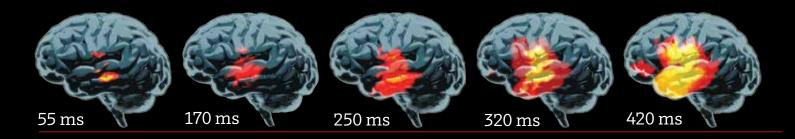


You are looking at a brain from the left side.

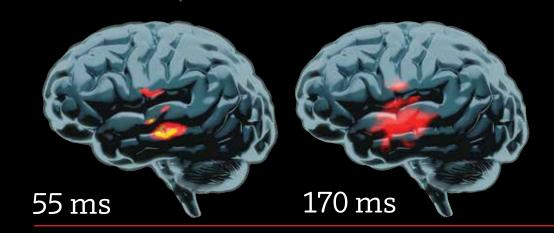


## spoken word

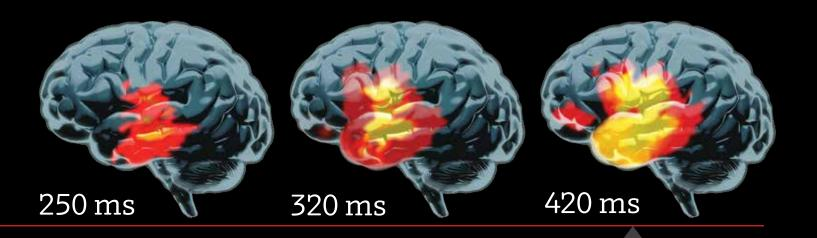
Here is a time-lapse sequence starting at the left. It shows the brain of someone speaking a word (not reading it; we'll look at that next).



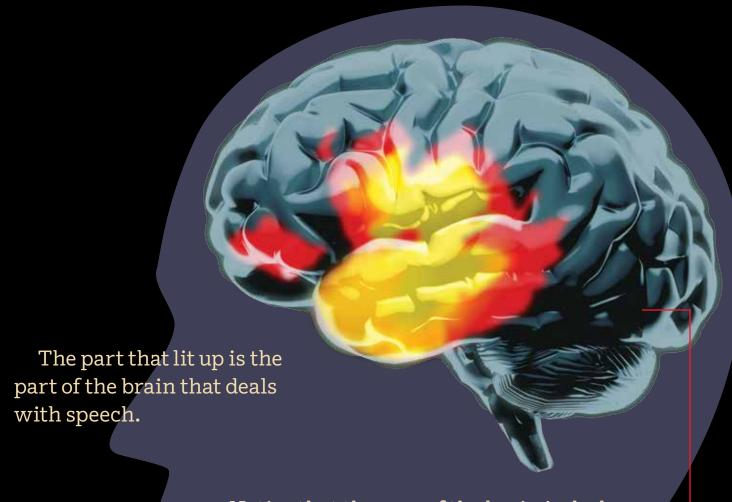
When you say a word, activity starts out in a small spot roughly in the middle of the left side.



## spoken word



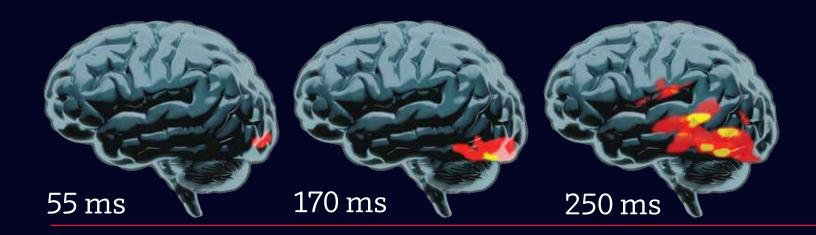
But in less than a second it spreads downward and forward until a big chunk of the left side lights up.



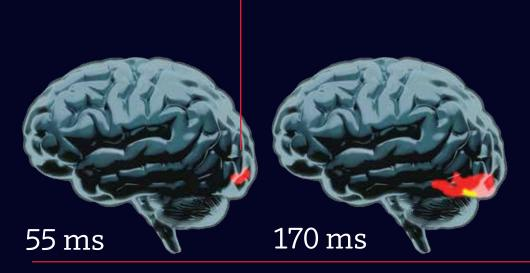
Notice that the rear of the brain is dark. It isn't involved in speech at all.

### written word

Now here is a different time-lapse sequence. It shows the same brain reading a word instead of speaking it.

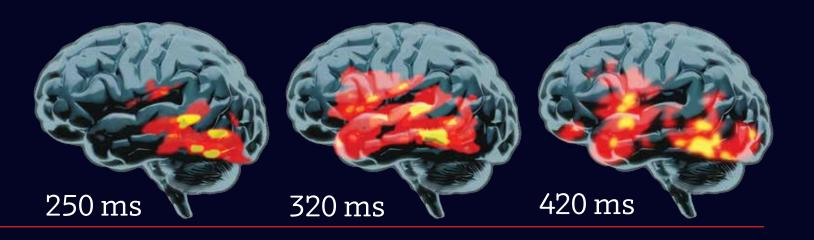


This time, activity starts at the back of the brain—which is the visual area. It's a long way from your eyes but that's where visual signals are sent.8



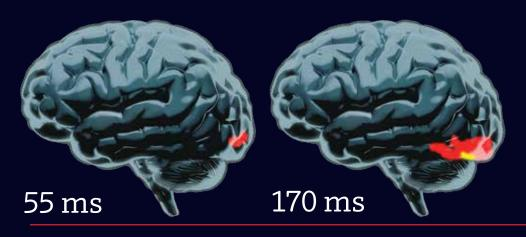
If this were the brain of someone who couldn't read, that's where the signal would end.
But it isn't.

## written word

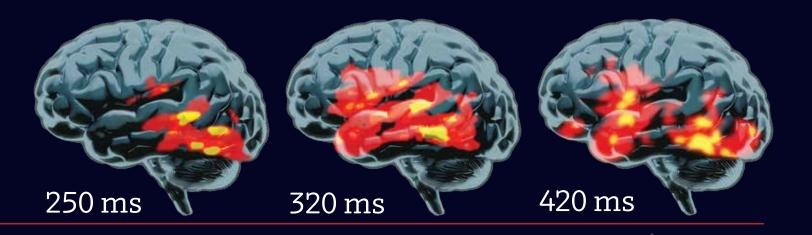


Instead, activity spreads from the back of the brain, along the bottom surface, and into the whole middle area.

As we've seen, the middle area is responsible for speech.



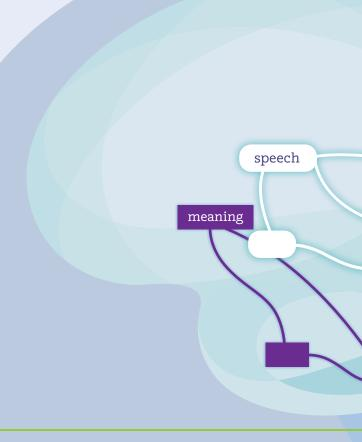
### written word

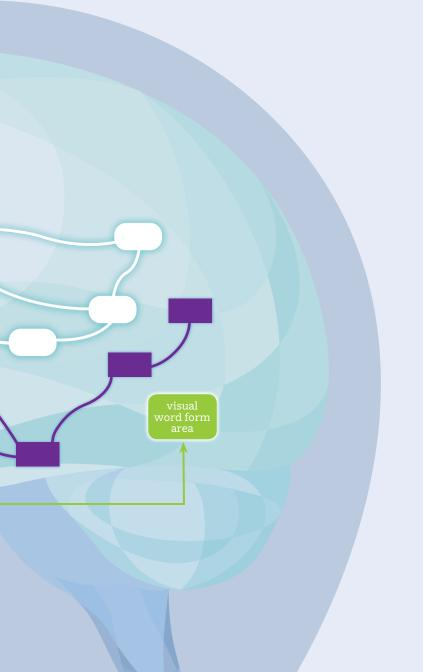


So what we are seeing here is a written word triggering speech. This happens whether you actually speak the word out loud or not. The same circuit is involved in articulating a word or just recognizing it.

Between these two zones—
the visual zone at the back
of the brain and the spoken
language zone in the middle—
lies a critical switchboard. It is
the seat of reading. If you have
it, you can read; if you don't, you
cannot.


It's called the *visual word* form area.<sup>9</sup>

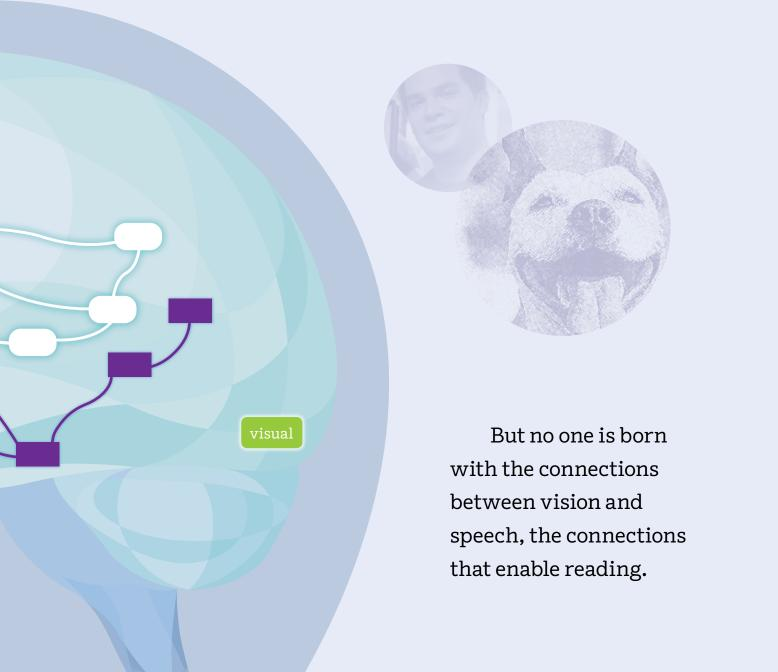




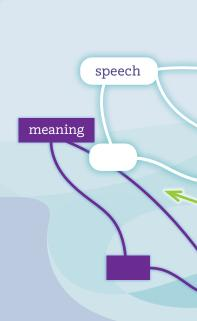
Something miraculous is going on here. We know everyone is born with the language part of the brain—the speech and meaning parts. You learn to speak and to understand spoken language simply by being around other people who speak for a few years.

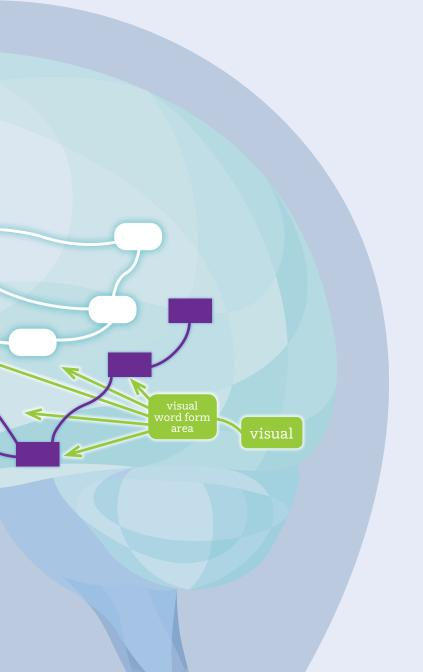
And we know everyone is born with the visual part of their brain. We easily recognize shapes, objects, places, and faces. (There's a whole area of the brain devoted to faces.)





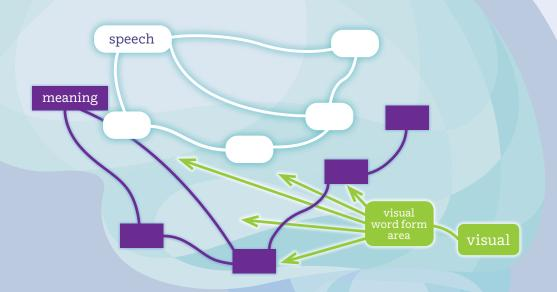
Reading, after all, is a fairly recent invention. The earliest known writing is from Mesopotamia around 3200 B.C. That's far too recent for the skill of reading to have become part of the brain's structure from birth.







Instead, you have to build the visual word form area of your brain one connection at a time. You have to learn that *p* stands for the sound at the start of *pen* (usually) and *ough* stands for the sound at the end of *though* (sometimes).



And this homemade part of your brain is surprisingly flexible. You can read type at different sizes,

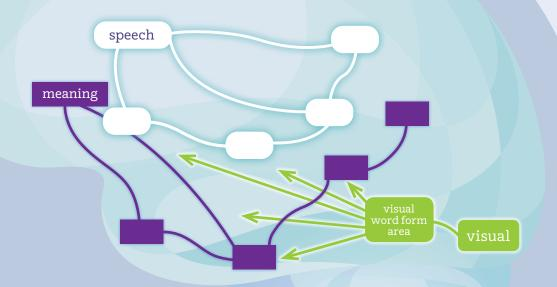
# in different fonts,

But that's not all.

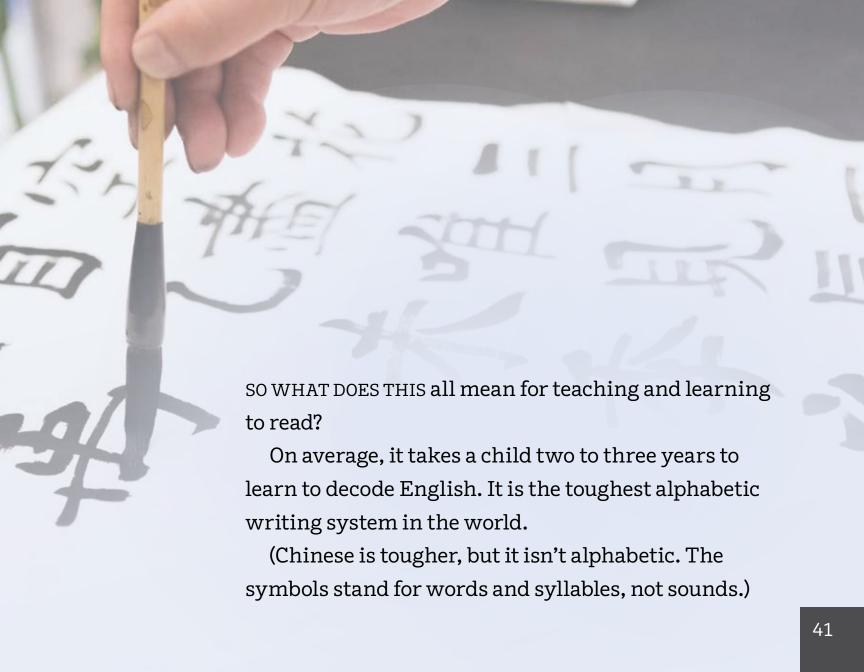
You can read handwriting, for instance. Even when the writer is a medical professional.

You can raed steennecs in wchih the leetrts of erevy wrod hvae been mxied up, epcxet for the fsirt and lsat ltetres.

AnD sEnTeNcEs WiTh AlTeRnAtInG uPpEr AnD lOwEr CaSe LeTtErS, tHoUgH yOu HaVe NeVeR sEeN wOrDs PrInTeD like this before.



Your brain can handle those print variations automatically, but you have to learn all the spelling exceptions explicitly—ough not just in though but in through, or rough, or cough, or thought, or bough. If you could read that last sentence, you have learned all six visual-to-speech connections for ough.




In Finland, where there are no exceptions—each letter always stands for the same sound—children take only a few months to learn to decode. Learning to decode in English is enormously harder. Every child needs a lot of practice.

# Nyt voit lukea Suomi.

"Nuht voh-it loo-key-a Soo-oh-mi."

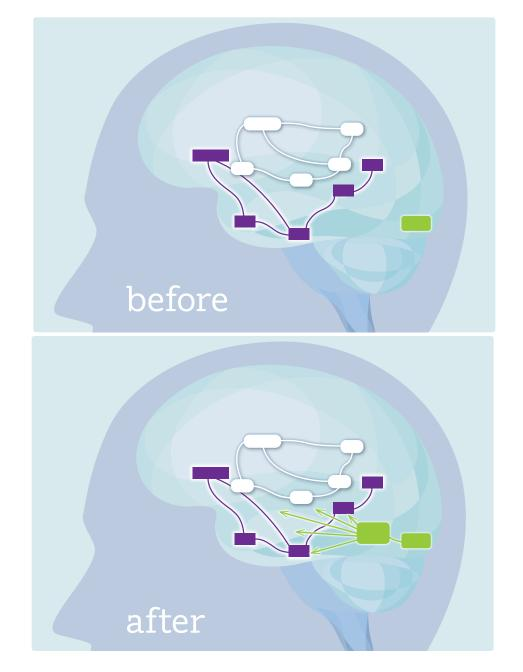




There are no shortcuts. You can't just learn to recognize every word on sight. There are too many of them.

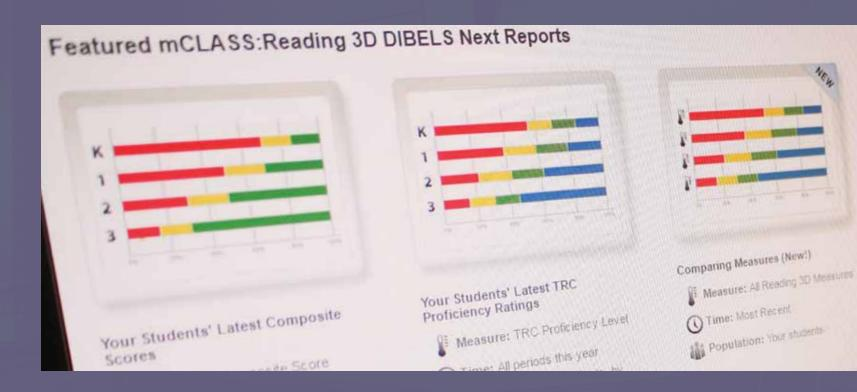
And you would never be able to figure out words like Brobdingnag and Glubdubdrib. But fortunately, like a muscle, you can grow your brain with practice.

Heikki Lyytinen, a Scandinavian neuroscientist, showed that the visual word form area begins to appear in the brain scans of non-readers after as little as five hours of training in decoding.<sup>10</sup>





LEGENDARY RESEARCHER JEANNE CHALL described the transition from word recognition to fluent reading as one of 'becoming unglued from print.' That is a critical moment but it is, of course, just the first step on the journey towards reading at college level.



At the Center for Early Reading, we have analyzed data from a decade of tracking students' pathways in early reading.

We identified schools that get outsized results. Then we called them and asked what they were doing. We found five patterns (so far).

## 1. Start early.

Schools that deliver the strongest results work hard to get kids on track—and often ahead—in kindergarten. Why? Those who get through the decoding stage by age eight begin building vocabulary and background knowledge through reading itself.

These schools reason that it's easier to get students ahead from the start than to try to catch them up later.



#### 2. Surround kids with books.

Reading at the right level improves decoding, vocabulary, knowledge, and stamina.

In a recent study, 12 students who read an extra seven minutes per day in class had substantially higher reading rates than other students. Those minutes add up to 160,020 additional words read in each school year. And reading volume is more important than even cognitive ability in building knowledge.<sup>13</sup>

<sup>160,020</sup> additional words

<sup>12</sup> Kuhn & Schwanenflugel (2009)

<sup>&</sup>lt;sup>13</sup> Sparks et al. (2014)



#### 3. Measure.

All schools collect data; the best ones think of it as measurement. For instance, they measure whether an intervention is having the expected impact. If not, they introduce new, temporary measures for attendance. perhaps, or fidelity of implementation. They are constantly tinkering and learning. They describe themselves as never satisfied.

## 4. Create a support team.

One of the most effective practices we found is for principals to appoint a cross-classroom team responsible for ensuring students who need extra support get it. Even with the best of intentions, classroom teachers struggle to reach everyone.

The team bases its decisions on careful data analysis and makes sure extra resources are found, whatever it takes.





#### 5. Beat summer.

Summer is brutal. Students often lose as much as half the hard-won gains from the entire school year over the summer weeks. The loss is especially steep for students from poor households. And yet even a few minutes of reminder exercises every week can reverse the losses—just like regularly using a muscle prevents atrophy.

Reading at a college-entry level is a virtuoso performance. Even reading on level by third grade requires a constellation of successes—from mastering the mysterious sound-spelling patterns of English to the painstaking accumulation of vocabulary and knowledge. A single verb, to read, seems inadequate. Achieving this noble goal effortless reading, and love of reading, for all—is one of the great social undertakings of our time.

#### Some suggestions for further reading

Stanilas Dehaene's *Reading in the Brain: The New Science of How We Read* is the most up-to-date, definitive book on the neuroscience of reading. Dehaene is a professor at the Collège de France with a writing style that is surprisingly accessible to laypeople. You can also find presentations by him covering the same material on YouTube.

The Reading Mind: A Cognitive Approach to Understanding How the Mind Reads is a new, engaging explanation of the psychology of reading from University of Virginia professor, Dan Willingham. In prose aimed at teachers it starts with a single E. L. Doctorow sentence and unpacks what the mind does in order to understand it.

The bible of explicit reading instruction—especially phonics—is Douglas Carnine's *Direct Instruction Reading*.

For more depth on just about every topic related to reading, *The Science of Reading: A Handbook* is a powerful collection of papers edited by Margaret Snowling and Charles Hulme. Not for the faint of heart.

Finally, a readable guide to the problems of struggling readers aimed at parents and educators is Sally Shaywitz's *Overcoming Dyslexia*. Shaywitz is co-director of the Yale Center for Dyslexia & Creativity and a leading expert on dyslexia.

#### Bibliography

- Brem, S., Bach, S., Kucian, K., Kujala, J., Guttorm, T., Martin, E., et al. (2010). Brain sensitivity to print emerges when children learn letter–speech sound correspondences. *Proceedings of the National Academy of Sciences of the United States of America* 107(17), 7939-7944.
- Carnine, D. (2016). *Direct instruction reading* (6th ed.). New York: Pearson.
- Chall, J. S. (1983). Stages of reading development. New York: McGraw-Hill.
- Dehaene, S. (2010). Reading in the brain: The new science of how we read. New York: Penguin Books.
- Gough, P. B., & Tunmer, W. E. (1986). Decoding, reading, and reading disability. Remedial and special education, 7(1), 6-10.
- Kuhn, M. R., & Schwanenflugel, P. J. (2009). Time, engagement, and support: Lessons from a four-year fluency intervention. In E. Hiebert (Ed.), Reading More, Reading Better (pp. 41-160). New York: Guilford.
- Marinkovic, K., Dhond, R., Dale, A., Glessner, M., Carr, V., & Halgren, E. (2003). Spatiotemporal dynamics of modality-specific and supramodal word processing. *Neuron 38*(3), 487-497.
- National Assessment of Adult Literacy (2003). Number of Adults in Each Prose Literacy Level. Retrieved from http://nces.ed.gov/naal/kf\_demographics.asp
- National Center for Education Statistics (2015). Reading
  Literacy: Proficiency Levels. Retrieved from http://nces.
  ed.gov/surveys/pisa/pisa2015/pisa2015highlights\_4a\_1.asp

- Programme for International Student Assessment (2012). United States. Retrieved from https://www.compareyourcountry.org/pisa/country/usa
- Scarborough, H. S. (2001). Connecting early language and literacy to later reading (dis)abilities: Evidence, theory, and practice. In S. Neuman & D. Dickinson (Eds.), *Handbook for research in early literacy* (pp. 97-110). New York: Guilford Press.
- Shaywitz, S. E. (2003). Overcoming dyslexia: A new and complete science-based program for reading problems at any level. New York: Knopf.
- Snowling, M. J., & Hulme, C. (Eds.). (2008). The science of reading: A handbook (Vol. 9). Hoboken, NJ: John Wiley & Sons.
- Sparks, R. L., Patton, J., & Murdoch, A. (2014). Early reading success and its relationship to reading achievement and reading volume: Replication of '10 years later'. *Reading and Writing*, 27(1), 189-211.
- U.S. Census Bureau (2014). Small Area Income and Poverty
  Estimates. Retrieved from
  https://www.census.gov/did/www/saipe/data/
  interactive/saipe.html?s\_appName=saipe&map\_
  yearSelector=2014&map\_geoSelector=sa\_eusd&s\_
  measures=sa\_sd
- Willingham, D. T. (in press). The reading mind: A cognitive approach to understanding how the mind reads. Hoboken, NJ: John Wiley & Sons.

PHOTO CREDITS: Page 2: © monkeybusinessimages/Istock.com; Page 3: ©Linda Steward/Istock.com; Page 4: ©Library of Congress; Page 7: ©outline205/ Istock.com; Page 8: ©Froemel and Kapitza/Offset.com; Page 9: ©fstop123/Istock.com; Pages 10-11: © georgia-d/Istock.com; Page 12: ©Jorisvo /Istock.com; Page 14: ©miflippo/Istock.com; Page 15: © uschools/Istock.com; Page 36: ©swisshippo/Istock.com; Page 41: © Chunhai Cao /Istock.com; Page 42: ©IakovKalinin/Istock.com; Page 43: ZU\_09/Istock.com; Page 45: ©microgen/Istock.com; Page 46: ©KohnoLynn/Istock.com; Page 47: ©Amplify 2017; Page 48: © jure /Istock.com; Page 49: ©artfra/Istock.com; Page 50: ©FangXiaNuo/Istock.com; Page 51: ©PeopleImages/Istock.com; Page 52: ©FamVeld/Istock.com.



© 2017 Amplify Education, Inc. US \$20 www.amplify.com/cfer/learning-to-read



