

Brouillet Elementary

Grades 3-5 Fall 2023







Summary

Topic Description	Results	Compa	Comparison	
Emotion Regulation How well students regulate their emotions.	52% •1 since last survey	54%	Puyallup School District	
Growth Mindset Student perceptions of whether they have the potential to change those factors that are central to their performance in school.	59% •2 since last survey	60%	Puyallup School District	
Learning Strategies How well students deliberately use strategies to manage their own learning processes generally.	48% ▼ 4 since last survey	54%	Puyallup School District	
Self-Management How well students manage their emotions, thoughts, and behaviors in different situations.	82% ▼3 since last survey	79 %	Puyallup School District	
Social Awareness How well students consider the perspectives of others and empathize with them.	51% •6 since last survey	49%	Puyallup School District	
Supportive Relationships How supported students feel through their relationships with friends, family, and adults at school.	89% ▼2 since last survey	88%	Puyallup School District	

230 responses





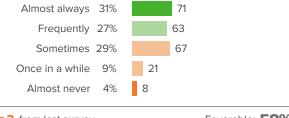
Emotion Regulation

Your average Change since last survey 230 responses

54% Puyallup School District

How did people respond?

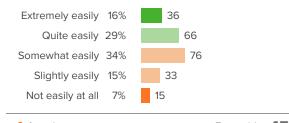
Q.1: How often are you able to control your emotions when you need to?



▼ 2 from last survey

Favorable: **58%**

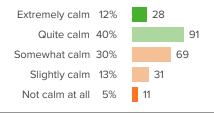
Q.2: When you are feeling pressured, how easily can you stay in control?



4 from last survey

Favorable: 45%

Q.3: When things go wrong for you, how calm are you able to stay?



▲ 2 from last survey

Favorable: 52%





Growth Mindset

Your average Change since last survey 230 responses

District average: **60%** Puyallup School District

How did people respond?

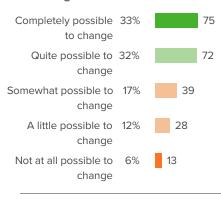
Q.1: In school, how possible is it for you to change: Giving a lot of effort Completely possible 26% to change Quite possible to 37% change Somewhat possible to 18%



▲3 from last survey

Favorable: **64%**

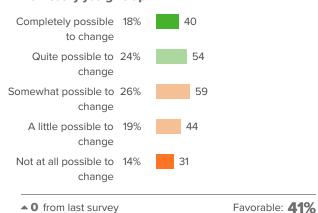
Q.2: In school, how possible is it for you to change: Behaving well in class



▲3 from last survey

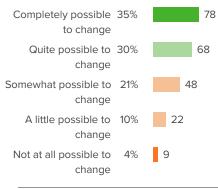
Favorable: 65%

Q.3: In school, how possible is it for you to change: How easily you give up



▲ 0 from last survey

Q.4: In school, how possible is it for you to change: Your level of intelligence



▲1 from last survey

Favorable: 65%



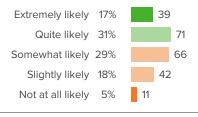


Learning Strategies

Your average Change **54%** Puyallup School District since last survey 230 responses

How did people respond?

Q.1: When you get stuck while learning something new, how likely are you to try to learn it in a different way?



▼ 4 from last survey

Favorable: 48%



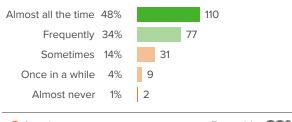


Self-Management

Your average	Change			
82% 230 responses	since last survey	District average:	79 %	Puyallup School District

How did people respond?

Q.1: During the past 30 days...How often did you come to class prepared?



▼3 from last survey

Favorable: 82%



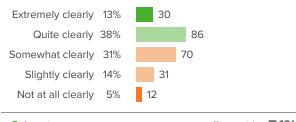


Social Awareness

Your average	Change			
51% 230 responses	▲ 6 since last survey	District average:	49%	Puyallup School District

How did people respond?

Q.1: During the past 30 days...How clearly were you able to describe your feelings?



▲ 6 from last survey

Favorable: 51%





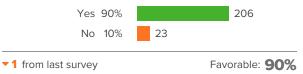
Supportive Relationships



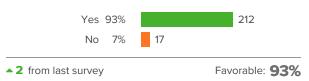
District average: **88%** Puyallup School District

How did people respond?

Q.1: Do you have a teacher or other adult from school who you can count on to help you, no matter what?



Q.2: Do you have a family member or other adult outside of school who you can count on to help you, no matter what?



Q.3: Do you have a friend from school who you can count on to help you, no matter what?

