

Carson Elementary

Grades 3-5 Fall 2023





Summary

Topic Description	Results	Compa	Comparison	
Emotion Regulation How well students regulate their emotions.	51% ▼3 since last survey	54%	Puyallup School District	
Growth Mindset Student perceptions of whether they have the potential to change those factors that are central to their performance in school.	64% 3 since last survey	60%	Puyallup School District	
Learning Strategies How well students deliberately use strategies to manage their own learning processes generally.	58% • 4 since last survey	54%	Puyallup School District	
Self-Management How well students manage their emotions, thoughts, and behaviors in different situations.	78% 0 since last survey	79 %	Puyallup School District	
Social Awareness How well students consider the perspectives of others and empathize with them.	48% -2 since last survey	49%	Puyallup School District	
Supportive Relationships How supported students feel through their relationships with friends, family, and adults at school.	88% 1 since last survey	88%	Puyallup School District	

271 responses





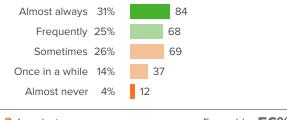
Emotion Regulation

Your average Change since last survey 271 responses

54% Puyallup School District

How did people respond?

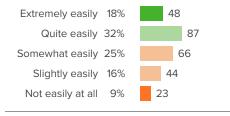
Q.1: How often are you able to control your emotions when you need to?



▼3 from last survey

Favorable: **56%**

Q.2: When you are feeling pressured, how easily can you stay in control?



2 from last survey

Favorable: 50%

Q.3: When things go wrong for you, how calm are you able to stay?



▼ 5 from last survey

Favorable: 47%





PANORAMA

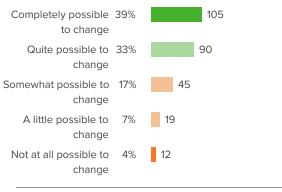
Growth Mindset

Your average Change 64% since last survey 271 responses

District average: **60%** Puyallup School District

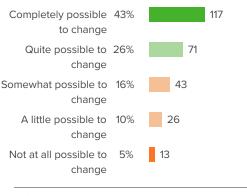
How did people respond?

Q.1: In school, how possible is it for you to change: Giving a lot of effort



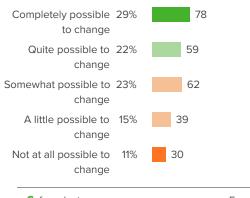
▲8 from last survey Favorable: 72%

Q.2: In school, how possible is it for you to change: Behaving well in class



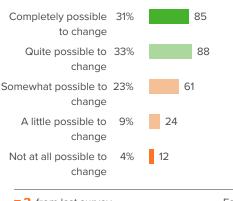
▲ 4 from last survey Favorable: 70%

Q.3: In school, how possible is it for you to change: How easily you give up



▲ 6 from last survey Favorable: 51%

Q.4: In school, how possible is it for you to change: Your level of intelligence



▼3 from last survey

Favorable: 64%

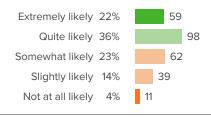




Learning Strategies

Your average Change **54%** Puyallup School District since last survey 271 responses

Q.1: When you get stuck while learning something new, how likely are you to try to learn it in a different way?



▲ 4 from last survey

How did people respond?

Favorable: 58%



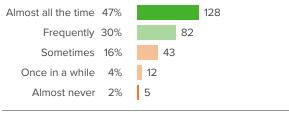


Self-Management

How did people respond?

Your average	Change			
78% 271 responses	Since last survey	District average:	79 %	Puyallup School District

Q.1: During the past 30 days...How often did you come to class prepared?



▲ 0 from last survey

Favorable: 78%



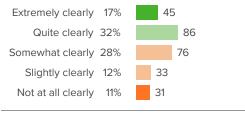


Social Awareness

Your average Change District average: **49%** Puyallup School District since last survey 271 responses

How did people respond?

Q.1: During the past 30 days...How clearly were you able to describe your feelings?



▲ 2 from last survey

Favorable: 48%





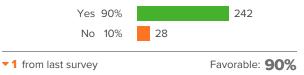
Supportive Relationships



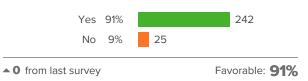
District average: **88%** Puyallup School District

How did people respond?

Q.1: Do you have a teacher or other adult from school who you can count on to help you, no matter what?



Q.2: Do you have a family member or other adult outside of school who you can count on to help you, no matter what?



Q.3: Do you have a friend from school who you can count on to help you, no matter what?

