Superintendent's Report

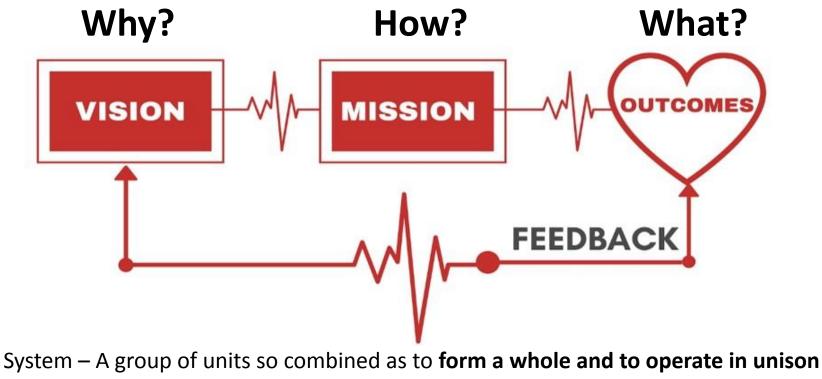
Dr. Akil E. Ross, Sr. Superintendent School District Five of Lexington and Richland Counties

February 27, 2023





We Are a System



Source: Merriam Webster Dictionary

WE LVVE & GRYW our students!

Our Mission

The mission of School District Five of Lexington and Richland Counties, in partnership with our stakeholders, is to prepare all students to be college and career ready by providing a challenging curriculum in a safe, secure, diverse, and equitable learning environment focused on academic, social, and emotional growth and development.



Strategic Plan Outcomes

&

Objective: Every student feels they are "loved" in our schools.

Performance Goal Area (1)

School Climate 6 Strategies

Performance Goal Area (3)

Teacher Administrator Quality 6 Strategies **Objective:** Every Student has demonstrated academic growth in our schools.

Performance Goal Area (2)

Student Achievement 6 Strategies

Performance Goal Area (4) Gifted and Talented 8 Strategies

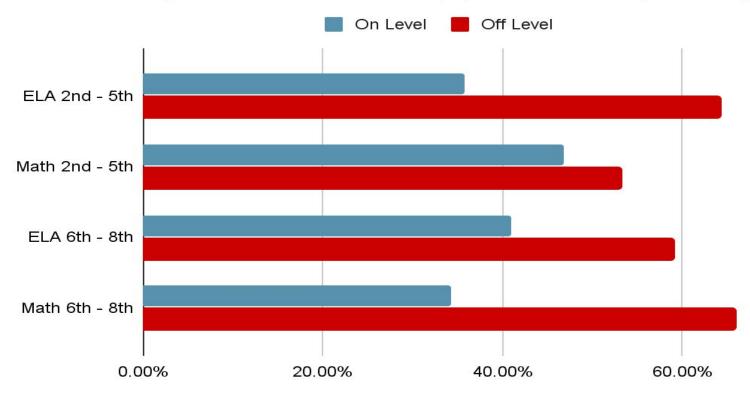
Our Mission

The mission of School District Five of Lexington and Richland Counties, in partnership with our stakeholders, is to prepare all students to be college and career ready by providing a challenging curriculum in a safe, secure, diverse, and equitable learning environment focused on academic, social, and emotional growth and development.



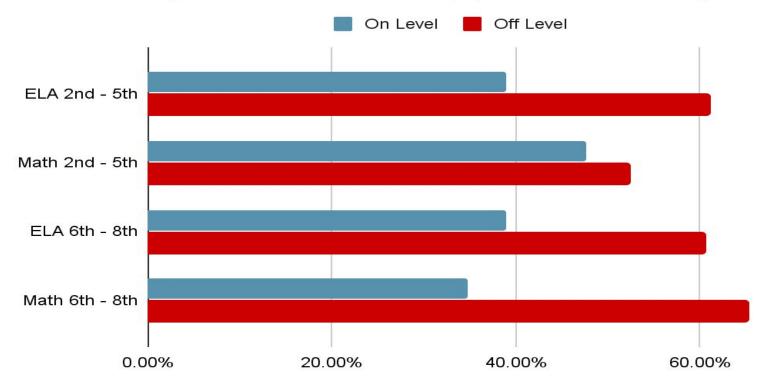
Focused on Growth

If SC-Ready was assessed today (Fall MAP Projections):



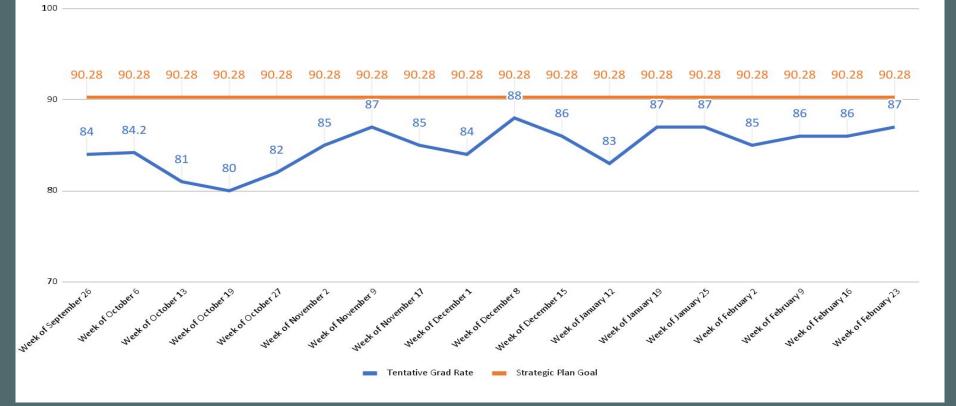
Focused on Growth (Winter Update)

If SC-Ready was assessed today (Winter MAP Projections):



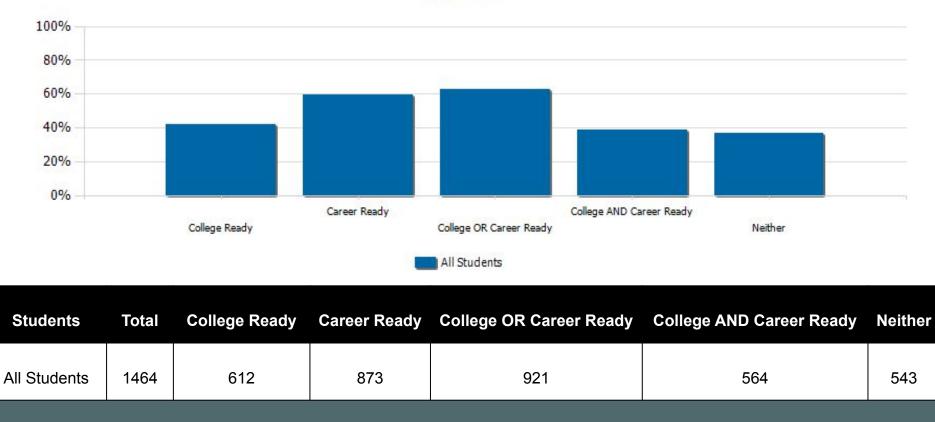
Focused on Growth

Weekly Graduation Rate Report



Focused on Growth

All Students



9GR20 - As of 01/23/23

Monthly Financial Update (December)



GENERAL FUND MONTHLY REVENUE SUMMARY FOR THE PERIOD ENDING DECEMBER 31, 2022

SCHOOL DISTRICT 5 OF LEXINGTON & RICHLAND COUNTIES

	BUBOFT	ACTUAL	%	as of
	BUDGET	YEAR TO DATE	Received	12/31/2021
LOCAL SOURCES				
Property Taxes - Operations & Delinguent	74,006,640	29,138,067	39.37%	30,765,73
Property Taxes - Penalties & Interest	415,633	111,701	26.87%	106,89
Revenue in Lieu of Taxes (FILOT)	1,316,061	47,433	3.60%	
Tuition - Out of District	5,000	275	5.50%	2,65
Rentals	120,000	31,074	25.89%	10,21
Medicaid	150,000	51,607	34.40%	110,04
Interest on Investments	50.000	556.340	1112.68%	22,42
Other Local Revenue	285,000	114,241	40.08%	199,20
TOTAL - LOCAL SOURCES	76,348,334	30,050,737	39.36%	31,217,16
STATE SOURCES				
Education Finance Act (EFA)	68,249,445	34,053,271	49.90%	21,522,45
State Fringe Benefits	-	-		10,212,79
Retiree Health Insurance	6,179,835	2,822,224	45.67%	2,727,32
State Aid to Classrooms - Teacher Salary	-	-		-
Property Tax Relief - Tier I (1996: \$100,000)	10,580,071	9,522,064	90.00%	9,522,06
Homestead Exemption - Tier II (Seniors Age 65+)	1,758,200	-	0.00%	
Homestead Exemption - Tier III - (Act 388)	33,956,870	10,299,791	30.33%	10,058,40
Merchant's Inventory Tax	213,955	106,978	50.00%	53,48
School Bus Drivers' Salaries/Fringes	1,482,722	397,649	26.82%	502,22
Manufacturer's Depr. Reimbursement & Motor Carrier	572,460	204,342	35.70%	191,79
PEBA Credits	1,190,410	1,192,418	100.17%	1,191,33
Other State Revenue		13,956		16,62
Teacher Step	-	-		-
TOTAL - STATE SOURCES	124,183,968	58,612,692	47.20%	55,998,50
OTHER FINANCING SOURCES				
E I A-State Aid to Classrooms	11,849,288	6,002,932	50.66%	2,621,56
Indirect Cost - Special Revenue Funds	100,000	81,138	81.14%	185,13
Sale of Fixed Assets	-	14,984		27,69
TOTAL OTHER FINANCING SOURCES	11,949,288	6,099,054	51.04%	2,834,38
OPERATIONAL BALANCE TRANSFER				
TOTAL REVENUES THROUGH 12/31/2022	\$ 212,481,590	\$ 94,762,483	44.60%	
	6			

\$ 204,968,206 \$

90,050,063

TOTAL REVENUES THROUGH 12/31/2021

43.93%

December Monthly Financial Update

Revenue Summary

December Monthly Financial Update

Expenditure Summary

SCHOOL DISTRICT 5 OF LEXINGTON & RICHLAND COUNTIES **GENERAL FUND** MONTHLY EXPENDITURE SUMMARY FOR THE PERIOD ENDING DECEMBER 31, 2022

	ORIGIN BUDG		ADJUSTED BUDGET	YE	ACTUAL EAR TO DATE	% Expended	as of 12/31/2021
SALARIES AND FRINGE							
Instructional		40,477 \$	118,929,232	\$	47,399,299	39.86%	45,097,622
Support & Community Services		92,465	66,392,465		30,116,671	45.36%	28,881,556
Subtotal	185,6	32,942	185,321,697		77,515,970	41.83%	73,979,177
CONTRACTUAL SERVICES & Oth. Obj.							
Instructional	3,4	8,172	3,490,472		868,578	24.88%	1,170,269
Support & Community Services	13,5	5,274	13,456,174		6,037,312	44.87%	6,634,220
Subtotal	17,0	13,446	16,946,646		6,905,890	40.75%	7,804,489
SUPPLIES AND MATERIALS							
Instructional	1,6	50,829	1,961,693		1,061,730	54.12%	1,010,512
Support & Community Services	7,7	9,387	7,859,568		3,206,465	40.80%	2,973,772
Subtotal	9,4	50,216	9,821,261		4,268,195	43.46%	3,984,284
EQUIPMENT							
Instructional		440	7,440		6,900		5,422
Support & Community Services		6,649	96,649		627,432	649.19%	64,244
Subtotal		97,089	104,089		634,332	609.41%	69,667
TRANSFERS							
Pmts to Other Govt Entities-Per Proviso		20,000	20,000		38,107	190.54%	18,444
Food Service	2	57,897	267,897			0.00%	-
	2	87,897	287,897		38,107	13.24%	18,444

TOTAL EXPENDITURES THROUGH	12/31/2022
TOTAL EXPENDITURES THROUGH	12/31/2021

\$ 212,481,590	\$ 212,481,590	\$ 89,362,495	42.06%
\$ 201,694,166	\$ 204,968,206	\$ 85,856,061	41.89%

ESSER Quarterly Update



School District Five of Lexington and Richland Counties

Elementary and Secondary School Emergency Relief Funds (ESSER I) - CARES Act as of June 30, 2021

<u>Priority</u>	Budget	Committed	<u>Expenditure</u>	<u>Remaining</u>
Coordination of Preparedness and Response Efforts	\$14,180.00		\$14,180.00	\$0.00
Provisions for Principals and other School Leaders	\$26,299.00		\$26,299.00	\$0.00
Other Activities to maintain the Operation of and Continuity of Services within the District *	\$1,589,403.00		\$1,589,403.00	\$0.00
Total	\$1,629,882.00	\$0.00	\$1,629,882.00	\$0.00

* Student Nutrition and Bus Drivers providing continued services to students between March 16, 2020 and June 30, 2020

** \$7,870.14 provided for equitable services for non-public, nonprofit schools within District Five

Deadline for Final Spending 9/30/2022

School District Five of Lexington and Richland Counties

Elementary and Secondary School Emergency Relief Funds (ESSER II) as of December 31, 2022

<u>Priority</u>	<u>Budget</u>	Committed	Expenditure*	<u>Remaining</u>
Provision of Mental Health Services and Supports	\$1,600,000.00	\$76,159.08	\$679,909.80	\$843,931.12
Addressing Learning Loss Among Students	\$2,500,000.00	\$24,856.36	\$2,273,915.03	\$201,228.61
School Facility Repairs and Improvements	\$595,060.85	\$22,996.96	\$571,626.34	\$437.55
Improve Indoor Air Quality in School Facilities	\$1,984,758.15	\$265,623.59	\$1,719,134.55	\$0.01
Total	\$6,679,819.00	\$389,635.99	\$5,244,585.72	\$1,045,597.29

* includes FY20-21 & FY21-22 Expenditures

Deadline for Final Spending 9/30/2023

School District Five of Lexington and Richland Counties

American Recovery Plan - Elementary and Secondary School Emergency Relief Funds (ESSER III) as of December 31, 2022.

<u>Priority</u>	Budget	<u>Committed</u>	Expenditure*	Remaining
Addressing Learning Loss	\$3,006,000.40	\$0.00	\$1,085,447.63	\$1,920,552.77
Coordination of Preparedness and				
Response Efforts	\$378,000.00	\$16,060.92	\$38,108.17	\$323,830.91
Activities to Address the Unique				
Needs of Students	\$511,349.60	\$64,444.10	\$64,488.53	\$382,416.97
Sanitation Services and Supplies	\$650,000.00	\$0.00	\$52,567.82	\$597,432.18
Planning and Coordination during				
Long-term Closures	\$72,000.00	\$0.00	\$72,000.00	\$0.00
Purchase of Educational Technology	\$90,000.00	\$0.00	\$12,944.52	\$77,055.48
Provision of Mental Health Services				
and Supports	\$2,809,000.00	\$298,076.75	\$711,939.04	\$1,798,984.21
School Facility Repairs and				
Improvements	\$2,210,000.00	\$130,279. <mark>2</mark> 8	\$1,543,000.92	\$536,719.80
Improve Indoor Air Quality in School				
Facilities	\$4,976,342.00	\$327,968.40	\$3,379,975.24	\$1,268,398.36
Strategies and Public Health				
Protocols	\$310,000.00	\$0.00	\$48,376.35	\$261,623.65
Total	\$15,012,692.00	\$836,829.45	\$7,008,848.22	\$7,167,014.33

*Includes FY21-22 Expenditures

Deadline for Final Spending 9/30/2024



FY 2022 ANNUAL REPORT

Dr. Akil E. Ross, Sr., Superintendent School District Five of Lexington and Richland Counties

1 March 2017 (1997)





Three (3) Growth Challenges for District 5

(1) the growth in mental health issues,

(2) the growth in student ELA/Math grade-level proficiency, and

(3) the growth of student enrollment in Chapin schools and the growing facility needs of Irmo schools.



Three (3) Growth Opportunities for District 5

- (A) increase mental health services and develop a district wide social and emotional learning (SEL) program,
- (B) connect each student with a trusted adult to assist with academics and goal settings while maximizing the potential of our students in world-class honors programs, and
- (C) create a 5 year master facilities plan that provides equity and access for all students in our district.

District-Wide Social Emotional Learning Program



Our Mission

The mission of School District Five of Lexington and Richland Counties, in partnership with our stakeholders, is to prepare all students to be college and career ready by providing a challenging curriculum in a safe, secure, diverse, and equitable learning environment focused on academic, social, and emotional growth and development.



System Outcomes

&

Objective: Every student feels they are "loved" in our schools.



Objective: Every Student has demonstrated academic growth in our schools.

GR





Addressing and Improving Student Behaviors

Prevention

Intervention

Recovery





Direct Service Interventions

Examples are not all encompassing of roles:

- D5LR has <u>50.5 School Counselors</u> who provide social-emotional, academic, college and/or career responsive services to ALL students.
- D5LR averages <u>1566 short-term counseling sessions or</u> <u>coordination of mental health services per month</u> with 11 Social Workers
- D5LR has averaged <u>146 student evaluations per month</u> with 23 School Psychologists
- D5LR has provided <u>therapy services</u> for 342 students and <u>families</u> with 9 Clinical Counselors
- D5LR has completed <u>178 suicide risks evaluations</u>, averaging 30 suicide risks evaluations per month.

IT'S OKAY TO ASK FOR HELP



TO LEARN MORE ABOUT MENTAL HEALTH AND WHERE TO GET HELP, VISIT MILITARYONESOURCE.MIL OR CALL THE MILITARY CRISIS LINE: 1-800-273-TALK

*data based on Aug 22- Jan 23, current school year

Indirect Interventions

Multi-layers of intervention/examples:

- Code of Conduct
- STOPit App
- Attendance Intervention Plans
- MTSS and Triage Teams
- Brief Counseling/Problem Solving Strategies
- Home Visits
- Coordination of community resources/services
- Credit Recovery








-D5 Clinical Counseling Program-Partnership with Care Solace-DMH Partnership



care/solace

Calming the Chaos of Mental Health Care.





Prevention

-Promote understanding of and serve as liaisons to school and community resources: Community Stakeholder Partnerships Outreach events: Community Resource Fair, Parents Night Out, Lunch and Learn Series Ready by Five Oh Baby! Family Engagement

-Provide training regarding mental health awareness and interventions: Mental Health First Aid Training





There is a need for a systemwide plan for prevention

Social Emotional Learning (SEL)- The process of developing the self-awareness, self-control, and interpersonal skills that are vital for school, work, and life success.

https://www.cfchildren.org



#OurD5Story



